

Bryant City Council

Boswell Municipal Complex - City Hall Court Room 210 SW 3rd Street

YouTube: https://www.youtube.com/c/bryantarkansas

Date: January 31, 2023 - Time: 6:30 PM

Invocation

Pledge of Allegiance

Call to Order

Approval of Minutes

- 1. Unapproved Minutes from Special Council Meeting January 1, 2023
 - Bryant City Council SPECIAL City Council Meeting Jan 1 23.docx.pdf
- 2. Unapproved Minutes from Regular Council Meeting December 14, 2022
 - UNAPPROVED City Council Minutes December 14 2022.docx.pdf

Presentations and Announcements

3. 212 Day Proclamation

Proclamation declaring February 12, 2023 as "Bryant Hornet Day."

- 212 Day Proclamation 2023.pdf
- 4. Appointment of Council Liaisons & Committee Members

Jack Moseley appointed as Water/Wastewater Committee Liaison Jordan O'Roark appointed as Parks Committee Liaison Jon Martin appointed as Planning Commission Liaison Ashley O'Roark appointed as Parks Committee Member

Director's Report

Public Comments

Old Business

New Business

Finance

5. Financial Report - Ending December 31, 2022

Presentation and approval of the 2022 December Year to Date City Financial Report, attachment pending.

· 01.26.23 Dec Ending Financial Report.pdf

6. Budget Adjustments - For period ending December 31, 2022

Resolution providing for the Adoption of an Amended City Budget for the twelve month period beginning January 1, 2022 and ending December 31, 2022, attachment pending.

• 01.26.23 Dec Ending Budget Adjustments for 2022 Correct.pdf

7. Encumbrances and Budget Adjustments - For period ending December 31, 2023

Resolution providing for the Adoption of an Amended City Budget for the twelve month period beginning January 1, 2023 and ending December 31, 2023, attachment pending.

• 01.26.23 January 2023 Budget Adjustments with Encumbrances.pdf

City Attorney

8. City Council and Office of Mayor Code of Conduct 2023 - Request to Add to Agenda

· City of Bryant - Code of Conduct.docx.pdf

Community Development

9. Ordinance - Updated Sign Code - An Ordinance Amending Ordinance NO. 2012-29 Bryant Sign Code.

Requested Update of the Bryant Sign Code. Sign Code comes recommended by Bryant Planning Commission.

Highlighted Sign Code demonstrates changes from the existing Code.

- · Ordinance Bryant Sign Code Update 2023.pdf
- Highlighted Final Draft COB Sign Code 1_23_2023.docx.pdf

10. Updated Electrical Permit and Inspection Rate Changes Due to Increased Costs - An Ordinance Amending Ordinance NO. 2019-26 Commercial and Residential Electrical Permit Fees.

Private Electrical Inspector is increasing his inspection price. The proposed rates reflect those changes.

· Ordinance - Eletrical Permit Update.pdf

Parks and Recreation

11. Wave of Competitive Bidding with Emergency Clause

- Ordinance to waive competitive bidding for Concessionaire for Parks (1).pdf
- concessions contract 2023.pdf

Council Comments

Mayor Comments

Adjournments

Bryant City Council SPECIAL City Council Meeting January 1, 2023 - 2:00 PM

Boswell Municipal Complex - City Hall Court Room 210 SW 3rd Street Bryant, Arkansas YouTube: https://www.youtube.com/c/bryantarkansas

UNAPPROVED MINUTES

Prior to the Council Meeting, a prayer was given by Council Member Roedel who also led the Pledge of Allegiance to the Flag.

Call to Order - Mayor Scott at 2:10 pm

Roll Call – Council Members Present: Jason Brown, Star Henson, Jon Martin, Lisa Meyer, Jack Moseley, Jordan O'Roark, Wade Permenter, and Rob Roedel. City Clerk Mark Smith was also present. Quorum Present.

Clerk Note: Prior to the meeting, all the elected City Officials were sworn in by Judge Casady.

City Government

Resolution Setting Bryant City Council Meeting Dates and Times for 2023 [YT 2:40]
 Motion to Approve by Council Member Roedel, second by Council Member Henson.
 Voice Vote. Motion Passed 8-0.

RESOLUTION 2023-1

Council Comments [YT 3:20]

Council Member Roedel and Martin said they look forward to serving with everybody.

Mayor Comments [YT 3:40]

The Mayor said he appreciated the Council Member's service and he looks forward to working with each Council Member.

Coffee with the Mayor will be in the City Hall Court Room Saturday, January 7 at 9:00 AM.

Adjournment

Motion to Adjourn by Council Member Meyer, second by Council Member Henson. Adjourned time: 2:15 PM.

Bryant City Council REGULAR City Council Meeting December 13, 2022 - 6:30 PM

Boswell Municipal Complex - City Hall Court Room 210 SW 3rd Street Bryant, Arkansas YouTube: https://www.youtube.com/c/bryantarkansas

UNAPPROVED MINUTES

Prior to the Council Meeting, a prayer was given by Council Member Butch Higginbotham who also led the Pledge of Allegiance to the Flag.

Call to Order - Mayor Scott at 6:31 pm

Roll Call – Council Members Present: RJ Hawk, Star Henson, Butch Higginbotham, Jack Moseley, and Rhonda Sanders. City Clerk Mark Smith was also present. Quorum Present.

APPROVAL OF MINUTES

1. Approval of the November 15, 2022 Regular Council Meeting Minutes [YT 2:45] Motion to approve by Council Member Higginbotham, Second by Council Member Hawk. Voice Vote. Motion Passed 5-3.

PRESENTATIONS AND ANNOUNCEMENTS

[YT 3:30]

Parks, Heritage and Tourism Grant – Amanda Fleming, Grant Coordinator Ms. Fleming announced that awarding of a grant of \$166,437.80 from the Department of Parks, Heritage and Tourism's Outdoor Recreation Grants Advisory Committee to the City of Bryant to assist in the construction of inclusive play equipment and a rain garden at Mills Park. Parks Director, Chris Treat said he was very grateful for Ms. Fleming managing this project in the early months of her employment.

NEW BUSINESS

Motion to Suspend the Rules and Add an Item to the Agenda by Council Member Higginbotham, Second by Council Member Hawk.

[YT 6:35]

Voice Vote. Motion Passed 5-3.

Clerk Note: This item is number 6A in these Minutes.

Finance – presented by Joy Black, Director of Finance

2. November Finance Report

[YT 8:05]

Approval of the regular monthly financial report, period ending November 30, 2022. See attachments.

Clerk Note: The Recap Memo to the Department Heads that Director Black quoted from is included with the Meeting File in the Clerk's Office.

Motion to approve by Council Member Hawk, Second by Council Member Henson.

Voice Vote. Motion Passed 5-3.

3. Budget Adjustments

[YT 13:20]

Resolution to amend the 2022 City Budget. See attachment.

Motion to approve by Council Member Hawk, Second by Council Henson.

Voice Vote. Motion Passed 5-3.

RESOLUTION 2022-35

4. 2023 Proposed Budget Book

[YT 14:00]

Resolution to accept the City Budget for 2023. See attachment.

Motion to approve by Council Member Higginbotham, Second by Council Sanders.

Voice Vote. Motion Passed 5-3.

RESOLUTION 2022-36

Community Development – presented by Truett Smith, City Planner & Community Development Dir

5. Resolution for Property Clean Up - 840-05044-000/Public Hearing

[YT 16:00]

Resolution approving expenses associated with property clean up under Ordinance No. 2012-30. See attachment.

The required Public Hearing Opened at 6:45 PM.

There were no public comments.

Public Hearing Closed at 6:46 PM.

Motion to approve by Council Member Hawk, Second by Council Henson.

Voice Vote. Motion Passed 5-3.

RESOLUTION 2022-37

6. Contingent on Planning Commission Recommendation - Update to Bryant Sign Code

An Ordinance Amending the Sign Code Ordinance 2012-29 of the City of Bryant. [YT 18:30] Brief Discussion.

This item was tabled.

6A.Ordinance to Amend the Comprehensive Zoning Ordinance

[YT 21:30]

An Ordinance amending the Comprehensive Zoning Ordinance of the City of Bryant to Rezone Certain Property from R-E to R-2 at 2008 Johnswood. See attachments.

Director Smith explained that this property was zoned R-E years ago and does not provide enough width to build a house. The Ordinance comes recommended by the Planning Commission.

Motion to suspend the rules and read 1st, 2nd, and 3rd reading by title only by Council Member Higginbotham, Second by Council Member Sanders.

Voice vote. Motion Passed 5-3.

Ordinance title read by Mayor Scott.

Motion to adopt by Council Member Higginbotham, Second by Council Member Hawk.

Roll Call Vote. YES: Hawk, Henson, Higginbotham, Moseley, Sanders. ABSENT: Meyer, Permenter, Roedel. Motion Passed 5-3.

ORDINANCE 2022-33

Engineering/Construction - presented by Ted Taylor, City Engineer

7. Ordinance to Waive Competitive Bidding – Cambridge Place Drainage Improvements

See attachments. [YT 25:00]

Engineer Taylor explained that the storm water collection system in this area is vastly undersized which results in flooding. The new development has planned for a large retention basin which along with the proposed infrastructure upgrade will greatly reduce flooding. This is phase one. See attachments.

Discussion followed.

Motion to suspend the rules and read 1st, 2nd, and 3rd reading by title only by Council Member Hawk, Second by Council Member Higginbotham.

Voice vote. Motion Passed 5-3.

Ordinance title read by Mayor Scott.

Motion to adopt by Council Member Higginbotham, Second by Council Member Henson.

Roll Call Vote. YES: Hawk, Henson, Higginbotham, Moseley, Sanders. ABSENT: Meyer, Permenter, Roedel. Motion Passed 5-3.

Motion to approve Emergency Clause by Council Member Moseley, Second by Council Member Sanders.

Roll Call Vote. YES: Hawk, Henson, Higginbotham, Moseley, Sanders. ABSENT: Meyer, Permenter, Roedel. Motion Passed 5-3.

ORDINANCE 2022-34

Parks and Recreation – presented by Chris Treat, Director of Parks

8. Boys and Girls Club Ordinance Authorizing a Contract for Additional Services

See attached.

Director Treat thanked Susanne Passmore, CEO of the Bryant Boys and Girls Club, and her team for all their efforts.

Motion to suspend the rules and read 1st, 2nd, and 3rd reading by title only by Council Member Hawk, Second by Council Member Sanders.

Voice vote. Motion Passed 5-3.

Ordinance title read by Mayor Scott.

Motion to adopt by Council Member Higginbotham, Second by Council Member Henson.

Roll Call Vote. YES: Hawk, Henson, Higginbotham, Moseley, Sanders. ABSENT: Meyer, Permenter, Roedel. Motion Passed 5-3.

Motion to approve Emergency Clause by Council Member Higginbotham, Second by Council Member Henson.

Roll Call Vote. YES: Hawk, Henson, Higginbotham, Moseley, Sanders. ABSENT: Meyer, Permenter, Roedel. Motion Passed 5-3.

ORDINANCE 2022-35

9. Boys and Girls Club Ordinance Authorizing the Mayor to Execute a Program Agreement See attached. [YT 33:50]

Motion to approve by Council Member Sanders, Second by Council Henson.

Voice Vote. Motion Passed 5-3.

RESOLUTION 2022-38

10. Bryant Historical Society Agreement with Bryant Parks and Recreation Department

Director Treat explained that Parks will serve as the point of contact for the Bryant [YT 34:40] Historical Society as they begin the new Historical Museum located in the old Fire Station next to City Hall. See attached.

Short Discussion.

Motion to approve by Council Member Higginbotham, Second by Council Member Sanders.

IYT 31:101

11. Senior Activity Center Contract and Resolution

See attached. [YT 37:15]

Director Treat spoke of how important these programs are to Bryant seniors.

Motion to approve by Council Member Hawk, Second by Council Member Sanders.

Council Member Higginbotham recused from voting. Mayor Scott voted yes.

Voice Vote. Motion Passed 5-3.

RESOLUTION 2022-39

12. Senior Center Ordinance

See attached Agreement and Ordinance

[YT 39:00]

Motion to Amend the Contract by Council Member Higginbotham to remove the words "Aquatic Center" and leaving the words "Bishop Park" on page two. Second by Council Member Hawk. Council Member Higginbotham recused from voting. Mayor Scott voted yes.

Voice Vote. Amendment Adopted 5-3.

Motion to approve by Council Member Hawk, Second by Council Member Sanders.

Council Member Higginbotham recused from voting. Mayor Scott voted yes.

Voice Vote. Motion Passed 5-3.

Motion to suspend the rules and read 1st, 2nd, and 3rd reading by title only by Council Member Hawk, Second by Council Member Moseley.

Council Member Higginbotham recused from voting. Mayor Scott voted yes.

Voice vote. Motion Passed 5-3.

Ordinance title read by Mayor Scott.

Motion to adopt by Council Member Sanders, Second by Council Member Henson.

Roll Call Vote. YES: Hawk, Henson, Moseley, Sanders. The Mayor voted YES. Council Member Higginbotham recused. ABSENT: Meyer, Permenter, Roedel. Motion Passed 5-3. Motion to approve Emergency Clause by Council Member Henson, Second by Council Member Hawk.

Roll Call Vote. YES: Hawk, Henson, Moseley, Sanders. The Mayor voted YES. Council Member Higginbotham recused. ABSENT: Meyer, Permenter, Roedel. Motion Passed 5-3.

ORDINANCE 2022-36

13. Naming of Courts at Mills Park

[YT 42:05]

Resolution to Name Tennis Courts at Wilbur D. Mills Park the Joyce Boswell Courts.

Director Treat said the City wants to honor Mrs. Boswell for her years of service by naming the Courts at Mills Park after her.

Motion to Approve by Council Member Higginbotham, Second by Council Member Hawk. Voice Vote. Motion Passed 5-3.

RESOLUTION 2022-40

Council Comments [YT 43:00]

Council Member Sanders asked for better for lighting for Bishop Park and to have the signs on Interstate 30 repaired.

Council Member Hawk said that his four years on the Council have been special and he thanked the other Council Members and said his service has been an honor.

Council Member Higginbotham said he was grateful, he has enjoyed the friendships and he will be asking for the reinstatement of the A&P Tax.

Council Member Jack Moseley said he would like to spear-head the A&P Tax reinstatement.

Mayor Comments [YT 51:55]

Coffee with the Mayor will be on January 11, 2023 at a place to be announced. Commonwealth Drive at Highway 5 will be closed by ARDOT for a few days for improvements. Swearing-In for current and new Council Members will be January 1, 2023 at 2 PM in the City Hall Courtroom.

Adjournment

Motion to Adjourn by Council Member Higginbotham, second by Council Member Hawk. Adjourned time: 7:24 PM.

THE CITY OF BRYANT, ARKANSAS



CITATION AND PROCLAMATION TO THE CITIZENS OF BRYANT, ARKANSAS

WHEREAS, the 2022 Bryant High School Hornets football team claimed the Class 7A state championship trophy for the fifth year in a row after the Bryant Hornets defeated the Bentonville Tigers 36 to 7 at War Memorial Stadium in Little Rock, Arkansas; and

WHEREAS, though the Bryant football program has been in existence since 1949 when the team was coached by Leonard Rollins, the 2022 team led the program to the school's fifth state championship and a ranking among the top 50 high school football teams in the country by MaxPreps; and

WHEREAS, the Bryant Hornets had one of the best seasons in not only Bryant but Arkansas history, posting a 12-0 record while winning many games with a running clock and setting a school record of 53 consecutive wins over in-state opponents.

WHEREAS, the team was well-led by head coach Buck James supported by an excellent team of assistant coaches, coordinators, athletic trainers, and other staff members; and

WHEREAS, Coach Buck James has created 212 culture of winning that transcends not just football but every sport and extracurricular activity in the district, including Archery, Basketball, Volleyball, Soccer, Tennis, Track and Field, Cross Country, Wrestling, Golf, Quiz Bowl, and Robotics from the elementary schools through the high school;

WHEREAS, Bryant Athletic Director Mike Lee and his staff also provided exceptional leadership in the operation of the athletic department to support the success of all of the teams,

NOW, THEREFORE, I, Allen Scott, Mayor of Bryant, AR would like to acknowledge the accomplishments of these hard-working coaches, staff, and players and congratulate the Bryant High School Hornets football team on winning its back to back 5th State Football Championship on behalf of the city, it's residents and fans around the state. And declare February 12, 2023, as "Bryant Hornet Day".



Financial Statements December 2022



General - Executive Summary Revenue & Expenditures

¢	١	4
S		9
(`	1
i	ā	5
-		3
į	d	5
1	ι	ر

					1											Favorable	
	Annual Budget	YTD Budget	January	February	March	April	Мау	June	July	August	September	October	November	December	Actual YTD Total	(Unfavorable) Variance	Annual Budget Remaining
Revenues:																	
General	17,197,585	17,197,585	1,332,368	1,266,447	1,428,868	1,441,465	1,724,896	1,508,984	1,460,435	1,305,953	2,196,532	1,390,142	1,476,819	1,675,005	18,207,913	1,010,328	(1,010,328)
Administration	6,987,736	6,987,736	597,236	540,525	551,446	620,699	760,616	548,574	596,543	546,022	555,086	574,175	710,868	638,550	7,188,722	200,986	(200,986)
Community Development	590,000	000'069	71,128	49,843	40,981	41,131	42,406	49,222	84,026	49,182	16,817	47,926	37,636	34,119	564,417	(25,583)	25,583
Animal Control	629,334	629,334	51,599	51,421	51,251	51,940	53,969	53,871	51,457	52,682	53,840	52,972	53,775	53,096	631,871	2,537	(2,537)
Court	743,420	743,420	27,852	47,909	102,573	109,317	45,344	52,659	111,738	38,059	46,354	34,558	46,749	30,751	693,864	(49,556)	49,556
Parks	2,374,621	2,374,621	151,482	140,980	174,038	224,479	210,839	239,741	178,766	171,132	151,178	218,967	176,741	350,491	2,388,834	14,213	(14,213)
Fire	3,785,410	3,785,410	309,288	309,903	311,217	314,236	334,597	338,917	314,122	311,606	308,755	315,483	320,528	317,223	3,805,876	20,466	(20,466)
Police	2,087,064	2,087,064	123,782	125,865	197,362	131,282	277,126	225,998	123,782	137,269	1,064,503	146,061	130,523	250,776	2,934,329	847,265	(847,265)
Total Revenues	17,197,585	17,197,585	1,332,368	1,266,447	1,428,868	1,441,465	1,724,896	1,508,984	1,460,435	1,305,953	2,196,532	1,390,142	1,476,819	1,675,005	18,207,913	1,010,328	(1,010,328)
I																	
Expenditures:																	
General	19,952,433	19,952,433	1,644,663	1,232,238	1,319,114	1,744,789	1,322,962	1,331,852	1,565,623	1,712,981	2,148,964	1,587,687	1,326,065	1,488,949	18,425,888	1,526,545	1,526,545
Administration	1,561,316	1,561,316	69,286	109,732	81,308	127,464	63,330	58,735	109,045	144,992	198,700	376,966	(86,676)	119,177	1,372,059	189,256	189,256
Community Development	746,073	746,073	67,412	45,956	40,531	62,178	44,457	43,643	52,295	53,718	69,378	55,172	53,613	56,655	645,009	101,064	101,064
Animal Control	862,396	862,396	40,580	45,631	47,392	70,929	53,894	50,957	52,574	53,706	57,755	94,742	63,861	61,662	693,684	168,712	168,712
Court	509,826	509,826	38,699	36,078	37,008	53,123	38,013	41,074	34,910	34,584	84,894	36,596	39,966	42,637	517,583	(7,756)	(7,756)
Parks	3,594,763	3,594,763	191,841	205,223	284,744	265,922	321,966	327,421	526,244	327,892	258,775	282,761	315,855	408,498	3,717,143	(122,380)	(122,380)
Fire	4,928,897	4,928,897	408,151	345,945	334,657	495,636	344,191	345,733	309,480	304,665	467,324	220,827	380,305	399,735	4,356,649	572,248	572,248
Police	7,749,163	7,749,163	828,693	443,673	493,473	669,538	457,110	464,290	481,075	793,423	1,012,139	520,622	559,140	400,585	7,123,761	625,402	625,402
Total Expenditures	19,952,433	19,952,433	1,644,663	1,232,238	1,319,114	1,744,789	1,322,962	1,331,852	1,565,623	1,712,981	2,148,964	1,587,687	1,326,065	1,488,949	18,425,888	1,526,545	1,526,545
Excess (Deficit) of Revenues over Expenditures	(2,754,848)	(2,754,848)	(312,295)	34,209	109,754	(303,324)	401,934	177,131	(105,188)	(407,029)	47,568	(197,545)	150,755	186,056	(217,975)		

Street - Executive Summary Revenue & Expenditures

						1											
	Annual Budget	YTD Budget	January	January February	March	April	May	June	July	August	September	October	November December		Actual YTD Total	Favorable (Unfavorable) Variance	Favorable (Unfavorable) Annual Budget Variance Remaining
Revenues: Street	4,441,143	4,441,143	335,709	387,722	283,685	325,526	476,970	906,300	173,193	321,899	317,088	350,602	445,154	341,558	4,365,407	(75,736)	75,736
Total Revenues	4,441,143	4,441,143	335,709	387,722	283,685	325,526	476,970	606,300	173,193	321,899	317,088	350,602	445,154	341,558	4,365,407	(75,736)	75,736
Expenditures:															Side (
Street	6,729,965	6,729,965	352,954	341,029	307,124	317,437	371,691	522,598	246,814	223,834	264,216	558,703	400,062	998'608	4,716,328	2,013,637	2,013,637
Total Expenditures	6,729,965	6,729,965	352,954	341,029	307,124	317,437	371,691	522,598	246,814	223,834	264,216	558,703	400,062	998'608	4,716,328	2,013,637	2,013,637
Excess (Deficit) of Revenues over Expenditures	(2,288,822)	(2,288,822)	(17,245)	46,693	(23,439)	8,090	105,279	83,702	(73,621)	98,065	52,872	(208,102)	45,092	(468,308)	(350,920)		



Water/Wastewater - Executive Summary Revenue & Expenditures December 2022

	Annual	Remaining	1,778,813	(3,332,182)	965,789	(6,639)	(594,218)		548,308	(64.166)	(6,469)	432,171	156,378	(23,373)	172,395	367,727	11,433	4,378,087	227,296	6,199,787									
d.	Favorable (Unfavorable)		(860,894)	3,340,073	(195,039)	19,139	2,303,279		303,052	(127.584)	(30,324)	218,223	95,918	(39,865)	150,758	(361,356)	1,599	3,811,603	193,339	4,215,364									2,320,984
H		Actual YTD Total	9,236,222	3,426,882	8,283,211	156,639	21,102,953		2,394,762	825.176	292,734	2,135,211	569,138	221,279	87,250	8,381,273	106,567	2,419,719	180,177	17,613,286	3,489,667	5,909,386	78%	(98,062)	047.044	4,169,540	5,650,585	2,228,679	8,590,000 20,595,004 41,995,877
		December	792,012	(61,506)	214,978	2,071	947,556		208,506	74 689	32.571	285,274	53,251	52,663	(55,826)	899'889	8,518	881,388	16,701	2,246,402	(1,298,846)	(417,458)	*****	(473,689)		27,289	35,281	(1,404,333)	30,000
		November	(43,973)	3,165,862	51,502	2,230	3,175,621		231,097	208 106	53,293	174,511	83,536	(28,373)	(185,301)	122,628	8,684	305,737	14,565	988,484	2,187,138	2,492,874	19%	(71,126)		27,289	35,281	2,081,651	30,000
		October	904,512	3,625	90,207	0	998,344		173,506	64 947	26,536	176,211	24,710	58,708	167,964	57,833	8,663	77,290	14,799	851,166	147,178	224,468	%77	32,374		27,171	35,129	41,961	30,000
		September	1,113,912	199,303	538,682	875	1,852,773		263,714	42 277	24.837	230,442	53,955	49,972	13,593	485,822	8,830	118,261	14,799	1,306,502	546,271	664,532	36%	52,860		27,171	35,129	441,054	30,000
		August S	854,540	10,257	959,398	631	1,824,827		202,479	45.350	16,784	189,741	75,869	17,079	10,258	907,889	8,830	78,342	14,799	1,567,419	257,409	335,750	18% 100/510	51,510		27,171	35,129	152,192	30,000
December 2022		July	894,396	7,700	956,853	150,411	2,009,360		188,036	62 760	14,956	166,471	43,390	383	18,666	905,343	8,830	196,028	14,799	1,619,662	389,698	585,726	29%	51,510		27,171	35,129	284,480	30,000
De		June	826,177	49,284	955,874	203	1,831,539		185,339	63 239	22,959	174,659	40,812	10,934	54,086	954,923	8,830	298,050	14,799	1,828,628	2,911	300,961	76% eviously it had	952		27,171	35,129 42,917	(102,306)	30,000
		Мау	842,063	5,948	952,388	103	1,800,501		183,860	45 231	16,877	158,826	44,733	10,388	8,591	900,878	8,830	292,458	14,799	1,685,470	115,031	407,489	22.63% to this page of	51,510		27,171	35,129	9,814	30,000
		April	745,937	5,259	969,150	09	1,720,406		244,360	57 533	30,980	134,491	29,620	10,406	13,815	917,641	9,138	61,206	15,030	1,524,221	196,186	257,392	75% Of were added	51,510		26,936	34,825	91,508	30,000
		March	799,565	20,911	527,677	27	1,348,179		157,870	51 668	15,666	150,424	40,822	32,113	11,832	476,168	9,138	54,413	15,030	1,015,144	333,035	387,448	29% od funds 500-6	51,510		26,936	34,825	228,357	30,000
KANSIA		February	789,375	3,200	1,116,956	13	1,909,544		158,305	62 511	13,020	149,426	34,746	6,658	20,605	1,065,447	9,138	43,084	15,030	1,577,971	331,574	374,658	ZU% Iterprise relat	51,510		26,936	34,825	226,896	30,000
		January	717,704	17,039	949,544	16	1,684,302		197,690	46.864	24,255	144,733	43,694	350	8,967	898,034	9,138	13,462	15,030	1,402,219	282,084	295,546	18% arv of 2021 all Fr	51,510		26,936	34,825	177,406	30,000
		/TD Budget	10,097,115	86,808	8,478,250	137,500	18,799,674		2,697,814	697,592	262,410	2,353,434	950,599	181,414	238,008	8,019,917	108,167	6,231,322	373,517	21,828,650	(3,028,976)	3,202,346	Tys. B. 178. B	n n	110 740	4,494,889	6,071,222 3,395,000	Utilities	8,950,000 21,295,000 44,316,860
		Annual Budget YTD Budget	11,015,035	94,700	9,249,000	150,000	20,508,735		2,943,070	761 009	286.265	2,567,383	725,516	197,906	259,645	8,749,000	118,000	908'161'9	407,473	23,813,073	(3,304,338)	3,493,468	11%			Water	ww water/ww	t of Savings in Total,	Franchise/Street Street - open
		Revenues:	Sales of Services	Misc Rev	Intergovernmental	Interest Rev/Reimb	Total Revenues	Expenditures:	Personnel Cost	Building & Ground Exp	Vehicle Expense	Supply Expense	Operations Expense	Professional Services	Miscellaneous	Intergovernmental	Bond Expense	Fixed Assets	Interest Expense	Total Expenditures	Excess (Deficit) of Revenues over Expenditures	Rev over Exp w/out Fixed Assets	%	ACA 14-403-506 (2019) Bond Liabilities	>		2012 510-0000-2908/2909 WW 2017 510/500-0000-2905/29 Water/WW	Added to or taken out of Savings in Total, Utilities	Governmental 2016 185/186/003 F 2016 187/114 estimate S
			R50	R60	R62	20			E01	F10	E20	E30	E40	E55	E60	E62	E72	E80	E85							20	20,		20.

6.77%
2.28%
0.25%
8.31%
0.68%
3.68%
3.11%
4.91%
7.85%
13.00%

				City	Sales & L	Jse Tax (1	City Sales & Use Tax (Three Cent Sales Tax)	t Sales Ta	(xe				
	January	February	March	April	May	June	July	August	September	October	November	December	YTD Total
2011	838,829	1,036,222	750,597	789,903	882,126	852,639	876,781	882,602	874,371	888,881	884,298	846,277	10,403,526
2012	861,185	1,067,401	805,450	893,549	1,029,730	927,500	967,355	970,081	881,285	943,937	927,061	884,848	11,159,382
2013	930,471	1,087,258	866,467	922,534	1,006,764	964,906	983,742	985,949	898,138	958,546	927,035	888,383	11,420,192
2014	963,538	1,021,873	808,370	903,239	1,033,766	894,179	1,006,970	963,548	950,648	971,548	976,553	954,234	11,448,466
2015	901,561	1,162,729	817,653	956,557	1,103,469	1,043,758	1,098,929	1,118,196	1,075,314	1,120,300	1,074,631	1,012,371	12,485,468
2016	1,002,072	1,202,594	885,470	976,896	1,135,189	920,742	1,072,236	1,068,443	1,097,107	1,084,466	1,089,853	1,035,963	12,571,031
2017	1,047,642	1,291,007	966,327	987,020	1,129,225	1,051,411	1,166,069	1,105,701	1,088,135	1,111,557	1,088,240	1,018,661	13,050,995
2018	1,063,307	1,295,841	969,264	939,761	1,245,252	1,093,015	1,195,341	1,240,049	1,179,113	1,056,462	1,099,036	1,093,013	13,469,452
2019	1,162,181	1,323,467	1,043,677	1,027,608	1,205,192	1,190,014	1,258,250	1,257,197	1,140,531	1,243,134	1,155,335	1,157,926	14,164,513
2020	1,183,215	1,157,716	1,085,494	1,086,993	1,259,760	1,254,769	1,356,933	1,434,834	1,373,873	1,330,458	1,460,079	1,387,558	15,371,683
2021	1,384,300	1,648,283	1,323,761	1,149,770	1,663,928	1,570,489	1,526,745	1,567,875	1,457,964	1,442,486	1,461,326	1,472,039	17,668,967
2022	1,526,292	1,718,945	1,351,358	1,298,432	1,607,146	1,536,274	1,593,433	1,659,393	1,643,537	1,546,075	1,624,905	1,473,834	18,579,623
Difference	141,991	70,662	765,72	148,662	(56,782)	(34,215)	66,688	91,518	185,572	103,589	163,579	1,794	910,657
	10.26%	4.29%	2.08%	12.93%	-3.41%	-2.18%	4.37%	5.84%	12.73%	7.18%	11.19%	0.12%	5.15%
The chart below	shows how the 3	The chart below shows how the 3% sales tax ahove is allocated for 2022.	is allocated for	2022.									
19 Of	200 764	573 003	A50 A53	437.811	535 715	512 091	531 144	553 131	547.846	515.358	541.635	491.278	6.193,208
1/8 Darbe	53 595	71.623	56 307	54.101	66.964	64.011	66.393	69.141	68.481	64,420	67,704	61,410	774,151
2/0 Eigo	190 786	71.4 868	168 920	162 304	200.893	192 034	199,179	207.424	205.442	193,259	203,113	184,229	2,322,453
4/8 Bond	254 382	286.491	225,226	216.405	267.858	256,046	265,572	276.565	273,923	257,679	270,817	245,639	3,096,604
Animal 10%	50.876	57.298	45.045	43.281	53,572	51,209	53,114	55,313	54,785	51,536	54,163	49,128	619,321
Parks 10%	50,876	57,298	45,045	43,281	53,572	51,209	53,114	55,313	54,785	51,536	54,163	49,128	619,321
Fire 25%	127,191	143,245	112,613	108,203	133,929	128,023	132,786	138,283	136,961	128,840	135,409	122,819	1,548,302
Police 25%	127,191	143,245	112,613	108,203	133,929	128,023	132,786	138,283	136,961	128,840	135,409	122,819	1,548,302
Street 30%	152,629	171,895	135,136	129,843	160,715	153,627	159,343	165,939	164,354	154,608	162,490	147,383	1,857,962
Total	1,526,292	1,718,945	1,351,358	1,298,432	1,607,146	1,536,274	1,593,433	1,659,393	1,643,537	1,546,075	1,624,905	1,473,834	18,579,623
C vid believing	792 805	572 982	450 453	437 811	535 715	512 091	531 144	553.131	547.846	515.358	541.635	491.278	6,193,208
Budeeted at	494.861	494.861	494.861	494,861	494,861	494,861	494,861	494,861	494,861	494,861	494,861	494,861	5,938,332
Diff.	13,903	78,121	(44,408)	(62,050)	40,854	17,230	36,283	58,270	52,985	20,497	46,774	(3,583) (3,583)	254,876
*	below \$65000 est	*below \$65000 estimate needed divided by 12	ided by 12										
Placeholder for using overage to cover Animal Control New	5,417	5,417	5,417	5,417	5,417	5,417	5,417	5,417	5,417	5,417	5,41/	5,41/	000,50
Facility Design, S65K over the year													

Updated 2/2/22

December 2022

Governmental Funds Cash Reserves

							ACA 14-403-506
120 days cash = \$4.9M	Σ		Days				Liabilities/Donations
Funds: 001	Gen Operating Acct	5,799,013	142		Administration	0	1,808
002	Sales Tax Fund	3,232,964	79		Animal Control	332,541	45,284
900	Designated Tax	1,742,688	43	Designated Divided into Depts	Parks	216,562	0
		10,774,665	264	1 1	Fire	490,474	217
Springhill Fire Department (see details below)	details below)	(219,351)	\$	1	Police	703,111	31
Emergency Telephone Service (See details below)	ee details below)	(420,983)	-10		GF Totals	1,742,688	
Rolled Expenses from 2022 (\$463K) Capital	163K) Capital	(678,110)	-17				
Parks Projects left fr.2021 Open Air Canada and Master Plan \$50K	da and Master Plan \$50K	(134,063)	ကု				
Placeholder for General Ledger Software updated 12/31/22	updated 12/31/22	(88,590)	-2	84063	က		
		9,233,568	226				

Springhill Fire Department Summary Beginning Balance (as of January 1, 2022) 2022 Revenue (Act 001-0510-4152) 2022 Expenses (Act 001-0510-5XXX all) Current Balance as of this report ending date	~ ~ ~ ~	185,216 52,889 18,754 219,351	Emergency Telephone Service Beginning Balance (as of January 1, 2022) \$ 2022 Revenue (Act 001-0610-4650) \$ 2022 Expenses (Act 001-0610-5650) \$ Current Balance as of this report ending date \$	371,629 315,884 266,530 New Position amount deducted manually, start March 19, 2018 420,983 Updated paid thru 12/31/2022
				\$104K owed on Consoles PO 2021004685 \$ 316,983

Dogwood	Augusta Cove	Northlake	Unfunded	Cambridge	Hilldale/Owen	Crossing Loop	Hanover	Remington
Budgeted Stormwater Projects include: Dogwood		\$646,424 Equipment - 5 major items	\$567,387 Infrast- Storm and Regular	\$1,331,681.42 Projects (Multi Year)	\$740,170.45 Overlays	\$3,285,664 Total Capital		(1,523,787) \$1650K ARPA Money to be transferred
			250					1650K ARPA M
	2,868,570	606,014	3,474,584	3,285,664		914,536	2,438,322	(1,523,787)
updated 2/2/22	Operating Acct	Designated Tax		Capital		Stormwater Cap Cash	Rolled Pos and Encumbrances	Difference
120 days cash = \$1.6M updated 2/2/22	080	900				515	Rolled Pos	
Street	Funds:							

Rogers



Utility Cash Reserves

December 2022

268,583 * Manually minus \$2mil transfer for Meters

455,768

120 days cash = \$6.1M Updated 2/2/22

Wastewater Fund Water Fund 510 Impact Fee Funds

535/550/555

1,572,296 * \$996K is one year's worth of ANRC Debt Payments 583,211 Added 11/2020 525 (Minimum Balance of \$996K) Depreciation Fund

57 2,879,858

Water Infrastructure

interconnection with Benton, removed \$8 Main Cross Springhill Rd., removed \$800K

440 \$40K Meters, plus tank mixers and valves

500 Original Budget +rolled Pos

60 rolled Pos

Wastewater Infrastructure

14 7 117,000 120,000 733,000 500,000

500-0900-5821

Reserved - Fixed Assets Infrastructure 500-0900-5816

Reserved - Fixed Assets Equipment

510-0950-5810 Reserved - Fixed Assets DeGray Agreen 500-0900-5822

Reserved - Fixed Assets Infrastructure 510-0950-5816 Reserved - Fixed Assets Equipment

4,232,281

149

54

2,762,281

Northlake Forcemain, removed \$2498K 600 Lift Stations

80 Areators at the WWTP

-93

Difference

431 CAO SSO's Ref 4, 8, 9

443 CAO Eng. Ref 15, 16

689 CAO SSES Ref 6

520 PO carry overs

2763 Original Budget + rolled Pos

	General Fund	Sales Tax Fund Franchise Fees	ranchise Fees	Designated Tax Fund	ARPA Investments	Electronic Fund	Animal Control Donation	Act 1256 of 1995	Act 1809 of 2001	Park 1/8 Sales Tax	Act 833 0f 1991	Fire 3/8 Sales Tax
REVENUE Taxes - Sales Taxes - Property Licenses Permits & Fees Membership Fees Rental Fees Park Program Fees Fines & Forfeitures Sales of Services Miscellaneous Rev Intergovernmental Reimbursement Sale of Equipment Donation Revenue Grant Revenue Sponsorships Interest Revenue Sponsorships Interest Revenue Sponsorships Sponsorships Interest Revenue Total Revenue Sponsorships Interest Revense Supply Expense	Page One Balance Sheets General Govt Page Two Balance Sheet Public Safety Related Page Three Courts Related Page Five Govt Fixed Assets and Debt Page Six Enterprise Water and Wastewater Page Seven Enterprise Debt Page Eight Pooled Cash 0 0 0 Fund 001 Fund 002 Fund 003	ce Sheets Generice Sheet Public 3rts Related I Related Assets and 3ree Water and Werprise Debt and Cash Prund 002	Safety Related Debt Vastewater 0 Fund 003	Pund 005	0 Fund 007	Pos still showing open in 2022, closed in 2023 in error. 2022007735 3845.57 08 2022007738 3845.57 08 2022008471 5070.75 08 2022008471 133.83 08 2022007925/26 69.09 51 2022003553 88.86 51 2022003553 88.86 51 2022000434 278.25 00 2022000420 278.25 00 2022000420 278.25 00 2022000420 278.25 00 2022000420 278.25 00 2022000420 278.25 00 2022000420 278.25 00 2022000420 278.25 00 2022000420 278.25 00 2022000420 278.25 00 2022000420 278.25 00 2022000420 278.25 00 2022000420 2	n in 2022, closed i	1977.79 3845.57 5070.75 133.83 69.09 325 88.86 31.9 278.25 11821.04 Fund 030	23 in error. 1977.79 080-0800-5316 3845.57 080-0800-5316 5070.75 080-0800-5322 69.09 510-0950-5220 69.09 510-0950-5226 31.9 001-0120-5571 278.25 001-0600-5116 1821.04 nd 030 Fund 031	Fund 045	0 Fund 051	0 Fund 055
Total Expense	0	0	0	0	0	0	0	0	0	0	O	С
Diff, pool vs. bank	14,418,441	(3,232,964)	(3,861,939)	(2,348,702)	2,116,758	369,418	(60,568)	3,092	(70,200)	(337,260)	(92,240)	(726,316)
999 pooled cash	6,115,871	3,232,964	3,861,939		0	0	895'09	0	70,200	337,260	92,240	726,316
Diff, br GL and BS Bank Recon GL Cash Balance	14,735,300 20,534,313	(3,232,964)	(3,808,152)	(2,348,702)	(6,214)	359,743	(60,568)	3,091	(70,200)	(337,260)	(92,240)	(726,316)
= Balance sheet cash	5,799,013	3,232,964	3,808,152	2,348,702		9,676	60,568	1	70,200	337,260	92,240	726,316
I												
End Bank Stmt Bal	19,972,317	0	0	0	2,122,972	13,401	0	-	0	0	0	0
Out Stand Checks/drafts	856,929	0 (0 (0 (0 (3,725	0	0	0	0	0	0
Dep in Transit	(104,082)	0 0	0 0	0 (0 400 0040	0 0 0	0 (0 ,	0 0	0 (0 (0
GL on Bank Activity Kpt Formula	13,219,471 13,420,457	(3,232,964)	(3,808,152)	0 (2,348,702)	2,122,972	9/9/6	(60,568)	- 0	0 (70,200)	0 (337,260)	0 (92,240)	0 (726,316)

	Act 918 of 1983	Act 988 of 1991	Federal Drug Control	State Drug Control	Street Fund	Long Term Govt Special Redemp Cap Assets Fund	Special Redemp Fund	Debt Service Reserve	Bond Fund	Now used for Long Term Govt Debt	New Admendment 78 Fund 2022	Street Bond 2016 DS FS
REVENUE Taxes - Sales Taxes - Property Licenses Permits & Fees Membership Fees Rental Fees Park Program Fees Fines & Forfeitures Sales of Services Miscellaneous Rev Intergovernmental Reimbursement Sale of Equipment Donation Revenue Grant Revenue Sponsorships Interest Revenue Total Revenue	0 Fund 061	0 Fund 062	0 Fund 066	0 Fund 068	0 Fund 080	0 Prind 90	0 Fund 110	0 Fund 113	0 Fund 114	0 Fund 165	0 Fund 167	0 Fund 185
Personnel Cost Building & Ground Exp Vehicle Expense Supply Expense Bond Expense Fixed Assets Interest Expense Construction Projects			0	0	0	0	0	0	0	0		o
Diff, pool vs. bank 999 pooled cash Diff, br GL and BS Bank Recon GL Cash Balance	(51,25 51,25 (51,25	(32,811) 32,811 (32,811) 0	29,255 0 (0) 29,255	23,126	638,238 2,753,728 523,397 3,391,967		8,023 0 (6,786) 8,023	742,409 0 0 742,409	2,638,759 0 1,785,707 2,638,759	0000	401,678 0 100,151 401,678	401,338 0 (57,697) 401,338
Balance sheet cash End Bank Stmt Bal Out Stand Checks/drafts Dep in Transit GL on Bank Activity Rpt Formula	51,252 0 0 0 0 0 0 0 0 0 0 0 0 0 0 0 0 0 0	32,811 0 0 0 0 0 0 0 0 0	29,255 29,255 0 0 29,255	23,126 23,126 0 23,126	2,868,570 3,546,655 1,085 0 3,545,570 677,000	0 0000	14,810 0 14,810 0 14,810	742,409 742,409 0 742,409	853,051 853,051 0 0 853,051	0 0000	301,526 301,526 0 301,526	459,035 459,035 0 0 459,035

W/WW Ref Rev Bds 2017 DSR FS		0	Fund 606											0	264,350	0	2,100	264,350		262,250	262,250	0	0	262,250	0
W/WW Ref Rev Bds 2017 Bd Fd FS		0	Fund 604											0	569,370	0	561,554	569,370		7,816	7,816	0	0	7,816	0
Salem Royalty		0	Fund 560											0	0	0	0	0		0	0	0	0	0	0
		0	Fund 555											0	(287,008)	287,008	(287,008)	0		287,008	0	0	0	0	(287,008)
Water Impact Impact WW		0	Fund 550											0	(272,655)	272,655	(272,655)	0		272,655	0	0	0	0	(272,655)
Sub-Div verimpact		0	Fund 535											0	(23,548)	23,548	(23,548)	0		23,548	0	0	0	0	(23,548)
Depreciation WW		0	Fund 525											0	(1,572,296)	1,572,296	(1,572,296)	0		1,572,296	0	0	0	0	(1,572,296)
Stormwater Utility		0	Fund 515											0	(264,363)	914,536	(264,363)	650,172		914,536	0	0	0	0	(914,536)
Water Operating		0	Fund 510											0	(538,342)	612,596	(381,514)	74,254	0	455,768	29,055	11,242	0	17,813	(437,955)
Revenue Water		0	Fund 500											0	229,211	1,580,422	(458,950)	1,809,634		2,268,583	2,357,338	22,727	(89,287)	2,423,898	155,315
Stre Const Fund		0	Fund 187											0	3,986,656	0	392,180	3,986,656		3,594,476	3,594,476	0	0	3,594,476	0
Street Bond 2016 DSR FS		0	Fund 186											0	327,388	0	2,595	327,388		324,794	324,794	0	0	324,794	0
	REVENUE Taxes - Sales Taxes - Property Licenses Permits & Fees Membership Fees Rental Fees Park Program Fees Fines & Forfeitures Sales of Services Miscellaneous Rev Intergovernmental Reimbursement Sale of Equipment Donation Revenue Grant Revenue Sponsorships Interest Revenue	Total Revenue		Expense	Personnel Cost	Building & Ground Exp	Vehicle Expense	Supply Expense	Operations Expense	Bond Expense	Fixed Assets	Interest Expense	Construction Projects	Total Expense	Diff, pool vs. bank	999 pooled cash	Diff, br GL and BS	Bank Recon GL Cash Balance		Balance sheet cash ==	End Bank Stmt Bal	Out Stand Checks/drafts	Dep in Transit	GL on Bank Activity Rpt	Formula

Advertising

Totals & Promotion Cash Held

REVENUE

Licenses Permits & Fees Taxes - Property Taxes - Sales

Park Program Fees Membership Fees Rental Fees

Fines & Forfeitures

Miscellaneous Rev Sales of Services

Intergovernmental

Sale of Equipment Reimbursement

Donation Revenue

Grant Revenue Sponsorships

Total Revenue Interest Revenue

Fund 700 Total

Expense Personnel Cost

Building & Ground Exp

Operations Expense Vehicle Expense Supply Expense

000000000

Interest Expense **Bond Expense** Fixed Assets

Construction Projects

13,628,557 24,946,913 233,511 **Total Expense** Diff, pool vs. bank 999 pooled cash

4,374,176 38,575,470 (144)233,511 Bank Recon GL Cash Balance Diff, br GL and BS

34,201,294 233,655 Balance sheet cash **End Bank Stmt Bal**

(193,369) 34,185,604 (15,690) 34,887,943 895,708 233,655 233,655 Out Stand Checks/drafts

GL on Bank Activity Rpt

Formula

Dep in Transit

City of Bryant - Financial Statements



Balance Sheet Account Summary As of 12/31/2022



SASSAS AND THE SASSAS							
	001 - General	002 - Sales Tax	003 - Franchise	005 - Designated	007 - Investment	010 - Electronic	
Category	Fund	Fund	Fees Fund	Tax Fund	Account	Тах	Total
Asset							
A01 - Cash & Equivalents	5,956,623.14	3,232,963.68	3,808,152.22	2,348,702.33	2,122,972.15	3,140.81	17,472,554.33
A10 - Receivables	4,766.52	0.00	00.00	0.00	0.00	0.00	4,766.52
Total Asset:	5,961,389.66	3,232,963.68	3,808,152.22	2,348,702.33	2,122,972.15	3,140.81	17,477,320.85
Liability 101 - Current Liabilities	47,620.47	0.00	0.00	0.00	0.00	3,140.81	50.761.28
Total Liability:	47,620.47	0.00	0.00	0.00	0.00	3,140.81	50,761.28
Equity		1				;	
Q30 - Equity	6,131,744.57	2,977,861.69	3,072,294.67	2,095,185.15	2,162,388.00	0.00	16,439,474.08
Total Total Beginning Equity:	6,131,744.57	2,977,861.69	3,072,294.67	2,095,185.15	2,162,388.00	0.00	16,439,474.08
Total Revenue	18,207,912.90	6,193,433.99	1,556,047.34	6,191,837.18	0.00	0.00	32,149,231.41
Total Expense	18,425,888.28	5,938,332.00	820,189.79	5,938,320.00	39,415.85	0.00	31,162,145.92
Revenues Over/Under Expenses	-217,975.38	255,101.99	735,857.55	253,517.18	-39,415.85	0.00	987,085.49
Total Equity and Current Surplus (Deficit):	5,913,769.19	3,232,963.68	3,808,152.22	2,348,702.33	2,122,972.15	0.00	17,426,559.57
Total Liabilities, Equity and Current Surplus (Deficit):	5,961,389.66	3,232,963.68	3,808,152.22	2,348,702.33	2,122,972.15	3,140.81	17,477,320.85

Balance Sheet Account Summary
As of 12/31/2022



SYSON SA								
	020 - Animal	051 - Act 833 of	055 - Fire 3/8	061 - Act 918 of	062 - Act 988 of	O66 - Federal	068 - State Drug Control	Total
Category	Collinoi Colladio	311.7667	VB COBO					
Asset A01 - Cash & Equivalents	60,567.73	92,240.22	726,316.45	51,252.04	32,810.89	29,254.97	23,125.93	1,015,568.23
Total Asset:	t: 60,567.73	92,240.22	726,316.45	51,252.04	32,810.89	29,254.97	23,125.93	1,015,568.23
Liability 101 - Current Liabilities	39,922.10	0.00	0.00	0.00	0.00	0.00	0.00	39,922.10
Total Liability:	y: 39,922.10	00:00	0.00	0.00	0.00	0.00	0.00	39,922.10
Equity								
Q30 - Equity	14,737.61	84,643.22	630,691.04	42,278.52	38,580.95	29,252.06	23,123.62	863,307.02
Total Total Beginning Equity:	y: 14,737.61	84,643.22	630,691.04	42,278.52	38,580.95	29,252.06	23,123.62	863,307.02
Total Revenue	7,591.24	28,915.24	2,322,501.41	16,115.29	5,304.73	2.91	2.31	2,380,433.13
Total Expense	1,683.22	21,318.24	2,226,876.00	7,141.77	11,074.79	0.00	0.00	2,268,094.02
Revenues Over/Under Expenses	5,908.02	7,597.00	95,625.41	8,973.52	-5,770.06	2.91	2.31	112,339.11
Total Equity and Current Surplus (Deficit):): 20,645.63	92,240.22	726,316.45	51,252.04	32,810.89	29,254.97	23,125.93	975,646.13
Total Liabilities, Equity and Current Surplus (Deficit):): 60,567.73	92,240.22	726,316.45	51,252.04	32,810.89	29,254.97	23,125.93	1,015,568.23
	STATE OF THE PROPERTY OF THE P							

Account Summary As of 12/31/2022 **Balance Sheet**

Total

Category	Asset	A01 - Cash & Equivalents

030 - Act 1256 of 031 - Act 1809 of 1995 Court 2001 Court Auto

lassi			
A01 - Cash & Equivalents	1.08	70,200.16	70.201.24
Total Asset:	1.08	70,200.16	70,201.24
quity			
Q30 - Equity	1.08	62,321.74	62.322.82
Total Total Beginning Equity:	: 1.08	62,321.74	62,322.82
Total Revenue	282,000.84	34,209.97	316.210.81
Total Expense	282,000.84	26,331.55	308.332.39
Revenues Over/Under Expenses	0.00	7,878.42	7,878.42
Total Equity and Current Surplus (Deficit):	1.08	70,200.16	70,201.24
Total Liabilities, Equity and Current Surplus (Deficit):	1.08	70,200.16	70,201.24

Equity Q30 - Equity

Balance Sheet Account Summary As of 12/31/2022

			other back decreased a second comment of comments and the second comments of the comments of t	The second secon	
7,016,421.38	3,594,475.82	324,793.75	459,035.17	2,638,116.64	Total Liabilities. Equity and Current Surplus (Deficit):
7,010,367.99	3,594,475.82	324,793.75	459,035.17	2,632,063.25	Total Equity and Current Surplus (Deficit):
-3,408,995.22	-3,069,027.65	0.00	10,952.10	-350,919.67	Revenues Over/Under Expenses
8,490,767.36	3,131,481.83	3,464.18	639,493.72	4,716,327.63	Total Expense
5,081,772.14	62,454.18	3,464.18	650,445.82	4,365,407.96	Total Revenue
10,419,363.21	6,663,503.47	324,793.75	448,083.07	2,982,982.92	Total Total Beginning Equity:
10,419,363.21	6,663,503.47	324,793.75	448,083.07	2,982,982.92	Equity 030 - Equity
6,053.39	0.00	0.00	0.00	6,053.39	Total Liability:
6,053.39	0.00	0.00	0.00	6,053.39	Liability LO1 - Current Liabilities
7,016,421.38	3,594,475.82	324,793.75	459,035.17	2,638,116.64	Total Asset:
7,016,421.38	3,594,475.82	324,793.75	459,035.17	2,638,116.64	Asset A01 - Cash & Equivalents
	Construction Fu				Catchory
Total	187 - 2016 Street	186 - Street Bond 2016 DSR	185 - Street Bond 2016 DS	080 - Street Fun	
					ARKANSIN



Account Summary As of 12/31/2022 **Balance Sheet**

CALVE									
Category		090 - Long Term Governmental Capital Asset Fund	110 - Special Redemp - 2016 Bond	113 - Debt Service Reserve Fund	114 - 2016 Bond Fund	165 - Long Term Governmental Debt Fund	167 - 2022 Amend 78	700 - A/P Tax Commission	Total
Asset A01 - Cash & Equivalents A30 - Fixed Assets		0.00	14,809.51	742,409.38	853,051.31	0.00	301,526.35	233,654.64	2,145,451.19
A50 - Other Assets	Total Asset:	0.00	0.00	0.00	0.00	3,179,816.64 3,179,816.64	0.00	0.00	3,179,816.64 42,646,974.01
Liability L01 - Current Liabilities		0.00	0.00	0.00	59,153.00	0.00	0.00	0.00	59,153.00
L80 - Long Term Liabilities	Total Liability:	0.00	0.00	0.00	0.00	49,416,841.60 49,416,841.60	0.00	0.00	49,416,841.60
Equity Q30 - Equity	1	36,605,011.26	293.30	742,409.38	1,060,019.53	-46,237,024.96	0.00	232,440.21	-7,596,851.28
Total Revenue	Total Total Beginning Equity:	36,605,011.26 0.00	293.30 1,714,516.21	742,409.38 8,980.69	1,060,019.53 4,806,077.56	-4 6,237,024.96 0.00	0.00 301,526.35	232,440.21 1,214.43	- 7,596,851.28 6,832,315.24
Total Expense Revenues Over/Under Expenses	•	-716,694.92 716,694.92	1,700,000.00	8,980.69	5,072,198.78	0.00	0.00	0.00	6,064,484.55
Total Equi	Total Equity and Current Surplus (Deficit):	37,321,706.18	14,809.51	742,409.38	793,898.31	-46,237,024.96	301,526.35	233,654.64	-6,829,020.59
Total Liabilities, Equi	Total Liabilities, Equity and Current Surplus (Deficit):	37,321,706.18	14,809.51	742,409.38	853,051.31	3,179,816.64	301,526.35	233,654.64	42,646,974.01

Balance Sheet Account Summary



ARKINSIS								
	500 - Water Fun	510 -	515 -	525 -	535 - Sub-Div	550 - Impact -	555 - Impact -	
Category		Wastewater Fun	Stormwater Utili	Depreciation - WW	Impact WW	Water	MM	Total
Asset								
A01 - Cash & Equivalents	2,038,631.06	387,542.42	914,535.62	1,572,295.58	23,547.94	272,655.06	287,007.74	5,496,215.42
A10 - Receivables	539,527.74	125,544.48	0.00	0.00	00.00	0.00	0.00	665,072.22
A30 - Fixed Assets	14,584,327.62	18,470,916.56	1,274,336.73	00.00	00.00	00.00	0.00	34,329,580.91
ASO - Other Assets	0.00	120,946.09	0.00	0.00	00.00	00.00	0.00	120,946.09
Total Asset:	17,162,486.42	19,104,949.55	2,188,872.35	1,572,295.58	23,547.94	272,655.06	287,007.74	40,611,814.64
Liability	CC T80 T0T	790 716 65		00 0	00.0	00 0	00 0	1 498 703 87
LOT - Current Liabilities 180 - Long Term Tiabilities	5,541,727.16	7,504,130.61	0.00	0.00	0.00	0.00	0.00	13,045,857.77
Total Liability:		8,294,847.26	00.00	0.00	0.00	0.00	0.00	14,544,561.64
Equity 030 - Equity	7,896,094.87	10,947,018.33	1,887,835.81	1,271,455.34	23,546.18	192,851.40	230,689.10	22,449,491.03
Total Total Beginning Equity:	7,896,094.87	10,947,018.33	1,887,835.81	1,271,455.34	23,546.18	192,851.40	230,689.10	22,449,491.03
Total Revenue	14,875,871.91	4,599,739.07	654,405.85	300,840.24	1.76	79,803.66	56,318.64	20,566,981.13
Total Expense	11,859,194.74	4,736,655.11	353,369.31	0.00	0.00	00.00	0.00	16,949,219.16
Revenues Over/Under Expenses	3,016,677.17	-136,916.04	301,036.54	300,840.24	1.76	79,803.66	56,318.64	3,617,761.97
Total Equity and Current Surplus (Deficit):	10,912,772.04	10,810,102.29	2,188,872.35	1,572,295.58	23,547.94	272,655.06	287,007.74	26,067,253.00
Total Liabilities, Equity and Current Surplus (Deficit):	17,162,486.42	19,104,949.55	2,188,872.35	1,572,295.58	23,547.94	272,655.06	287,007.74	40,611,814.64



Balance Sheet Account Summary

Bryant, AR

Category	560 - Salem Royalty	604 - W/WW Ref Rev 2017 Bd Fr	606 - W/WW Ref Rev Bonds 2017 DSR	Total
Asset A01 - Cash & Equivalents	0.00	7,815.93	262,250.00	270,065.93
Total Asset:	0.00	7,815.93	262,250.00	270,065.93
Equity	12 153 51	92 758 55	00 050 290	
(250 - Equity) Total Total Beginning Equity:	43,153.51	92,758.55	262,250.00	398,162.06
Total Revenue	1.79	533,173.68	2,797.17	535,972.64
Total Expense	43,155.30	618,116.30	2,797.17	664,068.77
Revenues Over/Under Expenses	-43,153.51	-84,942.62	0.00	-128,096.13
Total Equity and Current Surplus (Deficit):	0.00	7,815.93	262,250.00	270,065.93
Total Liabilities, Equity and Current Surplus (Deficit):	0.00	7,815.93	262,250.00	270,065.93

Category

A01 - Cash & Equivalents Asset

A50 - Other Assets

24,849,811.38 173,361.58 Total Asset: 25,023,172.96

999 - Pooled Cash

25,023,172.96

173,361.58 **25,023,172.96**

24,849,811.38

Total

Account Summary
As of 12/31/2022

Balance Sheet

25,023,172.96 **25,023,172.96**

25,023,172.96 Total Liability: L01 - Current Liabilities Liability

1/26/2023 11:59:20 AM



Budget Report

Account Summary

		Original Total Budget	Current Total Budget	Period Activity	Fiscal Activity	Variance Favorable (Unfavorable)	Percent Remaining
Fund: 001 - General Fund	d						
Department: 0100 - Ad							
Revenue							
Category: R15 - Ta	ixes - Property						
001-0100-4150	State Turnback	308,400.00	308,400.00	19,920.03	308,256.57	-143.43	0.05 %
001-0100-4151	Saline County Treasurer	564,000.00	564,000.00	46,738.00	697,228.67	133,228.67	123.62 %
	Category: R15 - Taxes - Property Total:	872,400.00	872,400.00	66,658.03	1,005,485.24	133,085.24	15.26%
Category: R60 - M	iscellaneous Revenue						
001-0100-4600	Miscellaneous Revenue	1,000.00	1,000.00	62,448.10	69,904.38	68 904 38	6,990.44 %
	ategory: R60 - Miscellaneous Revenue Total:	1,000.00	1,000.00	62,448.10	69,904.38		6,890.44%
	tergovernmental Tsfrs	,	,	,	,	,	0,000
001-0100-4627	Xfer from Sales Tax	E 020 226 00	E 039 336 00	404 961 00	E 020 222 00	4.00	0.00.0/
001-0100-4629	Xfer Franchise Tax	5,938,336.00 175,000.00	5,938,336.00 175,000.00	494,861.00 14,583.34	5,938,332.00	-4.00 0.00	0.00 %
	tegory: R62 - Intergovernmental Tsfrs Total:	6,113,336.00	6,113,336.00	509,444.34	175,000.00 6,113,332.00	-4.00	0.00%
	100 to 10	0,113,330.00	0,113,330.00	303,444.34	0,113,332.00	-4.00	0.00%
Category: R85 - In		1 222 25	4.000.00	2.25			400
001-0100-4850	Interest Revenue	1,000.00	1,000.00	0.00	0.00	-1,000.00	100.00 %
	Category: R85 - Interest Revenue Total:	1,000.00	1,000.00	0.00	0.00	-1,000.00	100.00%
	Revenue Total:	6,987,736.00	6,987,736.00	638,550.47	7,188,721.62	200,985.62	2.88%
Expense							
Category: E01 - Pe	ersonnel Expense						
001-0100-5000	Salary Expense	1,024,376.92	1,012,376.92	71,726.77	994,552.82	17,824.10	1.76 %
001-0100-5001	Elected Off. 2009-24,2011-27	339,956.00	339,956.00	26,982.53	264,269.01	75,686.99	22.26 %
001-0100-5005	SWB Reimbursement	-1,156,165.00	-1,156,165.00	-96,346.98	-1,156,164.00	-1.00	0.00 %
001-0100-5010	Overtime Expense	5,000.00	5,000.00	883.05	6,837.57	-1,837.57	-36.75 %
001-0100-5020	FICA Expense	104,338.12	104,338.12	7,471.91	95,476.27	8,861.85	8.49 %
001-0100-5022	Unemployment Expense	1,080.00	1,080.00	4.70	499.09	580.91	53.79 %
001-0100-5025	Worker's Comp Expense	1,600.00	1,600.00	0.00	434.46	1,165.54	72.85 %
001-0100-5030	APERS Expense	200,358.15	200,358.15	14,945.93	188,336.00	12,022.15	6.00 %
001-0100-5040	Health Insurance Expense	134,543.36	134,543.36	13,411.44	118,325.15	16,218.21	12.05 %
001-0100-5042	Employee Assistance Program	4,500.00	4,500.00	0.00	3,943.52	556.48	12.37 %
001-0100-5050	Physical & Drug Screen Exp	800.00	800.00	229.00	480.34	319.66	39.96 %
001-0100-5054	Bring Your Own Device - Phone	0.00	300.00	50.00	175.00	125.00	41.67 %
001-0100-5055	Uniform Expense	400.00	400.00	0.00	0.00	400.00	100.00 %
001-0100-5057 001-0100-5060	Vehicle Allowance Travel & Training Expense	6,000.00	6,000.00 21,350.00	0.00 643.30	5,076.72	923.28	15.39 %
001-0100-5061	Training Aids	21,350.00 500.00	500.00	0.00	16,318.23 0.00	5,031.77 500.00	23.57 %
001-0100-5062	Travel & Training - Mayor	9,706.00	9,706.00	0.00	669.93		100.00 %
001-0100-5063	Travel & Training - City Clerk	1,000.00	1,000.00	0.00	335.00	9,036.07 665.00	93.10 % 66.50 %
001-0100-5065	First Aid Expense	100.00	100.00	0.00	0.00	100.00	100.00 %
	Category: E01 - Personnel Expense Total:	699,443.55	687,743.55	40,001.65	539,565.11	148,178.44	21.55%
Catagom. F10 D.	• •	,	/-	,	000,000.11	1.0,270	22.0070
001-0100-5102	uilding & Grounds Exp Repairs & Maint - Building	5,000.00	12 222 65	2 044 00	9 402 66	4 939 00	26 40 0/
001-0100-5102	Repairs & Maint - Building Repairs & Maint - Grounds		13,232.65	2,944.99	8,403.66	4,828.99	36.49 %
001-0100-5110	Utilities - Electric	5,500.00 8,400.00	5,500.00 8,400.00	1,050.07 408.09	10,711.73	-5,211.73	-94.76 % 32.56 %
001-0100-5111	Utilities - Gas	1,000.00	1,000.00	118.35	5,665.06 1,031.76	2,734.94	
001-0100-5111	Utilities - Water	750.00	750.00	60.86	1,031.76 872.51	-31.76	-3.18 %
001-0100-5112	Com Exp - Tel Landline.Interne	8,640.24	8,640.24	1,115.96	9,059.35	-122.51 -419.11	-16.33 %
001-0100-5116	Communication Exp - Cellular	7,440.00	7,440.00	699.35	7,644.67	-419.11	-4.85 % -2.75 %
001-0100-5110	Insurance - Property	4,136.00	4,136.00	0.00	5,341.63	-1,205.63	-2.75 % -29.15 %
	Sanitation	1,080.00	1,080.00	172.50	1,045.84		
001-0100-5130				1// 50	1.1145 84	34.16	3.16 %

Budget Report				10	1 1 13cai. 2022 1 c	illou Ellullig. 12	, 51, 2022
		Original Total Budget	Current Total Budget	Period Activity	Fiscal Activity	Variance Favorable (Unfavorable)	Percent Remaining
			1, 1000000 00000	100-20 -0000		W - 1847 W. C	
001-0100-5142	Janitorial Supplies and Main	4,500.00	4,500.00	239.96	6,626.80	-2,126.80	-47.26 % 100.00 %
001-0100-5145	Tools	1,000.00 47,446.24	1,000.00 55,678.89	0.00 6,810.13	0.00 56,403.01	1,000.00 - 724.12	-1.30%
		47,440.24	33,070.03	0,010.13	30,403.01	,,,,,,,	2.0070
Category: E20 - V	• Constitution of the Cons	1 500 00	1 500 00	0.00	617.67	882.33	58.82 %
001-0100-5200	Fuel Expense	1,500.00 1,000.00	1,500.00 1,000.00	87.82	406.23	593.77	59.38 %
001-0100-5212 001-0100-5225	Service & Repair - Equipment Insurance Expense - Vehicle	1,500.00	1,500.00	0.00	171.50	1,328.50	88.57 %
001-0100-3223	Category: E20 - Vehicle Expense Total:	4,000.00	4,000.00	87.82	1,195.40	2,804.60	70.12%
Category: E30 - S	\$2000 \$200 \$100 \$100 \$200 \$200 \$200 \$200	•	•				
001-0100-5300	Supplies - Office	4,500.00	9,200.00	2,488.60	10,894.34	-1,694.34	-18.42 %
001-0100-5334	Supplies - Volunteer	2,000.00	2,000.00	0.00	1,443.60	556.40	27.82 %
001-0100-5350	Postage Expense	3,000.00	1,300.00	-720.68	852.37	447.63	34.43 %
	Category: E30 - Supply Expense Total:	9,500.00	12,500.00	1,767.92	13,190.31	-690.31	-5.52%
Category: E40 - O	perations Expense						
001-0100-5480	Dues & Subscriptions	58,800.00	64,800.00	48.83	71,445.85	-6,645.85	-10.26 %
001-0100-5505	Mayor's Expense	13,500.00	13,500.00	512.43	8,425.27	5,074.73	37.59 %
001-0100-5506	City Clerk Expense	7,100.00	7,100.00	1,081.76	4,299.84	2,800.16	39.44 %
001-0100-5510	Meeting Expense	500.00	500.00	0.00	11.02	488.98	97.80 %
001-0100-5515	Elections or Permit Fee Exp	0.00	0.00	17,741.90	17,741.90	-17,741.90	0.00 %
001-0100-5535	Sales Tax Expense	2,500.00	2,500.00	810.00	3,661.63	-1,161.63	-46.47 %
	Category: E40 - Operations Expense Total:	82,400.00	88,400.00	20,194.92	105,585.51	-17,185.51	-19.44%
Category: E55 - P	rofessional Services						
001-0100-5550	Prof Services - Acctg & Audit	12,750.00	12,750.00	0.00	12,750.00	0.00	0.00 %
001-0100-5553	Prof Services - Advertising	7,500.00	7,500.00	0.00	4,487.53	3,012.47	40.17 %
001-0100-5583	Prof Services - Legal	10,400.00	20,400.00	3,000.00	17,038.22	3,361.78	16.48 %
001-0100-5586	Prof Services - Other	16,440.00	83,440.00	11,392.77 0.00	56,159.01 0.00	27,280.99 2,500.00	32.70 % 100.00 %
001-0100-5588	Prof Services - Legal Notices Prof Services - Printing	2,500.00 100.00	2,500.00 100.00	93.39	390.05	-290.05	-290.05 %
001-0100-5589	Category: E55 - Professional Services Total:	49,690.00	126,690.00	14,486.16	90,824.81	35,865.19	28.31%
C-1 FCO N	T3 5.	,,,,,,,,,,,,,,,,,,,,,,,,,,,,,,,,,,,,,,,		•	500.000 € 200.02000.00000.00000.00000.00	Security • O the file of a control of	
001-0100-5600	Aiscellaneous Expense Miscellaneous Expense	100.00	12,999.19	2,190.77	16,515.58	-3,516.39	-27.05 %
001-0100-5608	Software - New & Renewals	13,520.00	13,520.00	0.00	3,874.31	9,645.69	71.34 %
	Category: E60 - Miscellaneous Expense Total:	13,620.00	26,519.19	2,190.77	20,389.89	6,129.30	23.11%
Category: F68 - F	Oonation Expense						
001-0100-5680	Boys and Girls Club Contract	50,000.00	50,000.00	0.00	50,000.00	0.00	0.00 %
001-0100-5681	Sr. Adults Contract	30,000.00	30,000.00	0.00	30,000.00	0.00	0.00 %
001-0100-5682	Historic Society Contract	10,000.00	10,000.00	0.00	10,000.00	0.00	0.00 %
	Category: E68 - Donation Expense Total:	90,000.00	90,000.00	0.00	90,000.00	0.00	0.00%
Category: E80 - F	ixed Assets						
001-0100-5806	Fixed Assets - Buildings	0.00	13,500.00	-13,500.00	0.00	13,500.00	100.00 %
001-0100-5898	Capital Asset Contra	0.00	0.00	13,500.00	13,500.00	-13,500.00	0.00 %
	Category: E80 - Fixed Assets Total:	0.00	13,500.00	0.00	13,500.00	0.00	0.00%
Category: E85 - I	nterest Expense						
001-0100-5850	Interest Expense	0.00	1,400.00	0.00	0.00	1,400.00	
	Category: E85 - Interest Expense Total:	0.00	1,400.00	0.00	0.00	1,400.00	100.00%
	Expense Total:	996,099.79	1,106,431.63	85,539.37	930,654.04	175,777.59	15.89%
Depart	ment: 0100 - Administration Surplus (Deficit):	5,991,636.21	5,881,304.37	553,011.10	6,258,067.58	376,763.21	-6.41%
Department: 0110 - I	nformation Technology						
Expense	<u> </u>						
Category: E01 - F	Personnel Expense						
001-0110-5060	Travel & Training Expense	6,000.00	6,000.00	462.00	4,422.00	1,578.00	
	Category: E01 - Personnel Expense Total:	6,000.00	6,000.00	462.00	4,422.00	1,578.00	26.30%
Category: E60 - I	Miscellaneous Expense						
001-0110-5604	Hardware - New & Renewals	36,500.00	56,500.00	2,966.96	54,090.57	2,409.43	4.26 %

						gg	-, 0-, 2022
		Original Total Budget	Current Total Budget	Period Activity	Fiscal Activity	Variance Favorable (Unfavorable)	Percent Remaining
001-0110-5606	IT Projects & Labor	20,000.00	26,000.00	0.00	25 901 24	198.66	
001-0110-5608	Software - New & Renewals	53,075.00	53,075.00	-18,984.50	25,801.34 95,800.44		0.76 %
001-0110-5610	Website	8,000.00	39,275.00	0.00	39,378.73	-42,725.44 -103.73	-80.50 %
001-0110-5612	IT Tools & Supplies	1,000.00	1,000.00	24.06	503.70	496.30	-0.26 % 49.63 %
001-0110-5614	Copiers & Maintenance	22,800.00	24,800.00	2,296.82	22,483.77	2,316.23	9.34 %
	Category: E60 - Miscellaneous Expense Total:	141,375.00	200,650.00	-13,696.66	238,058.55	-37,408.55	-18.64%
C-1 - 500		141,575.00	200,030.00	13,030.00	230,030.33	-37,408.33	-10.04/6
Category: E80 - 001-0110-5810		0.00	200 000 00				
001-0110-5816	Fixed Assets - Equipment	0.00	200,000.00	22,556.01	129,950.87	70,049.13	35.02 %
001-0110-3816	Capital Assets - Infrstructure Category: E80 - Fixed Assets Total:	0.00	0.00	21,089.17	21,089.17	-21,089.17	0.00 %
	Expense Total:	0.00	406,650.00	43,645.18 30,410.52	151,040.04	48,959.96	24.48%
Den	artment: 0110 - Information Technology Total:	147,375.00	406,650.00	30,410.52	393,520.59 393,520.59	13,129.41	3.23%
	Planning & Development	147,373.00	400,030.00	30,410.32	393,320.39	15,129.41	3.23%
Revenue							
Category: R10 -	Taxes - Sales						
001-0120-4656	Alcohol Sales Tax Collected	0.00	64,000.00	9,043.92	114,744.17	50,744.17	179.29 %
***************************************	Category: R10 - Taxes - Sales Total:	0.00	64,000.00	9,043.92	114,744.17	50,744.17	79.29%
Category: R20 -	Licenses Permits & Fees	0.00	0.1,000.00	3,043.32	114,744.17	30,744.17	73.2370
001-0120-4200	Act 474 Commerical SurCharge	0.00	8,000.00	445.82	10,954.35	2,954.35	136.93 %
001-0120-4206	Annex/Rezoning Fees	0.00	2,500.00	0.00	1,040.00	-1,460.00	58.40 %
001-0120-4208	Business Licenses	0.00	150,000.00	5,762.50	74,847.75	-75,152.25	50.10 %
001-0120-4210	Commercial Remodel Permits	0.00	4,500.00	365.00	9,528.95	5,028.95	211.75 %
001-0120-4214	Electrical Permits	0.00	90,000.00	6,418.16	94,713.10	4,713.10	105.24 %
001-0120-4220	HVACR Permits	0.00	50,000.00	1,851.24	60,202.34	10,202.34	120.40 %
001-0120-4226	Mobile Home Permits	0.00	1,500.00	0.00	6,055.00	4,555.00	403.67 %
001-0120-4228	New Commercial Permits	0.00	60,000.00	4,007.70	49,980.07	-10,019.93	16.70 %
001-0120-4230	Permits - Other	0.00	1,000.00	260.00	3,980.62	2,980.62	398.06 %
001-0120-4232	Plumbing/Gas Inspections	0.00	50,000.00	1,613.26	46,226.32	-3,773.68	7.55 %
001-0120-4234	Re - Inspections Fees	0.00	4,300.00	385.00	4,515.00	215.00	105.00 %
001-0120-4236	Residential Building Permits	0.00	40,000.00	3,516.52	34,030.89	-5,969.11	14.92 %
001-0120-4238	Residential Remodel Permits	0.00	3,500.00	0.00	2,725.78	-774.22	22.12 %
001-0120-4240	Sanitation License	0.00	250.00	0.00	75.00	-175.00	70.00 %
001-0120-4242	Sign Permits	0.00	5,500.00	70.00	7,265.00	1,765.00	132.09 %
001-0120-4244	Solicitation Permits	0.00	1,000.00	0.00	935.00	-65.00	6.50 %
001-0120-4248	Storage Building Permits	0.00	600.00	40.00	3,894.44	3,294.44	649.07 %
001-0120-4250	Subdivision Plat & Filing Fees	0.00	4,500.00	0.00	3,237.00	-1,263.00	28.07 %
001-0120-4256	Burn Permit	0.00	3,000.00	300.00	6,576.37	3,576.37	219.21 %
001-0120-4258	Alcohol Permits - Revenue	0.00	35,000.00	40.00	25,562.74	-9,437.26	26.96 %
	Category: R20 - Licenses Permits & Fees Total:	0.00	515,150.00	25,075.20	446,345.72	-68,804.28	13.36%
	Miscellaneous Revenue						
001-0120-4600	Miscellaneous Revenue	0.00	10,850.00	0.00	3,326.97	-7,523.03	69.34 %
	Category: R60 - Miscellaneous Revenue Total:	0.00	10,850.00	0.00	3,326.97	-7,523.03	69.34%
F	Revenue Total:	0.00	590,000.00	34,119.12	564,416.86	-25,583.14	4.34%
Expense Category: E01 -	Personnel Expense						
001-0120-5000	Salary Expense	0.00	392,488.88	29,002.39	365,320.48	27,168.40	6.92 %
001-0120-5010	Overtime Expense	0.00	1,500.00	113.61	1,251.81	248.19	16.55 %
001-0120-5020	FICA Expense	0.00	30,394.75	2,181.84	27,546.32	2,848.43	9.37 %
001-0120-5022	Unemployment Expense	0.00	360.00	0.00	209.97	150.03	41.68 %
001-0120-5025	Worker's Comp Expense	0.00	6,000.00	0.00	5,399.97	600.03	10.00 %
001-0120-5030	APERS Expense	0.00	58,993.58	4,523.12	54,274.69	4,718.89	8.00 %
001-0120-5040	Health Insurance Expense	0.00	60,136.92	6,014.26	58,262.76	1,874.16	3.12 %
001-0120-5050	Physical & Drug Screen Exp	0.00	150.00	0.00	0.00	150.00	100.00 %
001-0120-5055	Uniform Expense	0.00	1,500.00	0.00	1,290.13	209.87	13.99 %

		Original Total Budget	Current Total Budget	Period Activity	Fiscal Activity	Variance Favorable (Unfavorable)	Percent Remaining
001-0120-5060	Travel & Training Expense	0.00	11,400.00	1,689.76	11,755.34	-355.34	-3.12 %
	Category: E01 - Personnel Expense Total:	0.00	562,924.13	43,524.98	525,311.47	37,612.66	6.68%
Category: F10	- Building & Grounds Exp						
001-0120-5110	Utilities - Electric	0.00	1,320.00	102.02	1,416.28	-96.28	-7.29 %
001-0120-5111	Utilities - Gas	0.00	240.00	29.59	257.93	-17.93	-7.47 %
001-0120-5112	Utilities - Water	0.00	150.00	15.21	218.12	-68.12	-45.41 %
001-0120-5115	Com Exp - Tel Landline.Interne	0.00	1,140.00	248.00	1,555.00	-415.00	-36.40 %
001-0120-5116	Communication Exp - Cellular	0.00	5,160.00	318.67	3,847.47	1,312.53	25.44 %
001-0120-5120	Insurance - Property	0.00	300.00	0.00	0.00	300.00	100.00 %
001-0120-5130	Sanitation	0.00	264.00	43.12	258.72	5.28	2.00 %
	Category: E10 - Building & Grounds Exp Total:	0.00	8,574.00	756.61	7,553.52	1,020.48	11.90%
Category: E20	- Vehicle Expense						
001-0120-5200	Fuel Expense	0.00	8,500.00	614.18	9,162.11	-662.11	-7.79 %
001-0120-5210	Service & Repair - Vehicle	0.00	700.00	228.46	1,634.20	-934.20	-133.46 %
001-0120-5225	Insurance Expense - Vehicle	0.00	2,399.57	0.00	1,901.34	498.23	20.76 %
	Category: E20 - Vehicle Expense Total:	0.00	11,599.57	842.64	12,697.65	-1,098.08	-9.47%
Category: E30	- Supply Expense						
001-0120-5300	Supplies - Office	0.00	2,000.00	364.50	1,991.48	8.52	0.43 %
001-0120-5350	Postage Expense	0.00	2,000.00	78.59	865.83	1,134.17	56.71 %
	Category: E30 - Supply Expense Total:	0.00	4,000.00	443.09	2,857.31	1,142.69	28.57%
Category: E40	- Operations Expense						
001-0120-5405	Act 474 Surcharge	0.00	10,000.00	908.29	9,779.75	220.25	2.20 %
001-0120-5475	Credit Card Fees	0.00	12,300.00	555.73	10,814.18	1,485.82	12.08 %
001-0120-5480	Dues & Subscriptions	0.00	20,000.00	19.99	20,983.65	-983.65	-4.92 %
	Category: E40 - Operations Expense Total:	0.00	42,300.00	1,484.01	41,577.58	722.42	1.71%
Category: E55	- Professional Services						
001-0120-5553	Prof Services - Advertising	0.00	2,000.00	785.83	933.33	1,066.67	53.33 %
001-0120-5560	Vacant Home Cleanup	0.00	10,000.00	30.00	760.00	9,240.00	92.40 %
001-0120-5568	Prof Services - Electrical Ins	0.00	17,000.00	4,050.00	25,980.00	-8,980.00	-52.82 %
001-0120-5571	Prof Services - Engineering	0.00	30,000.00	0.00	620.30	29,379.70	97.93 %
001-0120-5574	Prof Services - GIS	0.00	3,000.00	0.00	2,339.68	660.32 -182.29	22.01 % -26.04 %
001-0120-5589	Prof Services - Printing	0.00	700.00	547.17 5,413.00	882.29 31,515.60	31,184.40	49.74%
	Category: E55 - Professional Services Total:	0.00	62,700.00	3,413.00	31,313.00	31,104.40	43.7470
	- Miscellaneous Expense			10.00	10.11	10.11	0.00 %
001-0120-5600	Miscellaneous Expense	0.00	0.00	10.00	-49.41	49.41	-141.31 %
001-0120-5604	Hardware - New & Renewals	0.00	1,000.00	0.00 3,000.00	2,413.14 8,553.01	31,471.99	78.63 %
001-0120-5608	Software - New & Renewals	0.00	40,025.00 41,025.00	3,010.00	10,916.74	30,108.26	73.39%
	Category: E60 - Miscellaneous Expense Total:	0.00	41,023.00	3,010.00	10,510.74	30,100.20	73.3370
	- Fixed Assets	0.00	12 (50 00	1 101 22	12 570 67	70.22	0.56 %
001-0120-5808	Capital Assets - Vehicles	0.00	12,650.00 12,650.00	1,181.33 1,181.33	12,579.67 12,579.67	70.33 70.33	0.56%
	Category: E80 - Fixed Assets Total:	0.00	12,630.00	1,101.33	12,379.07	70.33	0.3070
	- Interest Expense					200.00	100.00.0/
001-0120-5850	Interest Expense	0.00	300.00	0.00	0.00	300.00	100.00 %
	Category: E85 - Interest Expense Total:	0.00	300.00	0.00	0.00	300.00	100.00%
	Expense Total:	0.00	746,072.70	56,655.66	645,009.54	101,063.16	13.55%
Department: 0	120 - Planning & Development Surplus (Deficit):	0.00	-156,072.70	-22,536.54	-80,592.68	75,480.02	48.36%
Department: 0160) - Engineering						
Expense	= = = = = = = = = = = = = = = = = = =						
90.70	- Personnel Expense						
001-0160-5025	Worker's Comp Expense	3,600.00	4,135.00	0.00	4,132.06	2.94	
001-0160-5055	Uniform Expense	2,000.00	2,000.00	0.00	1,198.31	801.69	
001-0160-5060	Travel & Training Expense	5,000.00	2,450.00	303.06	2,406.31	43.69	
	Category: E01 - Personnel Expense Total:	10,600.00	8,585.00	303.06	7,736.68	848.32	9.88%

			-			Variance	
		Original	Current	Period	Fiscal	Favorable	Percent
		Total Budget	Total Budget	Activity	Activity	(Unfavorable)	Kemaining
) - Building & Grounds Exp		0.477.000007.0001744.0000				
001-0160-5116	Communication Exp - Cellular	1,800.00	2,350.00	178.90	2,154.83	195.17	8.31 %
	Category: E10 - Building & Grounds Exp Total:	1,800.00	2,350.00	178.90	2,154.83	195.17	8.31%
) - Vehicle Expense						
001-0160-5200	Fuel Expense	5,400.00	11,400.00	1,023.19	11,601.04	-201.04	-1.76 %
001-0160-5210	Service & Repair - Vehicle	12,960.00	1,200.00	0.00	1,401.82	-201.82	-16.82 %
001-0160-5225	Insurance Expense - Vehicle	1,500.00	1,589.24	30.68	1,592.32	-3.08	-0.19 %
	Category: E20 - Vehicle Expense Total:	19,860.00	14,189.24	1,053.87	14,595.18	-405.94	-2.86%
) - Supply Expense	5 000 00		70.00			
001-0160-5322	Supplies - Operating	5,000.00	6,900.00	79.33	6,947.80	-47.80	-0.69 %
	Category: E30 - Supply Expense Total:	5,000.00	6,900.00	79.33	6,947.80	-47.80	-0.69%
) - Miscellaneous Expense			2120	2022		
001-0160-5604	Hardware - New & Renewals	5,000.00	0.00	0.00	0.00	0.00	0.00 %
001-0160-5608	Software - New & Renewals	5,650.00	5,650.00	0.00	1,160.27	4,489.73	79.46 %
	Category: E60 - Miscellaneous Expense Total:	10,650.00	5,650.00	0.00	1,160.27	4,489.73	79.46%
The second secon) - Fixed Assets						
001-0160-5808	Capital Assets - Vehicles	0.00	13,960.00	1,611.72	15,290.32	-1,330.32	-9.53 %
	Category: E80 - Fixed Assets Total:	0.00	13,960.00	1,611.72	15,290.32	-1,330.32	-9.53%
	6 - Interest Expense						
001-0160-5850	Interest Expense	0.00	300.00	0.00	0.00	300.00	100.00 %
	Category: E85 - Interest Expense Total:	0.00	300.00	0.00	0.00	300.00	100.00%
	Expense Total:	47,910.00	51,934.24	3,226.88	47,885.08	4,049.16	7.80%
	Department: 0160 - Engineering Total:	47,910.00	51,934.24	3,226.88	47,885.08	4,049.16	7.80%
Department: 0200) - Animal Control						
Revenue							
Category: R20) - Licenses Permits & Fees						
001-0200-4202	Adoption Revenue	5,500.00	5,500.00	370.00	4,310.00	-1,190.00	21.64 %
001-0200-4222	Misc Revenue - Animal Control	8,000.00	8,000.00	665.00	10,759.66	2,759.66	134.50 %
001-0200-4224	Dog License Fee	3,500.00	3,500.00	135.00	2,046.00	-1,454.00	41.54 %
001-0200-4246	Spay & Neuter Revenue	12,500.00	12,500.00	1,020.00	11,465.00	-1,035.00	8.28 %
	Category: R20 - Licenses Permits & Fees Total:	29,500.00	29,500.00	2,190.00	28,580.66	-919.34	3.12%
Category: R40) - Fines & Forfeitures						
001-0200-4420	Animal Control Fines	6,000.00	6,000.00	1,420.00	9,458.78	3,458.78	157.65 %
	Category: R40 - Fines & Forfeitures Total:	6,000.00	6,000.00	1,420.00	9,458.78	3,458.78	57.65%
Category: R62	2 - Intergovernmental Tsfrs						
001-0200-4627	Xfer Designated Tax	593,834.00	593,834.00	49,486.00	593,832.00	-2.00	0.00 %
	Category: R62 - Intergovernmental Tsfrs Total:	593,834.00	593,834.00	49,486.00	593,832.00	-2.00	0.00%
	Revenue Total:	629,334.00	629,334.00	53,096.00	631,871.44	2,537.44	0.40%
Expense							
AGO (1.00) 1 (1.00) 1 (1.00)	L - Personnel Expense						
001-0200-5000	Salary Expense	362,644.36	362,644.36	21,730.24	274,133.37	88,510.99	24.41 %
001-0200-5005	SWB Reimbursement	92,493.00	92,493.00	7,707.75	92,493.00	0.00	0.00 %
001-0200-5010	Overtime Expense	11,000.00	11,000.00	743.44	8,805.59	2,194.41	19.95 %
001-0200-5020	FICA Expense	28,401.10	28,401.10	1,658.13	20,944.50	7,456.60	26.25 %
001-0200-5022	Unemployment Expense	576.00	576.00	0.00	261.37	314.63	54.62 %
001-0200-5025	Worker's Comp Expense	1,900.00	1,900.00	0.00	1,848.57	51.43	2.71 %
001-0200-5030	APERS Expense	55,957.26	55,957.26	3,464.12	43,177.32	12,779.94	22.84 %
001-0200-5040	Health Insurance Expense	75,076.06	75,076.06	5,505.92	53,882.00	21,194.06	28.23 %
001-0200-5050	Physical & Drug Screen Exp	500.00	500.00	0.00	350.75	149.25	29.85 %
001-0200-5055 001-0200-5060	Uniform Expense	3,000.00	3,000.00	293.79	3,390.74 5,711.41	-390.74	-13.02 %
001-0200-5065	Travel & Training Expense First Aid Expense	4,200.00 100.00	5,700.00 100.00	0.00	5,711.41 0.00	-11.41 100.00	-0.20 % 100.00 %
331 0200-3003	Category: E01 - Personnel Expense Total:	635,847.78	637,347.78	41,103.39	504,998.62	132,349.16	20.77%
	sacego, j. 202 . Croomer Expense Total.	555,547.75	03.,347.70	,	33.,330.02	202,045.10	20.770

						Variance	
		Original	Current	Period	Fiscal	Favorable	Percent
		Total Budget	Total Budget	Activity	Activity	(Unfavorable)	Remaining
Category: F10 -	Building & Grounds Exp						
001-0200-5102	Repairs & Maint - Building	23,000.00	23,000.00	480.06	5,507.77	17,492.23	76.05 %
001-0200-5104	Repairs & Maint - Grounds	7,300.00	7,300.00	255.20	2,797.15	4,502.85	61.68 %
001-0200-5110	Utilities - Electric	10,000.00	10,000.00	707.44	9,330.84	669.16	6.69 %
001-0200-5111	Utilities - Gas	480.00	480.00	49.99	330.17	149.83	31.21 %
001-0200-5112	Utilities - Water	500.00	500.00	52.49	632.89	-132.89	-26.58 %
001-0200-5115	Com Exp - Tel Landline.Interne	9,500.00	9,500.00	994.41	11,098.16	-1,598.16	-16.82 %
001-0200-5116	Communication Exp - Cellular	4,440.00	4,920.00	273.14	3,880.94	1,039.06	21.12 %
001-0200-5120	Insurance - Property	956.00	956.00	0.00	1,389.60	-433.60	-45.36 %
001-0200-5130	Sanitation	1,500.00	1,500.00	251.99	1,506.95	-6.95	-0.46 %
001-0200-5140	Supplies - B&G	500.00	500.00	0.00	428.02	71.98	14.40 %
001-0200-5142	Janitorial Supplies and Main	4,000.00	4,000.00	926.58	4,855.87	-855.87	-21.40 %
001-0200-5145	Tools	1,500.00	1,500.00	526.58	2,032.62	-532.62	-35.51 %
	Category: E10 - Building & Grounds Exp Total:	63,676.00	64,156.00	4,517.88	43,790.98	20,365.02	31.74%
Category: E20 -	Vehicle Expense						
001-0200-5200	Fuel Expense	4,500.00	4,500.00	489.28	7,464.55	-2,964.55	-65.88 %
001-0200-5210	Service & Repair - Vehicle	8,700.00	8,700.00	76.79	2,414.83	6,285.17	72.24 %
001-0200-5225	Insurance Expense - Vehicle	1,205.90	1,376.93	0.00	1,076.24	300.69	21.84 %
	Category: E20 - Vehicle Expense Total:	14,405.90	14,576.93	566.07	10,955.62	3,621.31	24.84%
Category: E30 -	Supply Expense						
001-0200-5300	Supplies - Office	1,200.00	1,250.00	170.46	2,255.79	-1,005.79	-80.46 %
001-0200-5302	Supplies - Kitchen	350.00	350.00	24.41	307.68	42.32	12.09 %
001-0200-5306	Supplies - Food Allowance	1,000.00	1,000.00	85.83	216.04	783.96	78.40 %
001-0200-5322	Supplies - Operating	9,300.00	7,700.00	661.78	1,731.87	5,968.13	77.51 %
001-0200-5350	Postage Expense	100.00	600.00	34.61	373.60	226.40	37.73 %
001-0200-5370	Medicine Expense	9,000.00	9,000.00	2,306.29	12,568.74	-3,568.74	-39.65 %
001-0200-5371	Spay & Neuter Vouchers	1,000.00	1,000.00	0.00	270.00	730.00	73.00 %
	Category: E30 - Supply Expense Total:	21,950.00	20,900.00	3,283.38	17,723.72	3,176.28	15.20%
Category: E40 -	Operations Expense						
001-0200-5475	Credit Card Fees	3,120.00	3,120.00	74.54	1,113.45	2,006.55	64.31 %
001-0200-5480	Dues & Subscriptions	12,825.00	10,225.00	313.72	752.44	9,472.56	92.64 %
	Category: E40 - Operations Expense Total:	15,945.00	13,345.00	388.26	1,865.89	11,479.11	86.02%
Category: E55 -	Professional Services						
001-0200-5577	Prof Services - Incineration & Disp	4,000.00	4,000.00	760.00	4,311.00	-311.00	-7.78 %
001-0200-5589	Prof Services - Printing	1,000.00	1,000.00	164.66	881.99	118.01	11.80 %
001-0200-5592	Prof Services - Veterinarian	25,000.00	25,000.00	6,434.12	27,068.61	-2,068.61	-8.27 %
001-0200-5593	Animal Care Charges	5,000.00	5,000.00	520.28	3,286.44	1,713.56	34.27 %
	Category: E55 - Professional Services Total:	35,000.00	35,000.00	7,879.06	35,548.04	-548.04	-1.57%
Category: E60	- Miscellaneous Expense						
001-0200-5600	Miscellaneous Expense	1,000.00	1,000.00	40.00	545.00	455.00	45.50 %
001-0200-5604	Hardware - New & Renewals	1,500.00	2,000.00	0.00	7,870.38	-5,870.38	-293.52 %
001-0200-5606	IT Projects & Labor	0.00	9,150.00	0.00	3,516.00	5,634.00	61.57 %
001-0200-5608	Software - New & Renewals	1,500.00	1,500.00	2,563.72	4,263.14	-2,763.14	-184.21 %
	Category: E60 - Miscellaneous Expense Total:	4,000.00	13,650.00	2,603.72	16,194.52	-2,544.52	-18.64%
Category: E72	- Bond Expense						
001-0200-5840	Principal on Loans	0.00	7,100.00	643.10	5,748.29	1,351.71	19.04 %
	Category: E72 - Bond Expense Total:	0.00	7,100.00	643.10	5,748.29	1,351.71	19.04%
Category: E80	- Fixed Assets						
001-0200-5808	Capital Assets - Vehicles	0.00	54,500.00	-54,586.41	0.00	54,500.00	100.00 %
001-0200-5898	Capital Asset Contra	0.00	0.00	54,958.70	54,958.70	-54,958.70	0.00 %
waster Massache (Abedreed received and an over	Category: E80 - Fixed Assets Total:	0.00	54,500.00	372.29	54,958.70	-458.70	-0.84%
			According to the Control of Contr		100 mary 100		

		Original	Current	Period	Fiscal	Variance Favorable	Percent
		Total Budget	Total Budget	Activity	Activity	(Unfavorable)	
Category: E85 -	Interest Expense						
001-0200-5850	Interest Expense	0.00	800.00	223.31	742.77	57.23	7.15 %
4444	Category: E85 - Interest Expense Total:	0.00	800.00	223.31	742.77	57.23	7.15%
	Expense Total:	790,824.68	861,375.71	61,580.46	692,527.15	168,848.56	19.60%
Denar	tment: 0200 - Animal Control Surplus (Deficit):	-161,490.68	-232,041.71	-8,484.46	-60,655.71	171,386.00	73.86%
Department: 0300 -				,,,,,,,,	/		
Revenue	Court						
	Fines & Forfeitures						
001-0300-4400	Act 316 of 1991 Revenue	200.00	200.00	18.12	217.44	17.44	108.72 %
001-0300-4412	City Attorney Reim	26,000.00	26,000.00	2,190.68	26,288.16	288.16	101.11 %
001-0300-4414	Court Fines	400,000.00	400,000.00	21,857.21	360,450.50	-39,549.50	9.89 %
001-0300-4416	District Court Reim	14,000.00	14,000.00	1,181.04	14,172.48	172.48	101.23 %
001-0300-4424	Judge Retirement Reim	4,700.00	4,700.00	394.84	4,738.08	38.08	100.81 %
001-0300-4426	Ordinance 89-15 Revenue	23,000.00	23,000.00	1,966.60	23,599.20	599.20	102.61 %
001-0300-4428	Warrant Fees	65,000.00	65,000.00	1,755.00	40,780.05	-24,219.95	37.26 %
	Category: R40 - Fines & Forfeitures Total:	532,900.00	532,900.00	29,363.49	470,245.91	-62,654.09	11.76%
Category: R60 -	Miscellaneous Revenue						
001-0300-4600	Miscellaneous Revenue	50,520.00	50,520.00	1,387.10	50,487.17	-32.83	0.06 %
***************************************	Category: R60 - Miscellaneous Revenue Total:	50,520.00	50,520.00	1,387.10	50,487.17	-32.83	0.06%
Catagony P64	Reimbursement		5. 7. C.	•	• • • • • • • • • • • • • • • • • • • •		
001-0300-4640	Reimbursement RevSaline County	160,000.00	160,000.00	0.00	173,130.76	13,130.76	108.21 %
001-0300-4040	Category: R64 - Reimbursement Total:	160,000.00	160,000.00	0.00	173,130.76	13,130.76	8.21%
	_						6.67%
	Revenue Total:	743,420.00	743,420.00	30,750.59	693,863.84	-49,556.16	0.07%
Expense							
and the same of th	Personnel Expense	205 200 71	205 200 71	22 100 01	202 776 12	2 114 50	0.71 %
001-0300-5000	Salary Expense	295,890.71	295,890.71	23,109.01	293,776.13	2,114.58	0.71 %
001-0300-5010	Overtime Expense	500.00	500.00	0.00	0.00	500.00	100.00 %
001-0300-5020	FICA Expense	22,674.14	22,674.14	1,700.82	21,684.68	989.46	4.36 %
001-0300-5022	Unemployment Expense	420.00	420.00	6.72 0.00	240.45	179.55	42.75 % -62.40 %
001-0300-5025	Worker's Comp Expense APERS Expense	1,300.00	1,300.00		2,111.14	-811.14 400.64	0.88 %
001-0300-5030		45,407.06 10,000.00	45,407.06 10,000.00	3,602.40 0.00	45,006.42 38,819.87	-28,819.87	
001-0300-5038	Pension Expense-Judge Rtmnt			4,997.58	48,679.08	-3,930.84	-8.78 %
001-0300-5040	Health Insurance Expense	44,748.24	44,748.24	4,997.38 68.99	84.59		71.80 %
001-0300-5050	Physical & Drug Screen Exp	300.00 500.00	300.00 500.00	0.00	0.00	215.41 500.00	100.00 %
001-0300-5055	Uniform Expense Travel & Training Expense		10,500.00	0.00	4,418.58	6,081.42	57.92 %
001-0300-5060 001-0300-5070	Judge - Share to State	10,500.00 30,000.00	30,000.00	2,405.17	28,862.15	1,137.85	3.79 %
001-0300-3070	Category: E01 - Personnel Expense Total:	462,240.15	462,240.15	35,890.69	483,683.09	-21,442.94	-4.64%
		402,240.13	402,240.23	33,030.03	103,003.03	22,112.51	1.0170
	Building & Grounds Exp	11 000 00	11 000 00	0.00	54.60	10.045.40	99.50 %
001-0300-5102	Repairs & Maint - Building Utilities - Electric	11,000.00	11,000.00	0.00	54.60	10,945.40	
001-0300-5110		6,000.00	6,000.00	408.09	5,665.05	334.95	5.58 %
001-0300-5111	Utilities - Gas	1,200.00 650.00	1,200.00 650.00	118.36 60.85	1,031.77 872.49	168.23 -222.49	14.02 % -34.23 %
001-0300-5112 001-0300-5115	Utilities - Water	3,216.00	3,216.00	615.87	4,078.79	-862.79	-26.83 %
001-0300-5113	Com Exp - Tel Landline.Interne Sanitation	1,080.00	1,080.00	172.50	1,035.00	45.00	4.17 %
001-0300-5142	Janitorial Supplies and Main	500.00	500.00	25.00	865.15	-365.15	-73.03 %
001 0300 3142	Category: E10 - Building & Grounds Exp Total:	23,646.00	23,646.00	1,400.67	13,602.85	10,043.15	42.47%
0-1 F00	CHANGE THE CONTRACTOR OF THE CONTRACTOR CONT	,,,,,,,,,	,5.0.00	_,	,002.00	_3,0 .0.23	
	- Supply Expense	0.000.00	9 000 00	2 022 12	0 000 70	101 22	2 12 %
001-0300-5300 001-0300-5350	Supplies - Office Postage Expense	9,000.00 2,000.00	9,000.00 2,000.00	2,833.12 2,072.31	8,808.78 3,268.55	191.22 -1,268.55	2.12 % -63.43 %
001-0300-3330	Category: E30 - Supply Expense Total:	11,000.00	11,000.00	4,905.43	12,077.33	-1,208.55 - 1,077.33	-9.79%
12 to	Codera Maria and	11,000.00	11,000.00	4,505.45	12,077.33	1,077.33	3.13/0
	- Operations Expense	2,000,00	2,000,00	300.00	1 014 00	1 105 03	20 52 0/
001-0300-5480	Dues & Subscriptions Catagory F40 Operations Expanse Totals	3,000.00	3,000.00	206.00	1,814.08	1,185.92	
	Category: E40 - Operations Expense Total:	3,000.00	3,000.00	206.00	1,814.08	1,185.92	39.53%

		Original Total Budget	Current Total Budget	Period Activity	Fiscal Activity	Variance Favorable (Unfavorable)	Percent Remaining
Category: ES	55 - Professional Services						
001-0300-5553	Prof Services - Advertising	500.00	500.00	0.00	0.00	500.00	100.00 %
001-0300-5589	Prof Services - Printing	5,000.00	5,000.00	0.00	3,651.16	1,348.84	26.98 %
	Category: E55 - Professional Services Total:	5,500.00	5,500.00	0.00	3,651.16	1,848.84	33.62%
Category: E	50 - Miscellaneous Expense						
001-0300-5608	Software - New & Renewals	1,272.00	1,272.00	0.00	0.00	1,272.00	100.00 %
001-0300-5614	Copiers & Maintenance	3,168.00	3,168.00	234.19	2,753.68	414.32	13.08 %
	Category: E60 - Miscellaneous Expense Total:	4,440.00	4,440.00	234.19	2,753.68	1,686.32	37.98%
	Expense Total:	509,826.15	509,826.15	42,636.98	517,582.19	-7,756.04	-1.52%
	Department: 0300 - Court Surplus (Deficit):	233,593.85	233,593.85	-11,886.39	176,281.65	-57,312.20	24.53%
Department: 04	00 - Parks						
Revenue							
Category: R	60 - Miscellaneous Revenue						
001-0400-4600	Miscellaneous Revenue	0.00	0.00	0.00	2,333.67	2,333.67	0.00 %
	Category: R60 - Miscellaneous Revenue Total:	0.00	0.00	0.00	2,333.67	2,333.67	0.00%
Category: R	62 - Intergovernmental Tsfrs						
001-0400-4627	Xfer Designated Tax	593,834.00	593,834.00	49,486.00	593,832.00	-2.00	0.00 %
001-0400-4629	Xfer Park 1/8 O & M	742,292.00	742,292.00	61,858.00	742,296.00	4.00	100.00 %
	Category: R62 - Intergovernmental Tsfrs Total:	1,336,126.00	1,336,126.00	111,344.00	1,336,128.00	2.00	0.00%
Category: R	66 - Sale of Equipment						
001-0400-4900	Sale of Fixed Assets	0.00	2,120.00	0.00	2,120.02	0.02	100.00 %
	Category: R66 - Sale of Equipment Total:	0.00	2,120.00	0.00	2,120.02	0.02	0.00%
	Revenue Total:	1,336,126.00	1,338,246.00	111,344.00	1,340,581.69	2,335.69	0.17%
Expense							
Category: E	01 - Personnel Expense						
001-0400-5000	Salary Expense	409,938.00	409,938.00	31,715.21	395,988.96	13,949.04	3.40 %
001-0400-5001	Part Time Labor	30,000.00	30,000.00	0.00	6,633.61	23,366.39	77.89 %
001-0400-5005	SWB Reimbursement	184,986.00	184,986.00	15,415.50	184,986.00	0.00	0.00 %
001-0400-5010	Overtime Expense	7,000.00	7,000.00	0.00	8,113.74	-1,113.74	-15.91 %
001-0400-5020	FICA Expense	34,648.61	34,648.61	2,357.60	31,134.22	3,514.39	10.14 %
001-0400-5022	Unemployment Expense	900.00	900.00	0.00	331.46	568.54	63.17 %
001-0400-5025	Worker's Comp Expense	11,000.00	11,000.00	0.00	12,224.00	-1,224.00	
001-0400-5030	APERS Expense	63,555.99	63,555.99	4,828.41 8,265.05	61,837.74 77,952.57	1,718.25 5,370.21	
001-0400-5040 001-0400-5050	Health Insurance Expense Physical & Drug Screen Exp	83,322.78 1,050.00	83,322.78 1,050.00	0.00	419.75	630.25	60.02 %
001-0400-5055	Uniform Expense	500.00	500.00	1,342.10	3,060.76	-2,560.76	
001-0400-5057	Vehicle Allowance	6,000.00	6,000.00	0.00	5,076.94	923.06	
001-0400-5060	Travel & Training Expense	10,400.00	10,400.00	2,320.00	9,153.63	1,246.37	
	Category: E01 - Personnel Expense Total:	843,301.38	843,301.38	66,243.87	796,913.38	46,388.00	
Category: F	10 - Building & Grounds Exp						
001-0400-5120	Insurance - Property	1,526.00	3,226.00	0.00	3,168.59	57.41	1.78 %
001-0400-5145	Tools	2,000.00	2,000.00	71.69	2,126.50	-126.50	
	Category: E10 - Building & Grounds Exp Total:	3,526.00	5,226.00	71.69	5,295.09	-69.09	
Category: F	20 - Vehicle Expense						
001-0400-5200	Fuel Expense	15,000.00	20,000.00	1,537.25	23,388.48	-3,388.48	-16.94 %
001-0400-5210	Service & Repair - Vehicle	10,000.00	4,500.00	0.00	0.00	4,500.00	
001-0400-5225	Insurance Expense - Vehicle	5,000.00	5,133.39	0.00	5,187.58	-54.19	-1.06 %
	Category: E20 - Vehicle Expense Total:	30,000.00	29,633.39	1,537.25	28,576.06	1,057.33	3.57%
Category: E	30 - Supply Expense						
001-0400-5350	Postage Expense	100.00	600.00	0.00	266.69	333.31	55.55 %
	Category: E30 - Supply Expense Total:	100.00	600.00	0.00	266.69	333.31	
Category: F	40 - Operations Expense						
001-0400-5535	Sales Tax Expense	1,000.00	2,000.00	0.00	1,737.68	262.32	13.12 %
	Category: E40 - Operations Expense Total:	1,000.00	2,000.00	0.00	1,737.68	262.32	
		<u></u>	250				

						Variance	
		Original	Current	Period	Fiscal	Favorable	Percent
		Total Budget	Total Budget	Activity	Activity	(Unfavorable)	Remaining
	Professional Services						
001-0400-5550	Prof Services - Acctg & Audit	5,000.00	5,000.00	0.00	4,000.00	1,000.00	20.00 %
001-0400-5586	Prof Services - Other	30,000.00	33,550.00	4,674.93	35,309.93	-1,759.93	-5.25 %
	Category: E55 - Professional Services Total:	35,000.00	38,550.00	4,674.93	39,309.93	-759.93	-1.97%
Category: E60 - I	Miscellaneous Expense						
001-0400-5600	Miscellaneous Expense	0.00	0.00	0.00	77.73	-77.73	0.00 %
001-0400-5604	Hardware - New & Renewals	2,500.00	2,500.00	0.00	1,917.02	582.98	23.32 %
001-0400-5608	Software - New & Renewals	15,605.00	15,605.00	1,500.00	15,674.42	-69.42	-0.44 %
	Category: E60 - Miscellaneous Expense Total:	18,105.00	18,105.00	1,500.00	17,669.17	435.83	2.41%
Category: E72 - I	Bond Expense						
001-0400-5840	Principal for Loans	65,993.08	104,993.08	10,371.74	114,570.53	-9,577.45	-9.12 %
	Category: E72 - Bond Expense Total:	65,993.08	104,993.08	10,371.74	114,570.53	-9,577.45	-9.12%
Category: E80 - I	Fixed Assets						
001-0400-5808	Capital Assets - Vehicles	0.00	10,400.00	1,082.30	11,503.86	-1,103.86	-10.61 %
001-0400-5810	Fixed Assets - Equipment	0.00	15,000.00	-14,572.22	0.00	15,000.00	100.00 %
001-0400-5898	Capital Asset Contra	0.00	0.00	146,557.44	146,557.44	-146,557.44	0.00 %
	Category: E80 - Fixed Assets Total:	0.00	25,400.00	133,067.52	158,061.30	-132,661.30	-522.29%
Category: E85 - I	nterest Expense						
001-0400-5850	Interest Expense	1,038.88	4,938.88	480.07	5,378.74	-439.86	-8.91 %
	Category: E85 - Interest Expense Total:	1,038.88	4,938.88	480.07	5,378.74	-439.86	-8.91%
	Expense Total:	998,064.34	1,072,747.73	217,947.07	1,167,778.57	-95,030.84	-8.86%
	Department: 0400 - Parks Surplus (Deficit):	338,061.66	265,498.27	-106,603.07	172,803.12	-92,695.15	34.91%
**************************************	Parks - Mills Park & Pool						
Revenue							
Category: R50 - 5							
001-0410-4500	Mills Pool-Admin/Concessions	6,000.00	6,000.00	0.00	168.00	-5,832.00	97.20 %
001-0410-4532	Admissions	59,000.00	59,000.00	0.00	68,344.50	9,344.50	115.84 %
001-0410-4534	Pavillion Fees	6,000.00	6,000.00	0.00	11,300.00	5,300.00	188.33 %
	Category: R50 - Sale of Services Total:	71,000.00	71,000.00	0.00	79,812.50	8,812.50	12.41%
	Revenue Total:	71,000.00	71,000.00	0.00	79,812.50	8,812.50	12.41%
Expense							
• ,	Personnel Expense						
001-0410-5001	Part Time Labor	23,000.00	31,300.00	0.00	30,769.87	530.13	1.69 %
001-0410-5020	FICA Expense	1,759.50	2,359.50	0.00	2,353.93	5.57	0.24 %
001-0410-5022	Unemployment Expense	0.00	10.00	0.00	0.18	9.82	98.20 %
	Category: E01 - Personnel Expense Total:	24,759.50	33,669.50	0.00	33,123.98	545.52	1.62%
Category: E10 - E	Building & Grounds Exp						
001-0410-5102	Repairs & Maint - Building	2,000.00	2,000.00	238.41	238.41	1,761.59	88.08 %
001-0410-5104	Repairs & Maint - Grounds	13,000.00	13,000.00	32.37	1,409.30	11,590.70	89.16 %
001-0410-5105	Repairs & Maint - Pool	5,000.00	12,000.00	289.21	11,452.75	547.25	4.56 %
001-0410-5110	Utilities - Electric	7,000.00	7,000.00	662.25	9,588.53	-2,588.53	-36.98 %
001-0410-5111	Utilities - Gas	150.00	150.00	11.37	147.65	2.35	1.57 %
001-0410-5112	Utilities - Water	1,500.00	1,500.00	311.37	5,996.78	-4,496.78	-299.79 %
001-0410-5115	Com Exp - Tel Landline.Interne	0.00	1,620.00	179.52	1,852.72	-232.72	-14.37 %
001-0410-5120	Insurance - Property	500.00	500.00	0.00	567.26	-67.26	-13.45 %
	Category: E10 - Building & Grounds Exp Total:	29,150.00	37,770.00	1,724.50	31,253.40	6,516.60	17.25%
Category: E30 - S	600 0 M # CO # 0 10 0 M # 1 0 0 0 0 M # 1 0 0 0 0 0 0 0 0 0 0 0 0 0 0 0 0 0 0						
001-0410-5308	Supplies - Concession	3,500.00	3,500.00	0.00	16.59	3,483.41	99.53 %
001-0410-5328	Supplies - Pools	12,000.00	12,000.00	0.00	13,075.65	-1,075.65	-8.96 %
	Category: E30 - Supply Expense Total:	15,500.00	15,500.00	0.00	13,092.24	2,407.76	15.53%

		Original Total Budget	Current Total Budget	Period Activity	Fiscal Activity	Variance Favorable (Unfavorable)	Percent Remaining
Category: E80 - F	ixed Assets						
001-0410-5816	Capital Assets - Infrastructure	0.00	375,000.00	-16,178.25	0.00	375,000.00	100.00 %
	Category: E80 - Fixed Assets Total:	0.00	375,000.00	-16,178.25	0.00	375,000.00	100.00%
	Expense Total:	69,409.50	461,939.50	-14,453.75	77,469.62	384,469.88	83.23%
Department: 042	10 - Parks - Mills Park & Pool Surplus (Deficit):	1,590.50	-390,939.50	14,453.75	2,342.88	393,282.38	100.60%
Department: 0420 - I	Parks - Midland						
Category: R74 - S	Sponsorships						
001-0420-4740	User Agre Fees/Sponsors	24,000.00	74,000.00	0.00	81,325.00	7,325.00	109.90 %
	Category: R74 - Sponsorships Total:	24,000.00	74,000.00	0.00	81,325.00	7,325.00	9.90%
	Revenue Total:	24,000.00	74,000.00	0.00	81,325.00	7,325.00	9.90%
Expense							
	Building & Grounds Exp	29,000.00	29,000.00	382.01	30,567.83	-1,567.83	-5.41 %
001-0420-5104 001-0420-5110	Repairs & Maint - Grounds Utilities - Electric	18,744.00	18,744.00	1,624.20	14,570.93	4,173.07	22.26 %
001-0420-5110	Utilities - Water	1,380.00	1,380.00	118.57	1,418.33	-38.33	-2.78 %
	Category: E10 - Building & Grounds Exp Total:	49,124.00	49,124.00	2,124.78	46,557.09	2,566.91	
Category: E80 -		,	•				
001-0420-5816	Capital Assets - Infrastructure	0.00	351,800.00	0.00	351,746.25	53.75	0.02 %
***************************************	Category: E80 - Fixed Assets Total:	0.00	351,800.00	0.00	351,746.25	53.75	0.02%
	Expense Total:	49,124.00	400,924.00	2,124.78	398,303.34	2,620.66	0.65%
Depart	ment: 0420 - Parks - Midland Surplus (Deficit):	-25,124.00	-326,924.00	-2,124.78	-316,978.34	9,945.66	3.04%
Department: 0430 - Revenue Category: R30 -	Membership Fees				100 151 55	45054545	50.21 %
001-0430-4300	Membership Family	335,000.00	335,000.00	11,773.00	166,454.55	-168,545.45	
001-0430-4304	Membership Silver Sneakers	35,000.00	35,000.00 370,000.00	3,637.00 15,410.00	48,176.10 214,630.65	13,176.10 -155,369.35	
	Category: R30 - Membership Fees Total:	370,000.00	370,000.00	13,410.00	214,030.03	-133,303.33	41.5570
Category: R33 -	Equipment Rental	80,545.00	44,545.00	2,140.00	36,870.00	-7,675.00	17.23 %
001-0430-4332 001-0430-4340	Room Rental Party Room	15,000.00	15,000.00	150.00	17,320.00	2,320.00	
001-0430-4350	Use Agreement Fees	26,450.00	26,450.00	300.00	32,595.00	6,145.00	
001-0430-4354	Tournaments	65,000.00	65,000.00	0.00	45,234.00	-19,766.00	30.41 %
was a second of the second of	Category: R33 - Rental Fees Total:	186,995.00	150,995.00	2,590.00	132,019.00	-18,976.00	12.57%
Category: R36 -	Park Program Fees						
001-0430-4364	Basketball	63,000.00	63,000.00	-3,336.00	63,347.00	347.00	
001-0430-4366	BASS Swim Program	38,000.00	38,000.00	40.00	20,006.40	-17,993.60	
001-0430-4382	Pool Swim Lessons	55,000.00	55,000.00	3,565.80	63,877.80	8,877.80	
	Category: R36 - Park Program Fees Total:	156,000.00	156,000.00	269.80	147,231.20	-8,768.80	3.02%
	Sale of Services	75,000,00	45,000.00	2 410 50	48,543.55	3,543.55	107.87 %
001-0430-4500	Concessions - Bishop	75,000.00 35,000.00	35,000.00	3,410.50 3,410.00	40,974.20	5,974.20	
001-0430-4514 001-0430-4530	Daily Admissions Adults Merchandise Sales	10,000.00	10,000.00	9.00	647.00	-9,353.00	
001-0430-4534	Red Cross Programs	12,000.00	12,000.00	975.00	10,220.00	-1,780.00	14.83 %
001 0100 100 1	Category: R50 - Sale of Services Total:	132,000.00	102,000.00	7,804.50	100,384.75	-1,615.25	1.58%
Category: R60 -	Miscellaneous Revenue						
001-0430-4600	Miscellaneous Revenue	5,000.00	5,000.00	109.41	7,304.07	2,304.07	146.08 %
	Category: R60 - Miscellaneous Revenue Total:	5,000.00	5,000.00	109.41	7,304.07	2,304.07	46.08%
Category: R74 -	Sponsorships						
001-0430-4740	User Agre Fees/Sponsors	98,500.00	98,500.00	0.00	64,777.21	-33,722.79	
	Category: R74 - Sponsorships Total:	98,500.00	98,500.00	0.00	64,777.21	-33,722.79	34.24%
	Revenue Total:	948,495.00	882,495.00	26,183.71	666,346.88	-216,148.12	24.49%

Expense							Variance		
Category: E01 - Personnel Expense			Original	Current	Period	Fiscal		Percent	
Category: E01 - Personnel Expense 380,569 0 380,569 0 2,95,756 369,810 6 10,758 37 281,810			Total Budget	Total Budget	Activity	Activity	(Unfavorable)	Remaining	
	Expense								
Display	Category: E0:	1 - Personnel Expense							
Ditable Dita	001-0430-5000	Salary Expense	380,569.00	380,569.00	29,557.62	369,810.63	10,758.37	2.83 %	
PICA Expense 43,647.95 43,647.95 3,710.11 50,622.16 6,974.21 17.89.85	001-0430-5001	Part Time Labor	185,000.00	194,000.00	17,891.90	261,430.10	-67,430.10	-34.76 %	
1,540,00 1,540,00 1,540,00 1,540,00 4,571 1,265,89 2,74,11 1,780,80 1,040,050,050 1,540,00	001-0430-5010	Overtime Expense	5,000.00	5,000.00	548.91	8,031.65	-3,031.65	-60.63 %	
		FICA Expense	43,647.95	43,647.95	3,710.01	50,622.16	-6,974.21	-15.98 %	
Name			1,540.00	1,540.00	45.71	1,265.89	274.11	17.80 %	
	***************************************			4,200.00	0.00		-467.46	-11.13 %	
0.01-0430-5050 Physical & Drug Screen Exp 1,200.00 1,200.00 275.97 1,812.32 612.32 510.33 0.01-0430-5055 Uniform Expense 4,000.00 4,000.00 54.69 2,034.27 1,965.73 49.14 Category: E10 - Pessonnel Expense Total: 736,879.08 745,879.08 62,414.52 807,822.09 61,943.01 8-30% Category: E10 - Building & Grounds Exp 55,400.00 55,400.00 17,206.88 55,479.02 7-9.00 -0.14 0.01-0430-5102 Repairs & Maint - Foulds 78,000.00 78,000.00 202.08 63,554.83 1,445.17 18.52 0.01-0430-5105 Repairs & Maint - Fool 55,000.00 155,000.00 9,818.76 153,613.85 1,386.15 0.89 0.01-0430-5106 Repairs & Maint - Splash Pad 7,000.00 7,000.00 0.00 107.46 68,892.54 98.46 0.01-0430-5110 Utilities - Electric 220,000.00 264,000.00 20,812.44 284,473.23 -20,473.23 -7.76 0.01-0430-5111 Utilities - Gas 38,000.00 53,000.00 41,65.2 57,203.04 -4,003.04 -7.93 0.01-0430-5112 Utilities - Water 8,894.00 8,984.00 406.28 6,870.56 -4,576.56 -20.99 0.01-0430-5115 Come Exp - Tel Landline.Interne 21,804.00 21,804.00 23,03.59 26,380.56 -4,576.56 -20.99 0.01-0430-5120 Insurance - Property 38,230.00 38,230.00 0.00 49,199.12 -10,969.12 -28.69 0.01-0430-5120 Insurance - Property 38,230.00 38,230.00 0.00 49,199.12 -10,969.12 -28.69 0.01-0430-5140 Supplies - B&G Grounds Exp Total S0,000 2,000.00 1,406.91 2,283.43 -28.43 14.17 0.01-0430-5120 Supplies - B&G Grounds Exp Total S0,000.00 2,000.00 1,258.12 26,006.71 -1,066.71 -6.43 0.01-0430-5142 Janitorial Supplies and Main 25,000.00 25,000.00 1,258.12 26,006.71 -1,066.71 -6.43 0.01-0430-5308 Supplies - Coresion 60,000.00 2,000.00 2,271.43 18,281.02 17,18.98 8.59 0.01-0430-5320 Souplies - Coresion 60,000.00 64,000.00 63.60 16,687.94 -2,687.94 -19,20 0.01-0430-5330 Supplies - Park Programs 14,000.00 14,000.00		CAN 1882 P PAY SORBAR SHIP RE 1 1000 P 1000			2-00-00-00-00-00-00-00-00-00-00-00-00-00		1,107.13		
Octobe Category: ED1 - Personnel Expense A,000.00 A,000.00 5.6.69 A,034.27 A,96.73 A9.14 % Category: ED1 - Personnel Expense Total: 736,873.08 745,873.08 62,414.52 807,822.09 6.1943.01 8.30% Category: ED1 - Building & Grounds Exp					0.00.000 1.27 0.02 0.00 0.000	100000000000000000000000000000000000000	2022		
Category: E10 - Personnel Expense Total: 736,879.08 745,879.08 62,414.52 807,822.09 -61,943.01 -8.30% Category: E10 - Building & Grounds Exp 001-0430-5102 Repairs & Maint - Building 55,400.00 75,000.00 202.08 63,554.83 14,445.17 18.52 % 001-0430-5105 Repairs & Maint - Forounds 7,800.00 155,000.00 9,481.76 153,613.85 1,386.15 0.89 % 001-0430-5105 Repairs & Maint - Foround 7,000.00 7,000.00 0.00 107.46 6,892.54 98.46 % 001-0430-5110 Utilities - Electric 220,000.00 264,000.00 20,812.44 284,473.23 -20,473.23 -7,76 % 001-0430-5111 Utilities - Water 8,984.00 8,984.00 466.65 5 57,203.04 -4,203.04 -7,93 % 001-0430-5112 Utilities - Water 8,984.00 8,984.00 460.28 6,870.56 2,134.4 23.52 % 001-0430-5120 Insurance - Property 38,230.00 38,230.00 0.0 49,191.21 1,096.91 2,28.44 <t< td=""><td></td><td></td><td></td><td></td><td></td><td></td><td></td><td></td></t<>									
Category: E10 - Building & Grounds Exp 001-0430-5102 Repairs & Maint - Building 55,400.00 78,000.00 20,088 55,479.02 -79.02 -0.14 % 001-0430-5104 Repairs & Maint - Grounds 78,000.00 78,000.00 20,088 63,554.83 1,445.17 18.52 % 001-0430-5105 Repairs & Maint - Splash Pad 7,000.00 7,000.00 0.00 107.46 6,892.54 98.66 % 001-0430-5105 Repairs & Maint - Splash Pad 7,000.00 264,000.00 0.00 107.46 6,892.54 98.66 % 001-0430-5110 Utilities - Electric 220,000.00 264,000.00 0.018.12 4 284,471.23 -7,76 % 001-0430-5111 Utilities - Water 8,984.00 8,984.00 406.28 6,870.56 2,113.44 235.2 % 001-0430-5112 Utilities - Water 8,984.00 2,803.09 26,380.56 4,575.65 20.99 % 001-0430-5116 Com Exp. Tel Landline. Interne 21,804.00 6,240.00 517.56 6,220.18 19.82 0.32 % 001-0430-5120	001-0430-5055	· · · · · · · · · · · · · · · · · · ·							
		Category: Eu1 - Personnel Expense Total:	736,879.08	745,879.08	62,414.52	807,822.09	-61,943.01	-8.30%	
Name) - Building & Grounds Exp							
001-0430-5105 Repairs & Maint - Pool 55,000.00 155,000.00 9,481.76 133,613.85 1,386.15 0.89 % 001-0430-5106 Repairs & Maint - Splash Pad 7,000.00 7,000.00 0.00 107.46 6,892.54 98.46 % 001-0430-5110 Utilities - Sat 38,000.00 26,000.00 20,812.44 284,473.23 -20,473.23 -77.6 % 001-0430-5111 Utilities - Gas 38,000.00 53,000.00 4,166.52 57,203.04 -4,203.04 -7.93 % 001-0430-5112 Utilities - Water 8,984.00 8,984.00 406.28 6,870.56 2,113.44 23.52 % 001-0430-5115 Come Exp - Tel Landline.Interne 21,804.00 21,804.00 2,303.59 26,380.56 -4,576.56 20.99 % 001-0430-5116 Communication Exp - Cellular 6,240.00 6,240.00 517.56 6,220.18 19.82 0.32 % 001-0430-5120 Insurance - Property 38,230.00 38,230.00 0.00 49,199.12 -10,969.12 -28.69 % 001-0430-5130 Sanitation 34,500.00 34,500.00 5,856.11 44,879.18 -10,379.18 30.08 % 001-0430-5140 Supplies - B&G 2,000.00 2,000.00 1,406.91 2,283.43 -283.43 -14.17 % 001-0430-5140 Supplies - B&G 2,000.00 2,500.00 1,406.91 2,283.43 -283.43 -14.17 % 001-0430-5142 Barriaria Supplies and Main 25,000.00 25,000.00 1,258.12 26,606.71 -1,606.71 -6,43 % 001-0430-5142 Service & Repair - Equipment 35,000.00 20,000.00 2,271.43 18,281.02 1,718.98 8.59 % Category: E20 - Vehicle Expense 501-0430-5212 Service & Repair - Equipment 35,000.00 20,000.00 2,271.43 18,281.02 1,718.98 8.59 % 001-0430-5300 Supplies - Park Programs 14,000.00 44,000.00 2,301.00 42,379.32 -379.32 -0.90 % 001-0430-5300 Supplies - Park Programs 14,000.00 44,000.00 213.00 42,379.32 -379.32 -0.90 % 001-0430-5332 Supplies - Park Programs 14,000.00 6,000.00 0.00 963.32 5,036.68 83.94 % 001-0430-5332 Supplies - Park Programs 14,000.00 6,000.00 0.00 963.32 5,036.68 83.94 % 001-0430-5340 Sabs Sprigtam Expense 12,000.00 6,000.00 154.20 7,008.82 -1,008.82	A CONTRACTOR OF THE PARTY OF TH	-	55,400.00	55,400.00	17,206.88	55,479.02	-79.02	-0.14 %	
Oct		STATE OF THE PROPERTY OF THE P		78,000.00	202.08	63,554.83		18.52 %	
O1-0430-5110 Utilities - Electric 220,000.00 264,000.00 20,812.44 284,473.23 -20,473.23 -7.76 % O01-0430-5111 Utilities - Gas 38,000.00 53,000.00 41,66.52 57,203.04 -4,203.04 -7.93 % O01-0430-5112 Utilities - Water 8,984.00 8,984.00 406.28 6,870.56 2,113.44 23.52 % O01-0430-5115 Com Exp - Tel Landline.Interne 21,804.00 21,804.00 2,033.59 26,380.56 -4,576.56 -20.99 % O01-0430-5116 Communication Exp - Cellular 6,240.00 6,240.00 517.56 6,220.18 19.82 0.32 % O01-0430-5120 Insurance - Property 38,230.00 38,230.00 0.00 49,1991.2 -10,969.12 -28,66.9 % O01-0430-5120 Insurance - Property 38,230.00 34,500.00 5,865.11 44,879.18 -10,379.18 -30.08 % O01-0430-5140 Supplies - B&G 2,000.00 2,000.00 1,406.91 2,283.43 -283.43 -14.17 % O01-0430-5142 Janitorial Supplies and Main 25,000.00 25,000.00 1,258.12 26,666.71 -1,606.71 -6.43 % Category: E10 - Building & Grounds Exp Total: 35,000.00 20,000.00 2,271.43 18,281.02 1,718.98 8.59 % Category: E20 - Vehicle Expense Sop.158.00 20,000.00 2,271.43 18,281.02 1,718.98 8.59 % Category: E20 - Vehicle Expense Total: 35,000.00 2,000.00 2,271.43 18,281.02 1,718.98 8.59 % Category: E20 - Vehicle Expense Total: 35,000.00 2,000.00 2,271.43 18,281.02 1,718.98 8.59 % Category: E20 - Vehicle Expense Total: 35,000.00 2,000.00 2,271.43 18,281.02 1,718.98 8.59 % Category: E30 - Supplies - Concession 60,000.00 2,000.00 2,271.43 18,281.02 1,718.98 8.59 % O1-0430-5308 Supplies - Park Programs 14,000.00 14,000.00 360.68 16,687.94 -2,687.94 19.20 % O1-0430-5332 Supplies - Park Programs 14,000.00 14,000.00 360.68 16,687.94 -2,687.94 19.20 % O1-0430-5332 Supplies - Park Programs 14,000.00 6,000.00 0.00 963.32 5,036.68 83.94 % Category: E30 - Supply Expense Total: 82,500.00 6,000.00 0.00 963.32 5,036.68 83.94 % Category:				- 1 To a construction	45		1,386.15		
Oli-0430-5111		White State of Salarita Carlot State of Salarita Carlots Carlots State of Salarita Carlots							
001-0430-5112 Utilities - Water 8,984.00 8,984.00 2,001-0430-5115 Com Exp - Tel Landline.Interne 21,804.00 21,804.00 2,303.59 26,380.56 2,113.44 23.52 % 001-0430-5115 Com Exp - Tel Landline.Interne 21,804.00 6,240.00 517.56 6,220.18 19.82 0.32 % 001-0430-5120 Insurance - Property 38,230.00 38,230.00 0.00 49199.12 -10,969.12 28,69 % 001-0430-5130 Sanitation 34,500.00 34,500.00 1,406.91 2,283.43 -283.43 14.17 % 001-0430-5142 Janitorial Supplies and Main 25,000.00 2,000.00 1,258.12 26,606.71 -1,606.71 -6.43 % 01-0430-5142 Janitorial Supplies and Main 25,000.00 25,000.00 1,258.12 26,606.71 -1,606.71 -6.43 % Category: E20 - Vehicle Expense Category: E20 - Vehicle Expense 35,000.00 20,000.00 2,271.43 18,281.02 1,718.98 8.59 % Category: E20 - Vehicle Expense 35,000.00 2,500.00 136.35 3,561.53					150000000000000000000000000000000000000				
001-0430-5115 Com Exp - Tel Landline.Interne 21,804.00 21,804.00 2,303.59 26,380.56 -4,576.56 -20.99 % 001-0430-5116 Communication Exp - Cellular 6,240.00 6,240.00 517.56 6,220.18 19,82 0.32 % 001-0430-5120 Insurance - Property 38,230.00 38,230.00 0.00 49,199.12 -10,969.12 -28,69 % 001-0430-5130 Sanitation 34,500.00 34,500.00 5,865.11 44,879.18 -10,379.18 -30.08 % 001-0430-5140 Supplies - B&G 2,000.00 2,000.00 1,406.91 2,283.43 -283.43 -14,17 % 001-0430-5142 Janitorial Supplies and Main 25,000.00 25,000.00 1,258.12 26,606.71 -1,606.71 -6.43 % Category: E10 - Building & Grounds Exp Total: 590,158.00 749,158.00 63,627.25 776,871.17 -27,713.17 -3.70% Category: E10 - Vehicle Expense 35,000.00 20,000.00 2,271.43 18,281.02 1,718.98 8.59 % Category: E20 - Vehicle Expense 2									
001-0430-5116 Communication Exp - Cellular 6,240.00 6,240.00 517.56 6,220.18 19.82 0.32 % 001-0430-5120 Insurance - Property 38,230.00 38,230.00 0.00 49,199.12 -10,696.12 28,69 % 001-0430-5130 Sanitation 34,500.00 34,500.00 5,865.11 44,879.18 -10,379.18 -30,08 % 001-0430-5140 Supplies - B&G 2,000.00 2,000.00 1,406.91 2,283.43 -283.43 -14,17 % 001-0430-5142 Janitorial Supplies and Main 25,000.00 25,000.00 1,258.12 26,606.71 -1,606.71 -6.43 % Category: E10 - Building & Grounds Exp Total: 590,158.00 749,158.00 63,627.25 776,871.17 -27,713.17 -3.70% Category: E20 - Vehicle Expense Category: E20 - Vehicle Expense Total: 35,000.00 20,000.00 2,271.43 18,281.02 1,718.98 8.59 % Category: E30 - Supply Expense Category: E20 - Vehicle Expense Total: 35,000.00 2,500.00 136.35 3,561.53 -1,061.53 42.46 % <th< td=""><td>***************************************</td><td></td><td></td><td></td><td></td><td></td><td></td><td></td></th<>	***************************************								
001-0430-5120 Insurance - Property 38,230.00 38,230.00 0.00 49,199.12 -10,669.12 -28,66 % 001-0430-5130 Sanitation 34,500.00 34,500.00 5,865.11 44,879.18 -10,379.18 30.08 % 001-0430-5140 Supplies - B&G 2,000.00 2,000.00 1,406.91 2,283.43 -14.17 % 001-0430-5142 Janitorial Supplies and Main 25,000.00 725,000.00 1,258.12 26,606.71 -1,606.71 -3.70% Category: E10 - Building & Grounds Exp Total: 590,158.00 709,158.00 63,627.25 776,871.17 -27,713.17 -3.70% Category: E20 - Vehicle Expense Category: E20 - Vehicle Expense Total: 35,000.00 20,000.00 2,271.43 18,281.02 1,718.98 8.59% Category: E20 - Vehicle Expense Total: 35,000.00 20,000.00 2,271.43 18,281.02 1,718.98 8.59% Category: E20 - Vehicle Expense Total: 35,000.00 2,500.00 136.35 3,561.53 -1,061.53 -42.46 % <th colspan<="" td=""><td></td><td>AND DESCRIPTION OF THE CO. I HAVE A STATE OF THE CO. I SHOULD SEE THE CO. I SHOULD SEE THE CO. I SHOULD SEE THE CO.</td><td></td><td></td><td></td><td></td><td>100000000000000000000000000000000000000</td><td></td></th>	<td></td> <td>AND DESCRIPTION OF THE CO. I HAVE A STATE OF THE CO. I SHOULD SEE THE CO. I SHOULD SEE THE CO. I SHOULD SEE THE CO.</td> <td></td> <td></td> <td></td> <td></td> <td>100000000000000000000000000000000000000</td> <td></td>		AND DESCRIPTION OF THE CO. I HAVE A STATE OF THE CO. I SHOULD SEE THE CO. I SHOULD SEE THE CO. I SHOULD SEE THE CO.					100000000000000000000000000000000000000	
001-0430-5130 Sanitation 34,500.00 34,500.00 5,865.11 44,879.18 -10,379.18 -30.08 % 001-0430-5140 Supplies - B&G 2,000.00 2,000.00 1,406.91 2,283.43 -283.43 -14.17 % 001-0430-5142 Janitorial Supplies and Main 25,000.00 25,000.00 1,258.12 26,606.71 -1,606.71 -6.43 % Category: E20 - Wehicle Expense Category: E20 - Vehicle Expense O01-0430-5212 Service & Repair - Equipment 35,000.00 20,000.00 2,271.43 18,281.02 1,718.98 8.59 % Category: E20 - Vehicle Expense Total: 35,000.00 20,000.00 2,271.43 18,281.02 1,718.98 8.59 % Category: E30 - Supply Expense Category: E30 - Supply Expense 001-0430-5300 Supplies - Office 2,500.00 2,500.00 136.35 3,561.53 -1,061.53 -42.46 % 001-0430-5302 Supplies - Park Programs 14,000.00 36.068 16,687.94 -2,687.94 -19.20 % 00	and the second of the second of the second of		100000000000000000000000000000000000000						
O1-0430-5140 Supplies - B&G 2,000.00 2,000.00 1,406.91 2,283.43 -283.43 -14.17 % O01-0430-5142 Janitorial Supplies and Main 25,000.00 25,000.00 1,258.12 26,606.71 -1,606.71 -6.43 % Category: E10 - Building & Grounds Exp Total: 590,158.00 749,158.00 63,627.25 776,871.17 -27,713.17 -3,70% Category: E20 - Vehicle Expense Service & Repair - Equipment 35,000.00 20,000.00 2,271.43 18,281.02 1,718.98 8.59 % Category: E20 - Vehicle Expense Total: 35,000.00 20,000.00 2,271.43 18,281.02 1,718.98 8.59 % Category: E20 - Vehicle Expense Total: 35,000.00 20,000.00 2,271.43 18,281.02 1,718.98 8.59 % Category: E30 - Supply Expense Supplies - Office 2,500.00 2,500.00 136.35 3,561.53 -1,061.53 -42.46 % O01-0430-5300 Supplies - Concession 60,000.00 42,000.00 213.00 42,379.32 -379.32 -0.90 % O01-0430-5303 Supplies - Concession 60,000.00 42,000.00 213.00 42,379.32 -379.32 -0.90 % O01-0430-5332 Supplies - Park Programs 14,000.00 14,000.00 360.68 16,687.94 -2,687.94 -19.20 % O01-0430-5332 Supplies - Resale Merchandise 6,000.00 6,000.00 0.00 963.32 5,036.68 83.94 % Category: E30 - Supply Expense Total: 82,500.00 64,500.00 710.03 63,592.11 907.89 1.41% Category: E40 - Operations Expense 001-0430-5460 BASS Program Expense 12,000.00 12,000.00 1,354.39 9,576.58 2,423.42 20.20 % O01-0430-5461 Aquatic Program Expense 6,000.00 6,000.00 154.20 7,008.82 -1,008.82 -16.81 % O01-0430-5461 Aquatic Program Expense 6,000.00 9,780.00 9,000 70,000 1,266.73 -486.73 -4.98 % O01-0430-5480 Dues & Subscriptions 1,843.40 1,843.40 0.00 2,201.88 -358.48 -19.45 % O01-0430-5485 Inspections & Monitoring 3,900.00 4,900.00 3,569.60 3,992.85 907.15 18.51 % O01-0430-5485 Inspections & Monitoring 3,900.00 4,900.00 3,569.60 3,992.85 907.15 18.51 % O01-0430-5485 Inspections & Monitoring		and the state of t							
D01-0430-5142 Janitorial Supplies and Main Z5,000.00 Z5,000.00 1,258.12 26,606.71 -1,606.71 -6.43 % Category: E10 - Building & Grounds Exp Total: 590,158.00 749,158.00 63,627.25 776,871.17 -27,713.17 -3.70%	***************************************								
Category: E10 - Building & Grounds Exp Total: 590,158.00 749,158.00 63,627.25 776,871.17 -27,713.17 -3.70% Category: E20 - Vehicle Expense 001-0430-5212 Service & Repair - Equipment 35,000.00 20,000.00 2,271.43 18,281.02 1,718.98 8.59% Category: E30 - Supply Expense 001-0430-5300 Supplies - Office 2,500.00 2,500.00 136.35 3,561.53 -1,061.53 -42.46% 001-0430-5308 Supplies - Concession 60,000.00 42,000.00 213.00 42,379.32 -379.32 -0.90% 001-0430-5330 Supplies - Park Programs 14,000.00 14,000.00 360.68 16,687.94 -2,687.94 -19.20% 001-0430-5332 Supplies - Resale Merchandise 6,000.00 64,500.00 710.03 63,592.11 907.89 1.41% Category: E40 - Operations Expense 001-0430-5460 BASS Program Expense 12,000.00 1,354.39 9,576.58 2,423.42 20.20 % 001-0430-5460 BASS Program Expense 6,000.		De Sandrick → Machine de Sandrick Sand		•					
Category: E20 - Vehicle Expense 001-0430-5212 Service & Repair - Equipment 35,000.00 20,000.00 2,271.43 18,281.02 1,718.98 8.59 % Category: E30 - Vehicle Expense Total: 35,000.00 20,000.00 2,271.43 18,281.02 1,718.98 8.59 % Category: E30 - Supply Expense 001-0430-5300 Supplies - Office 2,500.00 2,500.00 136.35 3,561.53 -1,061.53 -42.46 % 001-0430-5308 Supplies - Concession 60,000.00 42,000.00 213.00 42,379.32 -379.32 -0.90 % 001-0430-5330 Supplies - Park Programs 14,000.00 14,000.00 360.68 16,687.94 -2,687.94 -19.20 % 001-0430-5332 Supplies - Resale Merchandise 6,000.00 6,000.00 710.03 63,592.11 907.89 1.41% Category: E40 - Operations Expense 001-0430-5460 BASS Program Expense 12,000.00 12,000.00 1,354.39 9,576.58 2,423.42 20.20 % 001-0430-5461 Aquatic Program Expense <td>***************************************</td> <td></td> <td></td> <td></td> <td></td> <td></td> <td></td> <td></td>	***************************************								
001-0430-5212 Service & Repair - Equipment 35,000.00 20,000.00 2,271.43 18,281.02 1,718.98 8.59% Category: E20 - Vehicle Expense Total: 35,000.00 20,000.00 2,271.43 18,281.02 1,718.98 8.59% Category: E30 - Supply Expense 001-0430-5300 Supplies - Office 2,500.00 2,500.00 136.35 3,561.53 -1,061.53 -42.46 % 001-0430-5308 Supplies - Concession 60,000.00 42,000.00 213.00 42,379.32 -379.32 -0.90 % 001-0430-5330 Supplies - Park Programs 14,000.00 14,000.00 360.68 16,687.94 -2,687.94 -19.20 % 001-0430-5332 Supplies - Resale Merchandise 6,000.00 6,000.00 0.00 963.32 5,036.68 83.94 % Category: E40 - Operations Expense 001-0430-5460 BASS Program Expense 12,000.00 12,000.00 1,354.39 9,576.58 2,423.42 20.20 % 001-0430-5461 Aquatic Program Expense 6,000.00 6,000.00 154.20	Catagony E20			7# 105 G B	15.7 (2.50)		,		
Category: E20 - Vehicle Expense Total: 35,000.00 20,000.00 2,271.43 18,281.02 1,718.98 8.59% Category: E30 - Supply Expense 001-0430-5300 Supplies - Office 2,500.00 2,500.00 136.35 3,561.53 -1,061.53 -42.46 % 001-0430-5308 Supplies - Concession 60,000.00 42,000.00 213.00 42,379.32 -379.32 -0.90 % 001-0430-5330 Supplies - Park Programs 14,000.00 14,000.00 360.68 16,687.94 -2,687.94 -19.20 % 001-0430-5332 Supplies - Resale Merchandise 6,000.00 6,000.00 0.00 963.32 5,036.68 83.94 % Category: E40 - Operations Expense 001-0430-5460 BASS Program Expense 12,000.00 1,354.39 9,576.58 2,423.42 20.20 % 001-0430-5461 Aquatic Program Expense 6,000.00 6,000.00 154.20 7,008.82 -1,008.82 -16.81 % 001-0430-5475 Credit Card Fees 9,780.00 9,780.00 900.07 10,266.73 -486.7		The second process of the second con-	35,000,00	20,000,00	2 271 42	10 201 02	1 710 00	0.50.0/	
Category: E30 - Supply Expense 001-0430-5300 Supplies - Office 2,500.00 2,500.00 136.35 3,561.53 -1,061.53 -42.46 % 001-0430-5308 Supplies - Concession 60,000.00 42,000.00 213.00 42,379.32 -379.32 -0.90 % 001-0430-5330 Supplies - Park Programs 14,000.00 14,000.00 360.68 16,687.94 -2,687.94 -19.20 % 001-0430-5332 Supplies - Resale Merchandise 6,000.00 6,000.00 0.00 963.32 5,036.68 83.94 % Category: E30 - Supply Expense Total: 82,500.00 64,500.00 710.03 63,592.11 907.89 1.41% Category: E40 - Operations Expense 001-0430-5460 BASS Program Expense 12,000.00 12,000.00 1,354.39 9,576.58 2,423.42 20.20 % 001-0430-5461 Aquatic Program Expense 6,000.00 6,000.00 154.20 7,008.82 -1,008.82 -16.81 % 001-0430-5475 Credit Card Fees 9,780.00 9,780.00 900.07 10,266.73 -486.73 -4,98 % 001-0430-5480	001 0-100 011								
001-0430-5300 Supplies - Office 2,500.00 2,500.00 136.35 3,561.53 -1,061.53 -42.46 % 001-0430-5308 Supplies - Concession 60,000.00 42,000.00 213.00 42,379.32 -379.32 -0.90 % 001-0430-5330 Supplies - Park Programs 14,000.00 14,000.00 360.68 16,687.94 -2,687.94 -19.20 % 001-0430-5332 Supplies - Resale Merchandise 6,000.00 6,000.00 0.00 963.32 5,036.68 83.94 % Category: E30 - Supply Expense Total: 82,500.00 64,500.00 710.03 63,592.11 907.89 1.41% Category: E40 - Operations Expense 001-0430-5460 BASS Program Expense 12,000.00 12,000.00 1,354.39 9,576.58 2,423.42 20.20 % 001-0430-5461 Aquatic Program Expense 6,000.00 6,000.00 154.20 7,008.82 -1,008.82 -16.81 % 001-0430-5475 Credit Card Fees 9,780.00 9,780.00 900.07 10,266.73 -486.73 -4.98 % 001-04		ATT SHADOW TO THE POST OF HOME OF THE SHADOW PROVIDED AND AND AND AND AND AND AND AND AND AN	33,000.00	20,000.00	2,271.43	10,201.02	1,718.38	0.33/0	
001-0430-5308 Supplies - Concession 60,000.00 42,000.00 213.00 42,379.32 -379.32 -0.90 % 001-0430-5330 Supplies - Park Programs 14,000.00 14,000.00 360.68 16,687.94 -2,687.94 -19.20 % 001-0430-5332 Supplies - Resale Merchandise 6,000.00 6,000.00 0.00 963.32 5,036.68 83.94 % Category: E30 - Supply Expense Total: 82,500.00 64,500.00 710.03 63,592.11 907.89 1.41% Category: E40 - Operations Expense 001-0430-5460 BASS Program Expense 12,000.00 12,000.00 1,354.39 9,576.58 2,423.42 20.20 % 001-0430-5461 Aquatic Program Expense 6,000.00 6,000.00 154.20 7,008.82 -1,008.82 -16.81 % 001-0430-5475 Credit Card Fees 9,780.00 9,780.00 900.07 10,266.73 -486.73 -4.98 % 001-0430-5480 Dues & Subscriptions 1,843.40 1,843.40 0.00 2,201.88 -358.48 -19.45 %		5 C)SS SS - SS							
001-0430-5330 Supplies - Park Programs 14,000.00 14,000.00 360.68 16,687.94 -2,687.94 -19.20 % 001-0430-5332 Supplies - Resale Merchandise 6,000.00 6,000.00 0.00 963.32 5,036.68 83.94 % Category: E30 - Supply Expense Total: 82,500.00 64,500.00 710.03 63,592.11 907.89 1.41% Category: E40 - Operations Expense 001-0430-5460 BASS Program Expense 12,000.00 12,000.00 1,354.39 9,576.58 2,423.42 20.20 % 001-0430-5461 Aquatic Program Expense 6,000.00 6,000.00 154.20 7,008.82 -1,008.82 -16.81 % 001-0430-5475 Credit Card Fees 9,780.00 9,780.00 900.07 10,266.73 -486.73 -4.98 % 001-0430-5480 Dues & Subscriptions 1,843.40 1,843.40 0.00 2,201.88 -358.48 -19.45 % 001-0430-5485 Inspections & Monitoring 3,900.00 4,900.00 3,569.60 3,992.85 907.15 18.51 %	and the second s								
001-0430-5332 Supplies - Resale Merchandise 6,000.00 6,000.00 0.00 963.32 5,036.68 83.94 % Category: E40 - Operations Expense 001-0430-5460 BASS Program Expense 12,000.00 12,000.00 1,354.39 9,576.58 2,423.42 20.20 % 001-0430-5461 Aquatic Program Expense 6,000.00 6,000.00 154.20 7,008.82 -1,008.82 -16.81 % 001-0430-5475 Credit Card Fees 9,780.00 9,780.00 900.07 10,266.73 -486.73 -4.98 % 001-0430-5480 Dues & Subscriptions 1,843.40 1,843.40 0.00 2,201.88 -358.48 -19.45 % 001-0430-5485 Inspections & Monitoring 3,900.00 4,900.00 3,569.60 3,992.85 907.15 18.51 %	The state of the s								
Category: E40 - Operations Expense 82,500.00 64,500.00 710.03 63,592.11 907.89 1.41% Category: E40 - Operations Expense 001-0430-5460 BASS Program Expense 12,000.00 12,000.00 1,354.39 9,576.58 2,423.42 20.20 % 001-0430-5461 Aquatic Program Expense 6,000.00 6,000.00 154.20 7,008.82 -1,008.82 -16.81 % 001-0430-5475 Credit Card Fees 9,780.00 9,780.00 900.07 10,266.73 -486.73 -4.98 % 001-0430-5480 Dues & Subscriptions 1,843.40 1,843.40 0.00 2,201.88 -358.48 -19.45 % 001-0430-5485 Inspections & Monitoring 3,900.00 4,900.00 3,569.60 3,992.85 907.15 18.51 %									
Category: E40 - Operations Expense 001-0430-5460 BASS Program Expense 12,000.00 12,000.00 1,354.39 9,576.58 2,423.42 20.20 % 001-0430-5461 Aquatic Program Expense 6,000.00 6,000.00 154.20 7,008.82 -1,008.82 -16.81 % 001-0430-5475 Credit Card Fees 9,780.00 9,780.00 900.07 10,266.73 -486.73 -4.98 % 001-0430-5480 Dues & Subscriptions 1,843.40 1,843.40 0.00 2,201.88 -358.48 -19.45 % 001-0430-5485 Inspections & Monitoring 3,900.00 4,900.00 3,569.60 3,992.85 907.15 18.51 %	001-0430-3332								
001-0430-5460 BASS Program Expense 12,000.00 12,000.00 1,354.39 9,576.58 2,423.42 20.20 % 001-0430-5461 Aquatic Program Expense 6,000.00 6,000.00 154.20 7,008.82 -1,008.82 -16.81 % 001-0430-5475 Credit Card Fees 9,780.00 9,780.00 900.07 10,266.73 -486.73 -4.98 % 001-0430-5480 Dues & Subscriptions 1,843.40 1,843.40 0.00 2,201.88 -358.48 -19.45 % 001-0430-5485 Inspections & Monitoring 3,900.00 4,900.00 3,569.60 3,992.85 907.15 18.51 %			82,300.00	04,300.00	710.03	03,392.11	907.89	1.41%	
001-0430-5461 Aquatic Program Expense 6,000.00 6,000.00 154.20 7,008.82 -1,008.82 -16.81 % 001-0430-5475 Credit Card Fees 9,780.00 9,780.00 900.07 10,266.73 -486.73 -4.98 % 001-0430-5480 Dues & Subscriptions 1,843.40 1,843.40 0.00 2,201.88 -358.48 -19.45 % 001-0430-5485 Inspections & Monitoring 3,900.00 4,900.00 3,569.60 3,992.85 907.15 18.51 %	CONTRACTOR STATE		40.000.00					. Marrier super de nom ave	
001-0430-5475 Credit Card Fees 9,780.00 9,780.00 900.07 10,266.73 -486.73 -4,98 % 001-0430-5480 Dues & Subscriptions 1,843.40 1,843.40 0.00 2,201.88 -358.48 -19.45 % 001-0430-5485 Inspections & Monitoring 3,900.00 4,900.00 3,569.60 3,992.85 907.15 18.51 %									
001-0430-5480 Dues & Subscriptions 1,843.40 1,843.40 0.00 2,201.88 -358.48 -19.45 % 001-0430-5485 Inspections & Monitoring 3,900.00 4,900.00 3,569.60 3,992.85 907.15 18.51 %									
001-0430-5485 Inspections & Monitoring 3,900.00 4,900.00 3,569.60 3,992.85 907.15 18.51 %									
0 2,7232 3,722 3,722 3,722 3,722 3,722 3,722 3,722 3,722 3,722 3,722 3,722 3,722 3,722 3,722 3,722 3,722 3,722 3,722 3,722 3,722									
	001-0430-3403								
			33,323.40	34,323.40	3,378.20	33,040.80	1,476.54	4.20%	
Category: E55 - Professional Services									
001-0430-5553 Prof Services - Advertising 3,500.00 3,500.00 390.81 1,221.34 2,278.66 65.10 %									
001-0430-5585 Prof Services - Basketball 38,000.00 38,000.00 9,488.42 36,639.81 1,360.19 3.58 %									
001-0430-5586 Prof Services - Other 87,000.00 57,000.00 18,916.82 81,075.70 -24,075.70 -42.24 % 001-0430-5587 Prof Services - Aerobic Instr 62,220.00 26,220.00 20,000 22,850.00 3,370.00 12,85 %									
001.0100.000									
	001 0430-3303	600 (20) (2.0 (40) (200 (200 (20)) (200 (20) (20) (20) (
			133,720.00	123,720.00	31,112.72	143,243.19	-13,323.19	-10.43%	
Category: E80 - Fixed Assets	Company of the Compan		2.22	2 2 2 2 2 2 2	2 222 22				
001-0430-5810 Fixed Assets - Equipment 0.00 3,200.00 -3,200.00 0.00 3,200.00 100.00 %	001-0450-5810	rixed Assets - Equipment	0.00	3,200.00	-3,200.00	0.00	3,200.00	100.00 %	

		Original Total Budget	Current Total Budget	Period Activity	Fiscal Activity	Variance Favorable (Unfavorable)	Percent Remaining
001-0430-5816	Capital Assets - Infrastructure	0.00	94,225.00	-86,036.38	0.00	94,225.00	100.00 %
	Category: E80 - Fixed Assets Total:	0.00	97,425.00	-89,236.38	0.00	97,425.00	100.00%
	Expense Total:	1,673,780.48	1,841,205.48	76,877.83	1,842,858.44	-1,652.96	-0.09%
Dep	partment: 0430 - Parks - Bishop Surplus (Deficit):	-725,285.48	-958,710.48	-50,694.12	-1,176,511.56	-217,801.08	-22.72%
Department: 0440 Revenue) - Parks - Alcoa						
Category: R36	6 - Park Program Fees			00.00			2.504/
001-0440-4260	Parks Rental	1,000.00	1,000.00	65.00	905.00 905.00	-95.00 -95.00	9.50 %
	Category: R36 - Park Program Fees Total:	1,000.00	1,000.00	65.00	905.00	-93.00	9.30%
) - Miscellaneous Revenue	0.00	0.00	212 909 04	212,898.04	212,898.04	0.00 %
001-0440-4600	Miscellaneous Revenue Category: R60 - Miscellaneous Revenue Total:	0.00	0.00	212,898.04 212,898.04	212,898.04	212,898.04	
		0.00	0.00	212,030.04	212,030.04	222,050.0	0.0070
	I - Sponsorships User Agre Fees/Sponsors	5,000.00	5,000.00	0.00	900.00	-4,100.00	82.00 %
001-0440-4740	Category: R74 - Sponsorships Total:	5,000.00	5,000.00	0.00	900.00	-4,100.00	
	Revenue Total:	6,000.00	6,000.00	212,963.04	214,703.04		3,478.38%
	Revenue Total.	0,000.00	0,000.00	212,505.04	214,703.04	200,703.04	3,470.3070
Expense	De data e O Consum do Fran						
001-0440-5104) - Building & Grounds Exp Repairs & Maint - Grounds	15,000.00	15,000.00	0.00	6,735.01	8,264.99	55.10 %
001-0440-5110	Utilities - Electric	3,500.00	3,500.00	492.29	9,009.56	-5,509.56	
001-0440-5112	Utilities - Water	1,056.00	1,056.00	73.11	908.12	147.88	
	Category: E10 - Building & Grounds Exp Total:	19,556.00	19,556.00	565.40	16,652.69	2,903.31	14.85%
Category: F80) - Fixed Assets						
001-0440-5816	Capital Assets - Infrastructure	0.00	142,000.00	125,415.00	212,898.04	-70,898.04	-49.93 %
	Category: E80 - Fixed Assets Total:	0.00	142,000.00	125,415.00	212,898.04	-70,898.04	-49.93%
	Expense Total:	19,556.00	161,556.00	125,980.40	229,550.73	-67,994.73	-42.09%
D.	epartment: 0440 - Parks - Alcoa Surplus (Deficit):	-13,556.00	-155,556.00	86,982.64	-14,847.69	140,708.31	90.46%
		13,330.00	255,550.00	00,000.00	2.,0	,.	
Department: 0456 Revenue	00 10 100000						
001-0450-4260	6 - Park Program Fees Parks Rental	5,000.00	5,000.00	0.00	6,065.00	1,065.00	121.30 %
001-0430-4260	Category: R36 - Park Program Fees Total:	5,000.00	5,000.00	0.00	6,065.00	1,065.00	
	Revenue Total:	5,000.00	5,000.00	0.00	6,065.00	1,065.00	
-	Revenue Total.	3,000.00	3,000.00	0.00	0,000.00	2,000.00	
Expense	O. Building & Crounds Eve						
001-0450-5104	0 - Building & Grounds Exp Repairs & Maint - Grounds	7,000.00	7,000.00	21.95	1,182.09	5,817.91	83.11 %
001-0450-5110	Utilities - Electric	4,000.00	4,000.00	0.00	0.00	4,000.00	
002 0100 0220	Category: E10 - Building & Grounds Exp Total:	11,000.00	11,000.00	21.95	1,182.09	9,817.91	89.25%
	Expense Total:	11,000.00	11,000.00	21.95	1,182.09	9,817.91	89.25%
De	partment: 0450 - Parks - Ashley Surplus (Deficit):	-6,000.00	-6,000.00	-21.95	4,882.91	10,882.91	181.38%
Department: 050 Revenue	•						
	5 - Taxes - Property						
001-0500-4156	Fire Rescue Funds	700.00	700.00	0.00	0.00	-700.00	100.00 %
	Category: R15 - Taxes - Property Total:	700.00	700.00	0.00	0.00	-700.00	100.00%
Category: R3	3 - Rental Fees						
001-0500-4350	Use Agreement Fees	0.00	18,000.00	3,080.00	15,400.00	-2,600.00	
	Category: R33 - Rental Fees Total:	0.00	18,000.00	3,080.00	15,400.00	-2,600.00	14.44%
Category: R6	0 - Miscellaneous Revenue						
001-0500-4600	Miscellaneous Revenue	250.00	250.00	262.05	4,231.53	3,981.53	3 1,692.61 %

						Maulauss	
		Original	Current	Period	Fiscal	Variance Favorable	Percent
		Total Budget	Total Budget	Activity	Activity	(Unfavorable)	
	9	iotai buuget	iotai buuget	Activity	Activity	(Olliavolable)	Kemaning
	Intergovernmental Tsfrs	PRODUCTION AND AN ARTHUR STREET					
001-0500-4627	Xfer Designated Tax	1,484,584.00	1,484,584.00	123,715.00	1,484,580.00	-4.00	0.00 %
001-0500-4629	Xfer Fire Special Tax	2,226,876.00	2,226,876.00	185,573.00	2,226,876.00	0.00	0.00 %
	Category: R62 - Intergovernmental Tsfrs Total:	3,711,460.00	3,711,460.00	309,288.00	3,711,456.00	-4.00	0.00%
Category: R66 -	Sale of Equipment						
001-0500-4900	Sale of Fixed Assets	0.00	0.00	0.00	21,900.00	21,900.00	0.00 %
	Category: R66 - Sale of Equipment Total:	0.00	0.00	0.00	21,900.00	21,900.00	0.00%
	Revenue Total:	3,712,410.00	3,730,410.00	312,630.05	3,752,987.53	22,577.53	0.61%
Expense							
	Personnel Expense						
001-0500-5000	Salary Expense	2,585,691.44	2,585,691.44	185,193.80	2,322,037.22	263,654.22	10.20 %
001-0500-5005	SWB Reimbursement	184,986.00	184,986.00	15,415.50	184,986.00	0.00	0.00 %
001-0500-5010	Overtime Expense	234,514.55	234,514.55	22,267.72	282,649.82	-48,135.27	-20.53 %
001-0500-5020	FICA Expense	43,915.17	43,915.17	3,169.29	39,676.65	4,238.52	9.65 %
001-0500-5022	Unemployment Expense	3,000.00	3,000.00	0.00	1,616.19	1,383.81	46.13 %
001-0500-5025	Worker's Comp Expense	62,000.00	62,000.00	0.00	57,497.42	4,502.58	7.26 %
001-0500-5030	APERS Expense	7,467.72	7,467.72	573.51	6,494.79	972.93	13.03 %
001-0500-5035	LOPFI Expense	651,293.37	651,293.37	48,551.85	604,687.25	46,606.12	7.16 %
001-0500-5036	LOPFI Perm Advance	-170,000.00	-170,000.00	0.00	-239,519.24	69,519.24	-40.89 %
001-0500-5040	Health Insurance Expense	440,880.12	440,880.12	43,453.87	414,144.91	26,735.21	6.06 %
001-0500-5050	Physical & Drug Screen Exp	7,000.00	7,000.00	0.00	1,583.65	5,416.35	77.38 %
001-0500-5055	Uniform Expense	20,000.00	20,000.00	4,395.64	19,099.21	900.79	4.50 %
001-0500-5060	Travel & Training Expense	23,000.00	23,000.00	0.00	24,406.22	-1,406.22	-6.11 %
001-0500-5061	Training Aids	12,500.00	12,500.00	127.41	2,932.59	9,567.41	76.54 %
	Category: E01 - Personnel Expense Total:	4,106,248.37	4,106,248.37	323,148.59	3,722,292.68	383,955.69	9.35%
Category: E10 -	Building & Grounds Exp						
001-0500-5102	Repairs & Maint - Building	35,000.00	59,133.18	2,300.06	33,775.98	25,357.20	42.88 %
001-0500-5110	Utilities - Electric	39,900.00	39,900.00	4,170.53	55,647.62	-15,747.62	-39.47 %
001-0500-5111	Utilities - Gas	5,500.00	5,500.00	642.65	7,369.16	-1,869.16	-33.98 %
001-0500-5112	Utilities - Water	7,000.00	7,000.00	395.68	6,012.90	987.10	14.10 %
001-0500-5115	Com Exp - Tel Landline.Interne	27,927.96	27,927.96	2,923.52	26,670.40	1,257.56	4.50 %
001-0500-5116	Communication Exp - Cellular	9,780.00	9,780.00	780.51	9,375.99	404.01	4.13 %
001-0500-5120	Insurance - Property	29,076.00	29,076.00	0.00	22,999.06	6,076.94	20.90 %
001-0500-5130	Sanitation	2,900.00	2,900.00	421.27	3,237.73	-337.73	-11.65 %
001-0500-5141	Pest/Chem/Seed/Fert	2,000.00	2,000.00	287.01	1,460.23	539.77	26.99 %
001-0500-5142 001-0500-5145	Janitorial Supplies and Main Tools	13,500.00	13,500.00	2,448.25	15,179.23	-1,679.23	-12.44 %
001-0300-3143	Category: E10 - Building & Grounds Exp Total:	2,200.00 174,783.96	2,200.00 198,917.14	48.32 14,417.80	2,408.88 184,137.18	-208.88 14,779.96	-9.49 % 7.43 %
		174,765.50	150,517.14	14,417.00	104,137.10	14,775.50	7.4370
	Vehicle Expense	22.000.00	44 000 00	4 447 20	56 460 73	45 460 73	25.00.0/
001-0500-5200	Fuel Expense	33,000.00	41,000.00	4,117.30	56,160.73	-15,160.73	-36.98 %
001-0500-5210 001-0500-5212	Service & Repair - Vehicle	9,700.00	9,700.00	1,335.11	3,637.82	6,062.18	62.50 %
001-0500-5212	Service & Repair - Equipment Service & Repair - Apparatus	3,000.00	3,000.00	487.92	4,506.13	-1,506.13	-50.20 %
001-0500-5218	Tire Expense	42,000.00 7,000.00	42,000.00 14,348.60	4,907.08 0.00	40,062.50 14,646.64	1,937.50 -298.04	4.61 % -2.08 %
001-0500-5225	Insurance Expense - Vehicle	23,000.00	22,998.46	0.00	19,446.15	3,552.31	15.45 %
001-0500-5230	Radios	5,500.00	5,500.00	950.00	3,468.71	2,031.29	36.93 %
	Category: E20 - Vehicle Expense Total:	123,200.00	138,547.06	11,797.41	141,928.68	-3,381.62	-2.44%
Catagony F20		,		/	,	5,552.02	=11175
001-0500-5300	Supply Expense Supplies - Office	3,250.00	3,250.00	1,326.59	2,725.17	524.83	16.15 %
001-0500-5302	Supplies - Office Supplies - Kitchen	1,200.00	1,200.00	257.34	1,286.89	-86.89	-7.24 %
001-0500-5306	Supplies - Food Allowance	43,800.00	43,800.00	8,595.40	43,287.07	512.93	1.17 %
001-0500-5318	Supplies - Foam	1,500.00	1,500.00	0.00	1,461.34	38.66	2.58 %
001-0500-5320	Supplies - Hazardous Mat'l	2,000.00	2,000.00	672.30	2,845.75	-845.75	-42.29 %
001-0500-5323	Material and Maint	50,420.00	149,040.00	22,788.08	23,614.54	125,425.46	84.16 %
001-0500-5350	Postage Expense	150.00	650.00	186.83	546.04	103.96	15.99 %
	Category: E30 - Supply Expense Total:	102,320.00	201,440.00	33,826.54	75,766.80	125,673.20	62.39%

		Original Total Budget	Current Total Budget	Period Activity	Fiscal Activity	Variance Favorable (Unfavorable)	Percent Remaining
Category: E40 -	Operations Expense						
001-0500-5480	Dues & Subscriptions	1,000.00	1,000.00	0.00	266.00	734.00	73.40 %
001-0500-5530	Safety Program	13,000.00	13,000.00	282.16	10,597.17	2,402.83	18.48 %
-	Category: E40 - Operations Expense Total:	14,000.00	14,000.00	282.16	10,863.17	3,136.83	22.41%
Category: E55 -	- Professional Services						
001-0500-5553	Prof Services - Advertising	1,000.00	1,000.00	0.00	319.80	680.20	68.02 %
001-0500-5574	Prof Services - GIS	600.00	600.00	0.00	1,559.79	-959.79	-159.97 %
001-0500-5589	Prof Services - Printing	500.00	500.00	0.00	0.00	500.00	100.00 %
	Category: E55 - Professional Services Total:	2,100.00	2,100.00	0.00	1,879.59	220.41	10.50%
Category: E60	- Miscellaneous Expense						
001-0500-5604	Hardware - New & Renewals	11,100.00	3,100.00	0.00	136.38	2,963.62	95.60 %
001-0500-5608	Software - New & Renewals	2,425.00	2,425.00	0.00	2,823.26	-398.26	-16.42 %
	Category: E60 - Miscellaneous Expense Total:	13,525.00	5,525.00	0.00	2,959.64	2,565.36	46.43%
Category: E72	- Bond Expense						
001-0500-5840	Principal for Loans	169,696.51	169,696.51	14,284.92	169,696.50	0.01	0.00 %
	Category: E72 - Bond Expense Total:	169,696.51	169,696.51	14,284.92	169,696.50	0.01	0.00%
Category: E80	- Fixed Assets						
001-0500-5808	Fixed Assets - Vehicles	0.00	6,125.00	714.36	5,922.16	202.84	3.31 %
001-0500-5816	Capital Assets - Infrastructure	0.00	24,000.00	0.00	19,777.57	4,222.43	17.59 %
	Category: E80 - Fixed Assets Total:	0.00	30,125.00	714.36	25,699.73	4,425.27	14.69%
Category: F85	- Interest Expense						
001-0500-5850	Interest Expense	2,671.40	2,671.40	79.07	2,671.41	-0.01	0.00 %
	Category: E85 - Interest Expense Total:	2,671.40	2,671.40	79.07	2,671.41	-0.01	0.00%
	Expense Total:	4,708,545.24	4,869,270.48	398,550.85	4,337,895.38	531,375.10	10.91%
	Department: 0500 - Fire Surplus (Deficit):	-996,135.24	-1,138,860.48	-85,920.80	-584,907.85	553,952.63	48.64%
Revenue	- Fire - Springhill Vol						
001-0510-4153	- Taxes - Property Springhill VFD Assessment	0.00	55,000.00	4,592.81	52,888.58	-2,111.42	3.84 %
001-0310-4133	Category: R15 - Taxes - Property Total:	0.00	55,000.00	4,592.81	52,888.58	-2,111.42	3.84%
	Revenue Total:	0.00	55,000.00	4,592.81	52,888.58	-2,111.42	
Expense	nevenue rotui.	0.00	33,000.00	.,552.52	52,555.55	-/	
2000 - 100 CO	- Supply Expense						
001-0510-5323	Material and Maint	63,620.00	59,626.71	1,184.45	18,754.03	40,872.68	68.55 %
	Category: E30 - Supply Expense Total:	63,620.00	59,626.71	1,184.45	18,754.03	40,872.68	68.55%
	Expense Total:	63,620.00	59,626.71	1,184.45	18,754.03	40,872.68	68.55%
Departm	ent: 0510 - Fire - Springhill Vol Surplus (Deficit):	-63,620.00	-4,626.71	3,408.36	34,134.55	38,761.26	837.77%
000 00 Exception		00,020.00	,,,,,,,,,,,,,,,,,,,,,,,,,,,,,,,,,,,,,,,	,	,		
Department: 0600 Revenue Category: R40	- Fines & Forfeitures						
001-0600-4422	Intoximeter Revenue	780.00	780.00	67.14	805.68	25.68	103.29 %
	Category: R40 - Fines & Forfeitures Total:	780.00	780.00	67.14	805.68	25.68	3.29%
Category: R60	- Miscellaneous Revenue						
001-0600-4600	Miscellaneous Revenue	12,000.00	12,000.00	53,812.31	804,806.01	792,806.01	6,706.72 %
	Category: R60 - Miscellaneous Revenue Total:	12,000.00	12,000.00	53,812.31	804,806.01	792,806.01	6,606.72%
Category: R62	- Intergovernmental Tsfrs						
001-0600-4627	Xfer Designated Tax	1,484,584.00	1,484,584.00	123,715.00	1,484,580.00	-4.00	0.00 %
	Category: R62 - Intergovernmental Tsfrs Total:	1,484,584.00	1,484,584.00	123,715.00	1,484,580.00	-4.00	0.00%
Category: R66	- Sale of Equipment						
001-0600-4900	Sale of Fixed Assets	25,000.00	25,000.00	0.00	0.00	-25,000.00	100.00 %
	Category: R66 - Sale of Equipment Total:	25,000.00	25,000.00	0.00	0.00	-25,000.00	
	,		A American Commission of the C				

		Original	Current	Period	Fiscal	Variance Favorable	Percent
		Total Budget	Total Budget	Activity	Activity	(Unfavorable)	Remaining
Category: R68 - D	onation Revenue Donation Revenue	0.00	0.00	0.00	0.000.00	0.000.00	0.000/
001-0000-4080	Category: R68 - Donation Revenue Total:	0.00	0.00	0.00	8,800.00 8,800.00	8,800.00 8,800.00	0.00 %
Cata-a D70 C	50-500	0.00	0.00	0.00	8,800.00	8,800.00	0.00%
Category: R70 - G 001-0600-4700	Grant - Police DUI/Step	26,700.00	26,700.00	815.06	22 102 02	2 507 07	12 47 0/
001-0600-4702	Grant - Body Armor	4,500.00	4,500.00	0.00	23,102.93 0.00	-3,597.07 -4,500.00	13.47 % 100.00 %
001-0600-4704	Grant - JAG Equip	2,500.00	2,500.00	0.00	0.00	-2,500.00	100.00 %
***************************************	Category: R70 - Grant Revenue Total:	33,700.00	33,700.00	815.06	23,102.93	-10,597.07	31.45%
	Revenue Total:	1,556,064.00	1,556,064.00	178,409.51	2,322,094.62	766,030.62	49.23%
Expense		2,000,00000	2,000,0000	270,103.02	2,322,03 1102	700,030.02	43.23/0
Category: E01 - Pe	ersonnel Expense						
001-0600-5000	Salary Expense	2,172,416.61	2,172,416.61	-20,721.71	2,166,479.67	5,936.94	0.27 %
001-0600-5005	SWB Reimbursement	184,986.00	184,986.00	15,415.50	184,986.00	0.00	0.00 %
001-0600-5010	Overtime Expense	65,000.00	65,000.00	-2,480.36	64,976.47	23.53	0.04 %
001-0600-5020	FICA Expense	171,162.38	171,162.38	-2,033.72	169,472.95	1,689.43	0.99 %
001-0600-5022	Unemployment Expense	2,460.00	2,460.00	35.59	1,556.01	903.99	36.75 %
001-0600-5025	Worker's Comp Expense	17,000.00	17,000.00	0.00	14,589.34	2,410.66	14.18 %
001-0600-5030	APERS Expense	12,106.54	12,106.54	965.13	12,102.79	3.75	0.03 %
001-0600-5035	LOPFI Expense	507,720.15	507,720.15	41,611.04	510,943.60	-3,223.45	-0.63 %
001-0600-5036	LOPFI Prem Advance	-155,000.00	-155,000.00	0.00	-183,187.12	28,187.12	-18.19 %
001-0600-5040	Health Insurance Expense	370,499.16	370,499.16	36,406.26	345,496.20	25,002.96	6.75 %
001-0600-5050	Physical & Drug Screen Exp	3,000.00	3,000.00	137.99	2,484.99	515.01	17.17 %
001-0600-5055	Uniform Expense	16,000.00	16,000.00	976.78	13,233.33	2,766.67	17.29 %
001-0600-5056	Uniform Expenses - PR Benefit	15,500.00	15,500.00	0.00	12,150.00	3,350.00	21.61 %
001-0600-5057	Uniform Expense - New Officer	15,000.00	15,000.00	1,953.84	18,546.22	-3,546.22	-23.64 %
001-0600-5060 001-0600-5061	Travel & Training Expense	28,000.00	28,000.00	0.00	25,404.30	2,595.70	9.27 %
001-0600-5065	Training Aids First Aid Expense	3,000.00 500.00	3,000.00 500.00	0.00	1,619.30	1,380.70	46.02 %
001-0000-5005	Category: E01 - Personnel Expense Total:	3,429,350.84	3,429,350.84	72,266.34	34.07 3,360,888.12	465.93 68,462.72	93.19 %
Catagory F10 B		3,123,330.01	3,423,330.04	72,200.54	3,300,000.12	00,402.72	2.0070
001-0600-5102	uilding & Grounds Exp Repairs & Maint - Building	15 000 00	27 222 10	2 620 22	27 880 85	555.55	2 44 0/
001-0600-5110	Utilities - Electric	15,000.00 13,992.00	27,233.19 13,992.00	2,628.33 1,164.55	27,889.85 15,631.16	-656.66	-2.41 % -11.71 %
001-0600-5111	Utilities - Gas	1,100.00	1,100.00	258.04	1,424.45	-1,639.16 -324.45	-29.50 %
001-0600-5112	Utilities - Water	1,600.00	1,600.00	158.59	1,500.75	99.25	6.20 %
001-0600-5115	Com Exp - Tel Landline.Interne	27,328.92	27,328.92	1,324.47	18,589.31	8,739.61	31.98 %
001-0600-5116	Communication Exp - Cellular	47,580.00	47,845.00	3,792.70	47,891.12	-46.12	-0.10 %
001-0600-5120	Insurance - Property	4,733.00	4,733.00	0.00	13,599.39		-187.33 %
001-0600-5130	Sanitation	780.00	780.00	106.56	896.45	-116.45	-14.93 %
001-0600-5142	Janitorial Supplies and Main	5,000.00	5,000.00	523.93	5,379.67	-379.67	-7.59 %
C	ategory: E10 - Building & Grounds Exp Total:	117,113.92	129,612.11	9,957.17	132,802.15	-3,190.04	-2.46%
Category: E20 - Ve	ehicle Expense						
001-0600-5200	Fuel Expense	120,000.00	186,000.00	15,818.19	220,642.49	-34,642.49	-18.62 %
001-0600-5210	Service & Repair - Vehicle	50,000.00	52,590.60	9,610.84	75,106.78	-22,516.18	-42.81 %
001-0600-5212	Service & Repair - Equipment	1,500.00	1,500.00	0.00	1,313.11	186.89	12.46 %
001-0600-5213	Equipment Repairs	3,000.00	3,000.00	0.00	1,532.33	1,467.67	48.92 %
001-0600-5214	Service & Repair - Heavy Equip	750.00	750.00	0.00	0.00	750.00	100.00 %
001-0600-5218	Tire Expense	15,000.00	15,000.00	272.65	12,182.23	2,817.77	18.79 %
001-0600-5225	Insurance Expense - Vehicle	25,000.00	25,474.76	0.00	21,515.53	3,959.23	15.54 %
001-0600-5230	Radios	5,000.00	7,877.66	3,767.00	6,644.66	1,233.00	15.65 %
001-0600-5245	Narcotics Rental	30,000.00	30,000.00	0.00	0.00	30,000.00	100.00 %
	Category: E20 - Vehicle Expense Total:	250,250.00	322,193.02	29,468.68	338,937.13	-16,744.11	-5.20%
Category: E30 - Su	50 March 1 Mar						
001-0600-5300	Supplies - Office	6,000.00	6,000.00	93.48	4,665.44	1,334.56	22.24 %
001-0600-5310	Supplies - Weapons	20,000.00	21,309.61	0.00	20,329.13	980.48	4.60 %
001-0600-5312	Supplies - Ammunition	19,600.00	21,343.88	7,541.20	17,287.51	4,056.37	19.00 %
001-0600-5314	Supplies - Vests	10,000.00	33,000.00	3,725.68	28,945.65	4,054.35	12.29 %

						Variance	
		Original	Current	Period	Fiscal	Favorable	Percent
		Total Budget	Total Budget	Activity	Activity	(Unfavorable)	Remaining
001-0600-5322	Supplies - Operating - CID	2,900.00	2,900.00	0.00	3,065.23	-165.23	-5.70 %
001-0600-5350	Postage Expense	800.00	1,300.00	37.29	412.05	887.95	68.30 %
001-0600-5380	Prisoner Care Expense	500.00	500.00	0.00	0.00	500.00	100.00 %
001-0000-3300	Category: E30 - Supply Expense Total:	59,800.00	86,353.49	11,397.65	74,705.01	11,648.48	13.49%
	~	55,555		,	Barrier • Enden Police Green	State of the State of Carolina State of the	
	- Operations Expense	2 000 00	3 000 00	0.00	1.004.00	36.00	1.80 %
001-0600-5480	Dues & Subscriptions	2,000.00	2,000.00	0.00	1,964.00	36.00 109.57	1.86 %
001-0600-5525	Comm Crime Prevention Outreach	5,900.00	5,900.00	633.82	5,790.43 1,433.00	567.00	28.35 %
001-0600-5530	Safety Program	2,000.00	2,000.00	0.00			100.00 %
001-0600-5531	Radios - Police	1,200.00	1,200.00	633.82	0.00 9,187.43	1,200.00 1,912.57	17.23%
	Category: E40 - Operations Expense Total:	11,100.00	11,100.00	033.02	5,167.43	1,912.37	17.23/0
Category: E55	- Professional Services						
001-0600-5553	Prof Services - Advertising	1,000.00	1,000.00	0.00	0.00	1,000.00	100.00 %
001-0600-5586	Prof Services - Other	6,000.00	11,700.00	161.45	9,433.44	2,266.56	19.37 %
001-0600-5589	Prof Services - Printing	500.00	500.00	195.09	458.08	41.92	8.38 %
	Category: E55 - Professional Services Total:	7,500.00	13,200.00	356.54	9,891.52	3,308.48	25.06%
Category: E60	- Miscellaneous Expense						
001-0600-5604	Hardware - New & Renewals	38,000.00	38,000.00	5,948.63	6,883.80	31,116.20	81.88 %
001-0600-5608	Software - New & Renewals	46,025.00	46,025.00	499.70	45,256.66	768.34	1.67 %
001-0600-5616	Interpreter-Police	500.00	500.00	0.00	0.00	500.00	100.00 %
001-0600-5617	Misc/Equipment Police	800.00	800.00	0.00	293.59	506.41	63.30 %
	Category: E60 - Miscellaneous Expense Total:	85,325.00	85,325.00	6,448.33	52,434.05	32,890.95	38.55%
Category: F70	- Grant Expense						
001-0600-5700	Grant Expense	4,500.00	4,500.00	0.00	0.00	4,500.00	100.00 %
001-0600-5705	Grant Expense - DUI/Step	26,700.00	26,700.00	11,595.48	31,394.70	-4,694.70	-17.58 %
	Category: E70 - Grant Expense Total:	31,200.00	31,200.00	11,595.48	31,394.70	-194.70	-0.62%
C-1 572							
001-0600-5840	- Bond Expense Principal for Loans	808,119.23	901,266.71	140,200.61	699,422.01	201,844.70	22.40 %
001-0000-3840	Category: E72 - Bond Expense Total:	808,119.23	901,266.71	140,200.61	699,422.01	201,844.70	22.40%
		000,113.23	302,200.72	1.0,200.02	555,121.02		
	- Fixed Assets		505 000 00	205 222 42	270 571 22	206 420 77	F2 20 W
001-0600-5806	Fixed Assets - Buildings	0.00	585,000.00	-295,223.43	278,571.23	306,428.77	52.38 % -30.27 %
001-0600-5808	Fixed Assets - Vehicles	0.00	211,000.00	33,042.15	274,862.28	-63,862.28	
001-0600-5810	Fixed Assets - Equipment	0.00	464,384.58	0.00	263,978.41	200,406.17	43.16 % 0.00 %
001-0600-5898	Capital Asset Contra	0.00	0.00	311,023.43 48,842.15	311,023.43	-311,023.43 131,949.23	10.47%
	Category: E80 - Fixed Assets Total:	0.00	1,260,384.58	48,842.15	1,128,435.35	131,949.23	10.4770
Category: E85	- Interest Expense						
001-0600-5850	Interest Expense	92,697.62	80,759.14	8,992.81	58,063.38	22,695.76	28.10 %
	Category: E85 - Interest Expense Total:	92,697.62	80,759.14	8,992.81	58,063.38	22,695.76	28.10%
	Expense Total:	4,892,456.61	6,350,744.89	340,159.58	5,896,160.85	454,584.04	7.16%
	Department: 0600 - Police Surplus (Deficit):	-3,336,392.61	-4,794,680.89	-161,750.07	-3,574,066.23	1,220,614.66	25.46%
D 0614	Without ■ Professional Profession (States Influence System Spanishous E.) States and Fig. States (ME - Profession and Co-Edition Co.)				E 10		
	O - Police - Dispatch						
Revenue	Missellaneous Povonuo						
A STATE OF THE REAL PROPERTY.	O - Miscellaneous Revenue Emerg Telephone Service Rev	238,000.00	238,000.00	72,366.15	315,884.30	77,884.30	132.72 %
001-0610-4650	Category: R60 - Miscellaneous Revenue Total:	238,000.00	238,000.00	72,366.15	315,884.30	77,884.30	32.72%
	The state of the s						
	Revenue Total:	238,000.00	238,000.00	72,366.15	315,884.30	77,884.30	32.72%
Expense							
Category: E01	L - Personnel Expense				\$2.75 Carta 300 Table 500	AND DESCRIPTION OF THE PROPERTY OF THE PROPERT	
001-0610-5000	Salary Expense	420,480.26	420,480.26	23,766.25	330,245.91	90,234.35	21.46 %
001-0610-5010	Overtime Expense	80,000.00	80,000.00	5,993.33	88,417.16	-8,417.16	
001-0610-5020	FICA Expense	38,067.99	38,067.99	2,203.53	31,343.42	6,724.57	17.66 %
001-0610-5022	Unemployment Expense	840.00	840.00	0.00	419.45	420.55	50.07 %
001-0610-5025	Worker's Comp Expense	10,000.00	10,000.00	0.00	8,581.99	1,418.01	14.18 %
001-0610-5030	APERS Expense	69,755.42	69,755.42	4,561.57	61,768.14	7,987.28	11.45 %

		Original Total Budget	Current Total Budget	Period Activity	Fiscal Activity	Variance Favorable (Unfavorable)	Percent Remaining
001-0610-5040	Health Insurance Expense	84,990.00	84,990.00	6,924.86	60,393.78	24,596.22	28.94 %
	Category: E01 - Personnel Expense Total:	704,133.67	704,133.67	43,449.54	581,169.85	122,963.82	17.46%
Category: F55	- Professional Services				W.	5.0	
001-0610-5565	Prof Services - Dispatch	1,950.00	1,950.00	0.00	0.00	1,950.00	100.00 %
	Category: E55 - Professional Services Total:	1,950.00	1,950.00	0.00	0.00	1,950.00	100.00%
Catagony E64	- Reimbursement	_,	_,	-	0.00	2,550.00	200.0070
001-0610-5650	Emerg Telephone Service Exp	67,640.00	67,640.00	0.00	66 104 22	1 445 70	2 14 0/
001 0010 0000	Category: E64 - Reimbursement Total:	67,640.00	67,640.00	0.00	66,194.22 66,194.22	1,445.78 1,445.78	2.14 %
6-1	1208 191.00 19	07,040.00	07,040.00	0.00	00,134.22	1,443.78	2.14/0
001-0610-5808	- Fixed Assets Validae	0.00	3 500 00	2.22	2.440.26	1.051.71	20.05.0/
001-0610-5816	Fixed Assets - Vehicles Fixed Assets - Infrastructure	0.00	3,500.00	0.00	2,448.26	1,051.74	30.05 %
001-0010-3816	Category: E80 - Fixed Assets Total:	0.00 0.00	20,000.00 23,500.00	0.00 0.00	13,169.62	6,830.38	34.15 %
	_				15,617.88	7,882.12	33.54%
	Expense Total:	773,723.67	797,223.67	43,449.54	662,981.95	134,241.72	16.84%
Depar	tment: 0610 - Police - Dispatch Surplus (Deficit):	-535,723.67	-559,223.67	28,916.61	-347,097.65	212,126.02	37.93%
Department: 0620	- Police - SRO						
Revenue							
	- Reimbursement						
001-0620-4640	Reimbursement Rev- SRO	293,000.00	293,000.00	0.00	296,350.00	3,350.00	101.14 %
	Category: R64 - Reimbursement Total:	293,000.00	293,000.00	0.00	296,350.00	3,350.00	1.14%
	Revenue Total:	293,000.00	293,000.00	0.00	296,350.00	3,350.00	1.14%
Expense							
Category: E01	- Personnel Expense						
001-0620-5000	Salary Expense	374,128.02	374,128.02	-2,380.15	367,608.17	6,519.85	1.74 %
001-0620-5010	Overtime Expense	1,000.00	1,000.00	1,410.67	2,854.85	-1,854.85	-185.49 %
001-0620-5020	FICA Expense	28,697.29	28,697.29	-152.21	27,704.57	992.72	3.46 %
001-0620-5022	Unemployment Expense	480.00	480.00	0.00	239.96	240.04	50.01 %
001-0620-5025	Worker's Comp Expense	7,000.00	7,000.00	0.00	6,007.41	992.59	14.18 %
001-0620-5035	LOPFI Expense	88,155.09	88,155.09	8,043.94	86,418.51	1,736.58	1.97 %
001-0620-5036	LOPFI Prem Advance	-22,000.00	-22,000.00	0.00	-29,590.10	7,590.10	-34.50 %
001-0620-5040	Health Insurance Expense	80,433.60	80,433.60	7,527.02	69,777.48	10,656.12	13.25 %
001-0620-5050	Physical & Drug Screen Exp	500.00	500.00	0.00	69.00	431.00	86.20 %
001-0620-5056	Uniform Expenses	8,400.00	8,400.00	0.00	5,256.98	3,143.02	37.42 %
001-0620-5060	Travel & Training Expense	12,000.00	12,000.00	0.00	11,218.70	781.30	6.51 %
	Category: E01 - Personnel Expense Total:	578,794.00	578,794.00	14,449.27	547,565.53	31,228.47	5.40%
Category: E10	- Building & Grounds Exp						
001-0620-5116	Communication Exp - Cellular	9,600.00	9,600.00	729.79	8,355.62	1,244.38	12.96 %
	Category: E10 - Building & Grounds Exp Total:	9,600.00	9,600.00	729.79	8,355.62	1,244.38	12.96%
Category: E60	- Miscellaneous Expense						
001-0620-5608	Software - New & Renewals	2,500.00	2,500.00	0.00	0.00	2,500.00	100.00 %
	Category: E60 - Miscellaneous Expense Total:	2,500.00	2,500.00	0.00	0.00	2,500.00	100.00%
	Expense Total:	590,894.00	590,894.00	15,179.06	555,921.15	34,972.85	5.92%
D	epartment: 0620 - Police - SRO Surplus (Deficit):	-297,894.00	-297,894.00	-15,179.06	-259,571.15	38,322.85	12.86%
Department: 0630 Expense	- Police - K9					,	
Category: E30	- Supply Expense						
001-0630-5306	Supplies - Food Allowance	1,800.00	1,800.00	1,796.93	1,832.09	-32.09	-1.78 %
	Category: E30 - Supply Expense Total:	1,800.00	1,800.00	1,796.93	1,832.09	-32.09	-1.78%
Category: E40	- Operations Expense						
001-0630-5500	K9 Training	5,500.00	5,900.00	0.00	5,619.39	280.61	4.76 %
	Category: E40 - Operations Expense Total:	5,500.00	5,900.00	0.00	5,619.39	280.61	4.76%

			W.			Variance	_
		Original Total Budget	Current Total Budget	Period	Fiscal Activity	Favorable (Unfavorable)	Percent
		Total Budget	Total Budget	Activity	Activity	(Offiavorable)	Kemaning
Category: E55	- Professional Services						50.10.0/
001-0630-5592	Prof Services - Veterinarian	3,000.00	2,600.00	0.00	1,245.31	1,354.69	52.10 %
	Category: E55 - Professional Services Total:	3,000.00	2,600.00	0.00	1,245.31	1,354.69	52.10%
	Expense Total:	10,300.00	10,300.00	1,796.93	8,696.79	1,603.21	15.57%
	Department: 0630 - Police - K9 Total:	10,300.00	10,300.00	1,796.93	8,696.79	1,603.21	15.57%
	Fund: 001 - General Fund Surplus (Deficit):	198,075.54	-3,110,017.89	186,136.89	-216,818.63	2,893,199.26	93.03%
Fund: 002 - Sales Tax	c Fund						
Department: 0100 Revenue	- Administration						
Category: R10	- Taxes - Sales						
002-0100-4105	One Cent Sales Tax	5,938,336.00	5,938,336.00	491,277.86	6,193,207.72	254,871.72	104.29 %
	Category: R10 - Taxes - Sales Total:	5,938,336.00	5,938,336.00	491,277.86	6,193,207.72	254,871.72	4.29%
Category: R85	- Interest Revenue						
002-0100-4850	Interest Revenue	250.00	250.00	0.00	226.27	-23.73	9.49 %
	Category: R85 - Interest Revenue Total:	250.00	250.00	0.00	226.27	-23.73	9.49%
	Revenue Total:	5,938,586.00	5,938,586.00	491,277.86	6,193,433.99	254,847.99	4.29%
Expense							
	- Intergovernmental Tsfr						0.00.0/
002-0100-5620	Xfer to General	5,938,336.00	5,938,336.00	494,861.00	5,938,332.00	4.00	0.00 %
	Category: E62 - Intergovernmental Tsfr Total:	5,938,336.00	5,938,336.00	494,861.00	5,938,332.00	4.00	0.00%
	Expense Total:	5,938,336.00	5,938,336.00	494,861.00	5,938,332.00	4.00	0.00%
Dep	artment: 0100 - Administration Surplus (Deficit):	250.00	250.00	-3,583.14	255,101.99	254,851.99	01,940.80%
	Fund: 002 - Sales Tax Fund Surplus (Deficit):	250.00	250.00	-3,583.14	255,101.99	254,851.99	01,940.80%
Fund: 003 - Franchis	e Fees Fund						
Department: 0100) - Administration						
Revenue	0.64-16-1-1-						
) - Sale of Services						
003-0100-4502 003-0100-4506	AT&T / SW Bell Franchise Fee	150 000 00	80 000 00	1 528 31	51 818 21	-28 181 79	35 23 %
003-0100-4300	Contornaint Energy Franchise Fee	150,000.00	80,000.00	4,528.34	51,818.21 256 529 61	-28,181.79 56,529,61	35.23 % 128.26 %
003-0100-4508	Centerpoint Energy Franchise Fee	200,000.00	200,000.00	0.00	256,529.61	56,529.61	128.26 %
003-0100-4508 003-0100-4510	Fidelity Franchise Fee	200,000.00 15,000.00	200,000.00 15,000.00	0.00 0.00	256,529.61 28,813.97	56,529.61 13,813.97	128.26 %
003-0100-4510	Fidelity Franchise Fee Comcast Cable Franchise Fee	200,000.00 15,000.00 75,000.00	200,000.00	0.00	256,529.61	56,529.61	128.26 % 192.09 % 1.43 %
	Fidelity Franchise Fee	200,000.00 15,000.00	200,000.00 15,000.00 75,000.00	0.00 0.00 0.00	256,529.61 28,813.97 73,924.08	56,529.61 13,813.97 -1,075.92	128.26 % 192.09 % 1.43 %
003-0100-4510 003-0100-4526	Fidelity Franchise Fee Comcast Cable Franchise Fee Entergy Franchise Fee	200,000.00 15,000.00 75,000.00 600,000.00	200,000.00 15,000.00 75,000.00 600,000.00	0.00 0.00 0.00 46,800.18	256,529.61 28,813.97 73,924.08 671,618.75	56,529.61 13,813.97 -1,075.92 71,618.75	128.26 % 192.09 % 1.43 % 111.94 %
003-0100-4510 003-0100-4526 003-0100-4528	Fidelity Franchise Fee Comcast Cable Franchise Fee Entergy Franchise Fee First Electric Franchise Fee	200,000.00 15,000.00 75,000.00 600,000.00 275,000.00	200,000.00 15,000.00 75,000.00 600,000.00 275,000.00	0.00 0.00 0.00 46,800.18 36,465.38	256,529.61 28,813.97 73,924.08 671,618.75 459,134.97	56,529.61 13,813.97 -1,075.92 71,618.75 184,134.97	128.26 % 192.09 % 1.43 % 111.94 % 166.96 % 6.95 %
003-0100-4510 003-0100-4526 003-0100-4528 003-0100-4564	Fidelity Franchise Fee Comcast Cable Franchise Fee Entergy Franchise Fee First Electric Franchise Fee Windstream Franchise Fee	200,000.00 15,000.00 75,000.00 600,000.00 275,000.00 15,000.00	200,000.00 15,000.00 75,000.00 600,000.00 275,000.00 15,000.00	0.00 0.00 0.00 46,800.18 36,465.38 0.00	256,529.61 28,813.97 73,924.08 671,618.75 459,134.97 13,957.95	56,529.61 13,813.97 -1,075.92 71,618.75 184,134.97 -1,042.05	128.26 % 192.09 % 1.43 % 111.94 % 166.96 % 6.95 %
003-0100-4510 003-0100-4526 003-0100-4528 003-0100-4564	Fidelity Franchise Fee Comcast Cable Franchise Fee Entergy Franchise Fee First Electric Franchise Fee Windstream Franchise Fee Category: R50 - Sale of Services Total:	200,000.00 15,000.00 75,000.00 600,000.00 275,000.00 15,000.00	200,000.00 15,000.00 75,000.00 600,000.00 275,000.00 15,000.00	0.00 0.00 0.00 46,800.18 36,465.38 0.00	256,529.61 28,813.97 73,924.08 671,618.75 459,134.97 13,957.95	56,529.61 13,813.97 -1,075.92 71,618.75 184,134.97 -1,042.05	128.26 % 192.09 % 1.43 % 111.94 % 166.96 % 6.95 % 23.48%
003-0100-4510 003-0100-4526 003-0100-4528 003-0100-4564 Category: R85	Fidelity Franchise Fee Comcast Cable Franchise Fee Entergy Franchise Fee First Electric Franchise Fee Windstream Franchise Fee Category: R50 - Sale of Services Total:	200,000.00 15,000.00 75,000.00 600,000.00 275,000.00 15,000.00 1,330,000.00	200,000.00 15,000.00 75,000.00 600,000.00 275,000.00 15,000.00	0.00 0.00 0.00 46,800.18 36,465.38 0.00 87,793.90	256,529.61 28,813.97 73,924.08 671,618.75 459,134.97 13,957.95 1,555,797.54	56,529.61 13,813.97 -1,075.92 71,618.75 184,134.97 -1,042.05 295,797.54	128.26 % 192.09 % 1.43 % 111.94 % 166.96 % 6.95 % 23.48%
003-0100-4510 003-0100-4526 003-0100-4528 003-0100-4564 Category: R85	Fidelity Franchise Fee Comcast Cable Franchise Fee Entergy Franchise Fee First Electric Franchise Fee Windstream Franchise Fee Category: R50 - Sale of Services Total: 5 - Interest Revenue Interest Revenue	200,000.00 15,000.00 75,000.00 600,000.00 275,000.00 15,000.00 1,330,000.00	200,000.00 15,000.00 75,000.00 600,000.00 275,000.00 15,000.00 1,260,000.00	0.00 0.00 0.00 46,800.18 36,465.38 0.00 87,793.90	256,529.61 28,813.97 73,924.08 671,618.75 459,134.97 13,957.95 1,555,797.54	56,529.61 13,813.97 -1,075.92 71,618.75 184,134.97 -1,042.05 295,797.54	128.26 % 192.09 % 1.43 % 111.94 % 6.95 % 23.48% 16.73 %
003-0100-4510 003-0100-4526 003-0100-4528 003-0100-4564 Category: R85	Fidelity Franchise Fee Comcast Cable Franchise Fee Entergy Franchise Fee First Electric Franchise Fee Windstream Franchise Fee Category: R50 - Sale of Services Total: 5 - Interest Revenue Interest Revenue Category: R85 - Interest Revenue Total:	200,000.00 15,000.00 75,000.00 600,000.00 275,000.00 15,000.00 1,330,000.00	200,000.00 15,000.00 75,000.00 600,000.00 275,000.00 15,000.00 1,260,000.00	0.00 0.00 0.00 46,800.18 36,465.38 0.00 87,793.90	256,529.61 28,813.97 73,924.08 671,618.75 459,134.97 13,957.95 1,555,797.54 249.80	56,529.61 13,813.97 -1,075.92 71,618.75 184,134.97 -1,042.05 295,797.54 -50.20	128.26 % 192.09 % 1.43 % 111.94 % 166.96 % 6.95 % 23.48% 16.73 %
003-0100-4510 003-0100-4526 003-0100-4528 003-0100-4564 Category: R85 003-0100-4850	Fidelity Franchise Fee Comcast Cable Franchise Fee Entergy Franchise Fee First Electric Franchise Fee Windstream Franchise Fee Category: R50 - Sale of Services Total: 5 - Interest Revenue Interest Revenue Category: R85 - Interest Revenue Total:	200,000.00 15,000.00 75,000.00 600,000.00 275,000.00 15,000.00 1,330,000.00	200,000.00 15,000.00 75,000.00 600,000.00 275,000.00 15,000.00 300.00 300.00 1,260,300.00	0.00 0.00 0.00 46,800.18 36,465.38 0.00 87,793.90 0.00 0.00	256,529.61 28,813.97 73,924.08 671,618.75 459,134.97 13,957.95 1,555,797.54 249.80 249.80 1,556,047.34	56,529.61 13,813.97 -1,075.92 71,618.75 184,134.97 -1,042.05 295,797.54 -50.20 295,747.34	128.26 % 192.09 % 1.43 % 111.94 % 166.96 % 6.95 % 23.48% 16.73 % 23.47%
003-0100-4510 003-0100-4526 003-0100-4528 003-0100-4564 Category: R85 003-0100-4850	Fidelity Franchise Fee Comcast Cable Franchise Fee Entergy Franchise Fee First Electric Franchise Fee Windstream Franchise Fee Category: R50 - Sale of Services Total: 5 - Interest Revenue Interest Revenue Category: R85 - Interest Revenue Total: Revenue Total:	200,000.00 15,000.00 75,000.00 600,000.00 275,000.00 15,000.00 300.00 300.00 1,330,300.00	200,000.00 15,000.00 75,000.00 600,000.00 275,000.00 15,000.00 300.00 300.00 1,260,300.00 175,000.00	0.00 0.00 0.00 46,800.18 36,465.38 0.00 87,793.90 0.00 0.00 87,793.90	256,529.61 28,813.97 73,924.08 671,618.75 459,134.97 13,957.95 1,555,797.54 249.80 249.80 1,556,047.34	56,529.61 13,813.97 -1,075.92 71,618.75 184,134.97 -1,042.05 295,797.54 -50.20 -50.20 295,747.34	128.26 % 192.09 % 1.43 % 111.94 % 166.96 % 6.95 % 23.48% 16.73 % 16.73% 0.00 %
003-0100-4510 003-0100-4526 003-0100-4528 003-0100-4564 Category: R85 003-0100-4850	Fidelity Franchise Fee Comcast Cable Franchise Fee Entergy Franchise Fee First Electric Franchise Fee Windstream Franchise Fee Category: R50 - Sale of Services Total: 5 - Interest Revenue Interest Revenue Category: R85 - Interest Revenue Total: Revenue Total:	200,000.00 15,000.00 75,000.00 600,000.00 275,000.00 15,000.00 300.00 300.00 1,330,300.00	200,000.00 15,000.00 75,000.00 600,000.00 275,000.00 15,000.00 300.00 300.00 1,260,300.00	0.00 0.00 0.00 46,800.18 36,465.38 0.00 87,793.90 0.00 0.00	256,529.61 28,813.97 73,924.08 671,618.75 459,134.97 13,957.95 1,555,797.54 249.80 249.80 1,556,047.34	56,529.61 13,813.97 -1,075.92 71,618.75 184,134.97 -1,042.05 295,797.54 -50.20 295,747.34	128.26 % 192.09 % 1.43 % 111.94 % 166.96 % 6.95 % 23.48% 16.73 % 16.73% 0.00 %
003-0100-4510 003-0100-4526 003-0100-4528 003-0100-4564 Category: R85 003-0100-4850	Fidelity Franchise Fee Comcast Cable Franchise Fee Entergy Franchise Fee First Electric Franchise Fee Windstream Franchise Fee Category: R50 - Sale of Services Total: 5 - Interest Revenue Interest Revenue Category: R85 - Interest Revenue Total: Revenue Total: 2 - Intergovernmental Tsfr Xfer to General	200,000.00 15,000.00 75,000.00 600,000.00 275,000.00 15,000.00 300.00 300.00 1,330,300.00	200,000.00 15,000.00 75,000.00 600,000.00 275,000.00 15,000.00 300.00 300.00 1,260,300.00 175,000.00	0.00 0.00 0.00 46,800.18 36,465.38 0.00 87,793.90 0.00 0.00 87,793.90	256,529.61 28,813.97 73,924.08 671,618.75 459,134.97 13,957.95 1,555,797.54 249.80 249.80 1,556,047.34	56,529.61 13,813.97 -1,075.92 71,618.75 184,134.97 -1,042.05 295,797.54 -50.20 -50.20 295,747.34	128.26 % 192.09 % 1.43 % 111.94 % 166.96 % 6.95 % 23.48% 16.73 % 23.47% 0.00 % 0.00%

		Original	Current	Period	Fiscal	Variance Favorable	Percent
		Total Budget	Total Budget	Activity	Activity	(Unfavorable)	
Department: 0800	- Street						
Expense							
	- Intergovernmental Tsfr						
003-0800-5622	Xfer to Fund 185	649,000.20	649,000.20	53,786.97	645,189.79	3,810.41	0.59 %
	Category: E62 - Intergovernmental Tsfr Total:	649,000.20	649,000.20	53,786.97	645,189.79	3,810.41	0.59%
	Expense Total:	649,000.20	649,000.20	53,786.97	645,189.79	3,810.41	0.59%
	Department: 0800 - Street Total:	649,000.20	649,000.20	53,786.97	645,189.79	3,810.41	0.59%
	und: 003 - Franchise Fees Fund Surplus (Deficit):	506,299.80	436,299.80	19,423.59	735,857.55	299,557.75	-68.66%
Fund: 005 - Designat							
Department: 0100) - Administration						
Revenue	Interest Personus						
005-0100-4850	- Interest Revenue Interest Revenue	700.00	700.00	0.00	160.23	F20.77	77 11 0/
003-0100-4830	Category: R85 - Interest Revenue Total:	700.00	700.00	0.00	160.23	-539.77 -539.77	77.11 % 77.11%
	Revenue Total:	700.00	700.00	0.00	160.23	-539.77	77.11%
	Department: 0100 - Administration Total:	700.00	700.00	0.00	160.23	-539.77	77.11%
Department: 0200							
Revenue	Allinia control						
	- Taxes - Sales						
005-0200-4100	Designated Tax - AC	593,834.00	593,834.00	49,127.79	617,790.00	23,956.00	104.03 %
	Category: R10 - Taxes - Sales Total:	593,834.00	593,834.00	49,127.79	617,790.00	23,956.00	4.03%
	Revenue Total:	593,834.00	593,834.00	49,127.79	617,790.00	23,956.00	4.03%
Expense							
	- Intergovernmental Tsfr						
005-0200-5620	Xfer to General - AC	593,834.00	593,834.00	49,486.00	593,832.00	2.00	0.00 %
	Category: E62 - Intergovernmental Tsfr Total:	593,834.00	593,834.00	49,486.00	593,832.00	2.00	0.00%
	Expense Total:	593,834.00	593,834.00	49,486.00	593,832.00	2.00	0.00%
Depa	artment: 0200 - Animal Control Surplus (Deficit):	0.00	0.00	-358.21	23,958.00	23,958.00	0.00%
Department: 0400 Revenue	- Parks						
	- Taxes - Sales						
005-0400-4100	Designated Tax - Park	593,834.00	593,834.00	49,127.79	619,320.77	25,486.77	104.29 %
	Category: R10 - Taxes - Sales Total:	593,834.00	593,834.00	49,127.79	619,320.77	25,486.77	4.29%
	Revenue Total:	593,834.00	593,834.00	49,127.79	619,320.77	25,486.77	4.29%
Expense							
	- Intergovernmental Tsfr						
005-0400-5620	Xfer to General - Park	593,834.00	593,834.00	49,486.00	593,832.00	2.00	0.00 %
	Category: E62 - Intergovernmental Tsfr Total:	593,834.00	593,834.00	49,486.00	593,832.00	2.00	0.00%
	Expense Total:	593,834.00	593,834.00	49,486.00	593,832.00	2.00	0.00%
	Department: 0400 - Parks Surplus (Deficit):	0.00	0.00	-358.21	25,488.77	25,488.77	0.00%
Department: 0500	- Fire						
Revenue							
Category: R10	- Taxes - Sales						
005-0500-4100	Designated Tax - Fire	1,484,584.00	1,484,584.00	122,819.46	1,548,301.94	63,717.94	104.29 %
	Category: R10 - Taxes - Sales Total:	1,484,584.00	1,484,584.00	122,819.46	1,548,301.94	63,717.94	4.29%
	Revenue Total:	1,484,584.00	1,484,584.00	122,819.46	1,548,301.94	63,717.94	4.29%

		Original Total Budget	Current Total Budget	Period Activity	Fiscal Activity	Variance Favorable (Unfavorable)	Percent Remaining
Evnonce				,	,	5550	
Expense Category: E62	! - Intergovernmental Tsfr						
005-0500-5620	Xfer to General - Fire	1,484,584.00	1,484,584.00	123,715.00	1,484,580.00	4.00	0.00 %
all male and a second and a second a se	Category: E62 - Intergovernmental Tsfr Total:	1,484,584.00	1,484,584.00	123,715.00	1,484,580.00	4.00	0.00%
	Expense Total:	1,484,584.00	1,484,584.00	123,715.00	1,484,580.00	4.00	0.00%
	Department: 0500 - Fire Surplus (Deficit):	0.00	0.00	-895.54	63,721.94	63,721.94	0.00%
Department: 0600							
Revenue	o a ronce						
Category: R10	O - Taxes - Sales						
005-0600-4100	Designated Tax - Police	1,484,584.00	1,484,584.00	122,819.46	1,548,301.94	63,717.94	104.29 %
	Category: R10 - Taxes - Sales Total:	1,484,584.00	1,484,584.00	122,819.46	1,548,301.94	63,717.94	4.29%
	Revenue Total:	1,484,584.00	1,484,584.00	122,819.46	1,548,301.94	63,717.94	4.29%
Expense							
	2 - Intergovernmental Tsfr						
005-0600-5620	Xfer to General - Police	1,484,584.00	1,484,584.00	123,715.00	1,484,580.00	4.00	0.00 %
	Category: E62 - Intergovernmental Tsfr Total:	1,484,584.00	1,484,584.00	123,715.00	1,484,580.00	4.00	0.00%
	Expense Total:	1,484,584.00	1,484,584.00	123,715.00	1,484,580.00	4.00	0.00%
	Department: 0600 - Police Surplus (Deficit):	0.00	0.00	-895.54	63,721.94	63,721.94	0.00%
Department: 080	0 - Street						
Revenue	O Tayon Salan						
005-0800-4100	0 - Taxes - Sales Designated Tax - Street	1,781,501.00	1,781,501.00	147,383.36	1,857,962.30	76,461.30	104.29 %
003-0800-4100	Category: R10 - Taxes - Sales Total:	1,781,501.00	1,781,501.00	147,383.36	1,857,962.30	76,461.30	4.29%
	Revenue Total:	1,781,501.00	1,781,501.00	147,383.36	1,857,962.30	76,461.30	4.29%
Expense		2 2					
2000 March 2000 Co.	2 - Intergovernmental Tsfr						
005-0800-5622	Xfer to Street	1,781,501.00	1,781,501.00	148,458.00	1,781,496.00	5.00	0.00 %
	Category: E62 - Intergovernmental Tsfr Total:	1,781,501.00	1,781,501.00	148,458.00	1,781,496.00	5.00	0.00%
	Expense Total:	1,781,501.00	1,781,501.00	148,458.00	1,781,496.00	5.00	0.00%
	Department: 0800 - Street Surplus (Deficit):	0.00	0.00	-1,074.64	76,466.30	76,466.30	0.00%
F	und: 005 - Designated Tax Fund Surplus (Deficit):	700.00	700.00	-3,582.14	253,517.18	252,817.18	36,116.74%
Fund: 007 - Investm	nent Account						
Department: 010 Revenue	0 - Administration						
	5 - Interest Revenue						
007-0100-4850	Interest Revenue	0.00	0.00	116.51	0.00	0.00	
	Category: R85 - Interest Revenue Total:	0.00	0.00	116.51	0.00	0.00	0.00%
	Revenue Total:	0.00	0.00	116.51	0.00	0.00	0.00%
Expense							
Category: E8	5 - Interest Expense						
007-0100-5855	Loss	0.00	26,000.00	-6,097.65	39,415.85	-13,415.85	
	Category: E85 - Interest Expense Total:	0.00	26,000.00	-6,097.65	39,415.85	-13,415.85	-51.60%
	Expense Total:	0.00	26,000.00	-6,097.65	39,415.85	-13,415.85	-51.60%
Dej	partment: 0100 - Administration Surplus (Deficit):	0.00	-26,000.00	6,214.16	-39,415.85	-13,415.85	-51.60%
	Fund: 007 - Investment Account Surplus (Deficit):	0.00	-26,000.00	6,214.16	-39,415.85	-13,415.85	-51.60%
Fund: 020 - Animal	Control Donation						
Department: 020	00 - Animal Control						
Revenue							
	58 - Donation Revenue		1 11 11		7.505.0=	F 000 05	202 47.0
020-0200-4680	Donation Revenue Ord 2011-24	2,500.00	2,500.00	0.00	7,586.85	5,086.85 5,086.8 5	
	Category: R68 - Donation Revenue Total:	2,500.00	2,500.00	0.00	7,586.85	3,000.83	203.47%

		Outsinal	Command	Daviad	Fissal	Variance	D
		Original Total Budget	Current Total Budget	Period Activity	Fiscal Activity	Favorable (Unfavorable)	Percent
		iotai buuget	iotai buuget	Activity	Activity	(Omavorable)	Kemaming
	- Interest Revenue						
020-0200-4850	Interest Revenue	5.00	5.00	0.00	4.39	-0.61	12.20 %
	Category: R85 - Interest Revenue Total:	5.00	5.00	0.00	4.39	-0.61	12.20%
	Revenue Total:	2,505.00	2,505.00	0.00	7,591.24	5,086.24	203.04%
Evnonco							
Expense	Drofossional Corvisos						
020-0200-5580	- Professional Services AC Donation Expense	5,000.00	5,000.00	0.00	1 602 22	2 216 79	66 24 9/
020-0200-3380	The second secon				1,683.22	3,316.78	66.34 %
	Category: E55 - Professional Services Total:	5,000.00	5,000.00	0.00	1,683.22	3,316.78	66.34%
	Expense Total:	5,000.00	5,000.00	0.00	1,683.22	3,316.78	66.34%
Depa	rtment: 0200 - Animal Control Surplus (Deficit):	-2,495.00	-2,495.00	0.00	5,908.02	8,403.02	336.79%
Fund:	020 - Animal Control Donation Surplus (Deficit):	-2,495.00	-2,495.00	0.00	5,908.02	8,403.02	336.79%
Fund: 030 - Act 1256	of 1995 Court						
Department: 0300							
Revenue							
	- Fines & Forfeitures						
030-0300-4404	Act 1256 Civil Division	71,250.00	71,250.00	1,275.00	16,580.00	-54,670.00	76.73 %
030-0300-4406	Act 1256 District Court Rev	330,000.00	330,000.00	13,536.67	265,420.84	-64,579.16	19.57 %
	Category: R40 - Fines & Forfeitures Total:	401,250.00	401,250.00	14,811.67	282,000.84	-119,249.16	29.72%
	Revenue Total:	401,250.00	401,250.00	14,811.67	282,000.84	-119,249.16	29.72%
-		,	,	_ 1,5151			
Expense							
The second secon	- Personnel Expense					V201221	121 2 2 1 1 1
030-0300-5072	Act 1256 Judge Retirement	5,200.00	5,200.00	394.84	4,738.08	461.92	8.88 %
	Category: E01 - Personnel Expense Total:	5,200.00	5,200.00	394.84	4,738.08	461.92	8.88%
Category: E40	- Operations Expense						
030-0300-5400	Act 316 of 1991 Expense	250.00	250.00	18.12	217.44	32.56	13.02 %
030-0300-5415	Act 918 of 1983 Expense	17,500.00	17,500.00	1,342.64	16,111.68	1,388.32	7.93 %
030-0300-5425	Act 1256 Co Admin of Justice	140,500.00	140,500.00	10,741.60	125,808.21	14,691.79	10.46 %
030-0300-5430	Act 1256 Court Costs	15,250.00	15,250.00	1,181.04	14,172.48	1,077.52	7.07 %
030-0300-5435	Act 1256 City Attorney	28,500.00	28,500.00	2,190.68	26,288.16	2,211.84	7.76 %
030-0300-5440	Act 1256 DFA (State)	167,250.00	167,250.00	0.00	70,259.91	96,990.09	57.99 %
030-0300-5445	Act 1256 Ordinance 89-15	26,000.00	26,000.00	1,966.60	23,599.20	2,400.80	9.23 %
030-0300-5495	Act 1256 Intoximeter Expense	900.00	900.00	67.14	805.68	94.32	10.48 %
	Category: E40 - Operations Expense Total:	396,150.00	396,150.00	17,507.82	277,262.76	118,887.24	30.01%
	Expense Total:	401,350.00	401,350.00	17,902.66	282,000.84	119,349.16	29.74%
	Department: 0300 - Court Surplus (Deficit):	-100.00	-100.00	-3,090.99	0.00	100.00	100.00%
Fund	d: 030 - Act 1256 of 1995 Court Surplus (Deficit):	-100.00	-100.00	-3,090.99	0.00	100.00	100.00%
Fund: 031 - Act 1809	of 2001 Court Auto						
Department: 0300	- Court						
Revenue							
Category: R40	- Fines & Forfeitures						
031-0300-4408	Act 1809 of 2001 Revenue	29,426.00	29,426.00	2,481.00	34,204.90	4,778.90	116.24 %
	Category: R40 - Fines & Forfeitures Total:	29,426.00	29,426.00	2,481.00	34,204.90	4,778.90	16.24%
Catacam DOF							and the second s
	- Interest Revenue	20.00	20.00	0.00	F 07	44.03	74.05.07
031-0300-4850	Interest Revenue	20.00	20.00	0.00	5.07	-14.93	74.65 %
	Category: R85 - Interest Revenue Total:	20.00	20.00	0.00	5.07	-14.93	74.65%
	Revenue Total:	29,446.00	29,446.00	2,481.00	34,209.97	4,763.97	16.18%

For Fiscal: 2022 Period Ending: 12/31/2022 Variance Original Current Period Fiscal Favorable Percent Activity (Unfavorable) Remaining **Total Budget Total Budget** Activity Expense Category: E60 - Miscellaneous Expense 40.000.00 4,392.38 26.331.55 13,668.45 34.17 % 40,000.00 031-0300-5608 Software - New & Renewals 13,668.45 34.17% Category: E60 - Miscellaneous Expense Total: 40,000.00 40,000.00 4,392.38 26,331.55 40,000.00 40,000.00 4,392.38 26,331.55 13,668.45 34.17% **Expense Total:** -10,554.00 -1,911.38 7,878.42 18,432.42 174.65% -10,554.00 Department: 0300 - Court Surplus (Deficit): Fund: 031 - Act 1809 of 2001 Court Auto Surplus (Deficit): -10,554.00 -10,554.00 -1,911.38 7,878.42 18,432.42 174.65% Fund: 045 - Park 1/8 SalesTax O & M Department: 0400 - Parks Category: R10 - Taxes - Sales 31,858.96 104.29 % 045-0400-4110 Park 1/8 Sales Tax 742,292.00 742,292.00 61,409.73 774,150.96 742,292.00 742,292.00 61,409.73 774,150.96 31,858.96 4.29% Category: R10 - Taxes - Sales Total: Category: R85 - Interest Revenue 22.40 % 30.00 30.00 0.00 23.28 -6.72045-0400-4850 Interest Revenue 0.00 23.28 -6.72 22.40% 30.00 30.00 Category: R85 - Interest Revenue Total: 742,322.00 742,322.00 61,409.73 774,174.24 31,852.24 4.29% **Revenue Total:** Expense Category: E62 - Intergovernmental Tsfr -4 00 0.00% 742,292.00 742,292.00 61,858.00 742.296.00 045-0400-5620 Xfer to General -4.00 0.00% Category: E62 - Intergovernmental Tsfr Total: 742,292.00 742,292.00 61,858.00 742,296.00 742,296.00 -4.00 0.00% 742,292.00 742,292.00 61,858.00 Expense Total: 31,848.24 36,160.80% 30.00 30.00 -448.27 31,878.24 Department: 0400 - Parks Surplus (Deficit): Fund: 045 - Park 1/8 SalesTax O & M Surplus (Deficit): 30.00 30.00 -448.27 31,878.24 31,848.24 36,160.80% Fund: 051 - Act 833 of 1991 Fire Department: 0500 - Fire Revenue Category: R15 - Taxes - Property 20,000.00 20,000.00 0.00 28,908.31 8.908.31 144.54 % 051-0500-4150 State Turnback 20,000.00 20,000.00 0.00 28,908.31 8,908.31 44.54% Category: R15 - Taxes - Property Total: Category: R85 - Interest Revenue 15.00 15.00 0.00 6.93 -8.07 53.80 % 051-0500-4850 Interest Revenue Category: R85 - Interest Revenue Total: 15.00 15.00 0.00 6.93 -8.07 53.80% 20,015.00 20,015.00 0.00 28,915.24 8,900.24 44.47% **Revenue Total:** Expense Category: E40 - Operations Expense 42,301.76 66 49 % 63,620.00 63,620.00 874.60 21,318.24 051-0500-5410 42,301.76 Category: E40 - Operations Expense Total: 63,620.00 63,620.00 874.60 21,318.24 66.49% **Expense Total:** 63,620.00 63,620.00 874.60 21,318.24 42,301.76 66.49% 117.42% 51,202.00 Department: 0500 - Fire Surplus (Deficit): -43,605.00 -43,605.00 -874.60 7,597.00 Fund: 051 - Act 833 of 1991 Fire Surplus (Deficit): -43,605.00 -43,605.00 -874.60 7,597.00 51,202.00 117.42% Fund: 055 - Fire 3/8 SalesTax Department: 0500 - Fire Revenue Category: R10 - Taxes - Sales 2,226,876.00 2,226,876.00 184,229.21 2,322,452.89 95,576.89 104.29 % 055-0500-4120 Fire 3/8 Sales Tax Category: R10 - Taxes - Sales Total: 2,226,876.00 2,226,876.00 184,229.21 2,322,452.89 95,576.89 4.29% Category: R85 - Interest Revenue 48.52 51.48 % 100.00 100.00 0.00 -51.48 055-0500-4850 Interest Revenue 48.52 -51.48 Category: R85 - Interest Revenue Total: 100.00 100.00 0.00 51.48%

2,226,976.00

Revenue Total:

2,226,976.00

184,229.21

2,322,501.41

4.29%

95,525.41

		Original Total Budget	Current Total Budget	Period Activity	Fiscal Activity	Variance Favorable (Unfavorable)	Percent Remaining
Expense							
Category: E6 055-0500-5620	62 - Intergovernmental Tsfr Xfer to General	2 226 876 00	2 226 876 00	105 572 00	2 226 876 88	0.00	0.00.0/
033-0300-3620	Category: E62 - Intergovernmental Tsfr Total:	2,226,876.00 2,226,876.00	2,226,876.00 2,226,876.00	185,573.00 185,573.00	2,226,876.00 2,226,876.00	0.00	0.00 %
	Expense Total:	2,226,876.00	2,226,876.00	185,573.00	2,226,876.00	0.00	0.00%
	Department: 0500 - Fire Surplus (Deficit):	100.00	100.00	-1,343.79	95,625.41		95,525.41%
	Fund: 055 - Fire 3/8 SalesTax Surplus (Deficit):	100.00	100.00	-1,343.79	95,625.41		
Fund: 061 - Act 918 Department: 060 Revenue Category: 84	3 of 1983 Police	100.00	100.00	-1,343.75	55,025.41	55,525.41	95,525.41%
061-0600-4410	Admin of Justice Revenue	15,000.00	15,000.00	1,342.64	16,111.68	1,111.68	107.41 %
	Category: R40 - Fines & Forfeitures Total:	15,000.00	15,000.00	1,342.64	16,111.68	1,111.68	7.41%
Category: R8	85 - Interest Revenue						
061-0600-4850	Interest Revenue	10.00	10.00	0.00	3.61	-6.39	63.90 %
	Category: R85 - Interest Revenue Total:	10.00	10.00	0.00	3.61	-6.39	63.90%
	Revenue Total:	15,010.00	15,010.00	1,342.64	16,115.29	1,105.29	7.36%
Expense Category: E6 061-0600-5600	0 - Miscellaneous Expense Miscellaneous Expense	15,010.00	15,010.00	0.00	7,141.77	7,868.23	52.42 %
	Category: E60 - Miscellaneous Expense Total:	15,010.00	15,010.00	0.00	7,141.77	7,868.23	52.42%
	Expense Total:	15,010.00	15,010.00	0.00	7,141.77	7,868.23	52.42%
	Department: 0600 - Police Surplus (Deficit):	0.00	0.00	1,342.64	8,973.52	8,973.52	0.00%
Fu	und: 061 - Act 918 of 1983 Police Surplus (Deficit):	0.00	0.00	1,342.64	8,973.52	8,973.52	0.00%
Department: 060 Revenue	10 - Fines & Forfeitures Act 988 of 1991 Revenue	12,000.00	12,000.00	177.50	5,301.74	-6,698.26	55.82 %
	Category: R40 - Fines & Forfeitures Total:	12,000.00	12,000.00	177.50	5,301.74	-6,698.26	55.82%
Category: R8 062-0600-4850	35 - Interest Revenue Interest Revenue	10.00	10.00	0.00	2.00	7.01	70.10.0/
002-0000-4830	Category: R85 - Interest Revenue Total:	10.00 10.00	10.00 10.00	0.00 0.00	2.99 2.99	-7.01 - 7.01	70.10 % 70.10 %
	Revenue Total:	12,010.00	12,010.00	177.50	5,304.73	-6,705.27	55.83%
Expense	nevenue rota.	12,010.00	12,010.00	177.50	3,304.73	-0,703.27	33.8370
	0 - Operations Expense						
062-0600-5420	Act 988 Expense	12,000.00	25,000.00	6,170.00	11,074.79	13,925.21	55.70 %
	Category: E40 - Operations Expense Total:	12,000.00	25,000.00	6,170.00	11,074.79	13,925.21	55.70%
	Expense Total:	12,000.00	25,000.00	6,170.00	11,074.79	13,925.21	55.70%
	Department: 0600 - Police Surplus (Deficit):	10.00	-12,990.00	-5,992.50	-5,770.06	7,219.94	55.58%
Fund: (062 - Act 988 of 1991 Emerg Veh Surplus (Deficit):	10.00	-12,990.00	-5,992.50	-5,770.06	7,219.94	55.58%
Fund: 066 - Federal Department: 060 Revenue Category: R8							
066-0600-4850	Interest Revenue	0.00	0.00	0.24	2.91	2.91	0.00 %
	Category: R85 - Interest Revenue Total:	0.00	0.00	0.24	2.91	2.91	0.00%
	Revenue Total:	0.00	0.00	0.24	2.91	2.91	0.00%
	Department: 0600 - Police Total:	0.00	0.00	0.24	2.91	2.91	0.00%
	Fund: 066 - Federal Drug Control Total:	0.00	0.00	0.24	2.91	2.91	0.00%

		Original Total Budget	Current Total Budget	Period Activity	Fiscal Activity	Variance Favorable (Unfavorable)	Percent Remaining
Francis OCO State Dru	ug Control	Total Buaget	iotal Pauget	,,,,,,,,,,,,,,,,,,,,,,,,,,,,,,,,,,,,,,,			
Fund: 068 - State Dru Department: 0600							
Revenue) - Fines & Forfeitures						
068-0600-4418	Drug Seizure Revenue	2,500.00	2,500.00	0.00	0.00	-2,500.00	100.00 %
008-0000-4418	Category: R40 - Fines & Forfeitures Total:	2,500.00	2,500.00	0.00	0.00	-2,500.00	100.009
		2,500.00	2,500.00			,	
	5 - Interest Revenue	F 00	5.00	0.19	2.31	-2.69	53.80 9
068-0600-4850	Interest Revenue	5.00 5.00	5.00	0.19	2.31	-2.69	53.80
	Category: R85 - Interest Revenue Total:						99.919
	Revenue Total:	2,505.00	2,505.00	0.19	2.31	-2,502.69	99.91
Expense							
) - Miscellaneous Expense	2,505.00	2,505.00	0.00	0.00	2,505.00	100.00
068-0600-5600	Miscellaneous Expense	2,505.00	2,505.00	0.00	0.00	2,505.00	
	Category: E60 - Miscellaneous Expense Total:					2,505.00	
	Expense Total:	2,505.00	2,505.00	0.00	0.00		
	Department: 0600 - Police Surplus (Deficit):	0.00	0.00	0.19	2.31	2.31	
	Fund: 068 - State Drug Control Surplus (Deficit):	0.00	0.00	0.19	2.31	2.31	0.009
Fund: 080 - Street Fu							
Department: 0140) - Stormwater						
Expense							
	1 - Personnel Expense	100 022 07	100 022 07	16 620 50	106 714 20	-16,690.41	-9.27
080-0140-5000	Salary Expense	180,023.97	180,023.97	16,629.50 0.00	196,714.38 393.77	241.23	
080-0140-5010	Overtime Expense	635.00	635.00 13,820.42	1,250.51	14,850.19	-1,029.77	
080-0140-5020	FICA Expense	13,820.42 180.00	180.00	0.00	97.62	82.38	
080-0140-5022	Unemployment Expense	500.00	500.00	0.00	452.55	47.45	
080-0140-5025	Worker's Comp Expense APERS Expense	27,676.95	27,676.95	2,547.70	30,118.75	-2,441.80	
080-0140-5030 080-0140-5040	Health Insurance Expense	26,180.40	26,180.40	2,997.98	27,215.23	-1,034.83	
080-0140-5050	Physical & Drug Screen Exp	300.00	300.00	0.00	0.00	300.00	
080-0140-5055	Uniform Expense	4,525.00	4,525.00	2,380.20	6,721.33	-2,196.33	
080-0140-5060	Travel & Training Expense	6,525.00	10,025.00	0.00	8,200.16	1,824.84	
000 0140 3000	Category: E01 - Personnel Expense Total:	260,366.74	263,866.74	25,805.89	284,763.98	-20,897.24	-7.92
Category: E10	0 - Building & Grounds Exp						
080-0140-5116	Communication Exp - Cellular	3,024.00	3,024.00	1,017.42	3,821.36	-797.36	-26.37
	Category: E10 - Building & Grounds Exp Total:	3,024.00	3,024.00	1,017.42	3,821.36	-797.36	-26.37
Category: E20	0 - Vehicle Expense						
080-0140-5200	Fuel Expense	7,200.00	7,200.00	304.21	6,384.65	815.35	11.32
080-0140-5210	Service & Repair - Vehicle	10,000.00	24,000.00	3,007.88	9,630.56	14,369.44	59.87
080-0140-5218	Tire Expense	3,000.00	3,000.00	0.00	2,019.61	980.39	32.68
080-0140-5225	Insurance Expense - Vehicle	1,000.00	1,000.00	0.00	956.74	43.26	4.33
	Category: E20 - Vehicle Expense Total:	21,200.00	35,200.00	3,312.09	18,991.56	16,208.44	46.05
Category: E30	0 - Supply Expense						
080-0140-5300	Supplies - Office	15,840.00	12,340.00	2,587.66	10,311.82	2,028.18	
080-0140-5322	Supplies - Operating	5,000.00	5,000.00	30.10	4,314.35	685.65	
080-0140-5380	Prisoner Care Expense	2,700.00	2,700.00	145.08	1,141.23	1,558.77	
	Category: E30 - Supply Expense Total:	23,540.00	20,040.00	2,762.84	15,767.40	4,272.60	21.32
Category: E4	0 - Operations Expense					1 000 00	02.22
080-0140-5515	Elections or Permit Fee Exp	1,200.00	1,200.00	0.00	200.00	1,000.00	
080-0140-5520	Public Education Expense Category: E40 - Operations Expense Total:	5,000.00 6,200.00	5,000.00 6,200.00	1,131.16 1,131.16	5,531.07 5,731.07	-531.07 468.9 3	
	POSS 8440 - 40 5040 12:180 62	0,200.00	0,200.00	2,202.20	5,. 52.07		
C-1 55				227222222			, 22.42
Category: E5		100 000 00	129 910 00	26.579.89	100.774.43	29.135.57	22.43
Category: E5 080-0140-5571 080-0140-5574	Prof Services - Engineering Prof Services - GIS	100,000.00 1,000.00	129,910.00 1,000.00	26,579.89 0.00	100,774.43	29,135.57 1,000.00	

		Ovisional	C1	n. t. d	e: 1	Variance	
		Original Total Budget	Current Total Budget	Period Activity	Fiscal Activity	Favorable (Unfavorable)	Percent Remaining
	Category: E55 - Professional Services Total:	101,250.00	131,160.00	26,579.89	100,774.43	30,385.57	23.17%
	Expense Total:	415,580.74	459,490.74	60,609.29	429,849.80	29,640.94	6.45%
	Department: 0140 - Stormwater Total:	415,580.74	459,490.74	60,609.29	429,849.80	29,640.94	6.45%
Department: 0800) - Street						
Revenue	A Towns Cales						
080-0800-4152	7 - Taxes - Sales 1/2 Cent SalesTaxExpires7/2023	456 000 00	456,000,00	40 570 27	EOE 769.04	120 769 04	120 65 0/
000-0000-4132	Category: R10 - Taxes - Sales Total:	456,000.00 456,000.00	456,000.00 456,000.00	49,570.27 49,570.27	595,768.04 595,768.04	139,768.04 139,768.04	130.65 % 30.65%
Cotonomii B15		450,000.00	430,000.00	49,370.27	393,708.04	139,700.04	30.03%
080-0800-4150	5 - Taxes - Property State Turnback	934 000 00	074 000 00	105 119 41	1 100 205 02	214 205 02	121.00.0/
080-0800-4151	Saline County Treasurer	924,000.00 444,000.00	974,000.00 494,000.00	105,118.41 36,899.20	1,188,205.93 550,265.90	214,205.93 56,265.90	121.99 % 111.39 %
	Category: R15 - Taxes - Property Total:	1,368,000.00	1,468,000.00	142,017.61	1,738,471.83	270,471.83	18.42%
Category: P60	- Miscellaneous Revenue	_,	_,,	,	_,,,,,,,,,,,,,,,,,,,,,,,,,,,,,,,,,,,,,,	270,772.00	20.12/0
080-0800-4600	Miscellaneous Revenue	1,000.00	9,867.05	1,512.24	26,215.75	16,348.70	265.69 %
	Category: R60 - Miscellaneous Revenue Total:	1,000.00	9,867.05	1,512.24	26,215.75	16,348.70	165.69%
Category: P63	? - Intergovernmental Tsfrs	,	,,,,,,,,	_,		20,010170	203.0370
080-0800-4627	Xfer Designated Tax	1,781,501.00	1,781,501.00	148,458.00	1,781,496.00	-5.00	0.00 %
	Category: R62 - Intergovernmental Tsfrs Total:	1,781,501.00	1,781,501.00	148,458.00	1,781,496.00	-5.00	0.00%
Catagony P64	- Reimbursement	_,,,,,	_,,.	210,100.00	2,702,730.00	3.00	0.0070
080-0800-4640	Reimbursement Revenue	725,000.00	725,000.00	0.00	223,456.34	-501,543.66	69.18 %
000 000 1010	Category: R64 - Reimbursement Total:	725,000.00	725,000.00	0.00	223,456.34	-501,543.66	69.18%
Category: P85	- Interest Revenue		,,		,	302,013.00	0312070
080-0800-4850	Interest Revenue	775.00	775.00	0.00	0.00	-775.00	100.00 %
000 0000 1000	Category: R85 - Interest Revenue Total:	775.00	775.00	0.00	0.00	-775.00	100.00%
	Revenue Total:	4,332,276.00	4,441,143.05				
-	Revende Total.	4,332,276.00	4,441,143.03	341,558.12	4,365,407.96	-75,735.09	1.71%
Expense	- Personnel Expense						
080-0800-5000	Salary Expense	649,751.90	649,751.90	44,684.52	506,291.39	143,460.51	22.09.9/
080-0800-5005	SWB Reimbursement	169,571.00	169,571.00	14,130.91	169,571.00	0.00	22.08 % 0.00 %
080-0800-5010	Overtime Expense	7,200.00	7,200.00	113.59	5,602.00	1,598.00	22.19 %
080-0800-5020	FICA Expense	50,043.24	50,043.24	3,382.72	38,586.15	11,457.09	22.89 %
080-0800-5022	Unemployment Expense	1,140.00	1,140.00	9.81	457.25	682.75	59.89 %
080-0800-5025	Worker's Comp Expense	18,000.00	18,000.00	0.00	16,843.00	1,157.00	6.43 %
080-0800-5030	APERS Expense	100,217.30	100,217.30	6,863.34	78,300.79	21,916.51	21.87 %
080-0800-5040	Health Insurance Expense	123,057.24	123,057.24	9,153.10	85,792.11	37,265.13	30.28 %
080-0800-5050	Physical & Drug Screen Exp	1,800.00	1,800.00	68.99	416.34	1,383.66	76.87 %
080-0800-5055 080-0800-5060	Uniform Expense Travel & Training Expense	13,003.13	14,287.08	1,130.47	15,742.47	-1,455.39	-10.19 %
080-0800-3000	Category: E01 - Personnel Expense Total:	10,000.00 1,143,783.81	15,000.00 1,150,067.76	1,211.51 80,748.96	14,072.51 931,675.01	927.49 218,392.75	6.18 % 18.99%
Catagony F10	STATEMENT OF THE STATEMENT OF S	1,140,703.01	1,130,007.70	00,740.50	331,073.01	210,332.73	10.5570
080-0800-5102	- Building & Grounds Exp Repairs & Maint - Building	35,000,00	35,000,00	10,997.49	22 402 84	2 507 46	7.46.0/
080-0800-5110	Utilities - Electric	35,000.00 20,000.00	35,000.00 20,000.00	2,361.44	32,492.84 29,687.09	2,507.16 -9,687.09	7.16 % -48.44 %
080-0800-5111	Utilities - Gas	2,499.96	2,499.96	253.38	2,051.62	448.34	17.93 %
080-0800-5112	Utilities - Water	5,000.00	5,000.00	41.84	500.44	4,499.56	89.99 %
080-0800-5115	Com Exp - Tel Landline.Interne	14,640.00	14,640.00	1,231.02	14,123.46	516.54	3.53 %
080-0800-5116	Communication Exp - Cellular	4,500.00	4,500.00	427.14	5,353.34	-853.34	-18.96 %
080-0800-5120	Insurance - Property	1,965.00	1,965.00	0.00	2,769.06	-804.06	-40.92 %
080-0800-5130	Sanitation	3,500.00	3,500.00	0.00	3,448.03	51.97	1.48 %
080-0800-5140	Supplies - B&G	3,600.00	3,600.00	260.04	1,338.21	2,261.79	62.83 %
080-0800-5142	Janitorial Supplies and Main	2,000.00	2,000.00	191.87	1,964.25	35.75	1.79 %
080-0800-5145	Tools	12,000.00	12,000.00	48.28	12,677.99	-677.99	-5.65 %
	Category: E10 - Building & Grounds Exp Total:	104,704.96	104,704.96	15,812.50	106,406.33	-1,701.37	-1.62%
The state of the s	- Vehicle Expense					WHITE AND CONTROL OF THE PARTY	65
080-0800-5200	Fuel Expense	70,000.00	70,000.00	4,708.84	70,834.52	-834.52	-1.19 %

		Original Total Budget	Current Total Budget	Period Activity	Fiscal Activity	Variance Favorable (Unfavorable)	Percent Remaining
080-0800-5210	Service & Repair - Vehicle	72,000.00	101,587.27	14,915.53	85,982.78	15,604.49	15.36 %
080-0800-5218	Tire Expense	15,000.00	15,000.00	0.00	15,088.32	-88.32	-0.59 %
080-0800-5225	Insurance Expense - Vehicle	20,000.00	20,055.07	0.00	17,263.48	2,791.59	13.92 %
080-0800-5230	Radios	1,500.00	1,500.00	0.00	0.00	1,500.00	100.00 %
080-0800-5240	Equipment Rental	60,000.00	200.00	0.00	0.00	200.00	100.00 %
000 0000 3240	Category: E20 - Vehicle Expense Total:	238,500.00	208,342.34	19,624.37	189,169.10	19,173.24	9.20%
Category: E30	- Supply Expense						
080-0800-5300	Supplies - Office	6,000.00	6,000.00	1,489.44	4,068.38	1,931.62	32.19 %
080-0800-5316	Supplies - Signs	40,000.08	40,000.08	3,379.76	28,578.58	11,421.50	28.55 %
080-0800-5322	Supplies - Operating	242,448.00	242,448.00	37,878.17	230,936.17	11,511.83	4.75 %
080-0800-5323	Material and Maint	100,000.08	119,000.08	44,358.11	113,619.79	5,380.29	4.52 %
080-0800-5350	Postage Expense	504.00	504.00	79.23	548.52	-44.52	-8.83 %
	Category: E30 - Supply Expense Total:	388,952.16	407,952.16	87,184.71	377,751.44	30,200.72	7.40%
Category: E40	- Operations Expense						
080-0800-5480	Dues & Subscriptions	3,100.00	3,100.00	0.00	4,356.41	-1,256.41	-40.53 %
080-0800-5530	Safety Program	3,000.00	3,000.00	0.00	3,055.41	-55.41	-1.85 %
080-0800-5535	Sales Tax Expense	500.00	4,000.00	0.00	4,550.58	-550.58	-13.76 %
080-0800-5545	Street Paving Expense	350,004.00	130,000.00	0.00	0.00	130,000.00	100.00 %
080-0800-5546	Street Lights Installed	144,000.00	227,693.38	4,617.92	171,306.41	56,386.97	24.76 %
080-0800-5547	Traffic Signal Maintenance	16,008.00	16,008.00	3,607.85	4,278.69	11,729.31	73.27 %
**************************************	Category: E40 - Operations Expense Total:	516,612.00	383,801.38	8,225.77	187,547.50	196,253.88	51.13%
Category: E55	- Professional Services						
080-0800-5550	Prof Services - Acctg & Audit	13,750.00	13,750.00	0.00	13,750.00	0.00	0.00 %
080-0800-5553	Prof Services - Advertising	3,500.04	3,500.04	834.20	2,906.92	593.12	16.95 %
080-0800-5562	Prof Services - Bridge Inspection	750.00	750.00	0.00	0.00	750.00	100.00 %
080-0800-5571	Prof Services - Engineering	120,000.00	144,380.00	47.30	109,437.30	34,942.70	24.20 %
080-0800-5574	Prof Services - GIS	2,000.00	2,000.00	0.00	3,119.58	-1,119.58	-55.98 %
080-0800-5586	Prof Services - Other	190,000.00	188,476.98	27,515.37	176,320.88	12,156.10	6.45 %
080-0800-5589	Prof Services - Printing	500.00	500.00	0.00	125.78	374.22	74.84 %
	Category: E55 - Professional Services Total:	330,500.04	353,357.02	28,396.87	305,660.46	47,696.56	13.50%
Category: E60	- Miscellaneous Expense						
080-0800-5604	Hardware - New & Renewals	5,500.00	5,500.00	0.00	8,929.23	-3,429.23	
080-0800-5608	Software - New & Renewals	15,465.00	15,465.00	-11,380.93	44,431.18	-28,966.18	
080-0800-5614	Copiers & Maintenance	1,320.00	1,320.00	140.52	140.52	1,179.48	
	Category: E60 - Miscellaneous Expense Total:	22,285.00	22,285.00	-11,240.41	53,500.93	-31,215.93	-140.08%
Category: E80	- Fixed Assets						
080-0800-5810	Fixed Assets - Equipment	454,500.00	823,224.36	-158,427.85	210,835.81	612,388.55	
080-0800-5816	Capital Assets - Infrastructure	452,500.00	744,887.37	177,093.36	405,644.54	339,242.83	
080-0800-5828	Projects	916,000.00	1,330,681.42	295,707.49	877,105.59	453,575.83	
080-0800-5898	Capital Asset Contra	0.00	0.00	191,924.36	191,924.36	-191,924.36	
	Category: E80 - Fixed Assets Total:	1,823,000.00	2,898,793.15	506,297.36	1,685,510.30	1,213,282.85	41.85%
	- Construction Projects	600 000 00	741 470 45	14 200 50	440 356 76	201 012 60	39.39 %
080-0800-5910	Projects - Overlays	600,000.00	741,170.45	14,206.50	449,256.76 449,256.76	291,913.69 291,913.6 9	
	Category: E90 - Construction Projects Total:	600,000.00	741,170.45	14,206.50			
	Expense Total:	5,168,337.97	6,270,474.22	749,256.63	4,286,477.83	1,983,996.39	
	Department: 0800 - Street Surplus (Deficit):	-836,061.97	-1,829,331.17	-407,698.51	78,930.13	1,908,261.30	
	Fund: 080 - Street Fund Surplus (Deficit):	-1,251,642.71	-2,288,821.91	-468,307.80	-350,919.67	1,937,902.24	84.67%

budget neport					or riscan Lozz r	crioa Enang. 1	
		Original Total Budget	Current Total Budget	Period Activity	Fiscal Activity	Variance Favorable (Unfavorable)	Percent
Fund: 090 - Long Teri	m Governmental Capital Asset Fund						
Department: 0000	- Administration						
Expense							
Category: E80							
090-0000-5898	Capital Asset Contra	0.00	0.00	-215,016.14	-717,963.93	717,963.93	0.00 %
	Category: E80 - Fixed Assets Total:	0.00	0.00	-215,016.14	-717,963.93	717,963.93	0.00%
	Expense Total:	0.00	0.00	-215,016.14	-717,963.93	717,963.93	0.00%
	Department: 0000 - Administration Total:	0.00	0.00	-215,016.14	-717,963.93	717,963.93	0.00%
Department: 0800	- Street						
Expense							
Category: E80							
090-0800-5824	Depreciation Expense Category: E80 - Fixed Assets Total:	0.00	0.00	0.00	1,269.01	-1,269.01	0.00 %
			0.00	0.00	1,269.01	-1,269.01	0.00%
	Expense Total:	0.00	0.00	0.00	1,269.01	-1,269.01	0.00%
	Department: 0800 - Street Total:	0.00	0.00	0.00	1,269.01	-1,269.01	0.00%
Fund: 090 - Lon	g Term Governmental Capital Asset Fund Total:	0.00	0.00	-215,016.14	-716,694.92	716,694.92	0.00%
Fund: 110 - Special R Department: 0000 Expense	7 (200) 4 (200) 1 (
Barrer I commence	- Intergovernmental Tsfr						
110-0000-5626	Xfer to Other	0.00	375,000.00	0.00	1,700,000.00	-1,325,000.00	-353.33 %
	Category: E62 - Intergovernmental Tsfr Total:	0.00	375,000.00	0.00	1,700,000.00	-1,325,000.00	-353.33%
	Expense Total:	0.00	375,000.00	0.00	1,700,000.00	-1,325,000.00	-353.33%
	Department: 0000 - Administration Total:	0.00	375,000.00	0.00	1,700,000.00	-1,325,000.00	-353.33%
Department: 0100	- Administration		**************************************			•	
Revenue	Administration						
Category: R62	- Intergovernmental Tsfrs						
110-0100-4623	Xfer from Other Fund	375,000.00	1,001,000.00	2,158.73	1,700,504.46	699,504.46	169.88 %
	Category: R62 - Intergovernmental Tsfrs Total:	375,000.00	1,001,000.00	2,158.73	1,700,504.46	699,504.46	69.88%
Category: R85	- Interest Revenue						
110-0100-4855	Gain on Investment	0.00	0.00	4,627.45	14,011.75	14,011.75	0.00 %
	Category: R85 - Interest Revenue Total:	0.00	0.00	4,627.45	14,011.75	14,011.75	0.00%
	Revenue Total:	375,000.00	1,001,000.00	6,786.18	1,714,516.21	713,516.21	71.28%
	Department: 0100 - Administration Total:	375,000.00	1,001,000.00	6,786.18	1,714,516.21	713,516.21	71.28%
Fund: 110	- Special Redemp - 2016 Bond Surplus (Deficit):	375,000.00	626,000.00	6,786.18	14,516.21	-611,483.79	97.68%
		373,000.00	020,000.00	0,780.18	14,510.21	-011,483.73	37.0070
Fund: 113 - Debt Serv Department: 0100 Revenue							
and the second property of the second	- Interest Revenue	2729				grad derive	
113-0100-4850	Interest Revenue	0.00	6,000.00	2,158.73	8,980.69	2,980.69	149.68 %
	Category: R85 - Interest Revenue Total:	0.00	6,000.00	2,158.73	8,980.69	2,980.69	49.68%
	Revenue Total:	0.00	6,000.00	2,158.73	8,980.69	2,980.69	49.68%
Expense							
	- Intergovernmental Tsfr	2.22	C 000 00	2 452 72	0.000.00	2 622 5	40.000
113-0100-5626	Xfer to other fund	0.00	6,000.00	2,158.73	8,980.69	-2,980.69	-49.68 %
	Category: E62 - Intergovernmental Tsfr Total:	0.00	6,000.00	2,158.73	8,980.69	-2,980.69	-49.68%
	Expense Total:	0.00	6,000.00	2,158.73	8,980.69	-2,980.69	-49.68%
Depa	artment: 0100 - Administration Surplus (Deficit):	0.00	0.00	0.00	0.00	0.00	0.00%
Fund: 11	13 - Debt Service Reserve Fund Surplus (Deficit):	0.00	0.00	0.00	0.00	0.00	0.00%

Variance

					F1 1	Variance	
		Original Total Budget	Current Total Budget	Period Activity	Fiscal Activity	Favorable (Unfavorable)	Percent
		iotal buuget	iotai buuget	Activity	Activity	(Omavorable)	Kemaning
Fund: 114 - 2016 Bone							
Department: 0000 - Revenue	Administration						
A Company of the Comp	Intergovernmental Tsfrs						
114-0000-4623	Xfer from Other Fund	0.00	750,000.00	0.00	1,700,000.00	950,000.00	226.67 %
***************************************	Category: R62 - Intergovernmental Tsfrs Total:	0.00	750,000.00	0.00	1,700,000.00	950,000.00	126.67%
	Revenue Total:	0.00	750,000.00	0.00	1,700,000.00	950,000.00	126.67%
			,				
Expense Category: E72 -	Rond Expense						
114-0000-5722	Bond Principle Pmt	700,000.00	1,346,000.00	1,354,115.62	2,700,000.00	-1,354,000.00	-100.59 %
114-0000-5724	Bond Fees	950.00	950.00	2,150.00	3,100.00	-2,150.00	-226.32 %
	Category: E72 - Bond Expense Total:	700,950.00	1,346,950.00	1,356,265.62	2,703,100.00	-1,356,150.00	-100.68%
Category: E85 -	Interest Expense		53				
114-0000-5850	Interest Expense	778,975.00	778,975.00	677,575.01	677,575.01	101,399.99	13.02 %
	Category: E85 - Interest Expense Total:	778,975.00	778,975.00	677,575.01	677,575.01	101,399.99	13.02%
	Expense Total:	1,479,925.00	2,125,925.00	2,033,840.63	3,380,675.01	-1,254,750.01	-59.02%
Dona		-1,479,925.00	-1,375,925.00	-2,033,840.63	-1,680,675.01	-304,750.01	-22.15%
	rtment: 0000 - Administration Surplus (Deficit):	-1,479,925.00	-1,373,923.00	-2,033,640.63	-1,080,073.01	-304,730.01	-22.13/0
Department: 0100	- Administration						
Revenue	Total Calve						
Category: R10 114-0100-4610	Loan Proceeds	2.969.168.00	2,969,168.00	245,638.93	3,096,603.87	127,435.87	104.29 %
114-0100-4010	Category: R10 - Taxes - Sales Total:	2,969,168.00	2,969,168.00	245,638.93	3,096,603.87	127,435.87	4.29%
						127,435.87	4.29%
	Revenue Total:	2,969,168.00	2,969,168.00	245,638.93	3,096,603.87		
	Department: 0100 - Administration Total:	2,969,168.00	2,969,168.00	245,638.93	3,096,603.87	127,435.87	4.29%
Department: 0400	- Parks						
Revenue							
	- Interest Revenue					0.473.60	2 22 2/
114-0400-4850	Interest Revenue	0.00	0.00	2,494.36	9,473.69	9,473.69	0.00 %
	Category: R85 - Interest Revenue Total:	0.00	0.00	2,494.36	9,473.69	9,473.69	0.00%
	Revenue Total:	0.00	0.00	2,494.36	9,473.69	9,473.69	0.00%
Expense							
Category: E62	- Intergovernmental Tsfr						
0,							2.22.17
114-0400-5626	Xfer to other fund	375,000.00	1,691,600.00	0.00	1,691,523.77	76.23	0.00 %
0,	Xfer to other fund Category: E62 - Intergovernmental Tsfr Total:	375,000.00 375,000.00	1,691,600.00 1,691,600.00	0.00	1,691,523.77 1,691,523.77	76.23 76.23	0.00 % 0.00 %
0,							
	Category: E62 - Intergovernmental Tsfr Total:	375,000.00	1,691,600.00	0.00	1,691,523.77	76.23	0.00%
0,	Category: E62 - Intergovernmental Tsfr Total: Expense Total: Department: 0400 - Parks Surplus (Deficit):	375,000.00 375,000.00 -375,000.00	1,691,600.00 1,691,600.00	0.00 0.00	1,691,523.77 1,691,523.77	76.23 76.23	0.00% 0.00% 0.56%
114-0400-5626	Category: E62 - Intergovernmental Tsfr Total: Expense Total: Department: 0400 - Parks Surplus (Deficit): Fund: 114 - 2016 Bond Fund Surplus (Deficit):	375,000.00 375,000.00	1,691,600.00 1,691,600.00 -1,691,600.00	0.00 0.00 2,494.36	1,691,523.77 1,691,523.77 -1,682,050.08	76.23 76.23 9,549.92	0.00% 0.00% 0.56%
114-0400-5626 Fund: 167 - 2022 Am	Category: E62 - Intergovernmental Tsfr Total: Expense Total: Department: 0400 - Parks Surplus (Deficit): Fund: 114 - 2016 Bond Fund Surplus (Deficit): end 78	375,000.00 375,000.00 -375,000.00	1,691,600.00 1,691,600.00 -1,691,600.00	0.00 0.00 2,494.36	1,691,523.77 1,691,523.77 -1,682,050.08	76.23 76.23 9,549.92	0.00% 0.00% 0.56%
114-0400-5626	Category: E62 - Intergovernmental Tsfr Total: Expense Total: Department: 0400 - Parks Surplus (Deficit): Fund: 114 - 2016 Bond Fund Surplus (Deficit): end 78	375,000.00 375,000.00 -375,000.00	1,691,600.00 1,691,600.00 -1,691,600.00	0.00 0.00 2,494.36	1,691,523.77 1,691,523.77 -1,682,050.08	76.23 76.23 9,549.92	0.00% 0.00% 0.56%
114-0400-5626 Fund: 167 - 2022 Am Department: 0100	Category: E62 - Intergovernmental Tsfr Total: Expense Total: Department: 0400 - Parks Surplus (Deficit): Fund: 114 - 2016 Bond Fund Surplus (Deficit): end 78 - Administration	375,000.00 375,000.00 -375,000.00	1,691,600.00 1,691,600.00 -1,691,600.00	0.00 0.00 2,494.36	1,691,523.77 1,691,523.77 -1,682,050.08	76.23 76.23 9,549.92	0.00% 0.00% 0.56%
114-0400-5626 Fund: 167 - 2022 Am Department: 0100 Revenue	Category: E62 - Intergovernmental Tsfr Total: Expense Total: Department: 0400 - Parks Surplus (Deficit): Fund: 114 - 2016 Bond Fund Surplus (Deficit): end 78 - Administration	375,000.00 375,000.00 -375,000.00	1,691,600.00 1,691,600.00 -1,691,600.00	0.00 0.00 2,494.36	1,691,523.77 1,691,523.77 -1,682,050.08	76.23 76.23 9,549.92	0.00% 0.00% 0.56%
114-0400-5626 Fund: 167 - 2022 Am Department: 0100 Revenue Category: R10	Category: E62 - Intergovernmental Tsfr Total: Expense Total: Department: 0400 - Parks Surplus (Deficit): Fund: 114 - 2016 Bond Fund Surplus (Deficit): end 78 - Administration - Taxes - Sales	375,000.00 375,000.00 -375,000.00 1,114,243.00	1,691,600.00 1,691,600.00 -1,691,600.00 -98,357.00	0.00 0.00 2,494.36 -1,785,707.34	1,691,523.77 1,691,523.77 -1,682,050.08 -266,121.22	76.23 76.23 9,549.92 -167,764.22	0.00% 0.00% 0.56% -170.57%
114-0400-5626 Fund: 167 - 2022 Am Department: 0100 Revenue Category: R10	Category: E62 - Intergovernmental Tsfr Total: Expense Total: Department: 0400 - Parks Surplus (Deficit): Fund: 114 - 2016 Bond Fund Surplus (Deficit): end 78 - Administration - Taxes - Sales Loan Proceeds	375,000.00 375,000.00 -375,000.00 1,114,243.00	1,691,600.00 1,691,600.00 -1,691,600.00 -98,357.00	0.00 0.00 2,494.36 -1,785,707.34	1,691,523.77 1,691,523.77 -1,682,050.08 -266,121.22	76.23 76.23 9,549.92 -167,764.22	0.00% 0.00% 0.56% -170.57%
114-0400-5626 Fund: 167 - 2022 Am Department: 0100 Revenue Category: R10	Category: E62 - Intergovernmental Tsfr Total: Expense Total: Department: 0400 - Parks Surplus (Deficit): Fund: 114 - 2016 Bond Fund Surplus (Deficit): end 78 - Administration - Taxes - Sales Loan Proceeds Category: R10 - Taxes - Sales Total: Revenue Total:	375,000.00 375,000.00 -375,000.00 1,114,243.00 0.00 0.00	1,691,600.00 1,691,600.00 -1,691,600.00 -98,357.00 925,000.01 925,000.01	0.00 0.00 2,494.36 -1,785,707.34 -100,151.27 -100,151.27 -100,151.27	1,691,523.77 1,691,523.77 -1,682,050.08 -266,121.22 301,526.35 301,526.35 301,526.35	76.23 76.23 9,549.92 -167,764.22 -623,473.66 -623,473.66 -623,473.66	0.00% 0.00% 0.56% -170.57% 67.40 % 67.40%
114-0400-5626 Fund: 167 - 2022 Am Department: 0100 Revenue Category: R10	Category: E62 - Intergovernmental Tsfr Total: Expense Total: Department: 0400 - Parks Surplus (Deficit): Fund: 114 - 2016 Bond Fund Surplus (Deficit): end 78 - Administration - Taxes - Sales Loan Proceeds Category: R10 - Taxes - Sales Total: Revenue Total: Department: 0100 - Administration Total:	375,000.00 375,000.00 -375,000.00 1,114,243.00 0.00 0.00 0.00	1,691,600.00 1,691,600.00 -1,691,600.00 -98,357.00 925,000.01 925,000.01 925,000.01	0.00 0.00 2,494.36 -1,785,707.34 -100,151.27 -100,151.27 -100,151.27	1,691,523.77 1,691,523.77 -1,682,050.08 -266,121.22 301,526.35 301,526.35 301,526.35 301,526.35	76.23 76.23 9,549.92 -167,764.22 -623,473.66 -623,473.66 -623,473.66 -623,473.66	0.00% 0.00% 0.56% -170.57% 67.40 % 67.40% 67.40%
Fund: 167 - 2022 Am Department: 0100 Revenue Category: R10 167-0100-4610	Category: E62 - Intergovernmental Tsfr Total: Expense Total: Department: 0400 - Parks Surplus (Deficit): Fund: 114 - 2016 Bond Fund Surplus (Deficit): end 78 - Administration - Taxes - Sales Loan Proceeds Category: R10 - Taxes - Sales Total: Revenue Total: Department: 0100 - Administration Total: Fund: 167 - 2022 Amend 78 Total:	375,000.00 375,000.00 -375,000.00 1,114,243.00 0.00 0.00	1,691,600.00 1,691,600.00 -1,691,600.00 -98,357.00 925,000.01 925,000.01	0.00 0.00 2,494.36 -1,785,707.34 -100,151.27 -100,151.27 -100,151.27	1,691,523.77 1,691,523.77 -1,682,050.08 -266,121.22 301,526.35 301,526.35 301,526.35	76.23 76.23 9,549.92 -167,764.22 -623,473.66 -623,473.66 -623,473.66	0.00% 0.00% 0.56% -170.57% 67.40 % 67.40% 67.40%
114-0400-5626 Fund: 167 - 2022 Am Department: 0100 Revenue Category: R10 167-0100-4610	Category: E62 - Intergovernmental Tsfr Total: Expense Total: Department: 0400 - Parks Surplus (Deficit): Fund: 114 - 2016 Bond Fund Surplus (Deficit): end 78 - Administration - Taxes - Sales Loan Proceeds Category: R10 - Taxes - Sales Total: Revenue Total: Department: 0100 - Administration Total: Fund: 167 - 2022 Amend 78 Total:	375,000.00 375,000.00 -375,000.00 1,114,243.00 0.00 0.00 0.00	1,691,600.00 1,691,600.00 -1,691,600.00 -98,357.00 925,000.01 925,000.01 925,000.01	0.00 0.00 2,494.36 -1,785,707.34 -100,151.27 -100,151.27 -100,151.27	1,691,523.77 1,691,523.77 -1,682,050.08 -266,121.22 301,526.35 301,526.35 301,526.35 301,526.35	76.23 76.23 9,549.92 -167,764.22 -623,473.66 -623,473.66 -623,473.66 -623,473.66	0.00% 0.00% 0.56% -170.57% 67.40 % 67.40% 67.40%
Fund: 167 - 2022 Am Department: 0100 Revenue Category: R10 167-0100-4610 Fund: 185 - Street Bo Department: 0800	Category: E62 - Intergovernmental Tsfr Total: Expense Total: Department: 0400 - Parks Surplus (Deficit): Fund: 114 - 2016 Bond Fund Surplus (Deficit): end 78 - Administration - Taxes - Sales Loan Proceeds Category: R10 - Taxes - Sales Total: Revenue Total: Department: 0100 - Administration Total: Fund: 167 - 2022 Amend 78 Total:	375,000.00 375,000.00 -375,000.00 1,114,243.00 0.00 0.00 0.00	1,691,600.00 1,691,600.00 -1,691,600.00 -98,357.00 925,000.01 925,000.01 925,000.01	0.00 0.00 2,494.36 -1,785,707.34 -100,151.27 -100,151.27 -100,151.27	1,691,523.77 1,691,523.77 -1,682,050.08 -266,121.22 301,526.35 301,526.35 301,526.35 301,526.35	76.23 76.23 9,549.92 -167,764.22 -623,473.66 -623,473.66 -623,473.66 -623,473.66	0.00% 0.00% 0.56% -170.57% 67.40 % 67.40% 67.40%
Fund: 167 - 2022 Am Department: 0100 Revenue Category: R10 167-0100-4610 Fund: 185 - Street Bo Department: 0800 Revenue	Category: E62 - Intergovernmental Tsfr Total: Expense Total: Department: 0400 - Parks Surplus (Deficit): Fund: 114 - 2016 Bond Fund Surplus (Deficit): end 78 - Administration - Taxes - Sales Loan Proceeds Category: R10 - Taxes - Sales Total: Revenue Total: Department: 0100 - Administration Total: Fund: 167 - 2022 Amend 78 Total: and 2016 DS - Street	375,000.00 375,000.00 -375,000.00 1,114,243.00 0.00 0.00 0.00	1,691,600.00 1,691,600.00 -1,691,600.00 -98,357.00 925,000.01 925,000.01 925,000.01	0.00 0.00 2,494.36 -1,785,707.34 -100,151.27 -100,151.27 -100,151.27	1,691,523.77 1,691,523.77 -1,682,050.08 -266,121.22 301,526.35 301,526.35 301,526.35 301,526.35	76.23 76.23 9,549.92 -167,764.22 -623,473.66 -623,473.66 -623,473.66 -623,473.66	0.00% 0.00% 0.56% -170.57% 67.40 % 67.40% 67.40%
Fund: 167 - 2022 Am Department: 0100 Revenue Category: R10 167-0100-4610 Fund: 185 - Street Bo Department: 0800 Revenue	Category: E62 - Intergovernmental Tsfr Total: Expense Total: Department: 0400 - Parks Surplus (Deficit): Fund: 114 - 2016 Bond Fund Surplus (Deficit): end 78 - Administration - Taxes - Sales Loan Proceeds Category: R10 - Taxes - Sales Total: Revenue Total: Department: 0100 - Administration Total: Fund: 167 - 2022 Amend 78 Total:	375,000.00 375,000.00 -375,000.00 1,114,243.00 0.00 0.00 0.00	1,691,600.00 1,691,600.00 -1,691,600.00 -98,357.00 925,000.01 925,000.01 925,000.01	0.00 0.00 2,494.36 -1,785,707.34 -100,151.27 -100,151.27 -100,151.27	1,691,523.77 1,691,523.77 -1,682,050.08 -266,121.22 301,526.35 301,526.35 301,526.35 301,526.35	76.23 76.23 9,549.92 -167,764.22 -623,473.66 -623,473.66 -623,473.66 -623,473.66	0.00% 0.00% 0.56% -170.57% 67.40 % 67.40% 67.40%

						Variance	
		Original	Current	Period	Fiscal	Favorable	Percent
		Total Budget	Total Budget	Activity	Activity	(Unfavorable)	
Category: R8	5 - Interest Revenue						
185-0800-4850	Interest Revenue	0.00	0.00	535.27	1,791.85	1,791.85	0.00 %
***************************************	Category: R85 - Interest Revenue Total:	0.00	0.00	535.27	1,791.85	1,791.85	0.00%
	Revenue Total:	649,000.20	649,000.20	57,780.68	650,445.82	1,445.62	0.22%
	Revenue Total.	649,000.20	649,000.20	37,780.08	630,443.62	1,445.62	0.22%
Expense	Don't Survey						
185-0800-5722	2 - Bond Expense Bond Principal Pmt	360,000.00	360,000,00	279 402 76	360,000,00	0.00	0.00.0/
185-0800-5724	Bond Fees	1,008.00	360,000.00 1,008.00	-278,493.76 83.33	360,000.00 999.96	0.00 8.04	0.00 % 0.80 %
185-0800-5750	Interest Expense	278,493.76	278,493.76	278,493.76	278,493.76	0.00	0.00 %
	Category: E72 - Bond Expense Total:	639,501.76	639,501.76	83.33	639,493.72	8.04	0.00%
	Expense Total:	639,501.76	639,501.76	83.33	639,493.72	8.04	0.00%
	Department: 0800 - Street Surplus (Deficit):	9,498.44	9,498.44	57,697.35	10,952.10	1,453.66	-15.30%
F	und: 185 - Street Bond 2016 DS Surplus (Deficit):	9,498.44	9,498.44	57,697.35	10,952.10	1,453.66	-15.30%
Fund: 186 - Street B	ond 2016 DSR						
Department: 080	0 - Street						
Revenue							
	5 - Interest Revenue	0.00	0.00	062.75	2.464.40	2 464 40	0.0004
186-0800-4850	Interest Revenue	0.00	0.00	863.75 863.75	3,464.18	3,464.18	0.00 %
	Category: R85 - Interest Revenue Total:				3,464.18	3,464.18	0.00%
	Revenue Total:	0.00	0.00	863.75	3,464.18	3,464.18	0.00%
Expense							
	2 - Intergovernmental Tsfr						
186-0800-5626	Xfer to Other	0.00	10.00	3,458.44	3,464.18		4,541.80 %
	Category: E62 - Intergovernmental Tsfr Total:	0.00	10.00	3,458.44	3,464.18	-3,454.18	34,541.80%
	Expense Total:	0.00	10.00	3,458.44	3,464.18	-3,454.18	34,541.80%
	Department: 0800 - Street Surplus (Deficit):	0.00	-10.00	-2,594.69	0.00	10.00	100.00%
Fu	nd: 186 - Street Bond 2016 DSR Surplus (Deficit):	0.00	-10.00	-2,594.69	0.00	10.00	100.00%
Fund: 187 - 2016 St	reet Construction Fund						
Department: 080	0 - Street						
Revenue							
	5 - Interest Revenue						
187-0800-4850	Interest Revenue	0.00	0.00	11,645.23	62,454.18	62,454.18	0.00 %
	Category: R85 - Interest Revenue Total:	0.00	0.00	11,645.23	62,454.18	62,454.18	0.00%
	Revenue Total:	0.00	0.00	11,645.23	62,454.18	62,454.18	0.00%
Expense							
Category: E90	0 - Construction Projects						
187-0800-5900	Construction Projects	2,000,000.00	2,000,000.00	403,825.65	3,131,481.83	-1,131,481.83	-56.57 %
	Category: E90 - Construction Projects Total:	2,000,000.00	2,000,000.00	403,825.65	3,131,481.83	-1,131,481.83	-56.57%
	Expense Total:	2,000,000.00	2,000,000.00	403,825.65	3,131,481.83	-1,131,481.83	-56.57%
	Department: 0800 - Street Surplus (Deficit):	-2,000,000.00	-2,000,000.00	-392,180.42	-3,069,027.65	-1,069,027.65	-53.45%
Fund: 187	- 2016 Street Construction Fund Surplus (Deficit):	-2,000,000.00	-2,000,000.00	-392,180.42	-3,069,027.65	-1,069,027.65	-53.45%
Fund: 500 - Water F	ind			25			
Department: 014							
Revenue							
Category: R5	0 - Sale of Services						
500-0140-4567	Stormwater Rev Fees	20,000.00	20,000.00	1,100.00	25,825.00	5,825.00	129.13 %
500-0140-4568	Stormwater Rev - Residental	244,000.00	244,000.00	20,283.00	241,964.26	-2,035.74	0.83 %
500-0140-4569	Stormwater Rev - Business	44,000.00	44,000.00	3,780.00	45,106.63	1,106.63	102.52 %
	Category: R50 - Sale of Services Total:	308,000.00	308,000.00	25,163.00	312,895.89	4,895.89	1.59%
	Revenue Total:	308,000.00	308,000.00	25,163.00	312,895.89	4,895.89	1.59%

		Original Total Budget	Current Total Budget	Period Activity	Fiscal Activity	Variance Favorable (Unfavorable)	Percent Remaining
Expense							
\$10,000 miles of \$10,000 miles of \$100.	E62 - Intergovernmental Tsfr						
500-0140-5622	Xfer to Fund 515	308,000.00	308,000.00	48,168.00	332,275.79	-24,275.79	-7.88 %
	Category: E62 - Intergovernmental Tsfr Total:	308,000.00	308,000.00	48,168.00	332,275.79	-24,275.79	-7.88%
	Expense Total:	308,000.00	308,000.00	48,168.00	332,275.79	-24,275.79	-7.88%
	Department: 0140 - Stormwater Surplus (Deficit):	0.00	0.00	-23,005.00	-19,379.90	-19,379.90	0.00%
Department: 0	900 - Water						
Revenue							
Category:	R50 - Sale of Services						
500-0900-4504	CAW Watershed	75,276.00	75,276.00	8,438.40	100,207.35	24,931.35	133.12 %
500-0900-4532	One Time Charge	38,500.00	38,500.00	4,098.00	45,691.09	7,191.09	118.68 %
500-0900-4536	Penalties	150,000.00	150,000.00	20,713.53	191,639.35	41,639.35	127.76 %
500-0900-4537	Insufficient Check Fee	2,000.00	2,000.00	75.00	1,575.00	-425.00	21.25 %
500-0900-4540	Sales - CAW System Devel	6,529.00	6,529.00	0.25	15,981.00	9,452.00	244.77 %
500-0900-4542	Sales - FSDWA	39,600.00	39,600.00	3,357.20	40,030.49	430.49 128,007.02	101.09 % 229.64 %
500-0900-4544	Water Misc Income	98,737.00 32,000.00	98,737.00 32,000.00	15,480.00 1,864.80	226,744.02 22,948.15	-9,051.85	28.29 %
500-0900-4548	Sales - Pump Maintenance	27,500.00	27,500.00	1,864.80	26,985.00	-5,031.83	1.87 %
500-0900-4550 500-0900-4554	Sales - Service Charges Sales - Water	4,323,000.00	4,323,000.00	274,404.75	3,527,911.09	-795,088.91	18.39 %
500-0900-4556	Sales - Water Connections	17,000.00	17,000.00	0.00	37,165.00	20,165.00	218.62 %
500-0900-4561	Sales Tax Revenue	0.00	0.00	27,382.13	346,265.41	346,265.41	0.00 %
500-0900-4566	Woodland Hills Watershed	4,356.00	4,356.00	471.60	5,604.30	1,248.30	128.66 %
***************************************	Category: R50 - Sale of Services Total:	4,814,498.00	4,814,498.00	358,160.66	4,588,747.25	-225,750.75	4.69%
Category:	R60 - Miscellaneous Revenue						
500-0900-4600	Miscellaneous Revenue	0.00	5,000.00	-37,298.12	2,005,602.60	2,000,602.60	0,112.05 %
500-0900-4631	NXfer to Water Impact	0.00	0.00	0.00	38,118.00	38,118.00	0.00 %
500-0900-4632	NXfer to Subdiv Impact Wtr	0.00	4,500.00	0.00	4,200.00	-300.00	6.67 %
	Category: R60 - Miscellaneous Revenue Total:	0.00	9,500.00	-37,298.12	2,047,920.60	2,038,420.60	21,457.06%
Category:	R62 - Intergovernmental Tsfrs						
500-0900-4623	Xtrf to Other	0.00	0.00	43,155.30	84,825.30	84,825.30	0.00 %
500-0900-4625	Xfer from Water	0.00	3,500,000.00	0.00	3,475,000.00	-25,000.00	0.71 %
	Category: R62 - Intergovernmental Tsfrs Total:	0.00	3,500,000.00	43,155.30	3,559,825.30	59,825.30	1.71%
	Revenue Total:	4,814,498.00	8,323,998.00	364,017.84	10,196,493.15	1,872,495.15	22.50%
Expense							
Category:	E01 - Personnel Expense						
500-0900-5000	Salary Expense	0.00	571,573.77	36,235.49	528,085.79	43,487.98	7.61 %
500-0900-5005	SWB Reimbursement	0.00	169,571.00	14,130.91	169,571.00	0.00	0.00 %
500-0900-5010	Overtime Expense	0.00	17,217.71	426.47	25,141.01	-7,923.30	-46.02 %
500-0900-5020	FICA Expense	0.00	44,996.66	2,768.26	41,699.61	3,297.05	7.33 %
500-0900-5022	Unemployment Expense	0.00	780.00	3.92	495.61	284.39	36.46 %
500-0900-5025	Worker's Comp Expense	0.00	15,000.00	0.00	15,743.03	-743.03	-4.95 %
500-0900-5030	APERS Expense	0.00	85,739.97	5,597.00	82,522.66	3,217.31	3.75 %
500-0900-5040	Health Insurance Expense	0.00	82,840.56	6,914.54	80,507.02	2,333.54	2.82 %
500-0900-5050	Physical & Drug Screen Exp	0.00	800.00	34.53	134.33 525.00	665.67	83.21 % -75.00 %
500-0900-5054	Bring Your Own Device - Phone	0.00	300.00 10,392.85	150.00 2,483.87	9,744.10	-225.00 648.75	6.24 %
500-0900-5055 500-0900-5060	Uniform Expense Travel & Training Expense	0.00	9,000.00	209.19	8,802.63	197.37	2.19 %
300-0300-3000	Category: E01 - Personnel Expense Total:	0.00	1,008,212.52	68,954.18	962,971.79	45,240.73	4.49%
		0.00	_,,,,,	55,555	7	,	
THE RESERVE OF THE PARTY OF THE	E10 - Building & Grounds Exp	0.00	12,324.12	3,451.90	7,233.18	5,090.94	41.31 %
500-0900-5102 500-0900-5104	Repairs & Maint - Building Repairs & Maint - Grounds	0.00	3,500.00	2,000.00	2,071.42	1,428.58	40.82 %
500-0900-5110	Utilities - Electric	0.00	60,000.00	395.89	37,433.69	22,566.31	37.61 %
500-0900-5111	Utilities - Gas	0.00	2,499.96	54.03	2,019.81	480.15	19.21 %
500-0900-5112	Utilities - Water	0.00	300.00	22.77	290.45	9.55	3.18 %
500-0900-5115	Com Exp - Tel Landline.Interne	0.00	8,460.00	722.89	8,523.26	-63.26	-0.75 %
500-0900-5116	Communication Exp - Cellular	0.00	15,000.00	881.17	10,921.00	4,079.00	27.19 %

	Variance Fiscal Favorable Percent ctivity (Unfavorable) Remaining
<u>500-0900-5120</u> Insurance - Property 0.00 12,893.00 0.00 16,7	38.56 -3,845.56 -29.83 %
<u>500-0900-5130</u> Sanitation 0.00 1,800.00 21.56 3,2	23.44 -1,423.44 -79.08 %
<u>500-0900-5142</u> Janitorial Supplies and Main 0.00 11,500.00 754.15 2,8	05.02 8,694.98 75.61 %
500-0900-5145 Tools 0.00 12,500.04 0.00 12,3	30.70 169.34 1.35 %
Category: E10 - Building & Grounds Exp Total: 0.00 140,777.12 8,304.36 103,5	90.53 37,186.59 26.42%
Category: E20 - Vehicle Expense	
500-0900-5200 Fuel Expense 0.00 54,000.00 4,345.62 61,6	21.41 -7,621.41 -14.11 %
500-0900-5210 Service & Repair - Vehicle 0.00 50,789.96 5,642.69 53,7	85.16 -2,995.20 -5.90 %
500-0900-5218 Tire Expense 0.00 12,000.00 3,965.50 9,5	17.38 2,482.62 20.69 %
<u>500-0900-5225</u> Insurance Expense - Vehicle 0.00 7,638.47 0.00 6,8	59.62 778.85 10.20 %
Category: E20 - Vehicle Expense Total: 0.00 124,428.43 13,953.81 131,7	83.57 -7,355.14 -5.91%
Category: E30 - Supply Expense	
<u>500-0900-5300</u> Supplies - Office 0.00 5,499.96 2,184.90 5,8	72.03 -372.07 -6.76 %
<u>500-0900-5322</u> Supplies - Operating 0.00 249,700.00 30,924.01 178,6	56.43 71,043.57 28.45 %
<u>500-0900-5350</u> Postage Expense 0.00 96,000.00 215.33 2,6	32.61 93,367.39 97.26 %
500-0900-5360 Cost of Water from CAW 0.00 1,468,524.00 97,455.76 1,282,6	62.12 185,861.88 12.66 %
Category: E30 - Supply Expense Total: 0.00 1,819,723.96 130,780.00 1,469,8	23.19 349,900.77 19.23%
Category: E40 - Operations Expense	
500-0900-5475 Credit Card Fees 66,000.00 106,380.00 10,140.05 128,0	68.22 -21,688.22 -20.39 %
<u>500-0900-5480</u> Dues & Subscriptions 0.00 33,492.00 4,787.08 34,3	05.16 -813.16 -2.43 %
500-0900-5515 Elections or Permit Fee Exp 0.00 45,000.00 0.00 41,3	18.40 3,681.60 8.18 %
<u>500-0900-5530</u> Safety Program 0.00 1,500.00 0.00 2,3	48.24 -848.24 -56.55 %
<u>500-0900-5535</u> Sales Tax Expense 0.00 315,000.00 35,768.00 319,7	43.98 -4,743.98 -1.51 %
Category: E40 - Operations Expense Total: 66,000.00 501,372.00 50,695.13 525,7	84.00 -24,412.00 -4.87%
Category: E55 - Professional Services	
<u>500-0900-5550</u> Prof Services - Acctg & Audit 0.00 7,400.00 0.00 7,4	00.00 0.00 0.00 %
<u>500-0900-5553</u> Prof Services - Advertising 0.00 2,000.00 86.87 4	22.71 1,577.29 78.86 %
<u>500-0900-5571</u> Prof Services - Engineering 0.00 16,644.00 15,000.00 15,0	00.00 1,644.00 9.88 %
	00.00 -1,400.00 0.00 %
The state of the s	13.78 8,948.30 9.10 %
	50.00 -350.00 0.00 %
Category: E55 - Professional Services Total: 0.00 124,406.08 36,563.10 113,9	86.49 10,419.59 8.38%
Category: E60 - Miscellaneous Expense	
500-0900-5600 Miscellaneous Expense 1,000.00 1,000.00 2,522.84 4,0	
	87.92 -3,087.92 -308.79 %
	87.92 -3,087.92 -308.79 % 06.19 -1,506.19 -21.52 %
500-0900-5608 Software - New & Renewals 0.00 38,110.00 -29,227.70 41,0	06.19 -1,506.19 -21.52 % 52.51 -2,942.51 -7.72 %
500-0900-5608 Software - New & Renewals 0.00 38,110.00 -29,227.70 41,0 500-0900-5614 Copiers & Maintenance 0.00 8,320.00 93.68 2	06.19 -1,506.19 -21.52 % 52.51 -2,942.51 -7.72 % 83.22 8,036.78 96.60 %
500-0900-5608 Software - New & Renewals 0.00 38,110.00 -29,227.70 41,0 500-0900-5614 Copiers & Maintenance 0.00 8,320.00 93.68 2	06.19 -1,506.19 -21.52 % 52.51 -2,942.51 -7.72 %
500-0900-5608 Software - New & Renewals 0.00 38,110.00 -29,227.70 41,0 500-0900-5614 Copiers & Maintenance 0.00 8,320.00 93.68 2 Category: E60 - Miscellaneous Expense Total: 1,000.00 54,430.00 -26,611.18 53,9 Category: E62 - Intergovernmental Tsfr	06.19 -1,506.19 -21.52 % 52.51 -2,942.51 -7.72 % 83.22 8,036.78 96.60 %
500-0900-5608 Software - New & Renewals 0.00 38,110.00 -29,227.70 41,0 500-0900-5614 Copiers & Maintenance 0.00 8,320.00 93.68 2 Category: E60 - Miscellaneous Expense Total: 1,000.00 54,430.00 -26,611.18 53,90 Category: E62 - Intergovernmental Tsfr 500-0900-5624 Xfer to Water 3,500,000.00 3,500,000.00 -266,664.00 2,941,60	06.19 -1,506.19 -21.52 % 52.51 -2,942.51 -7.72 % 83.22 8,036.78 96.60 % 29.84 500.16 0.92%
500-0900-5608 Software - New & Renewals 0.00 38,110.00 -29,227.70 41,0 500-0900-5614 Copiers & Maintenance 0.00 8,320.00 93.68 2 Category: E60 - Miscellaneous Expense Total: 1,000.00 54,430.00 -26,611.18 53,9 Category: E62 - Intergovernmental Tsfr 500-0900-5624 Xfer to Water 3,500,000.00 3,500,000.00 -266,664.00 2,941,6 500-0900-5626 Xfer to Other 0.00 97,000.00 45,198.44 201,1	06.19 -1,506.19 -21.52 % 52.51 -2,942.51 -7.72 % 83.22 8,036.78 96.60 % 29.84 500.16 0.92% 72.00 558,328.00 15.95 %
500-0900-5608 Software - New & Renewals 0.00 38,110.00 -29,227.70 41,0 500-0900-5614 Copiers & Maintenance 0.00 8,320.00 93.68 2 Category: E60 - Miscellaneous Expense Total: 1,000.00 54,430.00 -26,611.18 53,9 Category: E62 - Intergovernmental Tsfr 500-0900-5624 Xfer to Water 3,500,000.00 3,500,000.00 -266,664.00 2,941,6 500-0900-5626 Xfer to Other 0.00 97,000.00 45,198.44 201,1 500-0900-5629 Xfer to Water Impact 35,000.00 35,000.00 22,446.00 79,70	06.19 -1,506.19 -21.52 % 52.51 -2,942.51 -7.72 % 83.22 8,036.78 96.60 % 29.84 500.16 0.92% 72.00 558,328.00 15.95 % 46.47 -104,146.47 -107.37 % 88.00 -44,788.00 -127.97 %
500-0900-5608 Software - New & Renewals 0.00 38,110.00 -29,227.70 41,0 500-0900-5614 Copiers & Maintenance 0.00 8,320.00 93.68 2 Category: E60 - Miscellaneous Expense Total: 1,000.00 54,430.00 -26,611.18 53,9 Category: E62 - Intergovernmental Tsfr 500-0900-5624 Xfer to Water 3,500,000.00 3,500,000.00 -266,664.00 2,941,6 500-0900-5626 Xfer to Other 0.00 97,000.00 45,198.44 201,1	06.19 -1,506.19 -21.52 % 52.51 -2,942.51 -7.72 % 83.22 8,036.78 96.60 % 29.84 500.16 0.92% 72.00 558,328.00 15.95 % 46.47 -104,146.47 -107.37 % 88.00 -44,788.00 -127.97 %
500-0900-5608 Software - New & Renewals 0.00 38,110.00 -29,227.70 41,0 500-0900-5614 Copiers & Maintenance 0.00 8,320.00 93.68 2 Category: E60 - Miscellaneous Expense Total: 1,000.00 54,430.00 -26,611.18 53,9 Category: E62 - Intergovernmental Tsfr 500-0900-5624 Xfer to Water 3,500,000.00 3,500,000.00 -266,664.00 2,941,6 500-0900-5626 Xfer to Other 0.00 97,000.00 45,198.44 201,1 500-0900-5629 Xfer to Water Impact 35,000.00 35,000.00 22,446.00 79,7 Category: E62 - Intergovernmental Tsfr Total: 3,535,000.00 3,632,000.00 -199,019.56 3,222,60	06.19 -1,506.19 -21.52 % 52.51 -2,942.51 -7.72 % 83.22 8,036.78 96.60 % 29.84 500.16 0.92% 72.00 558,328.00 15.95 % 46.47 -104,146.47 -107.37 % 88.00 -44,788.00 -127.97 %
500-0900-5608 Software - New & Renewals 0.00 38,110.00 -29,227.70 41,0 500-0900-5614 Copiers & Maintenance 0.00 8,320.00 93.68 2 Category: E60 - Miscellaneous Expense Total: 1,000.00 54,430.00 -26,611.18 53,9 Category: E62 - Intergovernmental Tsfr 500-0900-5624 Xfer to Water 3,500,000.00 3,500,000.00 -266,664.00 2,941,6 500-0900-5626 Xfer to Other 0.00 97,000.00 45,198.44 201,1 500-0900-5629 Xfer to Water Impact 35,000.00 35,000.00 22,446.00 79,7 Category: E62 - Intergovernmental Tsfr Total: 3,535,000.00 3,632,000.00 -199,019.56 3,222,60 Category: E72 - Bond Expense 500-0900-5724 Bond Fees 0.00 48,999.96 3,558.52 44,50	06.19 -1,506.19 -21.52 % 52.51 -2,942.51 -7.72 % 83.22 8,036.78 96.60 % 29.84 500.16 0.92% 72.00 558,328.00 15.95 % 46.47 -104,146.47 -107.37 % 88.00 -44,788.00 -127.97 %
500-0900-5608 Software - New & Renewals 0.00 38,110.00 -29,227.70 41,0 500-0900-5614 Copiers & Maintenance 0.00 8,320.00 93.68 2 Category: E60 - Miscellaneous Expense Total: 1,000.00 54,430.00 -26,611.18 53,9 Category: E62 - Intergovernmental Tsfr 500-0900-5624 Xfer to Water 3,500,000.00 3,500,000.00 -266,664.00 2,941,6 500-0900-5626 Xfer to Other 0.00 97,000.00 45,198.44 201,1 500-0900-5629 Xfer to Water Impact 35,000.00 35,000.00 22,446.00 79,7 Category: E62 - Intergovernmental Tsfr Total: 3,535,000.00 3,632,000.00 -199,019.56 3,222,60 Category: E72 - Bond Expense 500-0900-5724 Bond Fees 0.00 48,999.96 3,558.52 44,50	06.19 -1,506.19 -21.52 % 52.51 -2,942.51 -7.72 % 83.22 8,036.78 96.60 % 29.84 500.16 0.92% 72.00 558,328.00 15.95 % 46.47 -104,146.47 -107.37 % 88.00 -44,788.00 -127.97 % 06.47 409,393.53 11.27%
500-0900-5608 Software - New & Renewals 0.00 38,110.00 -29,227.70 41,0 500-0900-5614 Copiers & Maintenance 0.00 8,320.00 93.68 2 Category: E60 - Miscellaneous Expense Total: 1,000.00 54,430.00 -26,611.18 53,9 Category: E62 - Intergovernmental Tsfr 500-0900-5624 Xfer to Water 3,500,000.00 3,500,000.00 -266,664.00 2,941,6 500-0900-5626 Xfer to Other 0.00 97,000.00 45,198.44 201,1 500-0900-5629 Xfer to Water Impact 35,000.00 35,000.00 22,446.00 79,7 Category: E62 - Intergovernmental Tsfr Total: 3,535,000.00 3,632,000.00 -199,019.56 3,222,60 Category: E72 - Bond Expense 500-0900-5724 Bond Fees 0.00 48,999.96 3,558.52 44,50	06.19 -1,506.19 -21.52 % 52.51 -2,942.51 -7.72 % 83.22 8,036.78 96.60 % 29.84 500.16 0.92% 72.00 558,328.00 15.95 % 46.47 -104,146.47 -107.37 % 88.00 -44,788.00 -127.97 % 06.47 409,393.53 11.27% 99.70 4,400.26 8.98 %
500-0900-5608 Software - New & Renewals 0.00 38,110.00 -29,227.70 41,0 500-0900-5614 Copiers & Maintenance 0.00 8,320.00 93.68 2 Category: E60 - Miscellaneous Expense Total: 1,000.00 54,430.00 -26,611.18 53,9 Category: E62 - Intergovernmental Tsfr 500-0900-5624 Xfer to Water 3,500,000.00 3,500,000.00 -266,664.00 2,941,6 500-0900-5626 Xfer to Other 0.00 97,000.00 45,198.44 201,1 500-0900-5629 Xfer to Water Impact 35,000.00 35,000.00 22,446.00 79,70 Category: E62 - Intergovernmental Tsfr Total: 3,535,000.00 3,632,000.00 -199,019.56 3,222,60 Category: E72 - Bond Expense 500-0900-5724 Bond Fees 0.00 48,999.96 3,558.52 44,50 Category: E72 - Bond Expense Total: 0.00 48,999.96 3,558.52 44,50	06.19 -1,506.19 -21.52 % 52.51 -2,942.51 -7.72 % 83.22 8,036.78 96.60 % 29.84 500.16 0.92% 72.00 558,328.00 15.95 % 46.47 -104,146.47 -107.37 % 88.00 -44,788.00 -127.97 % 06.47 409,393.53 11.27% 99.70 4,400.26 8.98 % 99.70 4,400.26 8.98%
500-0900-5608 Software - New & Renewals 0.00 38,110.00 -29,227.70 41,0 500-0900-5614 Copiers & Maintenance 0.00 8,320.00 93.68 2 Category: E60 - Miscellaneous Expense Total: 1,000.00 54,430.00 -26,611.18 53,9 Category: E62 - Intergovernmental Tsfr 500-0900-5624 Xfer to Water 3,500,000.00 3,500,000.00 -266,664.00 2,941,6 500-0900-5626 Xfer to Other 0.00 97,000.00 45,198.44 201,1 500-0900-5629 Xfer to Water Impact 35,000.00 35,000.00 22,446.00 79,7 Category: E62 - Intergovernmental Tsfr Total: 3,535,000.00 3,632,000.00 -199,019.56 3,222,60 Category: E72 - Bond Expense 500-0900-5724 Bond Fees 0.00 48,999.96 3,558.52 44,50 Category: E72 - Bond Expense Total: 0.00 48,999.96 3,558.52 44,50	06.19 -1,506.19 -21.52 % 52.51 -2,942.51 -7.72 % 83.22 8,036.78 96.60 % 29.84 500.16 0.92% 72.00 558,328.00 15.95 % 46.47 -104,146.47 -107.37 % 88.00 -44,788.00 -127.97 % 06.47 409,393.53 11.27% 99.70 4,400.26 8.98 % 99.70 4,400.26 8.98% 94.38 -136,485.63 -27.30 %
500-0900-5608 Software - New & Renewals 0.00 38,110.00 -29,227.70 41,0 500-0900-5614 Copiers & Maintenance 0.00 8,320.00 93.68 2 Category: E60 - Miscellaneous Expense Total: 1,000.00 54,430.00 -26,611.18 53,9 Category: E62 - Intergovernmental Tsfr 500-0900-5624 Xfer to Water 3,500,000.00 3,500,000.00 -266,664.00 2,941,6 500-0900-5626 Xfer to Other 0.00 97,000.00 45,198.44 201,1 500-0900-5629 Xfer to Water Impact 35,000.00 35,000.00 22,446.00 79,7 Category: E62 - Intergovernmental Tsfr Total: 3,535,000.00 3,632,000.00 -199,019.56 3,222,60 Category: E72 - Bond Expense 500-0900-5724 Bond Fees 0.00 48,999.96 3,558.52 44,50 Category: E72 - Bond Expense Total: 0.00 48,999.96 3,558.52 44,50 Category: E80 - Fixed Assets Capital Assets- Infrastructure 0.00 499,908.75 <td>06.19 -1,506.19 -21.52 % 52.51 -2,942.51 -7.72 % 83.22 8,036.78 96.60 % 29.84 500.16 0.92% 72.00 558,328.00 15.95 % 46.47 -104,146.47 -107.37 % 88.00 -44,788.00 -127.97 % 06.47 409,393.53 11.27% 99.70 4,400.26 8.98 % 99.70 4,400.26 8.98% 94.38 -136,485.63 -27.30 %</td>	06.19 -1,506.19 -21.52 % 52.51 -2,942.51 -7.72 % 83.22 8,036.78 96.60 % 29.84 500.16 0.92% 72.00 558,328.00 15.95 % 46.47 -104,146.47 -107.37 % 88.00 -44,788.00 -127.97 % 06.47 409,393.53 11.27% 99.70 4,400.26 8.98 % 99.70 4,400.26 8.98% 94.38 -136,485.63 -27.30 %

For Fiscal: 2022 Period Ending: 12/31/2022 Variance Fiscal **Favorable** Percent Period Original Current **Total Budget** Activity Activity (Unfavorable) Remaining **Total Budget** Category: E85 - Interest Expense 0.00 180,665.00 9,405.69 85,843.99 94,821.01 52.48 % 500-0900-5850 Interest Expense 94,821.01 0.00 180,665.00 9,405.69 85,843.99 52.48% Category: E85 - Interest Expense Total: 14.89% 7,462,290.95 1,305,802.87 8,768,093.82 377,725.32 **Expense Total:** 3,602,000.00 1,212,498.00 -444,095.82 -13,707.48 2,734,202.20 3,178,298.02 715.68% Department: 0900 - Water Surplus (Deficit): Department: 0950 - Wastewater Revenue Category: R50 - Sale of Services 500-0950-4552 Sales - Wastewater 5,563,787.00 5,563,787.00 424,716.78 4,290,282.87 -1.273.504.13 22.89 % 3,600.00 126.18 % 500-0950-4558 Sales - WW Connections 13.750.00 13,750.00 600.00 17,350.00 Category: R50 - Sale of Services Total: 5,577,537.00 425,316.78 4,307,632.87 -1,269,904.13 22.77% 5,577,537.00 Category: R60 - Miscellaneous Revenue -44.75 0.00 -100.00 100.00 % 100.00 100.00 Miscellaneous Revenue 500-0950-4600 2,000.00 58,850.00 8,850.00 117.70 % 50,000.00 Xfer Wastewater Impact 50.000.00 500-0950-4631 58,850.00 8,750.00 17.47% Category: R60 - Miscellaneous Revenue Total: 50,100.00 50,100.00 1.955.25 Revenue Total: 5,627,637.00 5,627,637.00 427,272.03 4,366,482.87 -1,261,154.13 22.41% Expense Category: E62 - Intergovernmental Tsfr 4,008,328.00 55,672.00 1 37 % 4,064,000.00 4,064,000.00 266,664.00 500-0950-5624 Xfer to Water 50,000.00 50,000.00 4,500.00 56,300.00 -6.300.00-12.60 % Xfer to Wastewater Impact 500-0950-5631 271,164.00 4,064,628.00 49,372.00 1.20% Category: E62 - Intergovernmental Tsfr Total: 4,114,000.00 4,114,000.00 271,164.00 4.064.628.00 49,372.00 1.20% 4,114,000.00 4,114,000.00 **Expense Total:** 1,513,637.00 1,513,637.00 156,108.03 301,854.87 -1,211,782.13 80.06% Department: 0950 - Wastewater Surplus (Deficit): 1,947,135.99 -182.05% 119,395.55 3,016,677.17 Fund: 500 - Water Fund Surplus (Deficit): 2.726.135.00 1,069,541.18 Fund: 510 - Wastewater Fund Department: 0900 - Water Expense Category: E60 - Miscellaneous Expense 0.00 0.00 0.00 0.00 % 38,110.00 0.00 510-0900-5608 Software - New & Renewals 38,110.00 0.00 0.00 0.00 0.00 0.00% Category: E60 - Miscellaneous Expense Total: 0.00 0.00% 0.00 0.00 **Expense Total:** 38,110.00 0.00 0.00 Department: 0900 - Water Total: 0.00 0.00 0.00 0.00% 38,110.00 Department: 0950 - Wastewater Revenue Category: R60 - Miscellaneous Revenue 1,124,739.07 1,124,739.07 0.00% 0.00 0.00 5,901.93 510-0950-4600 Miscellaneous Revenue Category: R60 - Miscellaneous Revenue Total: 0.00 5,901.93 1,124,739.07 1,124,739.07 0.00% 0.00 Category: R62 - Intergovernmental Tsfrs 0.00 3.475.000.00 -589,000.00 14.49 % 510-0950-4625 Xfer from Sewer Sales 4,064,000.00 4,064,000.00 14.49% -589.000.00 Category: R62 - Intergovernmental Tsfrs Total: 4,064,000.00 4.064.000.00 0.00 3,475,000.00 13.18% 4,064,000.00 5,901.93 4,599,739.07 535,739.07 **Revenue Total:** 4,064,000.00 Expense Category: E01 - Personnel Expense 1,156,304.81 68,622.99 774.183.56 382 121 25 33.05 % 1,156,304.81 510-0950-5000 Salary Expense 169,571.00 169,571.00 14,130.91 169,571.00 0.00 0.00% 510-0950-5005 SWB Reimbursement -34,974.41 510-0950-5010 Overtime Expense 70,000.00 70,000.00 16,341.78 104,974.41 -49.96 % 29.83 % 28,084.95 510-0950-5020 FICA Expense 94,162.76 94,162.76 6,374.54 66,077.81 1,260.00 571.37 688.63 54.65 % 510-0950-5022 **Unemployment Expense** 1,260.00 5.92 21,589.60 410.40 1.87 % Worker's Comp Expense 22,000.00 22,000.00 0.00 510-0950-5025 134,628.00 57,148.15 29.80 % 191,776.15 191,776.15 13,037.05 APERS Expense 510-0950-5030 65,377.50 32.07 % 203.842.16 203,842.16 15,445.88 138,464.66 510-0950-5040 Health Insurance Expense 1,200.00 34.53 848.53 351.47 29.29 % 1,200.00 510-0950-5050 Physical & Drug Screen Exp 600.00 0.00 250.00 350.00 58.33 % 0.00 510-0950-5054 Bring Your Own Device - Phone

		Original Total Budget	Current Total Budget	Period Activity	Fiscal Activity	Variance Favorable (Unfavorable)	Percent Remaining
510-0950-5055	Uniform Expense	18,934.38	19,140.63	5,558.06	18,517.21	623.42	3.26 %
510-0950-5060	Travel & Training Expense	5,000.00	5,000.00	0.00	2,114.71	2,885.29	57.71 %
	Category: E01 - Personnel Expense Total:	1,934,051.26	1,934,857.51	139,551.66	1,431,790.86	503,066.65	26.00%
	0 - Building & Grounds Exp						
510-0950-5102	Repairs & Maint - Building	29,435.08	29,435.08	-41.28	18,059.94	11,375.14	38.64 %
510-0950-5110	Utilities - Electric	348,000.00	398,000.00	45,900.71	443,464.84	-45,464.84	-11.42 %
510-0950-5111	Utilities - Gas	3,000.00	3,000.00	404.29	2,368.72	631.28	21.04 %
510-0950-5112	Utilities - Water	84,300.00	112,300.00	10,464.79	113,522.06	-1,222.06	-1.09 %
510-0950-5115	Com Exp - Tel Landline.Interne	8,460.00	8,460.00	845.89	8,653.93	-193.93	-2.29 %
510-0950-5116 510-0950-5120	Communication Exp - Cellular	16,800.00	16,800.00	753.57	9,829.15	6,970.85	41.49 %
510-0950-5130	Insurance - Property Sanitation	17,997.00	17,997.00	0.00	23,365.37	-5,368.37	-29.83 %
510-0950-5140	Supplies - B&G	85,000.00 10,380.00	85,000.00	7,997.53	90,618.23	-5,618.23	-6.61 %
510-0950-5142	Janitorial Supplies and Main	2,316.00	10,380.00 2,316.00	0.00 58.64	1,064.62 1,160.32	9,315.38	89.74 % 49.90 %
510-0950-5145	Tools	14,544.00	14,544.00	0.00	9,478.09	1,155.68 5,065.91	34.83 %
V	Category: E10 - Building & Grounds Exp Total:	620,232.08	698,232.08	66,384.14	721,585.27	-23,353.19	-3.34%
Catagomy F3		000,000.00	050,252.00	00,50 1.21	721,303.27	23,333.13	3.34/0
510-0950-5200	0 - Vehicle Expense Fuel Expense	59,400.00	59 400 00	4 607 70	69 522 79	0 122 70	15 20 0/
510-0950-5210	Service & Repair - Vehicle	76,248.00	59,400.00 76,248.00	4,697.70 13,343.99	68,532.78 67,767.75	-9,132.78	-15.38 %
510-0950-5218	Tire Expense	9,720.00	9,720.00	575.21	11,424.75	8,480.25 -1,704.75	11.12 % -17.54 %
510-0950-5225	Insurance Expense - Vehicle	12,000.00	11,968.61	0.00	10,728.15	1,240.46	10.36 %
510-0950-5240	Equipment Rental	4,500.00	4,500.00	0.00	2,496.72	2,003.28	44.52 %
***************************************	Category: E20 - Vehicle Expense Total:	161,868.00	161,836.61	18,616.90	160,950.15	886.46	0.55%
Category: E3	0 - Supply Expense	100 100 1 00 100 100 100 100 100 100 100 100 100		/		000.10	0.0070
510-0950-5300	Supplies - Office	4,776.96	4,776.96	1,668.13	3,776.29	1,000.67	20.95 %
510-0950-5322	Supplies - Operating	450,516.00	425,438.65	86,703.95	305,121.79	120,316.86	28.28 %
510-0950-5324	Supplies - Chemicals	222,000.00	231,471.00	63,788.63	321,564.01	-90,093.01	-38.92 %
510-0950-5326	Supplies - Lab	45,972.00	45,972.00	2,118.62	34,134.68	11,837.32	25.75 %
510-0950-5350	Postage Expense	24,000.00	24,000.00	215.32	791.45	23,208.55	96.70 %
	Category: E30 - Supply Expense Total:	747,264.96	731,658.61	154,494.65	665,388.22	66,270.39	9.06%
Category: E4	0 - Operations Expense				0.50	250	
510-0950-5475	Credit Card Fees	36,780.00	36,780.00	2,324.00	26,062.00	10,718.00	29.14 %
510-0950-5480	Dues & Subscriptions	18,364.00	18,364.00	231.57	14,597.16	3,766.84	20.51 %
510-0950-5530	Safety Program	4,000.00	4,000.00	0.00	2,695.28	1,304.72	32.62 %
510-0950-5541	Outside Contractors- I & I	300,000.00	150,000.00	0.00	0.00	150,000.00	100.00 %
510-0950-5542	Service & Repair - I & I	15,000.00	15,000.00	0.00	0.00	15,000.00	100.00 %
	Category: E40 - Operations Expense Total:	374,144.00	224,144.00	2,555.57	43,354.44	180,789.56	80.66%
Category: E5	5 - Professional Services						
510-0950-5550	Prof Services - Acctg & Audit	7,400.00	7,400.00	0.00	7,400.00	0.00	0.00 %
510-0950-5553	Prof Services - Advertising	3,000.00	3,000.00	86.87	422.71	2,577.29	85.91 %
510-0950-5574	Prof Services - GIS	2,000.00	2,000.00	0.00	3,119.57	-1,119.57	-55.98 %
510-0950-5586	Prof Services - Other	69,600.00	90,600.00	15,837.73	94,425.66	-3,825.66	-4.22 %
510-0950-5589	Prof Services - Printing	7,500.00	7,500.00	175.00	1,925.00	5,575.00	74.33 %
	Category: E55 - Professional Services Total:	89,500.00	110,500.00	16,099.60	107,292.94	3,207.06	2.90%
Category: E6	0 - Miscellaneous Expense						
510-0950-5600	Miscellaneous Expense	0.00	0.00	0.00	668.15	-668.15	0.00 %
510-0950-5604	Hardware - New & Renewals	4,000.00	4,000.00	0.00	4,198.85	-198.85	-4.97 %
510-0950-5608	Software - New & Renewals	53,740.00	53,740.00	-29,307.91	28,169.95	25,570.05	47.58 %
510-0950-5614	Copiers & Maintenance	8,320.00	8,320.00	93.68	283.21	8,036.79	96.60 %
	Category: E60 - Miscellaneous Expense Total:	66,060.00	66,060.00	-29,214.23	33,320.16	32,739.84	49.56%
	2 - Intergovernmental Tsfr						
510-0950-5626	Xfer to Other	120,000.00	120,000.00	0.00	99,693.77	20,306.23	16.92 %
	Category: E62 - Intergovernmental Tsfr Total:	120,000.00	120,000.00	0.00	99,693.77	20,306.23	16.92%

		Original Total Budget	Current Total Budget	Period Activity	Fiscal Activity	Variance Favorable (Unfavorable)	Percent Remaining
Category: E72	- Bond Expense						
510-0950-5724	Bond Fees	66,999.96	66,999.96	4,792.88	59,967.72	7,032.24	10.50 %
	Category: E72 - Bond Expense Total:	66,999.96	66,999.96	4,792.88	59,967.72	7,032.24	10.50%
Category: E80	- Fixed Assets						
510-0950-5810	Capital Assets - Equipment	733,000.00	783,000.00	0.00	176,830.74	606,169.26	77.42 %
510-0950-5816	Capital Assets - Infrastructure	4,739,950.00	2,788,280.86	600,246.87	1,142,147.54	1,646,133.32	59.04 %
510-0950-5824	Depreciation Expense	500,000.00	500,000.00	0.00	0.00	500,000.00	100.00 %
	Category: E80 - Fixed Assets Total:	5,972,950.00	4,071,280.86	600,246.87	1,318,978.28	2,752,302.58	67.60%
Category: E85	- Interest Expense						
510-0950-5850	Interest Expense	226,808.00	226,808.00	7,294.71	94,333.30	132,474.70	58.41 %
	Category: E85 - Interest Expense Total:	226,808.00	226,808.00	7,294.71	94,333.30	132,474.70	58.41%
	Expense Total:	10,379,878.26	8,412,377.63	980,822.75	4,736,655.11	3,675,722.52	43.69%
D	epartment: 0950 - Wastewater Surplus (Deficit):	-6,315,878.26	-4,348,377.63	-974,920.82	-136,916.04	4,211,461.59	96.85%
	Fund: 510 - Wastewater Fund Surplus (Deficit):	-6,353,988.26	-4,348,377.63	-974,920.82	-136,916.04	4,211,461.59	96.85%
Fund: 515 - Stormw Department: 0140 Revenue	0 - Stormwater						
	0 - Miscellaneous Revenue Miscellaneous Revenue	0.00	0.00	-75,284.00	172,071.27	172,071.27	0.00 %
515-0140-4600	Category: R60 - Miscellaneous Revenue Total:	0.00	0.00	-75,284.00	172,071.27	172,071.27	0.00%
-		0.00				•	
	2 - Intergovernmental Tsfrs Xfer from Water Revenue Fund	308,000.00	308,000.00	123,452.00	332,275.79	24,275.79	107.88 %
515-0140-4625	Category: R62 - Intergovernmental Tsfrs Total:	308,000.00	308,000.00	123,452.00	332,275.79	24,275.79	
0 ·	A DESCRIPTION OF STREET	555,555		ō. (5			
515-0140-4640	4 - Reimbursement Reimbursement Revenue	0.00	150,000.00	0.00	150,000.00	0.00	0.00 %
313-0140-4040	Category: R64 - Reimbursement Total:	0.00	150,000.00	0.00	150,000.00	0.00	0.00%
C-1 D0			3. Activities of the Section of Section of Section (
515-0140-4850	5 - Interest Revenue Interest Revenue	0.00	0.00	0.00	58.79	58.79	0.00 %
313-0140-4030	Category: R85 - Interest Revenue Total:	0.00	0.00	0.00	58.79	58.79	0.00%
	Revenue Total:	308,000.00	458,000.00	48,168.00	654,405.85	196,405.85	42.88%
Evnonco		920	2.50	53			
Expense	0 - Fixed Assets						
515-0140-5816	Capital Assets - Infrastructure	684,000.00	2,093,446.43	0.00	353,369.31	1,740,077.12	83.12 %
***************************************	Category: E80 - Fixed Assets Total:	684,000.00	2,093,446.43	0.00	353,369.31	1,740,077.12	83.12%
	Expense Total:	684,000.00	2,093,446.43	0.00	353,369.31	1,740,077.12	83.12%
ű	Department: 0140 - Stormwater Surplus (Deficit):	-376,000.00	-1,635,446.43	48,168.00	301,036.54	1,936,482.97	118.41%
Fund	d: 515 - Stormwater Utility Fund Surplus (Deficit):	-376,000.00	-1,635,446.43	48,168.00	301,036.54	1,936,482.97	118.41%
Fund: 525 - Depreci Department: 095 Revenue							
	0 - Miscellaneous Revenue						
525-0950-4600	Misc Revenue	0.00	0.00	45,198.44	124,469.13	124,469.13	
	Category: R60 - Miscellaneous Revenue Total:	0.00	0.00	45,198.44	124,469.13	124,469.13	0.00%
Category: R6	2 - Intergovernmental Tsfrs						
525-0950-4625	Xfer from Water	217,000.00	217,000.00	0.00	176,371.11	-40,628.89	
	Category: R62 - Intergovernmental Tsfrs Total:	217,000.00	217,000.00	0.00	176,371.11	-40,628.89	18.72%
	Revenue Total:	217,000.00	217,000.00	45,198.44	300,840.24	83,840.24	38.64%
	Department: 0950 - Wastewater Total:	217,000.00	217,000.00	45,198.44	300,840.24	83,840.24	38.64%
	Fund: 525 - Depreciation - WW Total:	217,000.00	217,000.00	45,198.44	300,840.24	83,840.24	38.64%

		Original Total Budget	Current Total Budget	Period Activity	Fiscal Activity	Variance Favorable (Unfavorable)	Percent Remaining
Fund: 535 - Sub-Div	Impact WW				•	•	
Department: 0950							
Revenue							
Category: R85	5 - Interest Revenue						
535-0950-4850	Interest Revenue	0.00	0.00	0.00	1.76	1.76	0.00 %
	Category: R85 - Interest Revenue Total:	0.00	0.00	0.00	1.76	1.76	0.00%
	Revenue Total:	0.00	0.00	0.00	1.76	1.76	0.00%
	Department: 0950 - Wastewater Total:	0.00	0.00	0.00	1.76	1.76	0.00%
	Fund: 535 - Sub-Div Impact WW Total:	0.00	0.00	0.00	1.76	1.76	0.00%
Fund: 550 - Impact - Department: 0900 Revenue							
) - Licenses Permits & Fees						
550-0900-4259	Impact Fees	0.00	0.00	-2,628.00	22,446.00	22,446.00	0.00 %
	Category: R20 - Licenses Permits & Fees Total:	0.00	0.00	-2,628.00	22,446.00	22,446.00	0.00%
Category: R62	2 - Intergovernmental Tsfrs						
550-0900-4625	Xfer frWaterOrd1997-3, 2010-18	35,000.00	35,000.00	25,074.00	57,342.00	22,342.00	163.83 %
	Category: R62 - Intergovernmental Tsfrs Total:	35,000.00	35,000.00	25,074.00	57,342.00	22,342.00	63.83%
Category: R85	5 - Interest Revenue						
550-0900-4850	Interest Revenue	0.00	0.00	0.00	15.66	15.66	0.00 %
	Category: R85 - Interest Revenue Total:	0.00	0.00	0.00	15.66	15.66	0.00%
	Revenue Total:	35,000.00	35,000.00	22,446.00	79,803.66	44,803.66	128.01%
	Department: 0900 - Water Total:	35,000.00	35,000.00	22,446.00	79,803.66	44,803.66	128.01%
	Fund: 550 - Impact - Water Total:	35,000.00	35,000.00	22,446.00	79,803.66	44,803.66	128.01%
Fund: 555 - Impact - Department: 0950 Revenue							
555-0950-4259	Impact Fees	0.00	0.00	-14,000.00	4,500.00	4,500.00	0.00 %
	Category: R20 - Licenses Permits & Fees Total:	0.00	0.00	-14,000.00	4,500.00	4,500.00	0.00%
Category: R62	2 - Intergovernmental Tsfrs						
555-0950-4625	Xfer from Water Ord 1997-03	50,000.00	50,000.00	18,500.00	51,800.00	1,800.00	103.60 %
	Category: R62 - Intergovernmental Tsfrs Total:	50,000.00	50,000.00	18,500.00	51,800.00	1,800.00	3.60%
Category: R85	5 - Interest Revenue						
555-0950-4850	Interest Revenue	0.00	0.00	0.00	18.64	18.64	0.00 %
	Category: R85 - Interest Revenue Total:	0.00	0.00	0.00	18.64	18.64	0.00%
	Revenue Total:	50,000.00	50,000.00	4,500.00	56,318.64	6,318.64	12.64%
	Department: 0950 - Wastewater Total:	50,000.00	50,000.00	4,500.00	56,318.64	6,318.64	12.64%
	Fund: 555 - Impact - WW Total:	50,000.00	50,000.00	4,500.00	56,318.64	6,318.64	12.64%
Fund: 560 - Salem R Department: 0900 Revenue Category: R85							
560-0900-4850	Interest Revenue	0.00	0.00	0.00	1.79	1.79	0.00 %
	Category: R85 - Interest Revenue Total:	0.00	0.00	0.00	1.79	1.79	0.00%
	Revenue Total:	0.00	0.00	0.00	1.79	1.79	0.00%

budget keport		Original	Current	Period	Fiscal	Variance Favorable	Percent
		Total Budget	Total Budget	Activity	Activity	(Unfavorable)	Remaining
Expense							
- Province - Include the contract of the	Intergovernmental Tsfr Xfer to Water	0.00	43,153.30	0.00	43,155.30	-2.00	0.00 %
560-0900-5624	Category: E62 - Intergovernmental Tsfr Total:	0.00	43,153.30	0.00	43,155.30	-2.00	0.00%
	Expense Total:	0.00	43,153.30	0.00	43,155.30	-2.00	0.00%
	Department: 0900 - Water Surplus (Deficit):	0.00	-43,153.30	0.00	-43,153.51	-0.21	0.00%
	Fund: 560 - Salem Royalty Surplus (Deficit):	0.00	-43,153.30	0.00	-43,153.51	-0.21	0.00%
Fund: 604 - W/WW R	76-200- UPS-0-7-200-17-200		***************************************		***************************************		
Department: 0000 - Revenue							
Category: R62 -	- Intergovernmental Tsfrs						
604-0000-4623	Xfer from Other Fund	575,000.00	575,000.00	2,797.17	529,428.09	-45,571.91	7.93 %
	Category: R62 - Intergovernmental Tsfrs Total:	575,000.00	575,000.00	2,797.17	529,428.09	-45,571.91	7.93%
	- Interest Revenue		0.00	4 272 04	2.745.50	2 745 50	0.00.0/
604-0000-4850	Interest Revenue Category: R85 - Interest Revenue Total:	0.00	0.00	1,373.84 1,373.84	3,745.59 3,745.59	3,745.59 3,745.59	0.00 %
	Revenue Total:	575,000.00	575,000.00	4,171.01	533,173.68	-41,826.32	7.27%
F	Revenue Total.	373,000.00	373,000.00	4,171.01	333,173.00	41,020.32	7.2770
Expense Category: F62 -	- Intergovernmental Tsfr						
604-0000-5626	Xfer to Other	575,000.00	575,000.00	565,558.13	616,116.26	-41,116.26	-7.15 %
	Category: E62 - Intergovernmental Tsfr Total:	575,000.00	575,000.00	565,558.13	616,116.26	-41,116.26	-7.15%
Category: E72 -	- Bond Expense						
604-0000-5724	Bond Fees	2,000.04	2,000.04	166.67	2,000.04	0.00	0.00 %
	Category: E72 - Bond Expense Total:	2,000.04	2,000.04	166.67	2,000.04	0.00	0.00%
	Expense Total:	577,000.04	577,000.04	565,724.80	618,116.30	-41,116.26	-7.13%
Depar	rtment: 0000 - Administration Surplus (Deficit):	-2,000.04	-2,000.04	-561,553.79	-84,942.62	-82,942.58	-4,147.05%
Fund: 604	4 - W/WW Ref Rev 2017 Bd Fr Surplus (Deficit):	-2,000.04	-2,000.04	-561,553.79	-84,942.62	-82,942.58	-4,147.05%
Department: 0000 - Revenue							
Contract Con	- Interest Revenue Interest Revenue	0.00	0.00	697.44	2,797.17	2,797.17	0.00 %
606-0000-4850	Category: R85 - Interest Revenue Total:	0.00	0.00	697.44	2,797.17	2,797.17	
	Revenue Total:	0.00	0.00	697.44	2,797.17	2,797.17	0.00%
Expense	,,,,,,,,,,,,,,,,,,,,,,,,,,,,,,,,,,,,,,,		1227		,	<u> </u>	
Control • Contro	- Intergovernmental Tsfr						
606-0000-5626	Xfer to Other	0.00	0.00	2,797.17	2,797.17	-2,797.17	0.00 %
	Category: E62 - Intergovernmental Tsfr Total:	0.00	0.00	2,797.17	2,797.17	-2,797.17	0.00%
	Expense Total:	0.00	0.00	2,797.17	2,797.17	-2,797.17	0.00%
Depa	rtment: 0000 - Administration Surplus (Deficit):	0.00	0.00	-2,099.73	0.00	0.00	0.00%
Fund: 606 - W	/WW Ref Rev Bonds 2017 DSR Surplus (Deficit):	0.00	0.00	-2,099.73	0.00	0.00	0.00%
Revenue	- A/P Tax Commission						
700-0150-4850	- Interest Revenue	0.00	0.00	143.94	1,214.43	1,214.43	0.00 %
100 0100 1000	Category: R85 - Interest Revenue Total:	0.00	0.00	143.94	1,214.43	1,214.43	
	Revenue Total:	0.00	0.00	143.94	1,214.43	1,214.43	0.00%

		Original Total Budget	Current Total Budget	Period Activity	Fiscal Activity	Variance Favorable (Unfavorable)	Percent Remaining
Expense							
Category: E6	0 - Miscellaneous Expense						
700-0150-5600	Miscellaneous Expense	232,000.00	232,000.00	0.00	0.00	232,000.00	100.00 %
	Category: E60 - Miscellaneous Expense Total:	232,000.00	232,000.00	0.00	0.00	232,000.00	100.00%
	Expense Total:	232,000.00	232,000.00	0.00	0.00	232,000.00	100.00%
Departm	ent: 0150 - A/P Tax Commission Surplus (Deficit):	-232,000.00	-232,000.00	143.94	1,214.43	233,214.43	100.52%
ı	Fund: 700 - A/P Tax Commission Surplus (Deficit):	-232,000.00	-232,000.00	143.94	1,214.43	233,214.43	100.52%
	Report Surplus (Deficit):	-5,040,043.23	-10,484,508.77	-3,575,873.36	1,988,839.32	12,473,348.09	118.97%

Group Summary

		Original	Current	Period	Fiscal	Variance Favorable	Percent
Category		Total Budget	Total Budget	Activity	Activity	(Unfavorable)	
Fund: 001 - General Fund							
Department: 0100 - Administration							
Revenue							
R15 - Taxes - Property		872,400.00	872,400.00	66,658.03	1,005,485.24	133,085.24	15.26%
R60 - Miscellaneous Revenue		1,000.00	1,000.00	62,448.10	69,904.38	68,904.38	6,890.44%
R62 - Intergovernmental Tsfrs		6,113,336.00	6,113,336.00	509,444.34	6,113,332.00	-4.00	0.00%
R85 - Interest Revenue		1,000.00	1,000.00	0.00	0.00	-1,000.00	100.00%
	Revenue Total:	6,987,736.00	6,987,736.00	638,550.47	7,188,721.62	200,985.62	2.88%
Expense							
E01 - Personnel Expense		699,443.55	687,743.55	40,001.65	539,565.11	148,178.44	21.55%
E10 - Building & Grounds Exp		47,446.24	55,678.89	6,810.13	56,403.01	-724.12	-1.30%
E20 - Vehicle Expense		4,000.00	4,000.00	87.82	1,195.40	2,804.60	70.12%
E30 - Supply Expense		9,500.00	12,500.00	1,767.92	13,190.31	-690.31	-5.52%
E40 - Operations Expense		82,400.00	88,400.00	20,194.92	105,585.51	-17,185.51	-19.44%
E55 - Professional Services		49,690.00	126,690.00	14,486.16	90,824.81	35,865.19	28.31%
E60 - Miscellaneous Expense		13,620.00	26,519.19	2,190.77	20,389.89	6,129.30	23.11%
E68 - Donation Expense		90,000.00	90,000.00	0.00	90,000.00	0.00	0.00%
E80 - Fixed Assets		0.00	13,500.00	0.00	13,500.00	0.00	0.00%
E85 - Interest Expense		0.00	1,400.00	0.00	0.00	1,400.00	100.00%
	Expense Total:	996,099.79	1,106,431.63	85,539.37	930,654.04	175,777.59	15.89%
Department: 0100 - Administra	ation Surplus (Deficit):	5,991,636.21	5,881,304.37	553,011.10	6,258,067.58	376,763.21	-6.41%
Department: 0110 - Information Technology	i						
Expense							
E01 - Personnel Expense		6,000.00	6,000.00	462.00	4,422.00	1,578.00	26.30%
E60 - Miscellaneous Expense		141,375.00	200,650.00	-13,696.66	238,058.55	-37,408.55	-18.64%
E80 - Fixed Assets		0.00	200,000.00	43,645.18	151,040.04	48,959.96	24.48%
	Expense Total:	147,375.00	406,650.00	30,410.52	393,520.59	13,129.41	3.23%
Department: 0110 - Informa	tion Technology Total:	147,375.00	406,650.00	30,410.52	393,520.59	13,129.41	3.23%
Department: 0120 - Planning & Developmer	nt						
Revenue							
R10 - Taxes - Sales		0.00	64,000.00	9,043.92	114,744.17	50,744.17	79.29%
R20 - Licenses Permits & Fees		0.00	515,150.00	25,075.20	446,345.72	-68,804.28	
R60 - Miscellaneous Revenue		0.00	10,850.00	0.00	3,326.97	-7,523.03	
	Revenue Total:	0.00	590,000.00	34,119.12	564,416.86	-25,583.14	4.34%
Expense							
E01 - Personnel Expense		0.00	562,924.13	43,524.98	525,311.47	37,612.66	
E10 - Building & Grounds Exp		0.00	8,574.00	756.61	7,553.52	1,020.48	
E20 - Vehicle Expense		0.00	11,599.57	842.64	12,697.65	-1,098.08	
E30 - Supply Expense		0.00	4,000.00	443.09	2,857.31	1,142.69	
E40 - Operations Expense		0.00	42,300.00	1,484.01	41,577.58	722.42	
ESS - Professional Services		0.00	62,700.00	5,413.00	31,515.60	31,184.40	
E60 - Miscellaneous Expense		0.00	41,025.00	3,010.00	10,916.74	30,108.26	
E80 - Fixed Assets		0.00	12,650.00	1,181.33	12,579.67	70.33	
E85 - Interest Expense		0.00	300.00	0.00	0.00	300.00	
	Expense Total:	0.00	746,072.70	56,655.66	645,009.54	101,063.16	
Department: 0120 - Planning & Develop	ment Surplus (Deficit):	0.00	-156,072.70	-22,536.54	-80,592.68	75,480.02	48.36%
Department: 0160 - Engineering Expense							
E01 - Personnel Expense		10,600.00	8,585.00	303.06	7,736.68	848.32	
E10 - Building & Grounds Exp		1,800.00	2,350.00	178.90	2,154.83	195.17	
E20 - Vehicle Expense		19,860.00	14,189.24	1,053.87	14,595.18	-405.94	
E30 - Supply Expense		5,000.00	6,900.00	79.33	6,947.80	-47.80	
E60 - Miscellaneous Expense		10,650.00	5,650.00	0.00	1,160.27	4,489.73	
E80 - Fixed Assets		0.00	13,960.00	1,611.72	15,290.32	-1,330.32	-9.53%

Category	Original Total Budget	Current Total Budget	Period Activity	Fiscal Activity	Variance Favorable (Unfavorable)	Percent Remaining
E85 - Interest Expense	0.00 47.910.00	300.00	0.00	0.00 47,885.08	300.00	100.00%
Expense Total: Department: 0160 - Engineering Total:		51,934.24	3,226.88		4,049.16	7.80%
	47,910.00	51,934.24	3,226.88	47,885.08	4,049.16	7.80%
Department: 0200 - Animal Control Revenue						
R20 - Licenses Permits & Fees	29,500.00	29,500.00	2,190.00	28,580.66	-919.34	3.12%
R40 - Fines & Forfeitures	6,000.00	6,000.00	1,420.00	9,458.78	3,458.78	57.65%
R62 - Intergovernmental Tsfrs	593,834.00	593,834.00	49,486.00	593,832.00	-2.00	0.00%
Revenue Total:	629,334.00	629,334.00	53,096.00	631,871.44	2,537.44	0.40%
Expense	,	•	,	,		
E01 - Personnel Expense	635,847.78	637,347.78	41,103.39	504,998.62	132,349.16	20.77%
E10 - Building & Grounds Exp	63,676.00	64,156.00	4,517.88	43,790.98	20,365.02	31.74%
E20 - Vehicle Expense	14,405.90	14,576.93	566.07	10,955.62	3,621.31	24.84%
E30 - Supply Expense	21,950.00	20,900.00	3,283.38	17,723.72	3,176.28	15.20%
E40 - Operations Expense	15,945.00	13,345.00	388.26	1,865.89	11,479.11	86.02%
E55 - Professional Services	35,000.00	35,000.00	7,879.06	35,548.04	-548.04	-1.57%
E60 - Miscellaneous Expense	4,000.00	13,650.00	2,603.72	16,194.52	-2,544.52	-18.64%
E72 - Bond Expense	0.00	7,100.00	643.10	5,748.29	1,351.71	19.04%
E80 - Fixed Assets	0.00	54,500.00	372.29	54,958.70	-458.70	-0.84%
E85 - Interest Expense	0.00	800.00	223.31	742.77	57.23	7.15%
Expense Total:	790,824.68	861,375.71	61,580.46	692,527.15	168,848.56	19.60%
Department: 0200 - Animal Control Surplus (Deficit):	-161,490.68	-232,041.71	-8,484.46	-60,655.71	171,386.00	73.86%
Department: 0300 - Court			•	·	•	
Revenue						
R40 - Fines & Forfeitures	532,900.00	532,900.00	29,363.49	470,245.91	-62,654.09	11.76%
R60 - Miscellaneous Revenue	50,520.00	50,520.00	1,387.10	50,487.17	-32.83	0.06%
R64 - Reimbursement	160,000.00	160,000.00	0.00	173,130.76	13,130.76	8.21%
Revenue Total:	743,420.00	743,420.00	30,750.59	693,863.84	-49,556.16	6.67%
		,,	,	,	,	0.0770
Expense	463 340 15	463 340 45	35 000 00	402 602 00	21 442 04	4.6.40/
E01 - Personnel Expense	462,240.15 23,646.00	462,240.15 23.646.00	35,890.69	483,683.09	-21,442.94	-4.64%
E10 - Building & Grounds Exp E30 - Supply Expense	·		1,400.67 4,905.43	13,602.85	10,043.15 -1,077.33	42.47%
E40 - Operations Expense	11,000.00 3,000.00	11,000.00 3,000.00	4,905.43 206.00	12,077.33	•	-9.79%
ESS - Professional Services	5,500.00	5,500.00	0.00	1,814.08	1,185.92	39.53%
E60 - Miscellaneous Expense	4,440.00	4,440.00	234.19	3,651.16 2,753.68	1,848.84 1,686.32	33.62%
Expense Total:	509,826.15	509,826.15	42,636.98	517,582.19	-7,756.04	37.98% -1.52%
<u>'</u>	···		· · · - · · · · · · · · · · · · · · · ·		·	
Department: 0300 - Court Surplus (Deficit):	233,593.85	233,593.85	-11,886.39	176,281.65	-57,312.20	24.53%
Department: 0400 - Parks						
Revenue						
R60 - Miscellaneous Revenue	0.00	0.00	0.00	2,333.67	2,333.67	0.00%
R62 - Intergovernmental Tsfrs	1,336,126.00	1,336,126.00	111,344.00	1,336,128.00	2.00	0.00%
R66 - Sale of Equipment	0.00	2,120.00	0.00	2,120.02	0.02	0.00%
Revenue Total:	1,336,126.00	1,338,246.00	111,344.00	1,340,581.69	2,335.69	0.17%
Expense						
EO1 - Personnel Expense	843,301.38	843,301.38	66,243.87	796,913.38	46,388.00	5.50%
E10 - Building & Grounds Exp	3,526.00	5,226.00	71.69	5,295.09	-69.09	-1.32%
E20 - Vehicle Expense	30,000.00	29,633.39	1,537.25	28,576.06	1,057.33	3.57%
E30 - Supply Expense	100.00	600.00	0.00	266.69	333.31	55.55%
E40 - Operations Expense	1,000.00	2,000.00	0.00	1,737.68	262.32	13.12%
ES5 - Professional Services	35,000.00	38,550.00	4,674.93	39,309.93	-759.93	-1.97%
E60 - Miscellaneous Expense	18,105.00	18,105.00	1,500.00	17,669.17	435.83	2.41%
E72 - Bond Expense	65,993.08	104,993.08	10,371.74	114,570.53	-9,577.45	-9.12%
E80 - Fixed Assets	0.00	25,400.00	133,067.52	158,061.30	-132,661.30	-522.29%

					Variance	
	Original	Current	Period	Fiscal	Favorable	Percent
Category	Total Budget	Total Budget	Activity	Activity	(Unfavorable)	_
E85 - Interest Expense	1,038.88	4,938.88	480.07	5,378.74	-439.86	-8.91%
Expense Total		1,072,747.73	217,947.07	1,167,778.57	-95,030.84	-8.86%
Department: 0400 - Parks Surplus (Deficit)	: 338,061.66	265,498.27	-106,603.07	172,803.12	-92,695.15	34.91%
Department: 0410 - Parks - Mills Park & Pool						
Revenue			2.22	70.043.50	0.042.50	12 410/
R50 - Sale of Services	71,000.00 I: 71,000.00	71,000.00	0.00	79,812.50 79,812.50	8,812.50 8,812.50	12.41% 12.41%
Revenue Tota	1: 71,000.00	71,000.00	0.00	79,612.30	0,012.30	12.4176
Expense	24 750 50	22.000.50	0.00	22 122 00	E4E E2	1.62%
E01 - Personnel Expense	24,759.50	33,669.50	0.00	33,123.98	545.52	17.25%
E10 - Building & Grounds Exp	29,150.00	37,770.00	1,724.50 0.00	31,253.40 13,092.24	6,516.60 2,407.76	15.53%
E30 - Supply Expense	15,500.00 0.00	15,500.00	-16,178.25	0.00	375,000.00	100.00%
E80 - Fixed Assets Expense Tota		375,000.00 461,939.50	-14,453.75	77,469.62	384,469.88	83.23%
·				·	393,282.38	100.60%
Department: 0410 - Parks - Mills Park & Pool Surplus (Deficit): 1,590.50	-390,939.50	14,453.75	2,342.88	393,202.30	100.60%
Department: 0420 - Parks - Midland						
Revenue	24,000.00	74,000.00	0.00	81,325.00	7,325.00	9.90%
R74 - Sponsorships Revenue Tota		74,000.00	0.00	81,325.00	7,325.00	
	. 24,000.00	74,000.00	0.00	01,323.00	7,020.00	0.0070
Expense	40 124 00	40 134 00	2 124 70	45 557 00	2 566 01	E 220/
E10 - Building & Grounds Exp	49,124.00	49,124.00	2,124.78	46,557.09	2,566.91 53.75	
E80 - Fixed Assets	0.00 I: 49,124.00	351,800.00 400,924.00	0.00 2,124.78	351,746.25 398,303.34	2,620.66	
Expense Tota					·	
Department: 0420 - Parks - Midland Surplus (Deficit): -25,124.00	-326,924.00	-2,124.78	-316,978.34	9,945.66	3.04%
Department: 0430 - Parks - Bishop						
Revenue				04450055	455.250.25	44.000/
R30 - Membership Fees	370,000.00	370,000.00	15,410.00	214,630.65	-155,369.35	
R33 - Rental Fees	186,995.00	150,995.00	2,590.00	132,019.00	-18,976.00	
R36 - Park Program Fees	156,000.00	156,000.00	269.80	147,231.20	-8,768.80	
RSO - Sale of Services	132,000.00	102,000.00	7,804.50 109.41	100,384.75 7,304.07	-1,615.25 2,304.07	
R60 - Miscellaneous Revenue	5,000.00 98,500.00	5,000.00 98,500.00	0.00	64,777.21	-33,722.79	
R74 - Sponsorships Revenue Tota		882,495.00	26,183.71	666,346.88	-216,148.12	
	340,433100	002, 133.00	20,200,7	000,0 10100		
Expense	726 070 00	745 070 00	C2 414 53	007 022 00	61 042 01	0 300/
E01 - Personnel Expense	736,879.08	745,879.08	62,414.52 63,627.25	807,822.09 776,871.17	-61,943.01 -27,713.17	
E10 - Building & Grounds Exp	590,158.00 35,000.00	749,158.00 20,000.00	2,271.43	18,281.02	1,718.98	
E20 - Vehicle Expense	82,500.00	64,500.00	710.03	63,592.11	907.89	
E30 - Supply Expense E40 - Operations Expense	33,523.40	34,523.40	5,978.26	33,046.86	1,476.54	
E55 - Professional Services	195,720.00	129,720.00	31,112.72	143,245.19	-13,525.19	
E80 - Fixed Assets	0.00	97,425.00	-89,236.38	0.00	97,425.00	
Expense Tota		1,841,205.48	76,877.83	1,842,858.44	-1,652.96	
Department: 0430 - Parks - Bishop Surplus (Deficit): -725,285.48	-958,710.48	-50,694.12	-1,176,511.56	-217,801.08	-22.72%
Department: 0440 - Parks - Alcoa	,	·	•			
Revenue						
R36 - Park Program Fees	1,000.00	1,000.00	65.00	905.00	-95.00	9.50%
R60 - Miscellaneous Revenue	0.00	0.00	212,898.04	212,898.04	212,898.04	0.00%
R74 - Sponsorships	5,000.00	5,000.00	0.00	900.00	-4,100.00	82.00%
Revenue Tota	il: 6,000.00	6,000.00	212,963.04	214,703.04	208,703.04	3,478.38%
Expense						
E10 - Building & Grounds Exp	19,556.00	19,556.00	565.40	16,652.69	2,903.31	14.85%
E80 - Fixed Assets	0.00	142,000.00	125,415.00	212,898.04	-70,898.04	-49.93%
Expense Tota	al: 19,556.00	161,556.00	125,980.40	229,550.73	-67,994.73	-42.09%
Department: 0440 - Parks - Alcoa Surplus (Deficit	:): -13,556.00	-155,556.00	86,982.64	-14,847.69	140,708.31	90.46%
		,	,	-		

						Variance	
Category		Original Total Budget	Current Total Budget	Period Activity	Fiscal Activity	Favorable (Unfavorable)	Percent Remaining
Department: 0450 - Parks - Ashley		rotal Budget	iotal Baaget	rectivity	,,,,,,,,,,,,,,,,,,,,,,,,,,,,,,,,,,,,,,,	(Omarorable)	Kemaning
Revenue							
R36 - Park Program Fees		5,000.00	5,000.00	0.00	6,065.00	1,065.00	21.30%
	Revenue Total:	5,000.00	5,000.00	0.00	6,065.00	1,065.00	21.30%
Expense							
E10 - Building & Grounds Exp		11,000.00	11,000.00	21.95	1,182.09	9,817.91	89.25%
	Expense Total:	11,000.00	11,000.00	21.95	1,182.09	9,817.91	89.25%
Department: 0450 - Parks - Ash	ley Surplus (Deficit):	-6,000.00	-6,000.00	-21.95	4,882.91	10,882.91	181.38%
Department: 0500 - Fire							
Revenue							
R15 - Taxes - Property		700.00	700.00	0.00	0.00	-700.00	100.00%
R33 - Rental Fees		0.00	18,000.00	3,080.00	15,400.00	-2,600.00	14.44%
R60 - Miscellaneous Revenue		250.00 3,711,460.00	250.00	262.05	4,231.53		1,592.61%
R62 - Intergovernmental Tsfrs R66 - Sale of Equipment		0.00	3,711,460.00 0.00	309,288.00 0.00	3,711,456.00 21,900.00	-4.00 21,900.00	0.00% 0.00%
noo Sale of Equipment	Revenue Total:	3,712,410.00	3,730,410.00	312,630.05	3,752,987.53	22,577.53	0.61%
Expense		• • • • • • • • • • • • • • • • • • • •	-,,	,	- , ,	,,,,,,,,,,,,,,,,,,,,,,,,,,,,,,,,,,,,,	
E01 - Personnel Expense		4,106,248.37	4,106,248.37	323,148.59	3,722,292.68	383,955.69	9.35%
E10 - Building & Grounds Exp		174,783.96	198,917.14	14,417.80	184,137.18	14,779.96	7.43%
E20 - Vehicle Expense		123,200.00	138,547.06	11,797.41	141,928.68	-3,381.62	-2.44%
E30 - Supply Expense		102,320.00	201,440.00	33,826.54	75,766.80	125,673.20	62.39%
E40 - Operations Expense		14,000.00	14,000.00	282.16	10,863.17	3,136.83	22.41%
E55 - Professional Services		2,100.00	2,100.00	0.00	1,879.59	220.41	10.50%
E60 - Miscellaneous Expense		13,525.00	5,525.00	0.00	2,959.64	2,565.36	46.43%
E72 - Bond Expense E80 - Fixed Assets		169,696.51 0.00	169,696.51	14,284.92 714.36	169,696.50	0.01	0.00%
E85 - Interest Expense		2,671.40	30,125.00 2,671.40	714.36 79.07	25,699.73 2,671.41	4,425.27 -0.0 1	14.69% 0.00%
Eds interest Expense	Expense Total:	4,708,545.24	4,869,270.48	398,550.85	4,337,895.38	531,375.10	10.91%
Department: 0500 - I	·	-996,135.24	-1,138,860.48	-85,920.80	-584,907.85	553,952.63	48.64%
·	ne our plus (selicity)	330,233.2.	2,230,000.10	03,520.00	304,307.03	333,332.03	40.0470
Department: 0510 - Fire - Springhill Vol Revenue							
R15 - Taxes - Property		0.00	55,000.00	4,592.81	52,888.58	-2,111.42	3.84%
	Revenue Total:	0.00	55,000.00	4,592.81	52,888.58	-2,111.42	3.84%
Expense							
E30 - Supply Expense		63,620.00	59,626.71	1,184.45	18,754.03	40,872.68	68.55%
	Expense Total:	63,620.00	59,626.71	1,184.45	18,754.03	40,872.68	68.55%
Department: 0510 - Fire - Springhill	Vol Surplus (Deficit):	-63,620.00	-4,626.71	3,408.36	34,134.55	38,761.26	837.77%
Department: 0600 - Police							
Revenue							
R40 - Fines & Forfeitures		780.00	780.00	67.14	805.68	25.68	3.29%
R60 - Miscellaneous Revenue		12,000.00	12,000.00	53,812.31	804,806.01	792,806.01	-
R62 - Intergovernmental Tsfrs R66 - Sale of Equipment		1,484,584.00 25,000.00	1,484,584.00 25,000.00	123,715.00 0.00	1,484,580.00	-4.00	0.00%
R68 - Donation Revenue		0.00	0.00	0.00	0.00 8,800.00	-25,000.00 8,800.00	100.00% 0.00%
R70 - Grant Revenue		33,700.00	33,700.00	815.06	23,102.93	-10,597.07	31.45%
	Revenue Total:	1,556,064.00	1,556,064.00	178,409.51	2,322,094.62	766,030.62	49.23%
Expense							
E01 - Personnel Expense		3,429,350.84	3,429,350.84	72,266.34	3,360,888.12	68,462.72	2.00%
E10 - Building & Grounds Exp		117,113.92	129,612.11	9,957.17	132,802.15	-3,190.04	-2.46%
E20 - Vehicle Expense		250,250.00	322,193.02	29,468.68	338,937.13	-16,744.11	-5.20%
E30 - Supply Expense		59,800.00	86,353.49	11,397.65	74,705.01	11,648.48	13.49%
E40 - Operations Expense		11,100.00	11,100.00	633.82	9,187.43	1,912.57	17.23%
E55 - Professional Services		7,500.00	13,200.00	356.54	9,891.52	3,308.48	25.06%
E60 - Miscellaneous Expense E70 - Grant Expense		85,325.00 31,200.00	85,325.00 31,200.00	6,448.33 11,595.48	52,434.05 31.394.70	32,890.95 -194.70	38.55% -0.62%
670 - Orang Expense		31,200.00	31,200.00	11,353.46	31,394.70	-194./0	-U.UZ76

					Mantan	
	Original	Current	Period	Fiscal	Variance Favorable	Percent
Category	Total Budget	Total Budget	Activity	Activity	(Unfavorable)	·=
Category	•		·	,		_
E72 - Bond Expense	808,119.23	901,266.71	140,200.61	699,422.01	201,844.70	22.40%
E80 - Fixed Assets	0.00	1,260,384.58	48,842.15	1,128,435.35	131,949.23	10.47% 28.10%
E85 - Interest Expense	92,697.62	80,759.14 6,350,744.89	8,992.81 340,159.58	58,063.38 5,896,160.85	22,695.76 454,584.04	7.16%
Expense Total:	4,892,456.61					
Department: 0600 - Police Surplus (Deficit):	-3,336,392.61	-4,794,680.89	-161,750.07	-3,574,066.23	1,220,614.66	25.46%
Department: 0610 - Police - Dispatch						
Revenue						
R60 - Miscellaneous Revenue	238,000.00	238,000.00	72,366.15	315,884.30	77,884.30	32.72%
Revenue Total:	238,000.00	238,000.00	72,366.15	315,884.30	77,884.30	32.72%
Expense						
E01 - Personnel Expense	704,133.67	704,133.67	43,449.54	581,169.85	122,963.82	1 7.46%
E55 - Professional Services	1,950.00	1,950.00	0.00	0.00	1,950.00	100.00%
E64 - Reimbursement	67,640.00	67,640.00	0.00	66,194.22	1,445.78	2.14%
E80 - Fixed Assets	0.00	23,500.00	0.00	15,617.88	7,882.12	33.54%
Expense Total:	773,723.67	797,223.67	43,449.54	662,981.95	134,241.72	16.84%
Department: 0610 - Police - Dispatch Surplus (Deficit):	-535,723.67	-559,223.67	28,916.61	-347,097.65	212,126.02	37.93%
Department: 0620 - Police - SRO						
Revenue						
R64 - Reimbursement	293,000.00	293,000.00	0.00	296,350.00	3,350.00	1.14%
Revenue Total:	293,000.00	293,000.00	0.00	296,350.00	3,350.00	1.14%
Evnonso						
Expense E01 - Personnel Expense	578,794.00	578,794.00	14,449.27	547,565.53	31,228.47	5.40%
E10 - Building & Grounds Exp	9,600.00	9,600.00	729.79	8,355.62	1,244.38	
E60 - Miscellaneous Expense	2,500.00	2,500.00	0.00	0.00	2,500.00	
Expense Total:	590,894.00	590,894.00	15,179.06	555,921.15	34,972.85	
_	-297,894.00	-297,894.00	-15,179.06	-259,571.15	38,322.85	12.86%
Department: 0620 - Police - SRO Surplus (Deficit):	-237,834.00	-237,034.00	-15,175.00	-255,571.15	30,322.03	12.0070
Department: 0630 - Police - K9						
Expense	1 000 00	1 000 00	1 700 03	1 922 00	-32,09	-1.78%
E30 - Supply Expense	1,800.00	1,800.00	1,796.93 0.00	1,832.09 5,619.39	280.61	
E40 - Operations Expense	5,500.00	5,900.00	0.00	1,245.31	1,354.69	
E55 - Professional Services	3,000.00 10,300.00	2,600.00 10,300.00	1,796.93	8,696.79	1,603.21	
Expense Total:		·	<u> </u>			
Department: 0630 - Police - K9 Total:	10,300.00	10,300.00	1,796.93	8,696.79	1,603.21	15.57%
Fund: 001 - General Fund Surplus (Deficit):	198,075.54	-3,110,017.89	186,136.89	-216,818.63	2,893,199.26	93.03%
Fund: 002 - Sales Tax Fund						
Department: 0100 - Administration						
Revenue						
R10 - Taxes - Sales	5,938,336.00	5,938,336.00	491,277.86	6,193,207.72	254,871.72	4.29%
R85 - Interest Revenue	250.00	250.00	0.00	226.27	-23.73	9.49%
Revenue Total:	5,938,586.00	5,938,586.00	491,277.86	6,193,433.99	254,847.99	4.29%
Expense						
E62 - Intergovernmental Tsfr	5,938,336.00	5,938,336.00	494,861.00	5,938,332.00	4.00	0.00%
Expense Total:	5,938,336.00	5,938,336.00	494,861.00	5,938,332.00	4.00	
·		250.00	····	255,101.99)1,940.80%
Department: 0100 - Administration Surplus (Deficit):	250.00		-3,583.14			
Fund: 002 - Sales Tax Fund Surplus (Deficit):	250.00	250.00	-3,583.14	255,101.99	254,851.99	01,940.80%
Fund: 003 - Franchise Fees Fund						
Department: 0100 - Administration						
Revenue						
R50 - Sale of Services	1,330,000.00	1,260,000.00	87,793.90	1,555,797.54	295,797.54	
R85 - Interest Revenue	300.00	300.00	0.00	249.80	-50.20	
Revenue Total:	1,330,300.00	1,260,300.00	87,793.90	1,556,047.34	295,747.34	23.47%

						Variance	
		Original	Current	Period	Fiscal	Favorable	Percent
Category		Total Budget	Total Budget	Activity	Activity	(Unfavorable)	
Expense							
E62 - Intergovernmental Tsfr		175,000.00	175,000.00	14,583.34	175,000.00	0.00	0.00%
	Expense Total:	175,000.00	175,000.00	14,583.34	175,000.00	0.00	0.00%
Department: 0100 - A	Administration Surplus (Deficit):	1,155,300.00	1,085,300.00	73,210.56	1,381,047.34	295,747.34	-27.25%
Department: 0800 - Street		,,	-,,		_,,,,,,,,,,,,,,,,,,,,,,,,,,,,,,,,,,,,,,		
Expense							
E62 - Intergovernmental Tsfr		649,000.20	649,000.20	53,786.97	645,189.79	3,810.41	0.59%
	Expense Total:	649,000.20	649,000.20	53,786.97	645,189.79	3,810.41	0.59%
C	Department: 0800 - Street Total:	649,000.20	649,000.20	53,786.97	645,189.79	3,810.41	0.59%
Fund: 003 - Franci	hise Fees Fund Surplus (Deficit):	506,299.80	436,299.80	19,423.59	735,857.55	299,557.75	-68.66%
Fund: 005 - Designated Tax Fund Department: 0100 - Administration Revenue			,	25,725.05	,33,837.33	233,337.73	-55.00%
R85 - Interest Revenue		700.00	700.00	0.00	160.23	-539.77	77.11%
	Revenue Total:	700.00	700.00	0.00	160.23	-539.77	77.11%
Departme	nt: 0100 - Administration Total:	700.00	700.00	0.00	160.23	-539.77	77.11%
Department: 0200 - Animal Contro	1						
Revenue							
R10 - Taxes - Sales	_	593,834.00	593,834.00	49,127.79	617,790.00	23,956.00	4.03%
	Revenue Total:	593,834.00	593,834.00	49,127.79	617,790.00	23,956.00	4.03%
Expense							
E62 - Intergovernmental Tsfr	_	593,834.00	593,834.00	49,486.00	593,832.00	2.00	0.00%
	Expense Total:	593,834.00	593,834.00	49,486.00	593,832.00	2.00	0.00%
Department: 0200 - A	Animal Control Surplus (Deficit):	0.00	0.00	-358.21	23,958.00	23,958.00	0.00%
Department: 0400 - Parks							
Revenue							
R10 - Taxes - Sales		593,834.00	593,834.00	49,127.79	619,320.77	25,486.77	4.29%
	Revenue Total:	593,834.00	593,834.00	49,127.79	619,320.77	25,486.77	4.29%
Expense							
E62 - Intergovernmental Tsfr		593,834.00	593,834.00	49,486.00	593,832.00	2.00	0.00%
	Expense Total:	593,834.00	593,834.00	49,486.00	593,832.00	2.00	0.00%
Departmen	t: 0400 - Parks Surplus (Deficit):	0.00	0.00	-358.21	25,488.77	25,488.77	0.00%
Department: 0500 - Fire Revenue							
R10 - Taxes - Sales		1,484,584.00	1,484,584.00	122,819.46	1,548,301.94	63,717.94	4.29%
	Revenue Total:	1,484,584.00	1,484,584.00	122,819.46	1,548,301.94	63,717.94	4.29%
Expense							
E62 - Intergovernmental Tsfr		1,484,584.00	1,484,584.00	123,715.00	1,484,580.00	4.00	0.00%
_	Expense Total:	1,484,584.00	1,484,584.00	123,715.00	1,484,580.00	4.00	0.00%
Departme	ent: 0500 - Fire Surplus (Deficit):	0.00	0.00	-895.54	63,721.94	63,721.94	0.00%
Department: 0600 - Police	, , ,					** , * ==- * *	*****
Revenue R10 - Taxes - Sales		1,484,584.00	1,484,584.00	172 910 46	1 549 201 04	63.717.04	4.300/
NIO - Taxes - Sales	Revenue Total:	1,484,584.00	1,484,584.00	122,819.46 122,819.46	1,548,301.94 1,548,301.94	63,717.94 63,717.94	4.29% 4.29%
Evnance	Westernag Total	2, 10 1,50 1100	2,101,501100	122,013.40	1,545,501.54	03,717.54	4.2370
Expense E62 - Intergovernmental Tsfr		1,484,584.00	1,484,584.00	123,715.00	1,484,580.00	4.00	0.00%
202 Mengovernmental Fall	Expense Total:	1,484,584.00	1,484,584.00	123,715.00	1,484,580.00	4.00	0.00%
Denartment	:: 0600 - Police Surplus (Deficit):	0.00	0.00	-895.54	63,721.94		
·	ovov - r once out plus (vehiclt):	0.00	0.00	-033,34	03,721.94	63,721.94	0.00%
Department: 0800 - Street Revenue							
R10 - Taxes - Sales		1,781,501.00	1,781,501.00	147,383.36	1,857,962.30	76,461.30	4.29%
	Revenue Total:	1,781,501.00	1,781,501.00	147,383.36	1,857,962.30	76,461.30	4.29%
		. , =	. ,	,	, .,	,	

	Original	Current	Period	Fiscal	Variance Favorable	Percent
Category	Total Budget	Total Budget	Activity	Activity	(Unfavorable)	Kemaining
Expense	1 701 501 00	1,781,501.00	148,458.00	1,781,496.00	5.00	0.00%
E62 - Intergovernmental Tsfr Expense Total:	1,781,501.00 1,781,501.00	1,781,501.00	148,458.00	1,781,496.00	5.00	0.00%
Department: 0800 - Street Surplus (Deficit):	0.00	0.00	-1,074.64	76,466.30	76,466.30	0.00%
Fund: 005 - Designated Tax Fund Surplus (Deficit):	700.00	700.00	-3,582.14	253,517.18	252,817.18 3	6.116.74%
	700.00	700.00	*,	200,0=1==	,	
Fund: 007 - Investment Account Department: 0100 - Administration						
Revenue R85 - Interest Revenue	0.00	0.00	116.51	0.00	0.00	0.00%
Revenue Total:	0.00	0.00	116.51	0.00	0.00	0.00%
Expense						
E85 - Interest Expense	0.00	26,000.00	-6,097.65	39,415.85	-13,415.85	-51.60%
Expense Total:	0.00	26,000.00	-6,097.65 	39,415.85	-13,415.85	-51.60%
Department: 0100 - Administration Surplus (Deficit):	0.00	-26,000.00	6,214.16	-39,415.85	-13,415.85	-51.60%
Fund: 007 - Investment Account Surplus (Deficit):	0.00	-26,000.00	6,214.16	-39,415.85	-13,415.85	-51.60%
Fund: 020 - Animal Control Donation Department: 0200 - Animal Control Revenue						
R68 - Donation Revenue	2,500.00	2,500.00	0.00	7,586.85	5,086.85	203.47%
R85 - Interest Revenue	5.00	5.00	0.00	4.39	-0.61	12.20%
Revenue Total:	2,505.00	2,505.00	0.00	7,591.24	5,086.24	203.04%
Expense		5 000 00	0.00	1 (02 72	2 216 70	66.34%
ESS - Professional Services Expense Total:	5,000.00 5, 000.00	5,000.00 5,000.00	0.00	1,683.22 1,683.22	3,316.78 3,316.78	66.34%
<u> </u>		-2,495.00	0.00	5,908.02	8,403.02	336.79%
Department: 0200 - Animal Control Surplus (Deficit):	-2,495.00					336.79%
Fund: 020 - Animal Control Donation Surplus (Deficit):	-2,495.00	-2,495.00	0.00	5,908.02	8,403.02	330./7%
Fund: 030 - Act 1256 of 1995 Court Department: 0300 - Court Revenue						
R40 - Fines & Forfeitures	401,250.00	401,250.00	14,811.67	282,000.84	-119,249.16	29.72%
Revenue Total:	401,250.00	401,250.00	14,811.67	282,000.84	-119,249.16	29.72%
Expense		5 200 00	204.04	4 730 00	461.92	0.000/
E01 - Personnel Expense	5,200.00 396,150.00	5,200.00 396, 1 50.00	394.84 17.507.82	4,738.08 277,262.76	461.92 118,887.24	8.88% 30.01%
E40 - Operations Expense Expense Total:	401,350.00	401,350.00	17,902.66	282,000.84	119,349.16	29.74%
Department: 0300 - Court Surplus (Deficit):	-100.00	-100.00	-3,090.99	0.00	100.00	100.00%
Fund: 030 - Act 1256 of 1995 Court Surplus (Deficit):	-100.00	-100.00	-3,090.99	0.00	100.00	100.00%
, , , , , , , , , , , , , , , , , , , ,	-100.00	-100.00	-3,030.33	0.00	200.00	200.0070
Fund: 031 - Act 1809 of 2001 Court Auto Department: 0300 - Court Revenue						
R40 - Fines & Forfeitures	29,426.00	29,426.00	2,481.00	34,204.90	4,778.90	16.24%
R85 - Interest Revenue	20.00	20.00	0.00	5.07	-14.93	74.65%
Revenue Total:	29,446.00	29,446.00	2,481.00	34,209.97	4,763.97	16.18%
Expense						
E60 - Miscellaneous Expense	40,000.00	40,000.00	4,392.38	26,331.55	13,668.45	34.17%
Expense Total:	40,000.00	40,000.00	4,392.38	26,331.55	13,668.45	34.17%
Department: 0300 - Court Surplus (Deficit):	-10,554.00	-10,554.00	-1,911.38	7,878.42	18,432.42	174.65%
Fund: 031 - Act 1809 of 2001 Court Auto Surplus (Deficit):	-10,554.00	-10,554.00	-1,911.38	7,878.42	18,432.42	174.65%
Fund: 045 - Park 1/8 SalesTax O & M Department: 0400 - Parks Revenue					24.050.05	. 200
R10 - Taxes - Sales	742,292.00	742,292.00	61,409.73	774,150.96	31,858.96	4.29%

					Variance	
Cohomony	Original Total Budget	Current Total Budget	Period	Fiscal	Favorable	Percent
Category	Total Budget	Total Budget	Activity	Activity	(Unfavorable)	•
R85 - Interest Revenue Revenue Total:	30.00 742,322.00	30.00 742,322.00	0.00 61,409.73	23.28 774,174.24	-6.72 31,852.24	22.40%
	742,322.00	742,322.00	61,409.75	774,174.24	31,032.24	4.29%
Expense E62 - Intergovernmental Tsfr	742,292.00	742,292.00	61,858.00	742,296.00	-4.00	0.00%
Expense Total:	742,292.00	742,292.00	61,858.00	742,296.00	-4.00	0.00%
Department: 0400 - Parks Surplus (Deficit):	30.00	30.00	-448.27	31,878.24	31.848.24	06,160.80%
Fund: 045 - Park 1/8 SalesTax O & M Surplus (Deficit):	30.00	30.00	-448.27	31,878.24		06,160.80%
Fund: 051 - Act 833 of 1991 Fire	30.00	30.00	-440.27	31,070.24	31,040.24	70,100.0070
Department: 0500 - Fire						
Revenue R15 - Taxes - Property	20,000.00	20,000.00	0.00	28,908.31	8,908.31	44.54%
R85 - Interest Revenue	15.00	15.00	0.00	6.93	-8.07	53.80%
Revenue Total:	20,015.00	20,015.00	0.00	28,915.24	8,900.24	44.47%
Expense						
E40 - Operations Expense	63,620.00	63,620.00	874.60	21,318.24	42,301.76	66.49%
Expense Total:	63,620.00	63,620.00	874.60	21,318.24	42,301.76	66.49%
Department: 0500 - Fire Surplus (Deficit):	-43,605.00	-43,605.00	-874.60	7,597.00	51,202.00	117.42%
Fund: 051 - Act 833 of 1991 Fire Surplus (Deficit):	-43,605.00	-43,605.00	-874.60	7,597.00	51,202.00	117.42%
Fund: 055 - Fire 3/8 SalesTax						
Department: 0500 - Fire						
Revenue						
R10 - Taxes - Sales	2,226,876.00	2,226,876.00	184,229.21	2,322,452.89	95,576.89	4.29%
R85 - Interest Revenue Revenue Total:	100.00 2,226,976.00	100.00 2,226,976.00	0.00 184,229.21	48.52 2,322,501.41	-51.48 95,525.41	51.48% 4.29%
	2,220,570.00	2,220,370.00	104,225.21	2,322,301.41	93,323.41	4.2370
Expense E62 - Intergovernmental Tsfr	2,226,876.00	2,226,876.00	185,573.00	2,226,876.00	0.00	0.00%
Expense Total:	2,226,876.00	2,226,876.00	185,573.00	2,226,876.00	0.00	0.00%
Department: 0500 - Fire Surplus (Deficit):	100.00	100.00	-1,343.79	95,625.41	95,525.41	5.525.41%
Fund: 055 - Fire 3/8 SalesTax Surplus (Deficit):	100.00	100.00	-1,343.79	95,625.41	95,525.41	
Fund: 061 - Act 918 of 1983 Police	100.00	100.00	2,545.15	33,023.41	33,323.41	,3,323.41/0
Department: 0600 - Police						
Revenue						
R40 - Fines & Forfeitures	15,000.00	15,000.00	1,342.64	16,111.68	1,111.68	7.41%
R85 - Interest Revenue	10.00	10.00	0.00	3.61	-6.39	63.90%
Revenue Total:	15,010.00	15,010.00	1,342.64	16,115.29	1,105.29	7.36%
Expense						
E60 - Miscellaneous Expense	15,010.00	15,010.00	0.00	7,141.77	7,868.23	52.42%
Expense Total:	15,010.00	15,010.00	0.00	7,141.77	7,868.23	52.42%
Department: 0600 - Police Surplus (Deficit):	0.00	0.00	1,342.64	8,973.52	8,973.52	0.00%
Fund: 061 - Act 918 of 1983 Police Surplus (Deficit):	0.00	0.00	1,342.64	8,973.52	8,973.52	0.00%
Fund: 062 - Act 988 of 1991 Emerg Veh Department: 0600 - Police						
Revenue	12.000.00	12,000,00	477.50	F 304 7.	c coo	FF 034/
R40 - Fines & Forfeitures R85 - Interest Revenue	12,000.00 10.00	12,000.00 10.00	177.50 0.00	5,301.74 2.99	-6,698.26 -7.01	55.82% 70.10%
Revenue Total:	12,010.00	12,010.00	177.50	5,304.73	-7.01 -6,705.27	70.10% 55.83 %
Expense	,	,		-, •		
E40 - Operations Expense	12,000.00	25,000.00	6,170.00	11,074.79	13,925.21	55.70%
Expense Total:	12,000.00	25,000.00	6,170.00	11,074.79	13,925.21	55.70%
Department: 0600 - Police Surplus (Deficit):	10.00	-12,990.00	-5,992.50	-5,770.06	7,219.94	55.58%
Fund: 062 - Act 988 of 1991 Emerg Veh Surplus (Deficit):	10.00	-12,990.00	-5,992.50	-5,770.06	7,219.94	55.58%

	Original	Current	Period	Fiscal	Variance Favorable	Percent
Category	Total Budget	Total Budget	Activity	Activity	(Unfavorable)	Kemaining
Fund: 066 - Federal Drug Control Department: 0600 - Police Revenue						
R85 - Interest Revenue	0.00	0.00	0.24	2.91	2.91	0.00%
Revenue Total:	0.00	0.00	0.24	2.91	2.91	0.00%
Department: 0600 - Police Total:	0.00	0.00	0.24	2.91	2.91	0.00%
Fund: 066 - Federal Drug Control Total:	0.00	0.00	0.24	2.91	2.91	
·	0.00	0.00	0.24	2.51	2.51	0.0070
Fund: 068 - State Drug Control Department: 0600 - Police Revenue						
R40 - Fines & Forfeitures	2,500.00	2,500.00	0.00	0.00	-2,500.00	100.00%
R85 - Interest Revenue	5.00	5.00	0.19	2.31	-2.69	53.80%
Revenue Total:	2,505.00	2,505.00	0.19	2.31	-2,502.69	99.91%
Expense E60 - Miscellaneous Expense	2,505.00	2,505.00	0.00	0.00	2,505.00	
Expense Total:	2,505.00	2,505.00	0.00	0.00	2,505.00	100.00%
Department: 0600 - Police Surplus (Deficit):	0.00	0.00	0.19	2.31	2.31	0.00%
Fund: 068 - State Drug Control Surplus (Deficit):	0.00	0.00	0.19	2.31	2.31	0.00%
Fund: 080 - Street Fund Department: 0140 - Stormwater Expense						
E01 - Personnel Expense	260,366.74	263,866.74	25,805.89	284,763.98	-20,897.24	-7.92%
E10 - Building & Grounds Exp	3,024.00	3,024.00	1,017.42	3,821.36	-797.36	
E20 - Vehicle Expense	21,200.00	35,200.00	3,312.09	18,991.56	16,208.44	
E30 - Supply Expense	23,540.00	20,040.00	2,762.84	15,767.40	4,272.60	
E40 - Operations Expense	6,200.00	6,200.00	1,131.16	5,731.07	468.93	
ESS - Professional Services	101,250.00	131,160.00 459,490.74	26,579.89 60,609.29	100,774.43 429,849.80	30,385.57 29,640.94	
Expense Total:	415,580.74					.
Department: 0140 - Stormwater Total:	415,580.74	459,490.74	60,609.29	429,849.80	29,640.94	6.45%
Department: 0800 - Street Revenue						
R10 - Taxes - Sales	456,000.00	456,000.00	49,570.27	595,768.04	139,768.04	30.65%
R15 - Taxes - Property	1,368,000.00	1,468,000.00	142,017.61	1,738,471.83	270,471.83	18.42%
R60 - Miscellaneous Revenue	1,000.00	9,867.05	1,512.24	26,215.75	16,348.70	165.69%
R62 - Intergovernmental Tsfrs	1,781,501.00	1,781,501.00	148,458.00	1,781,496.00	-5.00	
R64 - Reimbursement	725,000.00	725,000.00	0.00	223,456.34	-501,543.66	
R85 - Interest Revenue Revenue Total:	775.00 4,332,276.00	775.00 4,441,143.05	0.00 341,558.12	0.00 4,365,407.96	-775.00 - 75,735.0 9	
Expense E01 - Personnel Expense	1,143,783.81	1,150,067.76	80,748.96	931,675.01	218,392.75	18.99%
E10 - Building & Grounds Exp	104,704.96	104,704.96	15,812.50	106,406.33	-1,701.37	-1.62%
E20 - Vehicle Expense	238,500.00	208,342.34	19,624.37	189,169.10	19,173.24	9.20%
E30 - Supply Expense	388,952.16	407,952.16	87,184.71	377,751.44	30,200.72	
E40 - Operations Expense	516,612.00	383,801.38	8,225.77	187,547.50	196,253.88	
ESS - Professional Services	330,500.04	353,357.02	28,396.87	305,660.46	47,696.56	
E60 - Miscellaneous Expense	22,285.00	22,285.00 2,898,793.15	-11,240.41 506,297.36	53,500.93 1,685,510.30	-31,215.93 1,213,282.85	
E80 - Fixed Assets E90 - Construction Projects	1,823,000.00 600,000.00	741,170.45	14,206.50	449,256.76	291,913.69	
Expense Total:	5,168,337.97	6,270,474.22	749,256.63	4,286,477.83	1,983,996.39	
Department: 0800 - Street Surplus (Deficit):	-836,061.97	-1,829,331.17	-407,698.51	78,930.13	1,908,261.30	104.31%
Fund: 080 - Street Fund Surplus (Deficit):	-1,251,642.71	-2,288,821.91	-468,307.80	-350,919.67	1,937,902.24	

	.				Variance	_
Category	Original Total Budget	Current Total Budget	Period Activity	Fiscal Activity	Favorable (Unfavorable)	Percent Remaining
Fund: 090 - Long Term Governmental Capital Asset Fund Department: 0000 - Administration						_
Expense E80 - Fixed Assets	0.00	0.00	215.016.14	717.062.03	717.062.02	0.000
Expense Total:	0.00	0.00	-215,016.14 -215,016.14	-717,963.93 - 717,963.93	717,963.93 717,963.93	0.00%
Department: 0000 - Administration Total:	0.00	0.00	-215,016.14	-717,963.93	717,963.93	0.00%
Department: 0800 - Street Expense		•		, 27,000.00	, 1,,505.55	0.0070
E80 - Fixed Assets	0.00	0.00	0.00	1,269.01	-1,269.01	0.00%
Expense Total:	0.00	0.00	0.00	1,269.01	-1,269.01	0.00%
Department: 0800 - Street Total:	0.00	0.00	0.00	1,269.01	-1,269.01	0.00%
Fund: 090 - Long Term Governmental Capital Asset Fund Total:	0.00	0.00	-215,016.14	-716,694.92	716,694.92	0.00%
Fund: 110 - Special Redemp - 2016 Bond Department: 0000 - Administration Expense						
E62 - Intergovernmental Tsfr	0.00	375,000.00	0.00	1,700,000.00	-1,325,000.00	-353.33%
Expense Total:	0.00	375,000.00	0.00	1,700,000.00	-1,325,000.00	-353.33%
Department: 0000 - Administration Total:	0.00	375,000.00	0.00	1,700,000.00	-1,325,000.00	-353.33%
Department: 0100 - Administration Revenue						
R62 - Intergovernmental Tsfrs R85 - Interest Revenue	375,000.00 0.00	1,001,000.00 0.00	2,158.73 4,627.45	1,700,504.46	699,504.46	69.88%
Revenue Total:	375,000.00	1,001,000.00	6,786.18	14,011.75 1,714,516.21	14,011.75 713,516.21	0.00% 71.28 %
Department: 0100 - Administration Total:	375,000.00	1,001,000.00	6,786.18	1,714,516.21	713,516.21	71.28%
Fund: 110 - Special Redemp - 2016 Bond Surplus (Deficit):	375,000.00	626,000.00	6,786.18	14,516.21	-611,483.79	97.68%
Fund: 113 - Debt Service Reserve Fund Department: 0100 - Administration Revenue	·	·	·	- 7,5-2-3-2	011, 100113	33070
R85 - Interest Revenue Revenue Total:	0.00 0.00	6,000.00	2,158.73	8,980.69	2,980.69	49.68%
Expense		6,000.00	2,158.73	8,980.69	2,980.69	49.68%
E62 - Intergovernmental Tsfr Expense Total:	0.00 0.00	6,000.00 6,000.00	2,158.73 2,158.73	8,980.69 8,980.69	-2,980.69	-49.68%
Department: 0100 - Administration Surplus (Deficit):					-2,980.69	-49.68%
	0.00	0.00	0.00	0.00	0.00	0.00%
Fund: 113 - Debt Service Reserve Fund Surplus (Deficit): Fund: 114 - 2016 Bond Fund Department: 0000 - Administration Revenue	0.00	0.00	0.00	0.00	0.00	0.00%
R62 - Intergovernmental Tsfrs	0.00	750,000.00	0.00	1,700,000.00	950,000.00	126.67%
Revenue Total:	0.00	750,000.00	0.00	1,700,000.00	950,000.00	126.67%
Expense E72 - Bond Expense	700,950.00	1,346,950.00	1,356,265.62	2,703,100.00	-1,356,150.00	-100.68%
E85 - Interest Expense	778,975.00	778,975.00	677,575.01	677,575.01	101,399.99	13.02%
Expense Total:	1,479,925.00	2,125,925.00	2,033,840.63	3,380,675.01	-1,254,750.01	-59.02%
Department: 0000 - Administration Surplus (Deficit):	-1,479,925.00	-1,375,925.00	-2,033,840.63	-1,680,675.01	-304,750.01	-22.15%
Department: 0100 - Administration Revenue						
R10 - Taxes - Sales	2,969,168.00	2,969,168.00	245,638.93	3,096,603.87	127,435.87	4.29%
Revenue Total:	2,969,168.00	2,969,168.00	245,638.93	3,096,603.87	127,435.87	4.29%
Department: 0100 - Administration Total:	2,969,168.00	2,969,168.00	245,638.93	3,096,603.87	127,435.87	4.29%

	Original	Current	Period	Fiscal	Variance Favorable	Percent
Category	Total Budget	Total Budget	Activity	Activity	(Unfavorable)	Remaining
Department: 0400 - Parks Revenue						
R85 - Interest Revenue	0.00	0.00	2,494.36	9,473.69	9,473.69	0.00%
Revenue Total:	0.00	0.00	2,494.36	9,473.69	9,473.69	0.00%
Expense				4 404 500 77	76.00	0.000/
E62 - Intergovernmental Tsfr Expense Total:	375,000.00 375,000.00	1,691,600.00 1,691,600.00	0.00	1,691,523.77 1,691,523.77	76.23 76.23	0.00%
·	-375,000.00		2,494.36	-1,682,050.08	9,549.92	0.56%
Department: 0400 - Parks Surplus (Deficit):		-1,691,600.00	-1,785,707.34	-266,121.22	-167,764.22	
Fund: 114 - 2016 Bond Fund Surplus (Deficit):	1,114,243.00	-98,357.00	-1,765,707.54	-200,121.22	*107,704.22	-170.3770
Fund: 167 - 2022 Amend 78 Department: 0100 - Administration Revenue						
R10 - Taxes - Sales	0.00	925,000.01	-100,151.27	301,526.35	-623,473.66	
Revenue Total:	0.00	925,000.01	-100,151.27	301,526.35	-623,473.66 	
Department: 0100 - Administration Total:	0.00	925,000.01	-100,151.27	301,526.35	-623,473.66	
Fund: 167 - 2022 Amend 78 Total:	0.00	925,000.01	-100,151.27	301,526.35	-623,473.66	67.40%
Fund: 185 - Street Bond 2016 DS Department: 0800 - Street Revenue						
R62 - Intergovernmental Tsfrs	649,000.20	649,000.20	57,245.41	648,653.97	-346.23	
R85 - Interest Revenue	0.00	0.00	535.27	1,791.85	1,791.85 1,445.62	-
Revenue Total:	649,000.20	649,000.20	57,780.68	650,445.82	1,443.02	0.2276
Expense	639,501.76	639,501.76	83.33	639,493.72	8.04	0.00%
E72 - Bond Expense Expense Total:	639,501.76	639,501.76	83.33	639,493.72	8.04	
Department: 0800 - Street Surplus (Deficit):	9,498.44	9,498.44	57,697.35	10,952.10	1,453.66	-15.30%
Fund: 185 - Street Bond 2016 DS Surplus (Deficit):	9,498.44	9,498.44	57,697.35	10,952.10	1,453.66	-15.30%
Fund: 186 - Street Bond 2016 DSR Department: 0800 - Street	,	·				
Revenue R85 - Interest Revenue	0.00	0.00	863.75	3,464.18	3,464.18	0.00%
Revenue Total:	0.00	0.00	863.75	3,464.18	3,464.18	0.00%
Expense						
E62 - Intergovernmental Tsfr	0.00	10.00	3,458.44	3,464.18		34,541.80%
Expense Total:	0.00	10.00	3,458.44	3,464.18		34,541.80%
Department: 0800 - Street Surplus (Deficit):	0.00	-10.00	-2,594.69	0.00	10.00	
Fund: 186 - Street Bond 2016 DSR Surplus (Deficit):	0.00	-10.00	-2,594.69	0.00	10.00	100.00%
Fund: 187 - 2016 Street Construction Fund Department: 0800 - Street Revenue						
R85 - Interest Revenue	0.00	0.00	11,645.23	62,454.18	62,454.18	
Revenue Total:	0.00	0.00	11,645.23	62,454.18	62,454.18	0.00%
Expense	0.000.000.00	2 000 000 00	402 025 65	2 121 401 02	1 131 401 03	3 -56.57%
E90 - Construction Projects Expense Total:	2,000,000.00 2,000,000.00	2,000,000.00 2,000,000.00	403,825.65 403,825.65	3,131,481.83 3,131,481.83	-1,131,481.83 -1,131,481.83	
	-2,000,000.00	-2,000,000.00	-392,180.42	-3,069,027.65	-1,069,027.65	
Department: 0800 - Street Surplus (Deficit):		-2,000,000.00	-392,180.42	-3,069,027.65	-1,069,027.65	
Fund: 187 - 2016 Street Construction Fund Surplus (Deficit):	-2,000,000.00	-2,000,000.00	-332,100.42	-5,000,027.03	1,000,02710.	, JJ:4470
Fund: 500 - Water Fund Department: 0140 - Stormwater Revenue						
R50 - Sale of Services	308,000.00	308,000.00	25,163.00	312,895.89	4,895.89	
Revenue Total:	308,000.00	308,000.00	25,163.00	312,895.89	4,895.89	1.59%

						Marianaa	
		Original	Current	Period	Fiscal	Variance Favorable	Percent
Category		Total Budget	Total Budget	Activity	Activity	(Unfavorable)	
						(omarorable)	соп.пп.в
Expense							
E62 - Intergovernmental Tsfr	F	308,000.00	308,000.00	48,168.00	332,275.79	-24,275.79	-7.88%
	Expense Total:	308,000.00	308,000.00	48,168.00	332,275.79	-24,275.79	-7.88%
Department: 014	10 - Stormwater Surplus (Deficit):	0.00	0.00	-23,005.00	-19,379.90	-19,379.90	0.00%
Department: 0900 - Water							
Revenue							
R50 - Sale of Services		4,814,498.00	4,814,498.00	358,160.66	4,588,747.25	-225,750.75	4.69%
R60 - Miscellaneous Revenue		0.00	9,500.00	-37,298.12	2,047,920.60	2,038,420.60	
R62 - Intergovernmental Tsfrs	i e	0.00	3,500,000.00	43,155.30	3,559,825.30	59,825.30	1.71%
	Revenue Total:	4,814,498.00	8,323,998.00	364,017.84	10,196,493.15	1,872,495.15	22.50%
Expense				•		•••••	
E01 - Personnel Expense		0.00	1,008,212.52	68,954.18	962,971.79	45 240 72	4.400/
E10 - Building & Grounds Exp		0.00	140,777.12	8,304.36	103,590.53	45,240.73	4.49%
E20 - Vehicle Expense		0.00	124,428.43	13,953.81	131,783.57	37,186.59 -7,355.14	26.42% -5.9 1 %
E30 - Supply Expense		0.00	1,819,723.96	130,780.00	1,469,823.19	349,900.77	19.23%
E40 - Operations Expense		66,000.00	501,372.00	50,695.13	525,784.00	-24,412.00	-4.87%
E55 - Professional Services		0.00	124,406.08	36,563.10	113,986.49	10,419.59	8.38%
E60 - Miscellaneous Expense		1,000.00	54,430.00	-26,611.18	53,929.84	500.16	0.92%
E62 - Intergovernmental Tsfr		3,535,000.00	3,632,000.00	-199,019.56	3,222,606.47	409,393.53	11.27%
E72 - Bond Expense		0.00	48,999.96	3,558.52	44,599.70	4,400.26	8.98%
E80 - Fixed Assets		0.00	1,133,078.75	281,141.27	747,371.38	385,707.37	34.04%
E85 - Interest Expense		0.00	180,665.00	9,405.69	85,843.99	94,821.01	52.48%
	Expense Total:	3,602,000.00	8,768,093.82	377,725.32	7,462,290.95	1,305,802.87	14.89%
Denartmen	nt: 0900 - Water Surplus (Deficit):	1,212,498.00	-444,095.82	-13,707.48			715.68%
•	ic. 0300 - water 3dipius (bencit).	1,212,438.00	-444,055.62	-13,707.40	2,734,202.20	3,178,298.02	/15.08%
Department: 0950 - Wastewater							
Revenue							
R50 - Sale of Services		5,577,537.00	5,577,537.00	425,316.78	4,307,632.87	-1,269,904.13	22.77%
R60 - Miscellaneous Revenue		50,100.00	50,100.00	1,955.25	58,850.00	8,750.00	17.47%
	Revenue Total:	5,627,637.00	5,627,637.00	427,272.03	4,366,482.87	-1,261,154.13	22.41%
Expense							
E62 - Intergovernmental Tsfr		4,114,000.00	4,114,000.00	271,164.00	4,064,628.00	49,372.00	1.20%
	Expense Total:	4,114,000.00	4,114,000.00	271,164.00	4,064,628.00	49,372.00	1.20%
Department: 095	0 - Wastewater Surplus (Deficit):	1,513,637.00	1,513,637.00	156,108.03	301,854.87	-1,211,782.13	80.06%
Fund: SC	00 - Water Fund Surplus (Deficit):	2,726,135.00	1,069,541.18	119,395.55	3,016,677.17		
	Trater rand sarpius (Benek).	2,720,133.00	1,005,541.10	119,393.33	3,010,077.17	1,947,135.99	-182.05%
Fund: 510 - Wastewater Fund							
Department: 0900 - Water							
Expense		20.440.00					
E60 - Miscellaneous Expense	Foregoe Takel	38,110.00	0.00	0.00	0.00	0.00	0.00%
	Expense Total:	38,110.00	0.00	0.00	0.00	0.00	0.00%
I	Department: 0900 - Water Total:	38,110.00	0.00	0.00	0.00	0.00	0.00%
Department: 0950 - Wastewater							
Revenue							
R60 - Miscellaneous Revenue		0.00	0.00	5,901.93	1,124,739.07	1,124,739.07	0.00%
R62 - Intergovernmental Tsfrs		4,064,000.00	4,064,000.00	0.00	3,475,000.00	-589,000.00	14.49%
	Revenue Total:	4,064,000.00	4,064,000.00	5,901.93	4,599,739.07	535,739.07	13.18%
Expense							
E01 - Personnel Expense		1,934,051.26	1,934,857.51	139,551.66	1,431,790.86	503,066.65	26.00%
E10 - Building & Grounds Exp		620,232.08	698,232.08	66,384.14	721,585.27	-23,353.19	-3.34%
E20 - Vehicle Expense		161,868.00	161,836.61	18,616.90	160,950.15	886.46	0.55%
E30 - Supply Expense		747,264.96	731,658.61	154,494.65	665,388.22	66,270.39	9.06%
E40 - Operations Expense		374,144.00	224,144.00	2,555.57	43,354.44	180,789.56	80.66%
ESS - Professional Services		89,500.00	110,500.00	16,099.60	107,292.94	3,207.06	2.90%
E60 - Miscellaneous Expense		66,060.00	66,060.00	-29,214.23	33,320.16	32,739.84	49.56%
E62 - Intergovernmental Tsfr		120,000.00	120,000.00	0.00	99,693.77	20,306.23	16.92%
-		•	•		, =:::	,	

					Variance	
	Original	Current	Period	Fiscal	Favorable	Percent
Category	Total Budget	Total Budget	Activity	Activity	(Unfavorable)	Remaining
E72 - Bond Expense	66,999.96	66,999.96	4,792.88	59,967.72	7,032.24	10.50%
E80 - Fixed Assets	5,972,950.00	4,071,280.86	600,246.87	1,318,978.28	2,752,302.58	67.60%
E85 - Interest Expense	226,808.00	226,808.00	7,294.71	94,333.30	132,474.70	58.41%
Expense Total:	10,379,878.26	8,412,377.63	980,822.75	4,736,655.11	3,675,722.52	43.69%
Department: 0950 - Wastewater Surplus (Deficit):	-6,315,878.26	-4,348,377.63	-974,920.82	-136,916.04	4,211,461.59	96.85%
Fund: 510 - Wastewater Fund Surplus (Deficit):	-6,353,988.26	-4,348,377.63	-974,920.82	-136,916.04	4,211,461.59	96.85%
Fund: 515 - Stormwater Utility Fund						
Department: 0140 - Stormwater						
Revenue						
R60 - Miscellaneous Revenue	0.00	0.00	-75,284.00	172,071.27	172,071.27	0.00%
R62 - Intergovernmental Tsfrs	308,000.00	308,000.00	123,452.00	332,275.79	24,275.79	7.88%
R64 - Reimbursement	0.00	150,000.00	0.00	150,000.00	0.00	0.00%
R85 - Interest Revenue	0.00	0.00	0.00	58.79 654,405.85	58.79	0.00% 42.88%
Revenue Total:	308,000.00	458,000.00	48,168.00	654,405.65	196,405.85	42.00%
Expense						
E80 - Fixed Assets	684,000.00	2,093,446.43	0.00	353,369.31	1,740,077.12	83.12%
Expense Total:	684,000.00	2,093,446.43	0.00	353,369.31	1,740,077.12	83.12%
Department: 0140 - Stormwater Surplus (Deficit):	-376,000.00	-1,635,446.43	48,168.00	301,036.54	1,936,482.97	118.41%
Fund: 515 - Stormwater Utility Fund Surplus (Deficit):	-376,000.00	-1,635,446.43	48,168.00	301,036.54	1,936,482.97	118.41%
Fund: 525 - Depreciation - WW						
Department: 0950 - Wastewater						
Revenue						
R60 - Miscellaneous Revenue	0.00	0.00	45,198.44	124,469.13	124,469.13	0.00%
R62 - Intergovernmental Tsfrs	217,000.00	217,000.00	0.00	176,371.11	-40,628.89	18.72%
Revenue Total:	217,000.00	217,000.00	45,198.44	300,840.24	83,840.24	38.64%
Department: 0950 - Wastewater Total:	217,000.00	217,000.00	45,198.44	300,840.24	83,840.24	38.64%
Fund: 525 - Depreciation - WW Total:	217,000.00	217,000.00	45,198.44	300,840.24	83,840.24	38.64%
Fund: 535 - Sub-Div Impact WW						
Department: 0950 - Wastewater						
Revenue						
R85 - Interest Revenue	0.00	0.00	0.00	1.76	1.76	
Revenue Total:	0.00	0.00	0.00	1.76	1.76	0.00%
Department: 0950 - Wastewater Total:	0.00	0.00	0.00	1.76	1.76	0.00%
Fund: 535 - Sub-Div Impact WW Total:	0.00	0.00	0.00	1.76	1.76	0.00%
Fund: 550 - Impact - Water						
Department: 0900 - Water						
Revenue						
R20 - Licenses Permits & Fees	0.00	0.00	-2,628.00	22,446.00	22,446.00	0.00%
R62 - Intergovernmental Tsfrs	35,000.00	35,000.00	25,074.00	57,342.00	22,342.00	63.83%
R85 - Interest Revenue	0.00	0.00	0.00	15.66	15.66	0.00%
Revenue Total:	35,000.00	35,000.00	22,446.00	79,803.66	44,803.66	128.01%
Department: 0900 - Water Total:	35,000.00	35,000.00	22,446.00	79,803.66	44,803.66	128.01%
Fund: 550 - Impact - Water Total:	35,000.00	35,000.00	22,446.00	79,803.66	44,803.66	128.01%
·	•					
Fund: 555 - Impact - WW Department: 0950 - Wastewater						
Revenue						
R20 - Licenses Permits & Fees	0.00	0.00	-14,000.00	4,500.00	4,500.00	0.00%
R62 - Intergovernmental Tsfrs	50,000.00	50,000.00	18,500.00	51,800.00	1,800.00	
R85 - Interest Revenue	0.00	0.00	0.00	18.64	18.64	
Revenue Total:	50,000.00	50,000.00	4,500.00	56,318.64	6,318.64	
Department: 0950 - Wastewater Total:	50,000.00	50,000.00	4,500.00	56,318.64	6,318.64	12.64%
•	·	50,000.00	4,500.00	56,318.64	6,318.64	
Fund: 555 - Impact - WW Total:	50,000.00	50,000.00	4,500.00	30,318.04	0,310.04	12.04%

- ,	Outstant	•			Variance	
Category	Original Total Budget	Current Total Budget	Period Activity	Fiscal Activity	Favorable (Unfavorable)	
Fund: 560 - Salem Royalty Department: 0900 - Water Revenue				,	(omassies)	remaning
R85 - Interest Revenue	0.00	0.00	0.00	1.79	1.79	0.00%
Revenue Total:	0.00	0.00	0.00	1.79	1.79	
Expense						
E62 - Intergovernmental Tsfr	0.00	43,153.30	0.00	43,155.30	-2.00	0.00%
Expense Total:	0.00	43,153.30	0.00	43,155.30	-2.00	
Department: 0900 - Water Surplus (Deficit):	0.00	-43,153.30	0.00	-43,153.51	-0.21	0.00%
Fund: 560 - Salem Royalty Surplus (Deficit):	0.00	-43,153.30	0.00	-43,153.51	-0.21	0.00%
Fund: 604 - W/WW Ref Rev 2017 8d Fr Department: 0000 - Administration Revenue		13,133.130	0.00	45,235.51	0.21	0.00%
R62 - Intergovernmental Tsfrs	575,000.00	575,000.00	2,797.17	529,428.09	-45,571.91	7.93%
R85 - Interest Revenue	0.00	0.00	1,373.84	3,745.59	3,745.59	0.00%
Revenue Total:	575,000.00	575,000.00	4,171.01	533,173.68	-41,826.32	7.27%
Expense						
E62 - Intergovernmental Tsfr	575,000.00	575,000.00	565,558.13	616,116.26	-41,116.26	-7.15%
E72 - Bond Expense	2,000.04	2,000.04	166.67	2,000.04	0.00	0.00%
Expense Total:	577,000.04	577,000.04	565,724.80	618,116.30	-41,116.26	-7.13%
Department: 0000 - Administration Surplus (Deficit):	-2,000.04	-2,000.04	-561,553.79	-84,942.62	-82,942.58	-4,147.05%
Fund: 604 - W/WW Ref Rev 2017 Bd Fr Surplus (Deficit):	-2,000.04	-2,000.04	-561,553.79	-84,942.62	-82,942.58	-4,147.05%
Fund: 606 - W/WW Ref Rev Bonds 2017 DSR Department: 0000 - Administration Revenue						
R85 - Interest Revenue	0.00	0.00	697.44	2,797.17	2,797.17	0.00%
Revenue Total:	0.00	0.00	697.44	2,797.17	2,797.17	0.00%
Expense						
E62 - Intergovernmental Tsfr	0.00	0.00	2,797.17	2,797.17	-2,797.17	0.00%
Expense Total:	0.00	0.00	2,797.17	2,797.17	-2,797.17	0.00%
Department: 0000 - Administration Surplus (Deficit):	0.00	0.00	-2,099.73	0.00	0.00	0.00%
Fund: 606 - W/WW Ref Rev Bonds 2017 DSR Surplus (Deficit):	0.00	0.00	-2,099.73	0.00	0.00	0.00%
Fund: 700 - A/P Tax Commission Department: 0150 - A/P Tax Commission Revenue						
R85 - Interest Revenue	0.00	0.00	143.94	1,214.43	1,214.43	0.00%
Revenue Total:	0.00	0.00	143.94	1,214.43	1,214.43	0.00%
Expense						
E60 - Miscellaneous Expense	232,000.00	232,000.00	0.00	0.00	232,000.00	100.00%
Expense Total:	232,000.00	232,000.00	0.00	0.00	232,000.00	100.00%
Department: 0150 - A/P Tax Commission Surplus (Deficit):	-232,000.00	-232,000.00	143.94	1,214.43	233,214.43	100.52%
Fund: 700 - A/P Tax Commission Surplus (Deficit):	-232,000.00	-232,000.00	143.94	1,214.43	233,214.43	100.52%
Report Surplus (Deficit):	-5,040,043.23	-10,484,508.77	-3,575,873.36	1,988,839.32	12,473,348.09	118.97%

Fund Summary

					Variance	
	Original	Current	Period	Fiscal	Favorable	
Fund	Total Budget	Total Budget	Activity	Activity	(Unfavorable)	
001 - General Fund	198,075.54	-3,110,017.89	186,136.89	-216,818.63	2,893,199.26	
002 - Sales Tax Fund	250.00	250.00	-3,583.14	255,101.99	254,851.99	
003 - Franchise Fees Fund	506,299.80	436,299.80	19,423.59	735,857.55	299,557.75	
005 - Designated Tax Fund	700.00	700.00	-3,582.14	253,517.18	252,817.18	
007 - Investment Account	0.00	-26,000.00	6,214.16	-39,415.85	-13,415.85	
020 - Animal Control Donation	-2,495.00	-2,495.00	0.00	5,908.02	8,403.02	
030 - Act 1256 of 1995 Court	-100.00	-100.00	-3,090.99	0.00	100.00	
031 - Act 1809 of 2001 Court Autc	-10,554.00	-10,554.00	-1,911.38	7,878.42	18,432.42	
045 - Park 1/8 SalesTax O & M	30.00	30.00	-448.27	31,878.24	31,848.24	
051 - Act 833 of 1991 Fire	-43,605.00	-43,605.00	-874.60	7,597.00	51,202.00	
055 - Fire 3/8 SalesTax	100.00	100.00	-1,343.79	95,625.41	95,525.41	
061 - Act 918 of 1983 Police	0.00	0.00	1,342.64	8,973.52	8,973.52	
062 - Act 988 of 1991 Emerg Veh	10.00	-12,990.00	-5,992.50	-5,770.06	7,219.94	
066 - Federal Drug Control	0.00	0.00	0.24	2.91	2.91	
068 - State Drug Control	0.00	0.00	0.19	2.31	2.31	
080 - Street Fund	-1,251,642.71	-2,288,821.91	-468,307.80	-350,919.67	1,937,902.24	
090 - Long Term Governmental Ca	0.00	0.00	215,016.14	716,694.92	716,694.92	
110 - Special Redemp - 2016 Bonc	375,000.00	626,000.00	6,786.18	14,516.21	-611,483.79	
113 - Debt Service Reserve Fund	0.00	0.00	0.00	0.00	0.00	
114 - 2016 Bond Fund	1,114,243.00	-98,357.00	-1,785,707.34	-266,121.22	-167,764.22	
167 - 2022 Amend 78	0.00	925,000.01	-100,151.27	301,526.35	-623,473.66	
185 - Street Bond 2016 DS	9,498.44	9,498.44	57,697.35	10,952.10	1,453.66	
186 - Street Bond 2016 DSR	0.00	-10.00	-2,594.69	0.00	10.00	
187 - 2016 Street Construction Fu	-2,000,000.00	-2,000,000.00	-392,180.42	-3,069,027.65	-1,069,027.65	
500 - Water Fund	2,726,135.00	1,069,541.18	119,395.55	3,016,677.17	1,947,135.99	
510 - Wastewater Fund	-6,353,988.26	-4,348,377.63	-974,920.82	-136,916.04	4,211,461.59	
515 - Stormwater Utility Fund	-376,000.00	-1,635,446.43	48,168.00	301,036.54	1,936,482.97	
525 - Depreciation - WW	217,000.00	217,000.00	45,198.44	300,840.24	83,840.24	
535 - Sub-Div Impact WW	0.00	0.00	0.00	1.76	1.76	
550 - Impact - Water	35,000.00	35,000.00	22,446.00	79,803.66	44,803.66	
555 - Impact - WW	50,000.00	50,000.00	4,500.00	56,318.64	6,318.64	
560 - Salem Royalty	0.00	-43,153.30	0.00	-43,153.51	-0.21	
604 - W/WW Ref Rev 2017 Bd Fr	-2,000.04	-2,000.04	-561,553.79	-84,942.62	-82,942.58	
606 - W/WW Ref Rev Bonds 2017	0.00	0.00	-2,099.73	0.00	0.00	
700 - A/P Tax Commission	-232,000.00	-232,000.00	143.94	1,214.43	233,214.43	
Report Surplus (Deficit):	-5,040,043.23	-10,484,508.77	-3,575,873.36	1,988,839.32	12,473,348.09	

RESOLUT	ION NO	. 2023
---------	--------	--------

A RESOLUTION PROVIDING FOR THE ADOPTION OF AN AMENDED BUDGET FOR THE CITY OF BRYANT FOR THE TWELVE MONTH PERIOD BEGINNING JANUARY 1, 2022 AND ENDING DECEMBER 31, 2022

WHEREAS, the City of Bryant, Arkansas adopted a budget for The City of Bryant on December 14, 2021, recorded as Resolution 2021-32, and

WHEREAS, the City of Bryant, Arkansas, desires to amend said Budget for Fiscal Year 2022 as attached.

NOW, THEREFORE, BE IT RESOLVED BY THE CITY COUNCIL OF BRYANT, ARKANSAS THAT:

Section This resolution (with attachment) shall be known as the amended budget resolution for the City of Bryant,

1. Arkansas, for the twelve (12) month period beginning January 1, 2022 and ending December 31, 2022.

Investment Fund - ARPA
 General Fund - Courts
 Bond Funds Govt
 Utility Bond Fund 604
 14,000.00
 12,000.00
 42,000.00

Section The amended city budget for the calendar year 2022 is hereby amended and adopted to read as attached.

2.

PASSED AND APPROVED this 31st day of January, 2023.

APPROVED:	
	ATTEST:
Allen E. Scott, Mayor	
	Mark Smith, City Clerk

001-0100-5104		increase
001-0100-5040	-1000	
001-0100-5300	1000	
001-0100-5040	-1000	
001-0100-5515	17500	Election
001-0100-5586	-17500	
001-0110-5608	43000	
001-0110-5810	-43000	
001-0120-5200	1100	
001-0120-5350	-1100	
001-0160-5200	410	
001-0160-5055	-410	
001-0160-5322	50	
001-0160-5608	-50	
001-0160-5808	1500	
001-0160-5608	-1500	
001-0200-5592	600	
001-0200-5480	-600	
001-0200-5604	2600	
001-0200-5480	-2600	
001-0200-5808	650	
001-0200-5480	-650	
001-0300-5038		Paid to finish it out
001-0300-5102	-10000	
001-0400-5145	75	
001-0400-5210	-75	
001-0400-5586	800	
001-0400-5210	-800	
001-0400-5840		Starting Fire offset
001-0430-5001	62000	
001-0430-5110	21000	
001-0430-5130	7000	
001-0430-5586	14000	
001-0500-5000		Fire offsetting Parks
001-0500-5200	3500	
001-0500-5102	-3500	
001-0600-5120	3500	
001-0600-5604	-3500	
001-0600-5210	17000	
001-0600-5604	-17000	
001-0600-5705	200	
001-0600-5604	-200	
001-0630-5306	35	
001-0630-5500	-35	-
Total Sum	12000	Court Retirement pay out is the remainder

007-0100-5855	14000	Unrealized
080-0140-5000	21000	
080-0140-5116	1000	
080-0140-5571	-22000	
080-0800-5110	2000	
080-0800-5608	32000	
080-0800-5571	-34000	
110-0000-5626	1325000	
110-0100-4623	-700000	increase to revenues double check sheet
113-0100-4850	-3000	increase to revenues double check sheet
113-0100-5626	3000	
114-0000-5722		Review after posted adjustments
500-0900-5200	7600	
500-0900-5360	-7600	
500-0900-5475	24500	
500-0900-5360	-24500	
510-0950-5110	23500	
510-0950-5322	-23500	
604-0000-5626	42000	

RESOL	HTI	ON	NO	2023
KESUL	UI	UN.	NU.	20123

A RESOLUTION PROVIDING FOR THE ADOPTION OF AN AMENDED BUDGET FOR THE CITY OF BRYANT FOR THE TWELVE MONTH PERIOD BEGINNING JANUARY 1, 2023 AND ENDING DECEMBER 31, 2023

WHEREAS, the City of Bryant, Arkansas adopted a budget for The City of Bryant on December 13, 2022, recorded as Resolution 2022-36, and

WHEREAS, the City of Bryant, Arkansas, desires to amend said Budget for Fiscal Year 2023 as attached.

NOW, THEREFORE, BE IT RESOLVED BY THE CITY COUNCIL OF BRYANT, ARKANSAS THAT:

Section This resolution (with attachment) shall be known as the amended budget resolution for the City of Bryant,

Arkansas, for the twelve (12) month period beginning January 1, 2023 and ending December 31, 2023.

٠	General Fund	678,110.07
•	Street Fund	1,602,149.00
•	Fire 51 Fund	36,702.05
•	Utility Revenue Fund 500 Water	3,398,385.74
•	Utility Fund WW	1,043,372.65
•	Stormwater Fund	2 438 322 25

Section The amended city budget for the calendar year 2023 is hereby amended and adopted to read as attached.

2.

PASSED AND APPROVED this 31th day of January, 2023.

APPROVED:	
	ATTEST:
Allen E. Scott, Mayor	
	Mark Smith, City Clerk

Info. Info. Non Roll 5+ years in Service for Clerk per Ordinance Non Roll Increasing to cover current Work Comp Bill 3 Transformer and panel upgrade. Adjustment Non Roll Reclass to Animal for Veh Ins rest could be used when IT gets a vehicle Non Roll IT Used Vehicle 2 1094 - Motorola Solutions Non Roll Increasing to cover current Work Comp Bill 2 AML Ins Non Roll Increasing to cover current Work Comp Bill	2 AML Ins Non Roll Increasing to cover current Work Comp Bill Non Roll Increasing to cover current AML Vehicle Insurance 5 0488 - Mwi Veterinary Supply 3 PURCHASE OF FLEET SUV FORD EXP Adjustment Non Roll Increasing to cover current Work Comp Bill Non Roll Increasing to cover current Work Comp Bill Non Roll Increasing to cover current Work Comp Bill S 3138 - ACS Playground Adventures, Inc. S 3683 - Bascon General Contractors, LLC Non Roll Mills Outdoor Matching Grant Non Roll Increasing to cover current Work Comp Bill S 0694 - Walden Chemical, Inc./Blue Water Pools Non Roll Increasing to cover current Work Comp Bill S 0694 - Walden Chemical, Inc./Blue Water Pools Non Roll Increasing to cover current Work Comp Bill S 0694 - Walden Chemical, Inc./Blue Water Pools AML Ins 2 AML Ins 3 CONDITIONAL CONDITI	Non Roll Resue Task Force PPE (non Cap) 2 1094 - Motorola Solutions 3 replacing counters and cabinets at HQ Adjustment Non Roll Bottom floor of PD to be painted 2 AML Ins 2 AML Ins 2 AML Ins 2 AML Ins 1 Motorola 1 Motorola 1 Motorola 1 Motorola 1 Motorola 2 AML Ins 5 1094 - Motorola Solutions 1 Motorola 1 Motorola 1 Motorola 2 AML Ins 5 2104 - Municipal Emergency Services Inc. Non Roll Increasing to cover current Work Comp Bill Non Roll Increasing to cover current Work Comp Bill 3 Repair 2017 Ram 2500 Vin # 53581 AML Claim 2201195 Non Roll Reclasses needed to get 2023 Original Budget amounts to be accurate for Street and Water/Wastewater 1 Garnat Non Roll Reclasses needed to get 2023 Original Budget amounts to be accurate for Street and Water/Wastewater Non Roll Increasing to cover current Work Comp Bill 8 Reclasses needed to get 2023 Original Budget amounts to be accurate for Street and Water/Wastewater Non Roll Increasing to cover current Work Comp Bill Non Roll Increasing to cover current Work Comp Bill
Amount PO Number 1,542.00 (1,050.00) 9,383.77 2022008708 (350.00) 85,000.00 66,497.09 2022004302 1,050.00 (306.99) 2022005606 (3,400.00)	213.23 2022005606 800.00 350.00 137.34 2022008702 60,000.00 2022006886 40.00 16,200.00 16,200.00 16,200.00 16,200.00 16,4,285.13 2022007464 6,120.00 2022008100 166,437.80 2,850.00 8,000.00 2022008279 700.00 21,900.00 2022008279 700.00 21,900.00 2022005666 (1,092.53) 2022005606	13,000.00 4,440.20 2022004600 39,479.59 2022007728 4,500.00 805.00 2022000001 4,821.83 202200337 763.41 2022004685 2,791.29 27,791.29 27,791.29 2022004685 6,000.00 900.00 13,834.56 12,700.00 13,834.56 12,700.00 19,600.00 2022007854 30,910.00 4,000.00
Account Number 001-0100-5001 001-0100-5025 001-0100-5102 001-0110-5808 001-0110-5810 001-0110-5810 001-0110-5810	001-0160-5225 001-0200-5025 001-0200-5225 001-0200-5370 001-0200-5025 001-0400-5025 001-0400-5225 001-0400-5225 001-0410-5225 001-0410-5225 001-0410-5816 001-0410-5816 001-0410-5816 001-0410-5816 001-0410-5816 001-0500-5025 001-0500-5025	001-0500-5323 001-0500-5816 001-0600-5102 001-0600-5225 001-0600-5225 001-0600-5225 001-0600-5225 001-0600-5225 001-0600-5840 001-0600-5840 001-0600-5850 001-0600-5820 001-0600-5820 001-0600-5820 001-0600-5820 001-0600-5820 001-0600-5820 001-0600-5820 001-0600-5820 001-0600-5025 001-0600-5025 001-0600-5025 001-0600-5025 001-0600-5025 001-0600-5025 001-0600-5025 001-0600-5025

be accurate for Street and Water/Wastewater	be accurate for Street and Water/Wastewater 2500 HP EFI Vanguard Engine HP EFI Vanguard Engine	Il correctly Will add be 5816 not 5828
Non Roll Increasing to cover current AML Vehicle Insurance 2 AML Ins 2 AML Ins 2 AML Ins 3 Bolt kit Adjustment 3 Blades Adjustment Non Roll Reclasses needed to get 2023 Original Budget amounts to be accurate for Street and Water/Wastewater		3 Contract services ProTor Rogers Urainage Project A 3 Maint Agrut BBS PTZ upgrades Alcoa and I-30 Inter 3 Maint Agrut BBS PTZ upgrades Alcoa and I-30 Inter 3 Maint Agrut BBS PTZ upgrades Hwy 183 and Hillfarm 3 Signal upgrades for crosswalk systems city wide Ad Non Roll putting original budget back after Encumbrances did not roll correctly 3 Bid winner for striping on N Prickett Road Adjustm 3 Contract Services PO for Rogers Drainage Project A 3 Contract Services. Meadow Creek Drive Drainage Ad 3 Contract Services. Meadow Creek Drive Drainage Ad 3 RCP pipe for Cambridge Place Drainage Project A 3 Contract Services. Cambridge Place Drainage Project Contract Services. Cambridge Place Drainage Project 3 Coverlay of Griffis Road Adjustment 3 Curb recovery Adjustment 3 Curb recovery Adjustment 3 Surface course Adjustment 3 Surface course Adjustment 3 Surface course Adjustment
3,500.00 318.63 2022002337 527.44 2022002743 976.43 2022004810 924.74 2022006417 2,100.00 2022006364 (2,183.00)	2022001262 2022001313 2022001313 2022001366 2022003906 2022003907 2019006254 2022007352 2022007352 2022007352 2022007352 202200168 202200168 2022005512	2022008349 2022008351 2022008352 2022008353 2022008359 2022007916 2022007703 2022007703
080-0800-5225 080-0800-5225 080-0800-5225 080-0800-5225 080-0800-5322 080-0800-5346	080-0800-5808 080-0800-5808 080-0800-5810 080-0800-5810 080-0800-5810 080-0800-5816 080-0800-5816 080-0800-5816 080-0800-5816 080-0800-5816 080-0800-5816 080-0800-5816 080-0800-5816 080-0800-5816 080-0800-5816 080-0800-5816 080-0800-5816 080-0800-5816 080-0800-5816 080-0800-5816 080-0800-5816	080-0800-5816 080-0800-5816 080-0800-5816 080-0800-5816 080-0800-5828 080-0800-5828 080-0800-5828 080-0800-5828 080-0800-5828 080-0800-5828 080-0800-5828 080-0800-5828 080-0800-5828 080-0800-5828 080-0800-5810 080-0800-5910 080-0800-5910 080-0800-5910 080-0800-5910 080-0800-5910

4 Reflective paint for NW 4th street overlay. Bid ou	Reflective white arrow for NW 4th street overlay.	Reflective paint for NW 4th street overlay. Bid ou	Reflective paint for NW 4th street overlay. Bid ou	Reflective paint for NW 4th street overlay. Bid ou	Reflective paint for NW 4th street overlay. Bid ou	Reflective paint for NW 4th street overlay. Bid ou	4 No parking zone for NW 4th street overlay. Bid out	Non Roll approve increase needed for Work Comp	Non Roll Reclasses needed to get 2023 Original Budget amounts to be accurate for Street and Water/Wastewater	Non Roll Reclasses needed to get 2023 Original Budget amounts to be accurate for Street and Water/Wastewater	0236 - Crist Engineers, Inc.	2 0236 - Crist Engineers, Inc.	3 Installation of new meter system - Sole source Adj	4 Meter system - Sole Source - Approval by Council A	AML Ins Will be 500-0900-5225	Increasing to cover current AML Vehicle Insurance	Increasing to cover current Work Comp Bill	Increasing to cover current AML Vehicle Insurance	2 AML Ins	2 AML Ins	2 AML Ins	Non Roll Reclasses needed to get 2023 Original Budget amounts to be accurate for Street and Water/Wastewater	3443 - Stribling Equipment, LLC	0003 - Ac & T, Llc.	0236 - Crist Engineers, Inc.	0278 - Evans Enterprises	0377 - Jack Tyler Engineering Of	Project 18388000 rain gauge and spillway Adjustme	Hatch Replacement/Upgrade LS #27 Adjustment	3 Hatch Replacement/Upgrade LS #26 Adjustment	Labor to install aeration membranes in basins. Adj	Replacement hatch and new MS panel for LS #22 Adju	Control Panel Replacement/Upgrade LS21 Adjustment	Generator for LS 12 Adjustment	Generator for LS 13 CAO Upgrade Adjustment	Emergency Purchase of Kaeser Rotary Blower for WW Treatment Plant Operations to continue	2156 - Garnat Engineering, LLC	Raintree Acres Drainage Project 1 - ARPA Funds Adj	Northlake Drainage Project; ARPA funding Adjustmen	Dogwood 2B Drainage Project, Bringing Regular Stormwater Capital Budget Back to Council now.	Stillman Loop Drainage Project, Bringing Regular Stormwater Capital Budget Back to Council now.	Feasibility Study Remainder with RJN - Bringing Regular Stormwater Capital Budget Back to Council now.	Garver Phase 2 Drainage Improvement Plan,Bringing Regular Stormwater Capital Budget Back to Council now.			
4 R	4 R	4 R	4 R	4 R	4 R	4 R	4	Non Roll a	Non Roll R	Non Roll R	2 0	2 0	3 1	4 A	2 A	Non Roll Ir	Non Roll Ir	Non Roll Ir	2 A	2 A	2 A	Non Roll R	2 3	2 0	2 0	2 0	2 0	2 0	2 0	2 0	З Р	3 1	3 1	3 5			3 6	3 6	Non Roll E	2 2	3 R	3 8	Non Roll D	Non Roll S	Non Roll F	Non Roll G
54.00 2022005473	2022005473	2022005473	2022005473	2022005473	2022005473	2022005473	2022005473				2022000168	2022003094	2022008701	2022008700	2022005606				2022002743	(63.01) 2022004810	2022006304		2022003614	2022005479	2019009499	2021006417	2022000168	2022006051	2022005932	2022003314	2022008425	2022007899	2022007900		2022008044			2022008505	80,000.00 2023001055	2020007352	2022008059	2022007909				
	300.00		200.00	602.25	933.76	1,200.00	1,800.00	15,072.00	(2,183.00)	(1,000.00)		16,916.00	469,160.00			200.00	2,000.00	500.00	2,908.84	(63.01)	1,174.24	(2,183.00)	74,798.80			71,687.00		237,906.80	15,181.11	8,340.49	3,022.99	5,555.48	13,038.84	33,473.75	51,382.18	52,500.64	82,406.25	82,406.25	80,000.00	3,322.25	550,000.00	1,100,000.00	350,000.00	220,000.00	35,000.00	180,000.00
080-0800-5910	080-0800-5910	080-0800-5910	080-0800-5910	080-0800-5910	080-0800-5910	080-0800-5910	080-0800-5910	500-0900-5025	500-0900-5480	200-0300-2600	500-0900-5816	500-0900-5816	500-0900-5816	500-0900-5816	510-0900-5225	500-0900-5225	510-0950-5025	510-0950-5225	510-0950-5225	510-0950-5225	510-0950-5225	510-0950-5480	510-0950-5810	510-0950-5816	510-0950-5816	510-0950-5816	510-0950-5816	510-0950-5816	510-0950-5816	510-0950-5816	510-0950-5816	510-0950-5816	510-0950-5816	510-0950-5816	510-0950-5816	510-0950-5816	510-0950-5816	510-0950-5816	510-095-05816	515-0140-5816	515-0140-5816	515-0140-5816	515-0140-5816	515-0140-5816	515-0140-5816	515-0140-5816

Entire Total	9,197,041.76
General Fund Total	678,110.07
Fund 51 Fire Total	36,702.05
Street Fund Total	1,602,149.00
Water Fund Total	3,398,385.74
WW Fund Total	1,043,372.65
Stormwater Capital Fund Total	2,438,322.25
Check Digit	0.00

	., ,	,

CITY OF BRYANT—CITY COUNCIL AND OFFICE OF MAYOR CODE OF CONDUCT 2023

I. Introduction

A code of conduct is a set of practices that the municipal leadership agrees to follow. This code of conduct has been developed to reinforce the concept that the mayor and council members serve as role models for their constituents and city staff. By adopting this code of conduct, the city council publicly sets a civility standard for others to follow and recognizes the importance of trust invested in them by the public to accomplish city business.

II. Overview of Rules and Responsibilities

A. The Mayor

The mayor presides over meetings of the council.

The mayor presides over the council in a manner designed to promote high standards of democratic governance and chairs meetings with efficiency and fairness, never discriminating against any speaker, whether council member or member of the public, based on the speaker's point of view.

The mayor will not use his or her authority to thwart the democratic process.

- Example 1: The mayor will not cancel or adjourn meetings for the purpose of preventing a matter from coming to a vote.
- Example 2: The mayor will not refuse to allow a matter to be voted upon if it has received the necessary motion and second.

The mayor should sign all ordinances, resolutions, and city council minutes.

The mayor in cities and towns with mayor/council forms of government may veto any ordinance resolution or order adopted by the council.

The mayor has the same speaking rights as any other members of the city council.

The mayor demonstrates honesty and integrity in every action and statement.

B. The City Council

The city council sets the time and place for regular city council meetings.

The city council demonstrates respect, kindness, consideration, and courtesy to others during meetings.

City council members prepare in advance of meetings and are familiar with the issues on the agenda.

The city council serves as a model of leadership and civility to the municipality.

The city council inspires public confidence in The City of Bryant and its city government.

All members of the city council have equal votes. No council member has more power than any other council member, and should be treated with equal respect.

A city council member will remember at all times that as an individual he or she has no legal authority outside the meetings of the city council and that he or she shall conduct relationships with the city staff, the local citizens, and all modes of communication on the basis of this fact.

Council members will inform the mayor and the city clerk of plans to be absent from a council meeting or plans to leave a council meeting before it is adjourned.

A city council member serves as a model of leadership and civility to the city.

A city council member recognizes that all electronic transmittals sent or received in performance of their duties as a city council member are subject to The Arkansas Freedom of Information Act.

III. Principles and Guidelines

The city council shall hold themselves accountable to the following principles and guidelines:

A. City Council Members Conduct with One Another

This council is composed of individuals with a wide variety of backgrounds, personalities, values, opinions, and goals. Despite this diversity, each council member has chosen to serve in public office in order to preserve and protect the present and the future of the City of Bryant. This common goal should be acknowledged even as council members may" agree to disagree" on contentious issues.

1. In Public Meetings

Practice Civility and Decorum in Discussions and Debate. Difficult questions, tough challenges to a particular point of view, and criticism of ideas and information are legitimate elements of a free democracy in action. This does not allow, however, council members to make belligerent personal, impertinent, slanderous, threatening, abusive, or disparaging comments. No shouting or physical actions that could be construed as threatening will be tolerated. Therefore:

Avoid personal comments that could offend other council members.

Honor the role of the mayor in maintaining order.

Be respectful of other members of the city council, boards, commissions, committees, city staff, and the public by refraining from abusive conduct, personal charges, or verbal attacks.

Fully participate in council meetings and other public meetings while demonstrating respect, consideration, and courtesy to others.

Limit use of technology during meetings except in the case of emergency.

City council member will always treat a fellow council member with the respect he or she would expect to receive in return.

City council member will always address citizens, employees of the City, committee members, and fellow council members with respect.

Request the opportunity to speak and address the council through the mayor or other person conducting the meeting.

Recognize fellow council members and guest speakers by their formal names and appropriate titles; after initial acknowledgement, the terms "Mr." or "Ms." may be used.

Be respectful of others' time and be brief and prepared in making remarks.

Be prompt in attending public meetings so that they may begin at the publicly posted time.

B. Council Member Conduct with The Public

1. Be Polite and Professional to Speakers and Treat Them with Care and Gentleness.

Because personal concerns are often the reason citizens come before the council to speak, council members should remember that their behavior will either relax the speaker or push their emotions to a higher level of intensity.

Limit comments to issues and avoid personal attacks.

Remain seated when someone is speaking at the podium.

Give the appearance of active listening.

Ask for clarification, but avoid debate and argument with the public.

Do not engage in personal attacks of any kind, under any circumstances

Make no promises on behalf of the council or staff.

Make no personal comments about other council members.

IV. Principles of Proper Conduct

City of Bryant provides the following examples as a guide to the Principles of Proper Conduct:

A. Proper conduct IS...

Keeping promises

Being dependable

Building a solid reputation

Participating and being available

Demonstrating patience

Showing empathy

Holding onto ethical principles under stress

Listening attentively

Studying thoroughly

Keeping integrity intact

Overcoming discouragement

Going above and beyond, time and time again

Modeling a professional manner

B. Proper conduct IS NOT...

Showing antagonism

Deliberately lying or misleading

Speaking recklessly

Spreading rumors

Stirring up bad feelings or divisiveness

Acting in a self-righteous manner

V. Glossary of Terms

Attitude: The manner in which one shows one's dispositions, opinions, and feelings.

Behavior: External appearance or action; manner of behaving; carriage of oneself.

Civility: Politeness, consideration, courtesy.

Conduct: The way one acts; personal behavior.

Courtesy: Politeness connected with kindness.

Decorum: Suitable; proper; good taste in behavior.

Manners: A way of acting; a style, method, or form; the way in which things are done. Point of Order: An interruption of a meeting to question whether rules or bylaws are being broken (i.e. if the speaker has strayed from the motion currently under consideration).

Propriety: Conforming to acceptable standards of behavior.

Protocol: The courtesies that are established as proper and correct.

Respect The act of noticing with attention; holding in esteem; courteous regard.

Statement of Affirmation

This code of conduct is designed to describe the manner in which the mayor and council members/board of directors should treat one another and others with whom they come in contact in representing the City of Bryant.

I affirm that I have read and understand the City of Bryant's City Council and Office of Mayor Code of Conduct. The principles and guidelines for mayor and aldermen set forth in this document promote civility and set a standard of excellence that engenders trust and promotes the public good. This municipality will not condone activities that are in violation of the principles of appropriate conduct.

Council Member Lisa Myer
Council Member Wade Permenter
Council Member Jack Moseley
Council Member Rob Roedel
Council Member Jon Martin
Council Member Jason Brown
Council Member Jordan 0'Roark
Council Member Star Henson
Mayor Allen E. Scott

ORDINANCE NO.	2023-
---------------	-------

AN ORDINANCE TO WAIVE THE COMPETITIVE BIDDING PROCESS FOR FOOD SERVICES MANAGEMENT AT BRYANT PARKS AND RECREATION DEPARTMENT

WHEREAS, the City of Bryant has an immediate need for Food Management at the Bryant Parks and Recreation Department, and

WHEREAS, the previous vendor is no longer with the City of Bryant due to reasons beyond our control; and

WHEREAS, time is of the essence as we are in the season of recreational activities at Bryant Parks and it is not feasible or practical to advertise for bids at this time, and

WHEREAS, Scott Hill, dba HCF, is a reputable vendor and Concessionaire.

NOW, THEREFORE, BE IT ORDAINED BY THE CITY COUNCIL OF THE CITY OF BRYANT, SALINE COUNTY, ARKANSAS:

Section 1. Pursuant to Arkansas Code Annotated Section 14-58-303, the City of Bryant City Council makes the finding that exceptional circumstances exist and the bidding process is hereby deemed not feasible or practical.

Section 2. The City Council waives competitive bidding relating to the Food Management at Bryant Parks and Recreation Department. The City of Bryant City Council has determined that it is necessary to waive competitive bidding.

Section 3. The Mayor or his designee is authorized to execute all contracts necessary to complete the agreement..

Section 5. If, for any reason, any portion of this ordinance is held to be invalid, such invalidity shall in no way affect the remaining portions thereof, which are valid, but such valid portions shall be and remain in full force and effect.

Section 6. All ordinances or parts of ordinances in conflict herewith are hereby repealed.

Section 7. Emergency Enactment: Whereas this is an exceptional situation and an Emergency is Declared; and this Ordinance shall be effective from and after its date of passage.

PASSED AND APPROVED this	day of January, 2023	
	Allen E. Scott, Mayor	
ATTEST:		
Mark Smith, City Clerk		

Bryant Parks and Recreation Department FOOD SERVICES MANAGEMENT AGREEMENT

THIS AGREEMENT made and entered into on <u>December</u> 20, 2022 by and between the CITY OF BRYANT PARKS AND RECREATION DEPARTMENT, doing business at 6401 Boone Road, Bryant, Arkansas (hereinafter called "THE CITY AND/OR THE DEPARTMENT"), and SCOTT HILL, doing business at HGCF, 1114 Hunter Lee Dr., Bryant, Arkansas (hereinafter called "CONCESSIONNAIRE".)

WITNESSETH THAT:

1. ENGAGEMENT OF CONCESSIONNAIRE; EFFECTIVE DATE: THE CITY hereby engages CONCESSIONNAIRE, on an exclusive basis, to provide certain concession services (the "Services") more specifically set forth in this Agreement. Such Services are to be performed at such locations as are mutually agreed by THE CITY and CONCESSIONNAIRE. The effective date of this Agreement is January 1st, 2023 (the "Effective Date").

2. FACILITIES AND EQUIPMENT:

A. The Center at Bishop Park

- a. The Center at Bishop Park is host to basketball league games and numerous weekend basketball tournaments.
- b. Basketball league operations shall consist of providing food and beverage services on Saturdays from 8am to 6pm from January 7, 2023 March 4, 2023.
- c. Basketball tournament operations shall consist of providing food and beverage services at scheduled events. Concessionaire would be notified of a scheduled event no less than two (2) weeks in advance.
- d. Concessionaire is required to provide beverage services at minimum until the beginning of the last scheduled game.
- e. Equipment present:1 cooler, 1 refrigerator, 1 hot dog roller, 1 freezer, 1 oven, 1 warmer, and 1 microwave.

B. Bishop Park Baseball Fields

- a. The Baseball Fields at Bishop park host various league games throughout the week and several tournaments on weekends.
- b. Baseball Spring league operations shall consist of providing food and beverage services on Monday, Tuesday, Thursday, and Friday (with potential make up games scheduled on Wednesdays) during scheduled games from March 2023 to June 2023.
- c. Baseball Fall League operations shall consist of providing food and beverage services on Tuesday Evenings and Saturday mornings from September 2023 to October 2023 during scheduled games.

- d. Baseball tournament operations shall consist of providing food and beverage services at scheduled events. Concessionaire would be notified of a scheduled event no less than two (2) weeks in advance.
- e. Concessionaire is required to provide beverage services at minimum until the beginning of the last scheduled game.
- f. Equipment Present: 2 coolers
 - i. The DEPARTMENT agrees to provide the following equipment prior to March 1, 2023:
 - 1. Hot Dog Roller
 - 2. Popcorn Machine
 - 3. Warming Drawer

3. CONCESSIONAIRE RESPONSIBILITIES:

- A. Concessionaire shall pay for all products and supplies associated with concession operation, and shall collect, own, and account for all receipts from the sale of the merchandise.
 - a. <u>Bryant Parks/Pepsi Disclaimer</u>: Concession must purchase Pepsi Company beverages from The Department. This includes all sodas, sports drinks and waters.
- B. Concessionaire shall provide a proposed menu with pricing to The Department.
- C. Concessionaire shall furnish, install, and maintain at their expense all furnishings and equipment necessary to provide the services described herein, with the exception of equipment previously listed. Concessionaire shall maintain all equipment in a state of repair and condition satisfactory to The Department. Trade fixtures installed by Concessionaire shall remain the property of Concessionaire notwithstanding utility and other connections.
- D. Concessionaire shall be responsible for normal inspections of all equipment located within the Concession area, whether it is owned by the Concessionaire or The Department.
- E. Concessionaire shall at all times keep the concession area, including adjacent areas, neat and clean. Litter, trash and garbage generated by the operation shall be collected, sorted by recyclable and non-recyclable, bagged and placed in prescribed containers in a location designated by The Department.
- F. Concessionaire shall provide janitorial services in those areas or spaces it occupies or may occupy in performance of the contract. Areas and spaces include food preparation sites and storage rooms. Tables and counters incident to the operation shall be kept clean at all times.

- G. Concessionaire shall employ personnel in sufficient numbers to properly operate the concession and satisfactorily serve the public. Personnel shall be dressed and groomed neatly and professionally, and maintain appropriate standards of cleanliness.
- H. Concessionaire must provide equal employment opportunity. During the performance of this contract, Concessionaire agrees as follows; Concessionaire shall not discriminate against any employee or applicant for employment because of race, creed, color, national origin or sex. Concessionaire shall take affirmative action to make sure those applicants that are employed and that employees are treated during employment without regard to the race, creed, color, national origin or sex. Such action shall include but not be limited to the recruitment or recruitment advertising; layoffs or termination; rates of pay or other forms of compensation; and selection for training during apprenticeship. In the event of Concessionaire's non-compliance with the provisions of this clause, this contract may be canceled, terminated or suspended in whole or in part and Concessionaire may be declared ineligible for further Department contracts. The rights and remedies of the county provided in this paragraph shall not be exclusive, but are in addition to any remedies provided in this contract or as provided by law.
- I. Concessionaire shall comply with State, County, and Municipal ordinances pertaining to merchant's food handling services. Regulations of the Saline County Health Department concerning the handling and preparation of food shall be observed. Concessionaire shall pay all licenses, fees, and taxes that may be imposed by any Federal, State and Municipal authority on the Concession Operation.

4. PAYMENT AND ACCOUNTING:

- The Department will invoice Concessionaire \$54 for each case (24 drinks) of sodas, \$48 for each case (24 drinks) of Gatorades and \$42 for each case (24 drinks) of Aquafina water received by Concessionaire for resale. Concessionaire will have 30 days upon receipt of invoice to pay for drinks.
- Accompanying the various payments to The Department shall be a Sales Report
 prepared by Concessionaire certifying the total gross receipts for the calendar
 month. Such statement shall list each day's gross receipts. Recording of all overthe-counter sales shall be made by Concessionaire on recording type POS system
 acceptable to The Department. Copies of POS system sales report shall be kept
 for one year and shall be provided to The Department upon request.
- Acceptance by The Department of any statement of payment shall not prevent
 The Department from thereafter receiving payment adjustments by reason of
 errors or omissions in any of said statements.
- The Department will not receive any portion of proceeds from food sales.

5. INDEMNIFICATION:

Concessionaire shall indemnify, defend and hold harmless City of Bryant, its elected and appointed officials, employees, agents and volunteers from and against all claims, damages, losses and expense, including but not limited to attorney's fees arising out of or resulting from the performance of Concessionaire's use of premises, provided that any such claim, damage, loss or expense attributable to bodily injury, sickness, disease or death, or to injury to or destruction of tangible property including the loss of use resulting there from and only to the extent is caused in whole or in part by any negligent act or omission of Concessionaire, anyone directly or indirectly employed by Concessionaire or anyone for whose acts Concessionaire may be liable, regardless of whether or not it is caused in part by The Department.

6. TERMS AND CONDITIONS:

- A. The term of this contract shall be for one (1) year from January 1, 2023 to December 31, 2023. In consideration of faithful performance by both parties, The Department may, if mutually agreed upon with Concessionaire, extend the contract for a one-year period under the same terms and conditions. Such an extension must be agreed to in writing by November 1 of the year preceding year of renewal.
- B. The Department may terminate this contract if Concessionaire has failed to comply with the provisions of this contract. The Department shall notify Concessionaire in writing of specific violations. Concessionaire shall respond with appropriate corrective actions within ten (10) days to make specified corrections to the satisfaction of The Department. If Concessionaire fails to make specified corrections to the satisfaction of The Department, The Department shall, by written notice, notify Concessionaire that this contract has been terminated.
- C. Either party may terminate this agreement for any reason during the duration of this contract, with a 60 day notice.

City of Bryant:	Concessionaire:
	Scott HILL
Name	Name
	Owner
Title	Title
	5214
Signature	Signature

ORDINANCE 2023 -

AN ORDINANCE AMENDING ORDINANCE NO. 2012-29 BRYANT SIGN CODE.

WHEREAS, the City of Bryant Arkansas desires to promote beautification efforts and promote the use of signs in the city which are safe, aesthetically pleasing, compatible with their surroundings and legible in the circumstances in which they are seen.

WHEREAS, the City of Bryant recognizes the need for a well-maintained and attractive physical appearance of the community and the need for adequate business identification for the conduct of competitive commerce.

WHEREAS, the City of Bryant desires to reduce sign or advertising distractions which may increase traffic accidents by distracting driver's attention from the roadway;

NOW BE IT ORDAINED BY THE CITY COUNCIL OF THE CITY OF BRYANT, ARKANSAS:

SECTION 1: Enactment of Attached Sign Ordinance Regulations.

The City Council of Bryant, Arkansas hereby approves and adopts by reference the Sign Ordinance. Said Ordinance shall be filed in the office of the City Clerk of the City of Bryant, Arkansas and from the date on which this ordinance shall take effect the provisions thereof shall be controlling within the limits of the City of Bryant and those areas in the territory subject to Bryant zoning regulations.

SECTION 2: Severability and General Repealer.

That all ordinances and part of ordinances of a permanent and general nature in effect at the time of adoption of this ordinance and not included herein, are hereby repealed where they are in conflict with this ordinance.

All Ordinances and resolutions and parts thereof in conflict herewith are hereby repealed to the extent of such conflict.

PASSED AND APPROVED THISCITY COUNCIL OF BRYANT, ARKA	DAY OF NSAS.	, 2023, BY THE
Mayor Allen E. Scott	Mark S	Smith, City Clerk



SIGN CODE

CITY OF BRYANT

Table of Contents:

Section One: Purpose and Scope	Page 2
1.01 – Intent, Scope, and Applicability	
1.02 - Purpose	
1.03 - Authority	
Section Two: General Provisions	Page 3
2.01 - General	
2.02 – Signs Prohibited	
2.03 – Permit Requirement and Application	
2.04 – Signs Not Requiring Permits	
Section Three: Policies, Rules of Interpretation, and Standards	Page 6
3.01 – Message Neutrality	
3.02 – On-Premise/Off-Premise Distinction	
3.03 – Sign Area Measurement	
3.04 - Height	
3.05 – Setback Requirements	
3.06 – Lighting	
3.07 – Changeable Copy	
3.08 – Sign Projections from Buildings	
3.09 – Sign Similarity to Official Signs	
3.10 – Obstruction of Vision	
3.11 – Interference with Utilities	
3.12 – Maintenance Standards	
3.13 – Abandonment	
Section Four: Specific Requirements by Sign Type and Zoning District	Page 9
4.01 – Signs Allowed in PUDs or Other Special Districts	
4.02 – Aesthetic Corridors and Interstate Sign Zone	
4.03 – Temporary Sign Table	
4.04 – Sign Table	
4.05 – Signs in Airport Industrial District	
Section Five: Non-Conforming Signs	Page 14
5.01 – Determination of Legal Nonconformity	
5.02 – Loss of Legal Nonconforming Status	
Section Six: Administration and Enforcement	Page 15
6.01 – Administrative Official	
6.02 - Variances	
6.03 – Alternative Signage Plans	
6.04 - Violations	
6.05 – Removal of Signs by the Administrative Official	
6.06 - Penalties	
Section Seven: Conflict, Severability and Effective Date	Page 17
7.01 - Conflict	
7.02 - Severability	
7.03 - Effective Date	
Section Eight: Definitions	Page 18

I. Section One: Purpose and Scope

1.01 - Intent, Scope, and Applicability

The scope of this Ordinance shall be to regulate signs intended to be viewed from any vehicular or pedestrian public right-of-way or public/private fire apparatus road. These regulations are intended to regulate signs in a manner that balances the right of free speech through sign display against the competing public and governmental interests in community aesthetics, safety, prevention of sign clutter and visual pollution, and other negative effects associated with excessive and/or improper signage.

These regulations shall be supplemented by additional ordinances and regulations established by the City of Bryant including the: Heart of Bryant Area Development Code and any other applicable ordinances as may be established. In the event of a conflict between these regulations and others, the most stringent regulations shall apply.

1.02 - Purpose

Signs are an important and necessary means of communication. When properly regulated, signs can serve as a great economic and aesthetic asset. This Article provides standards for the installation and maintenance of signs. All signs shall be installed and maintained in accordance with this Article, as applicable. The general purpose of these standards is to promote, preserve, and protect the health, safety, general welfare, convenience, and enjoyment of the public as well as to prevent the degradation of the aesthetic quality of Bryant, and to achieve the following:

A. Safety

To promote the safety of persons and property by providing that signs:

- 1. Do not create a hazard due to collapse, fire, collision, decay, abandonment, or other safety considerations;
- 2. Do not obstruct firefighting, police, and private security surveillance;
- 3. Do not create traffic hazards by confusing or distracting motorists;
- 4. Do not impair the motorist's ability to see pedestrians, obstacles, other vehicles, or to read traffic signs and signals;
- 5. Do not cause hazardous or unsafe driving conditions for motorists due to their lighting or visual motion; and,
- 6. Do not otherwise interfere with or detract from the safety of persons or property.

B. Communications Efficiency

To promote the efficient transfer of information in sign messages providing that:

- Customers and other persons may identify and locate a business, establishment, or service:
- 2. No person or group is arbitrarily denied the use of the sight lines from the public right-of-way for communication purposes; and,
- 3. The messages in signs may otherwise be communicated efficiently.

C. Landscape Quality and Preservation

To protect the public welfare and to enhance the appearance and economy of the city, by providing signs that:

- 1. Do not unreasonably interfere with scenic views;
- 2. Do not create a nuisance to persons using the public rights-of-way;
- 3. Do not constitute a nuisance to occupancy of adjacent property by their brightness, light glare and reflection, size, height, movement, or visual movement;
- 4. Are not detrimental to land or property values;
- 5. Do not overwhelm people by the number of messages presented, and do not interfere with the exercise of freedom of choice to observe or ignore said messages, according to the observer's purpose;
- 6. Do not create or worsen visual clutter or visual blight;
- 7. Do not cover or blanket any prominent view of a structure or façade of historical or architectural significance;
- 8. Do not obstruct views of users of adjacent buildings to side yards, front yards, or to open space;
- 9. Are compatible with the fabric of existing neighborhoods and do not impose a foreign or inharmonious element to an existing skyline;
- 10. Contribute to the special character of particular areas or districts within the city, helping the observer to understand the city and be oriented within it;
- 11. Protect and preserve a quality landscape in the city; and
- 12. Otherwise enhance the appearance and economy of the city.

1.03 - Authority

This Ordinance is adopted under the authority conferred on the City of Bryant by the General Assembly of the State of Arkansas by the A.C.A. § 14-56-401 through § 14-56-426.

II. Section Two: General Provisions

2.01 - General

It shall be illegal for a person or entity to install, place, modify, move, or maintain a sign within the City of Bryant except in accordance with the regulations of this Ordinance. These regulations establish the minimum standards for the installation, construction, and maintenance of signage. The number and area of signs as outlined in these regulations are intended to be maximum standards. These regulations shall not apply to any signage which is not directly viewable from a public street, alley, trail, or publicly accessible fire-apparatus road. Signs shall only be permitted upon lots/parcels or buildings which are not vacant and occupied by a conforming or nonconforming primary use.

2.02 - Signs Prohibited - The following types of signs are prohibited in all districts:

- A. Abandoned signs.
- B. Signs imitating or resembling official traffic or government signs or signals.
- C. Signs imitating warning signals.

- D. Signs within Right-of-Way. No sign whatsoever, whether temporary or permanent, except erected by an official governmental agency is permitted within any street or highway right-of-way or City of Bryant public easement.
- E. No signs may be painted on or attached to trees, rocks, or other natural formations, fence posts, utility poles, public benches, streetlights, or building roofs.
- F. Portable signs. A portable sign is any sign designed to be moved easily and not permanently affixed to the ground or to a structure or building.
- G. Off-premise/off-site signs, except as permitted by Bryant Billboard Ordinance No. 2006-42.
- H. Signs that are mounted, attached, or painted on trailers, boats or vehicles when parked to be used as additional signage on or near a business premises; and similar signs.
 - 1. No vehicle or trailer with advertising message mounted or painted thereon may be parked continuously for more than fifteen (15) consecutive calendar days in any zoning district, so that it becomes an advertising sign.
 - 2. Exception Such vehicles or trailers parked on active construction sites or within a commercial zoning district with an approved temporary business permit for the vehicle or trailer are exempt from this regulation.

2.03 - Permit Requirement and Application

Except where explicitly exempted from permitting requirements by this Ordinance, no sign may be erected, transferred, rebuilt, changed, or structurally altered unless a permit has been issued by the Administrative Official or his/her designee. Addition or modification of illumination of any existing sign which changes the form or intensity of the sign's lighting shall require a sign permit.

Maintenance of existing signs, including change of copy, painting of support structures, and same for the same exchange of lighting elements shall not require a sign permit. Sign design changes or structural alteration of a sign or sign support structure shall not be considered maintenance.

A. Applications

Application for a sign permit shall be made by means provided by the City of Bryant and shall contain at least the following:

- 1. Applicant Information. Name and address of the applicant and/or contractor.
- 2. Location Information. Street address and/or location of the property where the signage will be located.
- Property Owner/Authorized Agent. Name and address of the property owner of the sign location along with proof the applicant is an authorized agent of the property owner, if the applicant is not the property owner.
- 4. Scaled Site Plan. A scaled site plan showing the location(s) of the signage on the property or building and showing street right-of-way, property lines, and easements as well as relationship to major site features such as buildings, parking, etc. For wall signs, provide dimension of walls and all walls signs (including windows) on the affected building elevation(s).
- 5. Scaled Sign Drawing. A scaled drawing(s) of the signage showing the design and including dimensions of the sign height, area, design, content, and dimensions of the sign as well as the design and dimensions of any measures used to support the sign or used to affix the sign to a wall, window or the ground.

- 6. Materials List and Illumination Design. Indication of materials used for the signage along with details/design on how the sign will be illuminated.
- 7. Sign Calculations. Computation of the total sign area, the area of each individual sign, the height of each sign, and the total number and size of existing and proposed signs on the site or structure.
- 8. Structural Plans. Structural design plans developed by a licensed professional engineer shall be required for any sign with a support structure exceeding twenty (20) feet tall.
- 9. Other Information. Other information as required by the Administrative Official or his/her designee that is reasonably necessary to demonstrate compliance with these regulations.

B. Application Approval and Issuance

The Administrative Official or his/her designee shall be charged with review of all sign permit applications based upon provisions of this Ordinance and other applicable regulations. Review shall be completed within thirty (30) days from receipt of the completed application, including all fees. A decision must be rendered to approve, deny, or provide notice of deficiencies in the application by the end of this thirty (30) day review period. A notice of deficiencies in the application will be provided in writing to the applicant. Any application which is amended or corrected within sixty (60) days of receipt of a notice of deficiencies in the application shall not be charged an additional sign review fee. An application shall only be approved when full compliance of the application with these regulations is demonstrated. False statements or misrepresentations of facts in the application may constitute grounds for denial of an application. For any application which is denied, a written explanation of denial will be provided to the applicant upon request.

C. Fee

Fees shall be submitted and paid prior to review of the application. All fees are non-refundable. The fee shall be set in accordance with a schedule of fees adopted by the City Council. If no schedule of fees is adopted, following adoption of these regulations, the fee shall be fifty dollars (\$50) per sign. Unpermitted work completed prior to approval of a sign permit shall be assessed a one-hundred fifty-dollar (\$150) fee payable prior to issuance of a sign permit for any subsequent work. All fees shall be in addition to any applicable state trade fees.

D. Inspection and Expiration

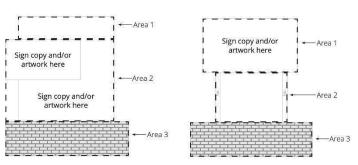
The person or contractor completing the work covered under the permit shall notify the Administrative Official or his/her designee after completion of work. A final inspection, in addition to any footing or electrical inspections, shall be required to confirm compliance with the terms of the sign permit. All work covered under a sign permit shall be completed within twelve (12) months of the date of issuance of the permit, or the permit shall become void and null. The Administrative Official may revoke any permit or order any sign removed upon notice and for cause as set out in this Ordinance.

- **2.04 Signs Not Requiring Permits** The following types of signs are exempt from the permit requirements but must be in conformance with all other requirements of the ordinance:
 - A. Temporary Signs.
 - B. Signs less than two (2) square feet in size that are non-illuminated and attached to a building or structure or supported by a post and arm structure, limited to one (1) per building.
 - C. Governmental signs and official public signs, including but not limited to, wayfinding signs, public notice signs, required postings by state/federal/local law, safety signs, danger signs, or traffic signs.
 - D. Window signs.
 - E. Incidental signs less than Six (6) square feet in size.
 - F. Markers located at historic sites which are recognized by local, state, or federal authorities.
 - G. A-Frame signs. Cannot block sidewalks.
 - H. Signs created by landscaping and comprised only of vegetation.
 - I. Handheld signs displaying protected noncommercial messages.

III. Section Three: Policies, Rules of Interpretation, and Standards

- **3.01 Message Neutrality** This Ordinance is not intended to regulate signs in a manner that favors commercial speech over noncommercial speech. A noncommercial message may, in whole or in part, substitute a commercial message on any sign, provided all requirements of this Ordinance and other applicable regulations are met. This Ordinance is not intended in any way to regulate the message or content of any form of temporary signage.
- **3.02 On-Premise/Off-Premise Distinction** The distinction between on-premise and off-premise signage applies only to permanent signage with a commercial message. It does not apply to noncommercial messages or temporary signs.
- **3.03 Sign Area Measurement** When calculating the surface area of any sign, a maximum of three (3) distinct and abutting "Areas" made up of squares or rectangles may be used to encompass the extreme limits of the writing, representation, emblem, or other display, together with any material or color forming an integral part of the background of

the display or used to differentiate the sign from the backdrop or structure against which it is placed. The minimum size for an "Area" is one square foot. Calculations shall be based upon measuring the largest sign face. No more than two (2) sign faces shall be permitted. Calculations shall not include the pole support structure for signs exceeding ten (10) feet in height. For freestanding signs, only one side or sign face shall be used to determine the area.





3.04 – Height - When determining height, the average established ground level beneath the sign shall be used for measurement. Where the elevation of a street curb or sidewalk is higher than the average established ground level, height shall be measured from the elevation of the street curb or sidewalk. Any berm or fill greater than one (1) foot tall placed at the base of the sign shall not be considered the average established ground level.

3.05 - Setback Requirements

- A. No Sign shall be erected or maintained except in conformity with the following setback requirements:
 - 1. Front: Signs shall be set back a minimum of ten (10) feet from back of curb, edge of roadway surface, or street right- of-way, whichever is greater.
 - 2. Side: All signs shall be set back a minimum of ten (10) feet from the nearest side property line
- B. Exceptions: The above setback requirements shall not apply to those signs mounted on building walls lawfully sited within the setback space, when such signs otherwise conform to the provisions of this ordinance.
- C. No sign shall block sidewalk, multi-use trail, or pedestrian pathway.

3.06 - Lighting

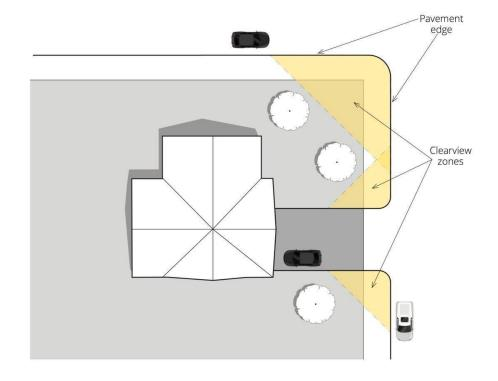
- A. Unless otherwise prohibited by this Ordinance, all signs may be illuminated. No illuminated sign shall be permitted within which faces the front, side, or rear lot lines of any residential lot regardless of zoning district and is located within fifty (50) feet thereof.
- B. Every part of the light source of any illuminated sign shall be concealed from view from vehicular traffic in the public right-of-way or adjacent property. The light shall not travel from the light source directly to vehicular traffic in the public right-of-way or adjacent property, but instead shall be visible only from a reflecting or diffusing surface.
- C. This provision shall not apply to neon tube lighting or electronic message centers operating in accordance with this Ordinance.
- D. Backlit Illuminated Awnings- Unless expressly provided otherwise in this Ordinance, awning signs may be illuminated, including without limitation by backlighting.
- **3.07 Changeable Copy** Unless otherwise specified by this Ordinance, any sign herein allowed may use manual changeable copy or electronic message centers as follows:
 - A. Electronic message centers in C-2 and C-3 Commercial Zoning Districts may display animation so long as flashing is not utilized.
 - B. Electronic message centers are not allowed in any residential zoning district.
 - C. All electronic message centers must be equipped with automatic dimming technology which automatically adjusts the sign's brightness in direct correlation with natural ambient light conditions.
 - D. The light emitted by an electronic changeable copy sign shall not exceed a brightness level of 0.3-foot candles above ambient levels as measured by a foot-candle meter at the distance and using the method described below.
 - 1. The reading shall be taken with the meter aimed directly at the digital sign at a distance of 150 ft or neighboring property line, whichever is less.
 - 2. Measurements of ambient light and sign output may be taken at any time. Nighttime measurements shall be taken no less than 30-minutes past sunset and no more than 30-minutes prior to sunrise.

- 3. Ambient light shall be determined using a foot-candle meter at the appropriate distance as indicated in this Section while the electronic changeable copy sign is off or displaying all black copy. Increased ambient light caused by the electronic changeable copy sign shall be determined by using the same meter at the same location after causing the electronic changeable copy sign to show full white copy. If the difference in the two (2) readings is greater than 0.3-foot candles, then the light emitted by the electronic changeable copy sign exceeds the level authorized by this Section.
- **3.08 Sign Projections from Buildings** Signs attached to and wholly supported by a building shall not project more than eight (8) feet from any building and the bottom of such sign shall not be less than ten (10) feet above the sidewalk or fourteen (14) feet above a vehicular right of way and shall not project into the public right- of-way.
- **3.09 Sign Similarity to Official Signs -** No sign may be placed or designed so as to simulate or interfere with traffic control devices or official highway signs.
- **3.10 Obstruction of Vision** No sign or sign landscaping may be installed in a manner to obstruct vision of pedestrian and vehicular traffic at street intersections, driveways, alleys, or publicly accessible fire apparatus roads.

No sign or sign landscaping in excess of two (2) feet in height may be installed in a clear view zone. Clear view zones areas are measured from the point of intersection of lines that extend along the edge of pavement at intersections between streets or publicly accessible fire apparatus roads and another street, another publicly accessible fire apparatus road, driveway, or alley. See clear view zone figure.

The measurements for clear view zones shall be as follows:

- A. Street/publicly accessible fire apparatus road to street/publicly accessible fire apparatus road intersections: Thirty (30) feet.
- B. Driveway/alley and street/publicly accessible fire apparatus road:
 Twenty (20) feet.



- **3.11 Interference with Utilities** No part of any sign shall be located within or over the designated safety zone of any City of Bryant water, sewer, and drainage easement.
- **3.12 Maintenance Standards** Every sign, including those specifically exempt from this ordinance in respect to permits and permit fees, and all parts, portions, and materials shall meet these maintenance standards.
 - A. All sign(s)/sign support structures and premises surrounding the same shall be maintained in a clean, sanitary condition free and clear of all rubbish and weeds.
 - B. All sign(s)/sign support structures shall be kept in compliance with all building and electrical codes, in conformance with the requirements of this Ordinance.
 - C. All sign(s)/sign support structures shall be kept free of deterioration, breakage, termite damage, rot, corrosion, rust, or loosening. All paint and materials shall be kept free of cracking, peeling, or fading.
- **3.13 Abandonment** Abandoned signs shall be required to be removed. For signs which are legally permitted and conforming, removal shall consist of removal of any sign message. Signs which are legally nonconforming or otherwise nonconforming, removal shall consist of total removal of the sign including all sign support structures.

Excluding billboards, a sign shall be considered abandoned when the building or lot/parcel upon which the sign is located is no longer occupied and vacant or actively being marketed for sale or lease for a period of more than ninety (90) consecutive days.

IV. Section Four: Specific Requirements by Sign Type and Zoning District

4.01 – Signs Allowed in Planned Unit Developments or Other Special Districts - Sign requirements for districts not covered by these regulations including Planned Unit Developments (PUDs) and other forms of special zoning shall be established by the document or regulations created for the development or district. If not established for the development or in the regulations pertaining to the special district, an applicant may petition for the development or district to be treated similarly to one or more of the districts contained in this Ordinance. The Administrative Official shall make a written determination pertaining to the request based on the similarity of the development or district(s) to one or more of the districts in this Ordinance. If the Administrative Official denies the petition, the applicant may request an appeal of a decision of the Administrative Official.

4.02 – Aesthetic Corridors and Interstate Sign Zone

A. Aesthetic Corridors

Freestanding or pole signs that are constructed, removed, destroyed or replaced shall be replaced only with a monument or ground-mounted sign when the building or parcel/lot is located with lot frontage and/or obtains access via driveway or publicly accessible fire apparatus road along the roadways listed below. Such signs shall meet all other regulations.

- 1. Springhill Road
- 2. Hilldale Road
- 3. Bryant Parkway
- 4. Woodland Park

- 5. Springhill Overpass to Woodland Park
- 6. Prickett Road from Woodland Park to Reynolds Road
- 7. Prickett Road
- 8. Boone Road
- 9. Reynolds Road from Mills Park Road, South to City Limits line.
- 10. Mt. Carmel Road
- 11. Brandon Road

B. Interstate Sign Zone

- 1. Freestanding or pole signs must be located in C-3 zoning and be 100 feet from the residentially zoned property.
- 2. Freestanding or pole signs within five hundred (500) feet of the centerline of the median of Interstate 30 shall not exceed seventy-five (75) feet in height and two hundred (200) square feet in size.
- 3. Freestanding or pole signs within seven hundred fifty (750) feet of the centerline of the median of Interstate 30 shall not exceed fifty (50) feet in height and one hundred fifty (150) square feet in size

4.03 - Temporary Sign Table

Sign Type/Form	Limitations (Where Permitted)	Residential Zoning Districts - R-1, R-1.S, R-2, R-E, R-M	Residential Zoning District - Non-Residential Use	Commercial O-1	Commercial C-1	Commercial C-2	Commercial C-3
Construction Signs	When a building or parcel/lot is under construction or renovation	P Max. 2 per Building or Parcel/Lot, Max. area: 48 sq. ft. each	or Parcel/Lot,	P Max. 4 per Building or Parcel/Lot, Max. area: 64 sq. ft. each	or Parcel/Lot,	or Parcel/Lot,	or Parcel/Lot,
Real-Estate Signs	Number Allowed: 1 per frontage and/or 1 per tenant lease space	P 1 additional sign allowed for no more than 36 hours when the property is open to the public. 6 sq. ft. Max. area, Max Height: 6ft	Р	Р	Р	Р	Р
Temporary Signs During Election	Display Time Duration: 70 calendar days prior or 7 days following any federal, state, or local election authorized by the Saline County Election Commission and held in the City of Bryant.	Р	Р	Р	Р	Р	Р
Garage, Yard, or Estate Sale Signs	Number Allowed: 1 per frontage. Installation: Ground mounted on a stake or wire frame. Max. Size and Height: 6 sq. ft. and 4 ft. tall. Time Duration: No more than 48 hours.	Р	Р	Р	Р	Р	Р
A-frame Signs	Number Allowed: 1 per building. Max. Size and Height: 6 sq. ft. and 3ft. tall. Must maintain a 5 ft. clearance for pedestrians.	X	Р	Р	Р	Р	Р
General Temporary Signs	Number Allowed: 1 per building or parcel/lot. Max. Size and Height: 32 sq. ft. and 6 ft. tall. Signs such as banners, pennants, and posters are considered temporary signs. Time Duration: 7 Days.	Х	Р	Р	Р	Р	Р

4.04 - Residential Zoning Sign Table

Sign Type	Form	Limitations (Where Permitted)	R- 1, R-1.S, R-2, R-E, R-M Zoning	Non-Residential Use in Residential Zoning District
Address Sign			Р	Р
Free Standing Signs	Monument/ Ground- mounted Signs	Max.1 freestanding sign per Frontage.	P Max. 1 sign per frontage external to the subdivisions or neighborhood; Max. size 48 sq. ft., Max. height 6 ft.; Setback: May be placed at the property line, provided it does not extend into the clear view zone or easement.	P Max. 1 sign; Max. Size; 48 sq. ft.; max height 6 ft.; Setback: May be placed at the property line, provided it does not extend into the clear view zone or easement.
	Pole Signs		X	X
	Changeable Copy (Electronic Message Centers)		X	X
	Shopping Center Directory Signs		х	X
Wall- Attached Signs	Facade Signs	*	х	Р
	Awning Signs	*	X	Р
	Canopy Signs	*	×	Р
	Window Signs	*	x	Р
	Projecting Signs (Blade Signs)	* 1 per occupancy; May not project more than 8 ft. from the side of the building; Clearance:10 ft. above sidewalk grade and 14 ft. vehicular way grade.	X	P
Incidental Sign		Number Allowed: No limit, provided area requirements are met. Max. size: 6 sq. ft. per sign, 24 sq. ft. per occupancy.	Р	Р

[★] Number allowed: No Limit unless otherwise noted, provided area requirements are met. (Area includes wall signs, awning signs, under canopy signs, canopy signs, projecting signs, and window signs). Other: Allowed on each building elevation for primary/principal buildings; Max Area: 1 sq. per 1 linear ft of building frontage on elevation where the sign is installed. Maximum total area per occupancy 32 sq. ft.

4.05 - Commercial Zoning Sign Table

Sign Type	Form	Limitations (Where Permitted)	O-1 Zoning(150 Sq. Ft. Max)	C-1 Zoning(200 Sq. Ft. Max)	C-2 Zoning(300 Sq. Ft. Max)	C-3 Zoning(350 Sq. Ft. Max)
Address Sign			Р	Р	Р	Р
Free Standing Signs	Monument/ Ground- mounted Signs	Max.1 freestanding sign per roadway frontage	P Max. size: 64 Sq. Ft. Max. height: 8 Ft.	P Max. size: 64 Sq. Ft. Max. height: 8 Ft.	P Max. size: 80 Sq. Ft. Max. height: 10 Ft.	P Max. size: 96 Sq. Ft. Max. height: 12 Ft.
	Pole Signs		Х	X	P Max. 100 sq. ft. each and 25 ft. tall.	P Max. 120 sq. ft. each and 30 ft. tall.
	Changeable Copy (Electronic Message Centers)	See Section 3.07	X	X	P Max. 40% of the sign area or 48 sq. ft., whichever is less.	P Max. 40% of the sign area or 64 sq. ft., whichever is less.
	Shopping Center Directory Signs		x	P Max. 1 per Coordinated Shopping Center or Cul-de-sac Max Height 35 ft.	P Max. 1 per Coordinated Shopping Center or Cul-de-sac Max Height 35 ft.	P Max. 1 per Coordinated Shopping Center or Cul-de-sac Max Height 35 ft.
Wall- Attached Signs	Facade Signs	*	P Max Area: 1 sq. per 1 linear ft of frontage.	P Max Area: 1 sq. per 1 linear ft of frontage.	P Max Area: 2 sq. per 1 linear ft of frontage.	P Max Area: 2 sq. per 1 linear ft of frontage.
	Awning Signs	*	P Max Area: 1 sq. per 1 linear ft of frontage.	P Max Area: 1 sq. per 1 linear ft of frontage.	P Max Area: 2 sq. per 1 linear ft of frontage.	P Max Area: 2 sq. per 1 linear ft of frontage.
	Canopy Signs	*	P Max Area: 1 sq. per 1 linear ft of frontage	P Max Area: 1 sq. per 1 linear ft of frontage.	P Max Area: 2 sq. per 1 linear ft of frontage.	P Max Area: 2 sq. per 1 linear ft of frontage.
	Window Signs	*	P Max Area: 1 sq. per 1 linear ft of frontage	P Max Area: 1 sq. per 1 linear ft of frontage.	P Max Area: 2 sq. per 1 linear ft of frontage.	P Max Area: 2 sq. per 1 linear ft of frontage.
	Projecting Signs (Blade Signs)	* 1 per occupancy; Max. projection 8ft from building; Clearance:10 ft. above sidewalk grade, 14 ft. vehicular way grade.	P Max Area: 1 sq. per 1 linear ft of frontage.	P Max Area: 1 sq. per 1 linear ft of frontage.	P Max Area: 2 sq. per 1 linear ft of frontage.	P Max Area: 2 sq. per 1 linear ft of frontage.
Incidental Sign		No max. limit, provided area req. are met. Max. size: 6 SF per sign, 24 SF per occupancy.	Р	Р	Р	Р

Number allowed: No Limit unless otherwise noted, provided area requirements are met. (Area includes wall signs, awning signs, under canopy signs, canopy signs, projecting signs, and window signs). Other: Allowed on each building elevation for primary/principal buildings; Area: Max Area based on linear ft. of building frontage on elevation where the sign is installed.

- A. The Specific surface area of commercial signs displaying gasoline prices only shall be exempt from calculations of the total aggregate surface area.
- B. Internal businesses and brands contained within a host business are allowed exterior signage. The sign area utilized by the internal business/brand shall be deducted from the sign area allowed for the host business sign area.
- C. In the case of a corner lot fronting on two public streets, a business will be allowed to add an additional 100 square feet to the total maximum aggregate surface area of the permitted signs. To be used only for signs on one of the street frontages.
- D. No single sign may utilize more than 50% of the total maximum aggregate surface footage allowed. With the exception of the interstate sign zone.

4.06 - Signs in the Airport Industrial District

Signs in the Airport Industrial District are governed by the regulations established specifically for that district.

V. Section Five: Non-Conforming Signs

5.01 - Determination of Legal Nonconformity

- A. A nonconforming sign is any permanent sign that was legally established and maintained in compliance with the provisions of all applicable laws in effect at the time of original installation but that does not comply with the provisions of this sign ordinance as of the date this ordinance is adopted.
- B. A nonconforming sign, as defined above, shall be allowed continued use, except that the sign shall not be expanded, moved, or relocated, except in the case of street relocation. A nonconforming sign shall be allowed continued use even if ownership of the property changes.

5.02 - Loss of Legal Nonconforming Status - A legal nonconforming sign shall lose this designation in the following instances:

- A. When the sign is intentionally damaged or destroyed or fails to observe the following restrictions in cases of unintentional damage or destruction:
 - 1. If the sign face is unintentionally damaged or destroyed, the face may be replaced. The sign face supporting structure may be temporarily placed on the ground in order to replace the sign face or service the structure.
 - 2. If the structural components of the sign including the face structure is damaged or destroyed, the structure and face may be replaced with a new face and structure not to exceed the size, height or location of the established nonconforming sign.
- B. When the size of the sign is altered in any way, except toward compliance with this ordinance, it will lose its legal nonconforming status. This does not refer to change of copy, face of the sign, or normal maintenance. Normal maintenance does not include the replacement of structural elements.
- C. When the sign(s) advertising a building/development contains the majority of the businesses/tenants and the building/development undergoes major redevelopment such as demolition or expansion requiring a building permit. Exceptions:
 - 1. A remodel of an existing building will not cause the loss of legal non- conformity.

- 2. The construction of an additional building on the same property shall not cause the loss of legal non- conformity.
- D. When the sign is expanded, moved, or relocated, except in the case of street relocation.

VI. Section Six: Administration and Enforcement

6.01 – Administrative Official

- A. All sign permits shall be issued by the Administrative Official or his/ her designee. The Director of Community Development is the Administrative Official for the purposes of this Ordinance.
- B. The Administrative Official or his/ her designee is empowered, upon presentation of proper credentials, to enter or inspect any building, structure, or premises in the City for the purpose of inspection of a sign and its structural and electrical connections to ensure compliance with all applicable codes and ordinances. Such inspections shall be carried out during business hours unless an emergency exists.

6.02 - Variances

- A. A variance for height, location, type, etc. may be requested. No area variance may be requested.
- B. Requests for sign variances shall be in writing and shall be submitted along with the sign application. Such a request shall demonstrate that special conditions or circumstances exist that are not applicable to other lands, structures, or buildings such that a literal interpretation of the ordinance would result in an undue hardship.
- C. The Board of Zoning Adjustment shall review the request to determine if the variance should be granted and may grant or deny the request.
- D. If the Board of Zoning Adjustment denies the variance or takes no action on the request within 30 days following the variance request appearing on its agenda, the variance shall be deemed denied. The applicant may then appeal the decision to the City Council. The appeal must be submitted to the Planning Department no less than thirty(30) working days from the date of the Planning Commission's decision or the deemed denied date whichever may apply. In order to be placed on the City Council agenda, the appeal must be submitted no less than eleven (11) days prior to the City Council meeting. If the decision is appealed but it is within the 11 days prior to the next City Council meeting, it shall be placed on the following month's regularly scheduled City Council meeting agenda.
- E. A variance may be granted only when the requirements noted above have been met. The Board of Zoning Adjustment or City Council shall grant only the minimum variance required to make possible the variance request, provided that such variance will be in harmony with the general purpose and intent of the ordinance and will not be injurious to the neighborhood or otherwise detrimental to the public welfare.
- F. Fees shall be submitted and paid prior to review of the application. All fees are non-refundable. The fee shall be set in accordance with a schedule of fees adopted by the City Council. If no schedule of fees is adopted, following adoption of these regulations, the fee shall be two hundred fifty dollars (\$250).

6.03 - Alternative Signage Plan

- A. An alternative signage plan may be used where impractical situations would result from this Ordinance. Alternative locations, size or quantity may be justified due to topography, utility easements, lot configuration or subdivision (particularly with respect to a shopping center), or location and size of pre-existing development. Also, the proposed use or collection of uses may not be captured by the spirit and intent of this Ordinance, justifying an Alternative Signage Plan. Such plans shall require the approval of the Planning Commission.
- B. Application shall be made in the same manner as prescribed in §203. The application must additionally include a written letter of justification for the request detailing how the application meets the approval criteria. No application may be accepted without inclusion of a letter of justification.
- C. The fee for such applications shall be determined by a fee schedule adopted by the City Council. If no fee schedule is adopted following passage of these regulations, the fee shall be two hundred fifty dollars (\$250).
- D. At least one of the following conditions shall be met in order for an Alternative Signage Plan to be considered for approval:
 - The applicant must show that installation of signage per this Ordinance while meeting
 other site-specific constraints as listed above would put the site in direct violation of
 other City Ordinances or State or Federal regulations, under any practical site layout
 configuration.
 - The use(s) and/or architectural elements proposed for the site (as already approved by the Planning Department) are such that a standard sign plan under this Article would be considered not in keeping with the code and fail to meet the general purpose of the code outlined in this Ordinance.
 - 3. The sign is at least fifty (50) years old and can be determined to have important historic significance by the Administrative Official as being a historically important place, historically important business or entity, or embodying a design or features of historical importance based upon generally accepted historic preservation professional practice standards.
 - 4. Approval of the Alternative Signage Plan would result in a preferable outcome to the residents of Bryant in contrast to only advancing the property or economic interests of the applicant.

6.04 - Violations

- A. In cases of emergency, the Administrative Official or his/her designee may cause the immediate removal of a dangerous or defective sign without notice. Signs removed in this manner must present a hazard to the public safety as defined in the local building or traffic codes.
- B. In cases of illegal signs placed in the public right- of-way, or if banners or temporary signs become faded, worn or tattered; or have become detached from the structure designed to support the signage, the Administrative Official or his designee may cause immediate removal of the sign without notification of the owner of the sign.

6.05 - Removal of Signs by the Administrative Official

- A. Signs located within the public right-of-way or which fail to comply with the written orders of removal or repair are subject to removal, the Administrative Official or his designee may order removal of the sign in question. After removal, a notice shall be mailed to the sign owner stating the nature of the work and the date on which it was performed and demanding payment of the costs as certified by the Administrative Official or his designee. Alleged violators shall have sixty (60) days from the date of said notice in which to appeal to the Planning Commission. If the amount specified in the notice is not paid within sixty (60) days of the notice and no appeal to the Planning Commission has been formally lodged, it shall become an assessment upon a lien against the property of the sign owner, and will be certified as an assessment against the property together with a ten percent (10%) penalty for collection in the same manner as the real estate taxes
- B. The owner of the property upon which the sign is located shall be presumed to be the owner of all signs thereon unless documented facts to the contrary are brought to the attention of the Administrative Official or his designee, as in the case of a leased sign. For purposes of removal, the definition of sign shall include all embellishments and structures designed specifically to support the sign.
- C. Removed signs shall be stored at a location designated by the sign Administrative Official or his designee pending return to the owner(s). Signs will be stored in such a manner as to minimize damage to them. The sign Administrative Official or his designee will notify the owner of all removal costs and the procedures for retrieving the removed sign(s).
- D. Temporary signs located within the street right- of-way will be removed without notice and stored for 30 days pending return to owners.

6.06 - Penalties

- A. A violation of this Article shall be deemed a violation and shall be punishable by fine. Fines for a violation shall not be less than fifty dollars (\$50) and no more than two hundred dollars (\$200) per day the violation continues.
- B. If a second offense occurs within twelve (12) months of the prior offense, the fine shall be no less than one hundred dollars (\$100) per day the violation continues.
- C. If a third offense and any subsequent offenses occur within twelve (12) months of the second offense, the fine shall be no less two hundred dollars (\$200) per day the violation continues.

VII. Section Seven: Conflict, Severability and Effective Date

- **7.01 Conflict** If any portion of this code is found to be in conflict with any other provisions of any zoning, building, fire, safety, or health ordinance of the City code, the provision which establishes the stricter standard shall prevail.
- 7.02 Severability If any section, subsection, sentence, clause, or phrase of this code or its application to any person or circumstance is held invalid by the decision of any court of competent jurisdiction, the remainder of this code, or the application of the provision to other persons or circumstances is in effect and shall remain in full force and effect.
- **7.03** Effective Date This Code shall take effect and be in force upon the passage of this Ordinance.

VIII. Section Eight: Definitions

Certain terms are defined for the purposes of this Ordinance as follows:

A-Frame Sign (a.k.a Sandwich Board Sign or Sidewalk Sign) - A freestanding sign that is ordinarily in the shape of an "A" or some variation thereof, which is readily moveable and is not permanently attached to the ground or any structure.

Administrative Official - The person or person(s) designated, in writing, to administer and enforce this Ordinance by the Mayor of the City of Bryant. Where no such designation exists in writing, the Planning and Development Director and their assigns shall be responsible for administration of this Ordinance.

Applicant - Any person, firm, group, organization, or corporation applying for permits or other approvals required by this Ordinance.

Awning - A shelter projecting from and supported by the exterior wall of a building constructed of non-rigid materials on a supporting framework.

Awning Sign - A sign painted on, printed on, or attached flat against the surface of an awning in a permanent manner. Banners attached to awnings are not defined as awning signs.

Banner - A type of temporary sign on cloth, canvas, fabric, vinyl, or other flexible material which projects from or hangs from a building, pole or wire. Banners include flags, cable-hung banners and vertical banners. Depending upon its method of attachment, a banner is a flat-mounted wall sign, projecting sign, or free-standing sign.

Billboard - A permanent sign in a fixed location which meets any one or more of the following criteria:

- 1. It is used for the display of off-premise commercial messages;
- 2. The message display area, or any part thereof, is made available to message sponsors other than the owner(s) or operator(s) of the sign, typically for a fee or other consideration, i.e., it is general advertising for hire;
- 3. The sign is a principal use of the land, rather than appurtenant or accessory to some other principal use of the land;
- 4. The sign is subject to rules and regulations concerning outdoor advertising which are promulgated as a result of Minute Order 72-6 of the Arkansas State Highway Commission, a subsequent amendment of those rules and regulations, or other state regulation governing outdoor advertising;
- 5. The sign has a sign area greater than four hundred (400) square feet in size.

Blade Sign - see "Projecting Sign"

Building - As defined by the Zoning Code.

Canopy (Building) - A rigid multi sided structure covered with fabric, metal or other material and supported by a building at one or more points or extremities and by columns or posts embedded in the ground at other points or extremities. May be illuminated by means of internal or external sources. (compare "Marquee").

Canopy (Freestanding) - A rigid multi sided structure covered with fabric, metal or other material and supported by columns or posts embedded in the ground. May be illuminated by means of internal or external sources.

Canopy Sign - A sign affixed or applied to the exterior facing surface or surfaces of a building canopy or freestanding canopy. Banners attached to canopies are not defined as canopy signs.

Changeable Copy Sign - A sign on which the sign content can be changed or altered by manual, electric, electromechanical, or electronic means. Changeable copy signs include the following types:

- 1. Manual Changeable Copy Sign: Signs whose alphabetic, pictographic, or symbolic sign content can be changed or altered by manual means.
- Electrical Changeable Copy Sign: Signs whose alphabetic, pictographic, or symbolic sign
 content can be changed or altered on a fixed display surface composed of electrically
 illuminated or mechanically driven changeable segments, including electronic message
 boards.

City - Unless the context clearly discloses a contrary intent, the word "City" shall mean the City of Bryant.

Clearance (of a sign) - The smallest vertical distance between the grade of the adjacent sidewalk, pathway, street, highway, street curb, or vehicular/pedestrian passageway and the lowest point of any sign, including framework and embellishments, extending over that grade.

Clear View Zone - An area where placement of signs presents a hazard by obstructing the vision of pedestrian and vehicular traffic at street intersections, publicly accessible fire apparatus roads, driveways, or alleys. Such zones are determined from measuring the point of intersection of lines that extend along the edge of pavement between the aforementioned types of intersections.

Commercial Message or Speech - Any sign wording, logo, design, pictorial image, or other representation that, directly or indirectly, names, advertises, or calls attention to a business, commercial product, accommodation, service, or other commercial activity.

Copy - The graphic content of a sign surface in either permanent or removable letter, pictographic, symbolic, or alphabetic form.

Electronic Message Center - A sign that uses changing light (including LEDs) to form a message, pictures, symbols, or logos in a display controlled by electronic means.

Elevation - The entire side or front of a building including the parapet. Utilized in determining the permissible sign area.

Façade - The entire building front including the parapet.

Fire Apparatus Road - A road, whether public or private, from a building or development obtains access to a public right-of-way and which is at least twenty (20) feet in width.

Freestanding Sign - A sign supported permanently upon the ground by poles, braces, base, or similar support structure and not attached to any building. This sign type is inclusive of other sign types meeting this definition.

Frontage - The length of the property line of any one premise along a public right-of-way or publicly accessible fire apparatus road on which it borders.

Frontage, Building - The length of an outside building wall facing a frontage.

Government Sign - Any temporary or permanent sign erected and maintained by the city, county, state, or federal government for traffic direction or for designation of or direction to any school, hospital, historical site, or public service, property, or facility.

Ground-mounted Sign - A freestanding sign mounted directly to the ground supported by a structural base separate from the sign cabinet and with no poles visible between the sign and the ground.

Illegal Sign - A sign which does not meet the requirements of this code, was not legally permitted, or which does not have legal nonconforming status.

Illuminated Sign - A sign with an artificial light source incorporated internally or externally for the purpose of illuminating the sign.

Incidental Sign - A permanent sign, not exceeding four (4) square feet in size, giving information or direction for the convenience and necessity of the public such as "entrance", "exit", "no admittance", "telephone", "parking", etc.

Maintenance - Cleaning, painting, or minor repair of defective parts of a sign in a manner that does not alter the design, or structure of the sign.

Mansard - A sloped roof or roof-like facade architecturally comparable to a building wall.

Monument Sign - A freestanding sign mounted directly to the ground supported by a structural base separate from the sign cabinet and with no poles visible between the sign and the ground.

Noncommercial Message or Speech - Constitutionally protected speech or messages that addresses topics of public concern or controversy such as, by way of example and not limitation: politics, religion, philosophy, science, art, or social commentary. This definition shall be construed in light of relevant court decisions.

Nonconforming Sign - A sign which was erected legally, but which does not comply with subsequently enacted sign restrictions and regulations. Or, a sign which does not conform to the sign code requirements, but for which a variance or similar approval has been issued.

Occupancy - The portion of a building or premises owned, leased, rented, or otherwise occupied for a given use.

Off-Premise (sign) - A message or sign advertising commercial products, accommodations, services, or activities not provided in or on the property or premises upon which the sign or message is located. This definition does not include noncommercial messages.

On-Premise (sign) - A message or sign that advertises the commercial business, establishment, accommodation, services, or activities provided on the premises on which the sign is located, or is expected to be provided in the near future. In the case of developments subject to an alternative signage plan or which are designated as a regional scale development, all establishments subject to the

plan or in the development are considered on-premise when located inside the development or area of the approved plan. This definition does not include noncommercial messages.

Owner - A person recorded as such on official records. For the purposes of this Ordinance, the owner of property on which a sign is located is presumed to be the owner of the sign unless facts to the contrary are officially recorded or otherwise brought to the attention of the Administrative Official, e.g., a sign leased from a sign company.

Parapet - The extension of a false front or wall above a roofline.

Person - Any individual, corporation, association, firm, partnership, or similarly defined interest.

Pole Cover - Cover enclosing or decorating poles or other structural supports of a sign.

Pole Sign - See freestanding sign.

Portable Sign - Any sign designed to be moved easily and not permanently affixed to the ground or to a structure or building. Permanently affixed shall mean anchored to the ground as stipulated in Section 2303 Construction of the 1991 Edition of the Standard Building Code.

Post and Arm Sign - A sign with a height of four (4) feet or less and two (2) square feet or less in area supported by an upright post with a horizontal arm, from which a sign is suspended. No part of the structural support may be greater than six (6) inches in any dimension.

Projecting Sign - A sign, other than a flat wall sign, which is attached to and projects from a building wall or other structure not specifically designed to support the sign. Typically projecting from the facade of a building and perpendicular to the pedestrian or vehicular right of way.

Premises - A parcel of land with its appurtenances and building which, because of its unity of use, may be regarded as the smallest conveyable unit of real estate.

Pylon Sign - See "pole sign".

Roof Sign - A sign which is attached to a roof or to a structure located on a roof, exclusive of a mansard.

Roofline - The top edge of a roof or building parapet, whichever is higher, excluding any mansards, cupolas, pylons, chimneys, or minor projections.

Rotating Sign - See "Animated Sign, Mechanically Energized"

Sign - Any object, device, display, or structure or part thereof situated outdoors or adjacent to the interior of a window or doorway, which is used to advertise, identify, display, direct, or attract attention to an object, person, institution, organization, business, product, service, event, or location by any means including words, letters, pictures, logos, figures, designs, symbols, fixtures, colors, illumination, or projected images.

Sign Face - The area of a sign on which the copy is placed. This does not include the mounting structure. Sign face does not include an electronic message board or panel.

Sign Relocation - The movement of the sign to a new or changed location and includes without limitation any movement of the sign to a new location on the same structure, on the same parcel or elsewhere. Any movement of a sign, no matter how slight, is a relocation.

Structure - Any mechanical component to which the actual advertising face is attached. Including the pole.

Temporary Sign - A sign not constructed or intended for long-term use or which is portable is considered a temporary sign. This definition includes any sign not permanently embedded in the ground, or not permanently affixed to a building or sign structure that is permanently embedded in the ground. This includes banners, etc.

Under Canopy Sign - A sign fastened under a canopy structure and mounted perpendicular to the face of the building from which the canopy projects.

Vertical Banner - A banner hung or projecting from a banner pole in the public right-of way designated for civic use.



SIGN CODE

CITY OF BRYANT

Table of Contents:

Section One: Burness and Scope	Page 2
Section One: Purpose and Scope	rage 2
1.01 – Intent, Scope, and Applicability	
1.02 - Purpose	
1.03 - Authority Section Two: General Provisions	Da 2
	Page 3
2.01 - General	
2.02 – Signs Prohibited	
2.03 – Permit Requirement and Application	
2.04 – Signs Not Requiring Permits	
Section Three: Policies, Rules of Interpretation, and Standards	Page 6
3.01 – Message Neutrality	
3.02 – On-Premise/Off-Premise Distinction	
3.03 – Sign Area Measurement	
3.04 - Height	
3.05 – Setback Requirements	
3.06 – Lighting	
3.07 – Changeable Copy	
3.08 – Sign Projections from Buildings	
3.09 – Sign Similarity to Official Signs	
3.10 – Obstruction of Vision	
3.11 – Interference with Utilities	
3.12 – Maintenance Standards	
3.13 – Abandonment	
Section Four: Specific Requirements by Sign Type and Zoning District	Page 9
4.01 – Signs Allowed in PUDs or Other Special Districts	
4.02 – Aesthetic Corridors and Interstate Sign Zone	
4.03 – Temporary Sign Table	
4.04 – Sign Table	
4.05 – Signs in Airport Industrial District	
Section Five: Non-Conforming Signs	Page 14
5.01 – Determination of Legal Nonconformity	
5.02 – Loss of Legal Nonconforming Status	
Section Six: Administration and Enforcement	Page 15
6.01 – Administrative Official	
6.02 - Variances	
6.03 – Alternative Signage Plans	
6.04 - Violations	
6.05 – Removal of Signs by the Administrative Official	
6.06 - Penalties	
Section Seven: Conflict, Severability and Effective Date	Page 17
7.01 - Conflict	-
7.02 - Severability	
7.03 - Effective Date	
Section Eight: Definitions	Page 18

Highlighted Sections Key

Green - From Current Code

Yellow - Existing in Current Code But Rewritten or Expanded On

Orange - New Material

I. Section One: Purpose and Scope

1.01 - Intent, Scope, and Applicability

The scope of this Ordinance shall be to regulate signs intended to be viewed from any vehicular or pedestrian public right-of-way or public/private fire apparatus road. These regulations are intended to regulate signs in a manner that balances the right of free speech through sign display against the competing public and governmental interests in community aesthetics, safety, prevention of sign clutter and visual pollution, and other negative effects associated with excessive and/or improper signage.

These regulations shall be supplemented by additional ordinances and regulations established by the City of Bryant including the: Heart of Bryant Area Development Code and any other applicable ordinances as may be established. In the event of a conflict between these regulations and others, the most stringent regulations shall apply.

1.02 - Purpose

Signs are an important and necessary means of communication. When properly regulated, signs can serve as a great economic and aesthetic asset. This Article provides standards for the installation and maintenance of signs. All signs shall be installed and maintained in accordance with this Article, as applicable. The general purpose of these standards is to promote, preserve, and protect the health, safety, general welfare, convenience, and enjoyment of the public as well as to prevent the degradation of the aesthetic quality of Bryant, and to achieve the following:

A. Safety

To promote the safety of persons and property by providing that signs:

- 1. Do not create a hazard due to collapse, fire, collision, decay, abandonment, or other safety considerations;
- 2. Do not obstruct firefighting, police, and private security surveillance;
- 3. Do not create traffic hazards by confusing or distracting motorists;
- 4. Do not impair the motorist's ability to see pedestrians, obstacles, other vehicles, or to read traffic signs and signals;
- 5. Do not cause hazardous or unsafe driving conditions for motorists due to their lighting or visual motion; and,
- 6. Do not otherwise interfere with or detract from the safety of persons or property.

B. Communications Efficiency

To promote the efficient transfer of information in sign messages providing that:

- 1. Customers and other persons may identify and locate a business, establishment, or service;
- 2. No person or group is arbitrarily denied the use of the sight lines from the public right-of-way for communication purposes; and,
- 3. The messages in signs may otherwise be communicated efficiently.

C. Landscape Quality and Preservation

To protect the public welfare and to enhance the appearance and economy of the city, by providing signs that:

- 1. Do not unreasonably interfere with scenic views;
- 2. Do not create a nuisance to persons using the public rights-of-way;
- 3. Do not constitute a nuisance to occupancy of adjacent property by their brightness, light glare and reflection, size, height, movement, or visual movement;
- 4. Are not detrimental to land or property values;
- 5. Do not overwhelm people by the number of messages presented, and do not interfere with the exercise of freedom of choice to observe or ignore said messages, according to the observer's purpose;
- 6. Do not create or worsen visual clutter or visual blight;
- 7. Do not cover or blanket any prominent view of a structure or façade of historical or architectural significance;
- 8. Do not obstruct views of users of adjacent buildings to side yards, front yards, or to open space;
- 9. Are compatible with the fabric of existing neighborhoods and do not impose a foreign or inharmonious element to an existing skyline;
- 10. Contribute to the special character of particular areas or districts within the city, helping the observer to understand the city and be oriented within it;
- 11. Protect and preserve a quality landscape in the city; and
- 12. Otherwise enhance the appearance and economy of the city.

1.03 - Authority

This Ordinance is adopted under the authority conferred on the City of Bryant by the General Assembly of the State of Arkansas by the A.C.A. § 14-56-401 through § 14-56-426.

II. Section Two: General Provisions

2.01 - General

It shall be illegal for a person or entity to install, place, modify, move, or maintain a sign within the City of Bryant except in accordance with the regulations of this Ordinance. These regulations establish the minimum standards for the installation, construction, and maintenance of signage. The number and area of signs as outlined in these regulations are intended to be maximum standards. These regulations shall not apply to any signage which is not directly viewable from a public street, alley, trail, or publicly accessible fire-apparatus road. Signs shall only be permitted upon lots/parcels or buildings which are not vacant and occupied by a conforming or nonconforming primary use.

2.02 - Signs Prohibited - The following types of signs are prohibited in all districts:

- A. Abandoned signs.
- B. Signs imitating or resembling official traffic or government signs or signals.
- C. Signs imitating warning signals.

- D. Signs within Right-of-Way. No sign whatsoever, whether temporary or permanent, except erected by an official governmental agency is permitted within any street or highway right-of-way or City of Bryant public easement.
- E. No signs may be painted on or attached to trees, rocks, or other natural formations, fence posts, utility poles, public benches, streetlights, or building roofs.
- F. Portable signs. A portable sign is any sign designed to be moved easily and not permanently affixed to the ground or to a structure or building.
- G. Off-premise/off-site signs, except as permitted by Bryant Billboard Ordinance No. 2006-42.
- H. Signs that are mounted, attached, or painted on trailers, boats or vehicles when parked to be used as additional signage on or near a business premises; and similar signs.
 - 1. No vehicle or trailer with advertising message mounted or painted thereon may be parked continuously for more than fifteen (15) consecutive calendar days in any zoning district, so that it becomes an advertising sign.
 - 2. Exception Such vehicles or trailers parked on active construction sites or within a commercial zoning district with an approved temporary business permit for the vehicle or trailer are exempt from this regulation.

2.03 - Permit Requirement and Application

Except where explicitly exempted from permitting requirements by this Ordinance, no sign may be erected, transferred, rebuilt, changed, or structurally altered unless a permit has been issued by the Administrative Official or his/her designee. Addition or modification of illumination of any existing sign which changes the form or intensity of the sign's lighting shall require a sign permit.

Maintenance of existing signs, including change of copy, painting of support structures, and same for the same exchange of lighting elements shall not require a sign permit. Sign design changes or structural alteration of a sign or sign support structure shall not be considered maintenance.

A. Applications

Application for a sign permit shall be made by means provided by the City of Bryant and shall contain at least the following:

- 1. Applicant Information. Name and address of the applicant and/or contractor.
- 2. Location Information. Street address and/or location of the property where the signage will be located.
- 3. Property Owner/Authorized Agent. Name and address of the property owner of the sign location along with proof the applicant is an authorized agent of the property owner, if the applicant is not the property owner.
- 4. Scaled Site Plan. A scaled site plan showing the location(s) of the signage on the property or building and showing street right-of-way, property lines, and easements as well as relationship to major site features such as buildings, parking, etc. For wall signs, provide dimension of walls and all walls signs (including windows) on the affected building elevation(s).
- 5. Scaled Sign Drawing. A scaled drawing(s) of the signage showing the design and including dimensions of the sign height, area, design, content, and dimensions of the sign as well as the design and dimensions of any measures used to support the sign or used to affix the sign to a wall, window or the ground.

- 6. Materials List and Illumination Design. Indication of materials used for the signage along with details/design on how the sign will be illuminated.
- 7. Sign Calculations. Computation of the total sign area, the area of each individual sign, the height of each sign, and the total number and size of existing and proposed signs on the site or structure.
- 8. Structural Plans. Structural design plans developed by a licensed professional engineer shall be required for any sign with a support structure exceeding twenty (20) feet tall.
- 9. Other Information. Other information as required by the Administrative Official or his/her designee that is reasonably necessary to demonstrate compliance with these regulations.

B. Application Approval and Issuance

The Administrative Official or his/her designee shall be charged with review of all sign permit applications based upon provisions of this Ordinance and other applicable regulations. Review shall be completed within thirty (30) days from receipt of the completed application, including all fees. A decision must be rendered to approve, deny, or provide notice of deficiencies in the application by the end of this thirty (30) day review period. A notice of deficiencies in the application will be provided in writing to the applicant. Any application which is amended or corrected within sixty (60) days of receipt of a notice of deficiencies in the application shall not be charged an additional sign review fee. An application shall only be approved when full compliance of the application with these regulations is demonstrated. False statements or misrepresentations of facts in the application may constitute grounds for denial of an application. For any application which is denied, a written explanation of denial will be provided to the applicant upon request.

C. Fee

Fees shall be submitted and paid prior to review of the application. All fees are non-refundable. The fee shall be set in accordance with a schedule of fees adopted by the City Council. If no schedule of fees is adopted, following adoption of these regulations, the fee shall be fifty dollars (\$50) per sign. Unpermitted work completed prior to approval of a sign permit shall be assessed a one-hundred fifty-dollar (\$150) fee payable prior to issuance of a sign permit for any subsequent work. All fees shall be in addition to any applicable state trade fees.

D. Inspection and Expiration

The person or contractor completing the work covered under the permit shall notify the Administrative Official or his/her designee after completion of work. A final inspection, in addition to any footing or electrical inspections, shall be required to confirm compliance with the terms of the sign permit. All work covered under a sign permit shall be completed within twelve (12) months of the date of issuance of the permit, or the permit shall become void and null. The Administrative Official may revoke any permit or order any sign removed upon notice and for cause as set out in this Ordinance.

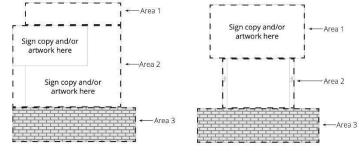
- **2.04** Signs Not Requiring Permits The following types of signs are exempt from the permit requirements but must be in conformance with all other requirements of the ordinance:
 - A. Temporary Signs.
 - B. Signs less than two (2) square feet in size that are non-illuminated and attached to a building or structure or supported by a post and arm structure, limited to one (1) per building.
 - C. Governmental signs and official public signs, including but not limited to, wayfinding signs, public notice signs, required postings by state/federal/local law, safety signs, danger signs, or traffic signs.
 - D. Window signs.
 - E. Incidental signs less than Six (6) square feet in size.
 - F. Markers located at historic sites which are recognized by local, state, or federal authorities.
 - G. A-Frame signs. Cannot block sidewalks.
 - H. Signs created by landscaping and comprised only of vegetation.
 - I. Handheld signs displaying protected noncommercial messages.

III. Section Three: Policies, Rules of Interpretation, and Standards

3.01 – Message Neutrality - This Ordinance is not intended to regulate signs in a manner that favors commercial speech over noncommercial speech. A noncommercial message may, in whole or in part, substitute a commercial message on any sign, provided all requirements of this Ordinance and other applicable regulations are met. This Ordinance is not intended in any way to regulate the message or content of any form of temporary signage.

3.02 – On-Premise/Off-Premise Distinction - The distinction between on-premise and off-premise signage applies only to permanent signage with a commercial message. It does not apply to noncommercial messages or temporary signs.

3.03 – Sign Area Measurement - When calculating the surface area of any sign, a maximum of three (3) distinct and abutting "Areas" made up of squares or rectangles may be used to encompass the extreme limits of the writing, representation, emblem, or other display, together with any material or color forming an integral part of the background of



the display or used to differentiate the sign from the backdrop or structure against which it is placed. The minimum size for an "Area" is one square foot. Calculations shall be based upon measuring the largest sign face. No more than two (2) sign faces shall be permitted. Calculations shall not include the pole support structure for signs exceeding ten (10) feet in height. For freestanding signs, only one side or sign face shall be used to determine the area.



3.04 – Height - When determining height, the average established ground level beneath the sign shall be used for measurement. Where the elevation of a street curb or sidewalk is higher than the average established ground level, height shall be measured from the elevation of the street curb or sidewalk. Any berm or fill greater than one (1) foot tall placed at the base of the sign shall not be considered the average established ground level.

3.05 - Setback Requirements

- A. No Sign shall be erected or maintained except in conformity with the following setback requirements:
 - 1. Front: Signs shall be set back a minimum of ten (10) feet from back of curb, edge of roadway surface, or street right- of-way, whichever is greater.
 - 2. Side: All signs shall be set back a minimum of ten (10) feet from the nearest side property line
- B. Exceptions: The above setback requirements shall not apply to those signs mounted on building walls lawfully sited within the setback space, when such signs otherwise conform to the provisions of this ordinance.
- C. No sign shall block sidewalk, multi-use trail, or pedestrian pathway.

3.06 - Lighting

- A. Unless otherwise prohibited by this Ordinance, all signs may be illuminated. No illuminated sign shall be permitted within which faces the front, side, or rear lot lines of any residential lot regardless of zoning district and is located within fifty (50) feet thereof.
- B. Every part of the light source of any illuminated sign shall be concealed from view from vehicular traffic in the public right-of-way or adjacent property. The light shall not travel from the light source directly to vehicular traffic in the public right-of-way or adjacent property, but instead shall be visible only from a reflecting or diffusing surface.
- C. This provision shall not apply to neon tube lighting or electronic message centers operating in accordance with this Ordinance.
- D. Backlit Illuminated Awnings- Unless expressly provided otherwise in this Ordinance, awning signs may be illuminated, including without limitation by backlighting.
- **3.07 Changeable Copy** Unless otherwise specified by this Ordinance, any sign herein allowed may use manual changeable copy or electronic message centers as follows:
 - A. Electronic message centers in C-2 and C-3 Commercial Zoning Districts may display animation so long as flashing is not utilized.
 - B. Electronic message centers are not allowed in any residential zoning district.
 - C. All electronic message centers must be equipped with automatic dimming technology which automatically adjusts the sign's brightness in direct correlation with natural ambient light conditions.
 - D. The light emitted by an electronic changeable copy sign shall not exceed a brightness level of 0.3-foot candles above ambient levels as measured by a foot-candle meter at the distance and using the method described below.
 - 1. The reading shall be taken with the meter aimed directly at the digital sign at a distance of 150 ft or neighboring property line, whichever is less.
 - 2. Measurements of ambient light and sign output may be taken at any time. Nighttime measurements shall be taken no less than 30-minutes past sunset and no more than 30-minutes prior to sunrise.

3. Ambient light shall be determined using a foot-candle meter at the appropriate distance as indicated in this Section while the electronic changeable copy sign is off or displaying all black copy. Increased ambient light caused by the electronic changeable copy sign shall be determined by using the same meter at the same location after causing the electronic changeable copy sign to show full white copy. If the difference in the two (2) readings is greater than 0.3-foot candles, then the light emitted by the electronic changeable copy sign exceeds the level authorized by this Section.

3.08 - Sign Projections from Buildings - Signs attached to and wholly supported by a building shall not project more than eight (8) feet from any building and the bottom of such sign shall not be less than ten (10) feet above the sidewalk or fourteen (14) feet above a vehicular right of way and shall not project into the public right- of-way.

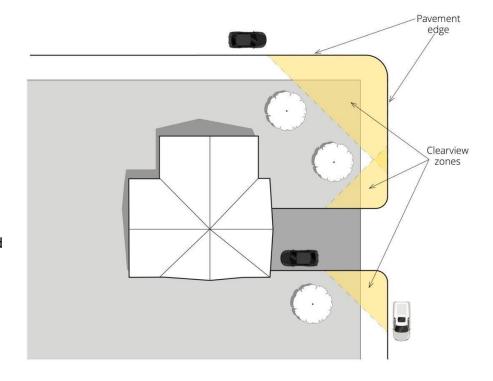
3.09 - Sign Similarity to Official Signs - No sign may be placed or designed so as to simulate or interfere with traffic control devices or official highway signs.

3.10 - **Obstruction of Vision** - No sign or sign landscaping may be installed in a manner to obstruct vision of pedestrian and vehicular traffic at street intersections, driveways, alleys, or publicly accessible fire apparatus roads.

No sign or sign landscaping in excess of two (2) feet in height may be installed in a clear view zone. Clear view zones areas are measured from the point of intersection of lines that extend along the edge of pavement at intersections between streets or publicly accessible fire apparatus roads and another street, another publicly accessible fire apparatus road, driveway, or alley. See clear view zone figure.

The measurements for clear view zones shall be as follows:

- A. Street/publicly accessible fire apparatus road to street/publicly accessible fire apparatus road intersections:
 Thirty (30) feet.
- B. Driveway/alley and street/publicly accessible fire apparatus road:
 Twenty (20) feet.



3.11 - Interference with Utilities - No part of any sign shall be located within or over the designated safety zone of any City of Bryant water, sewer, and drainage easement.

3.12 – Maintenance Standards - Every sign, including those specifically exempt from this ordinance in respect to permits and permit fees, and all parts, portions, and materials shall meet these maintenance standards.

- A. All sign(s)/sign support structures and premises surrounding the same shall be maintained in a clean, sanitary condition free and clear of all rubbish and weeds.
- B. All sign(s)/sign support structures shall be kept in compliance with all building and electrical codes, in conformance with the requirements of this Ordinance.
- C. All sign(s)/sign support structures shall be kept free of deterioration, breakage, termite damage, rot, corrosion, rust, or loosening. All paint and materials shall be kept free of cracking, peeling, or fading.

3.13 – Abandonment - Abandoned signs shall be required to be removed. For signs which are legally permitted and conforming, removal shall consist of removal of any sign message. Signs which are legally nonconforming or otherwise nonconforming, removal shall consist of total removal of the sign including all sign support structures.

Excluding billboards, a sign shall be considered abandoned when the building or lot/parcel upon which the sign is located is no longer occupied and vacant or actively being marketed for sale or lease for a period of more than ninety (90) consecutive days.

IV. Section Four: Specific Requirements by Sign Type and Zoning District

4.01 – Signs Allowed in Planned Unit Developments or Other Special Districts - Sign requirements for districts not covered by these regulations including Planned Unit Developments (PUDs) and other forms of special zoning shall be established by the document or regulations created for the development or district. If not established for the development or in the regulations pertaining to the special district, an applicant may petition for the development or district to be treated similarly to one or more of the districts contained in this Ordinance. The Administrative Official shall make a written determination pertaining to the request based on the similarity of the development or district(s) to one or more of the districts in this Ordinance. If the Administrative Official denies the petition, the applicant may request an appeal of a decision of the Administrative Official.

4.02 - Aesthetic Corridors and Interstate Sign Zone

A. Aesthetic Corridors

Freestanding or pole signs that are constructed, removed, destroyed or replaced shall be replaced only with a monument or ground-mounted sign when the building or parcel/lot is located with lot frontage and/or obtains access via driveway or publicly accessible fire apparatus road along the roadways listed below. Such signs shall meet all other regulations.

- 1. Springhill Road
- 2. Hilldale Road
- 3. Bryant Parkway
- 4. Woodland Park

- 5. Springhill Overpass to Woodland Park
- 6. Prickett Road from Woodland Park to Reynolds Road
- 7. Prickett Road
- 8. Boone Road
- 9. Reynolds Road from Mills Park Road, South to City Limits line.
- 10. Mt. Carmel Road
- 11. Brandon Road

B. Interstate Sign Zone

- 1. Freestanding or pole signs must be located in C-3 zoning and be 100 feet from the residentially zoned property.
- 2. Freestanding or pole signs within five hundred (500) feet of the centerline of the median of Interstate 30 shall not exceed seventy-five (75) feet in height and two hundred (200) square feet in size.
- 3. Freestanding or pole signs within seven hundred fifty (750) feet of the centerline of the median of Interstate 30 shall not exceed fifty (50) feet in height and one hundred fifty (150) square feet in size

4.03 - Temporary Sign Table

Sign Type/Form	Limitations (Where Permitted)	Residential Zoning Districts - R-1, R-1.S, R-2, R-E, R-M	Residential Zoning District - Non-Residential Use	Commercial O-1	Commercial C-1	Commercial C-2	Commercial C-3
Construction Signs	When a building or parcel/lot is under construction or renovation	Parcel/Lot,	P Max. 4 per Building or Parcel/Lot, Max. area: 64 sq. ft. each	or Parcel/Lot,	or Parcel/Lot,	P Max. 4 per Building or Parcel/Lot, Max. area: 64 sq. ft. each	or Parcel/Lot,
Real-Estate Signs	Number Allowed: 1 per frontage and/or 1 per tenant lease space	P 1 additional sign allowed for no more than 36 hours when the property is open to the public. 6 sq. ft. Max. area, Max Height: 6ft	Р	P	Р	Р	P
Temporary Signs During Election	Display Time Duration: 70 calendar days prior or 7 days following any federal, state, or local election authorized by the Saline County Election Commission and held in the City of Bryant.	Р	Р	P	Р	Р	P
Garage, Yard, or Estate Sale Signs	Number Allowed: 1 per frontage. Installation: Ground mounted on a stake or wire frame. Max. Size and Height: 6 sq. ft. and 4 ft. tall. Time Duration: No more than 48 hours.	Р	Р	₽	Р	Р	<u>.</u>
A-frame Signs	Number Allowed: 1 per building. Max. Size and Height: 6 sq. ft. and 3ft. tall. Must maintain a 5 ft. clearance for pedestrians.	х	Р	P	Р	Р	₽
General Temporary Signs	Number Allowed: 1 per building or parcel/lot. Max. Size and Height: 32 sq. ft. and 6 ft. tall. Signs such as banners, pennants, and posters are considered temporary signs. Time Duration: 7 Days.	Х	Р	P	Р	Р	P

4.04 - Residential Zoning Sign Table

Sign Type	Form	Limitations (Where Permitted)	R- 1, R-1.S, R-2, R-E, R-M Zoning	Non-Residential Use in Residential Zoning District
Address Sign			Р	Р
Free Standing Signs	Monument/ Ground- mounted Signs	Max.1 freestanding sign per Frontage.	Max. 1 sign per frontage external to the subdivisions or neighborhood; Max. size 48 sq. ft., Max. height 6 ft.; Setback: May be placed at the property line, provided it does not extend into the clear view zone or easement.	P Max. 1 sign; Max. Size; 48 sq. ft.; max height 6 ft.; Setback: May be placed at the property line, provided it does not extend into the clear view zone or easement.
	Pole Signs		X	X
	Changeable Copy (Electronic Message Centers)		X	Х
	Shopping Center Directory Signs		X	Х
Wall- Attached Signs	Facade Signs	*	X	P
	Awning Signs	*	X	P
	Canopy Signs	*	x	P
	Window Signs	*	×	P
	Projecting Signs (Blade Signs)	* 1 per occupancy; May not project more than 8 ft. from the side of the building; Clearance:10 ft. above sidewalk grade and 14 ft. vehicular way grade.	X	Р
Incidental Sign		Number Allowed: No limit, provided area requirements are met. Max. size: 6 sq. ft. per sign, 24 sq. ft. per occupancy.	Р	Р

Number allowed: No Limit unless otherwise noted, provided area requirements are met. (Area includes wall signs, awning signs, under canopy signs, canopy signs, projecting signs, and window signs). Other: Allowed on each building elevation for primary/principal buildings; Max Area: 1 sq. per 1 linear ft of building frontage on elevation where the sign is installed. Maximum total area per occupancy 32 sq. ft.

4.05 - Commercial Zoning Sign Table

Sign Type	Form	Limitations (Where Permitted)	O-1 Zoning(150 Sq. Ft. Max)	C-1 Zoning(200 Sq. Ft. Max)	C-2 Zoning(300 Sq. Ft. Max)	C-3 Zoning(350 Sq. Ft. Max)
Address Sign			Р	Р	Р	Р
Free Standing Signs	Monument/ Ground- mounted Signs	Max.1 freestanding sign per roadway frontage	P Max. size: 64 Sq. Ft. Max. height: 8 Ft.	P Max. size: 64 Sq. Ft. Max. height: 8 Ft.	P Max. size: 80 Sq. Ft. Max. height: 10 Ft.	P Max. size: 96 Sq. Ft. Max. height: 12 Ft.
	Pole Signs		Х	X	P Max. 100 sq. ft. each and 25 ft. tall.	P Max. 120 sq. ft. each and 30 ft. tall.
	Changeable Copy (Electronic Message Centers)	See Section 3.07	X	×	P Max. 40% of the sign area or 48 sq. ft., whichever is less.	P Max. 40% of the sign area or 64 sq. ft., whichever is less.
	Shopping Center Directory Signs		x	P Max. 1 per Coordinated Shopping Center or Cul-de-sac Max Height 35 ft.	P Max. 1 per Coordinated Shopping Center or Cul-de-sac Max Height 35 ft.	P Max. 1 per Coordinated Shopping Center or Cul-de-sac Max Height 35 ft.
Wall- Attached Signs	Facade Signs	*	P Max Area: 1 sq. per 1 linear ft of frontage.	P Max Area: 1 sq. per 1 linear ft of frontage.	P Max Area: 2 sq. per 1 linear ft of frontage.	P Max Area: 2 sq. per 1 linear ft of frontage.
	Awning Signs	*	P Max Area: 1 sq. per 1 linear ft of frontage.	P Max Area: 1 sq. per 1 linear ft of frontage.	P Max Area: 2 sq. per 1 linear ft of frontage.	P Max Area: 2 sq. per 1 linear ft of frontage.
	Canopy Signs	*	P Max Area: 1 sq. per 1 linear ft of frontage	P Max Area: 1 sq. per 1 linear ft of frontage.	P Max Area: 2 sq. per 1 linear ft of frontage.	P Max Area: 2 sq. per 1 linear ft of frontage.
	Window Signs	*	P Max Area: 1 sq. per 1 linear ft of frontage	P Max Area: 1 sq. per 1 linear ft of frontage.	P Max Area: 2 sq. per 1 linear ft of frontage.	P Max Area: 2 sq. per 1 linear ft of frontage.
	Projecting Signs (Blade Signs)	1 per occupancy: Max. projection 8ft from building; Clearance:10 ft. above sidewalk grade, 14 ft. vehicular way grade.	P Max Area: 1 sq. per 1 linear ft of frontage.	P Max Area: 1 sq. per 1 linear ft of frontage.	P Max Area: 2 sq. per 1 linear ft of frontage.	P Max Area: 2 sq. per 1 linear ft of frontage.
Incidental Sign		No max. limit, provided area req. are met. Max. size: 6 SF per sign, <mark>24 SF per</mark> occupancy.	Р	Р	Р	Р

Number allowed: No Limit unless otherwise noted, provided area requirements are met. (Area includes wall signs, awning signs, under canopy signs, canopy signs, projecting signs, and window signs). Other: Allowed on each building elevation for primary/principal buildings; Area: Max Area based on linear ft. of building frontage on elevation where the sign is installed.

- A. The Specific surface area of commercial signs displaying gasoline prices only shall be exempt from calculations of the total aggregate surface area.
- B. Internal businesses and brands contained within a host business are allowed exterior signage. The sign area utilized by the internal business/brand shall be deducted from the sign area allowed for the host business sign area.
- C. In the case of a corner lot fronting on two public streets, a business will be allowed to add an additional 100 square feet to the total maximum aggregate surface area of the permitted signs. To be used only for signs on one of the street frontages.
- D. No single sign may utilize more than 50% of the total maximum aggregate surface footage allowed. With the exception of the interstate sign zone.

4.06 - Signs in the Airport Industrial District

Signs in the Airport Industrial District are governed by the regulations established specifically for that district.

V. Section Five: Non-Conforming Signs

5.01 - Determination of Legal Nonconformity

- A. A nonconforming sign is any permanent sign that was legally established and maintained in compliance with the provisions of all applicable laws in effect at the time of original installation but that does not comply with the provisions of this sign ordinance as of the date this ordinance is adopted.
- B. A nonconforming sign, as defined above, shall be allowed continued use, except that the sign shall not be expanded, moved, or relocated, except in the case of street relocation. A nonconforming sign shall be allowed continued use even if ownership of the property changes.
- **5.02 Loss of Legal Nonconforming Status** A legal nonconforming sign shall lose this designation in the following instances:
 - A. When the sign is intentionally damaged or destroyed or fails to observe the following restrictions in cases of unintentional damage or destruction:
 - 1. If the sign face is unintentionally damaged or destroyed, the face may be replaced. The sign face supporting structure may be temporarily placed on the ground in order to replace the sign face or service the structure.
 - 2. If the structural components of the sign including the face structure is damaged or destroyed, the structure and face may be replaced with a new face and structure not to exceed the size, height or location of the established nonconforming sign.
 - B. When the size of the sign is altered in any way, except toward compliance with this ordinance, it will lose its legal nonconforming status. This does not refer to change of copy, face of the sign, or normal maintenance. Normal maintenance does not include the replacement of structural elements.
 - C. When the sign(s) advertising a building/development contains the majority of the businesses/tenants and the building/development undergoes major redevelopment such as demolition or expansion requiring a building permit. Exceptions:
 - 1. A remodel of an existing building will not cause the loss of legal non-conformity.

- 2. The construction of an additional building on the same property shall not cause the loss of legal non- conformity.
- D. When the sign is expanded, moved, or relocated, except in the case of street relocation.

VI. Section Six: Administration and Enforcement

6.01 - Administrative Official

- A. All sign permits shall be issued by the Administrative Official or his/ her designee. The Director of Community Development is the Administrative Official for the purposes of this Ordinance.
- B. The Administrative Official or his/ her designee is empowered, upon presentation of proper credentials, to enter or inspect any building, structure, or premises in the City for the purpose of inspection of a sign and its structural and electrical connections to ensure compliance with all applicable codes and ordinances. Such inspections shall be carried out during business hours unless an emergency exists.

6.02 - Variances

- A. A variance for height, location, type, etc. may be requested. No area variance may be requested.
- B. Requests for sign variances shall be in writing and shall be submitted along with the sign application. Such a request shall demonstrate that special conditions or circumstances exist that are not applicable to other lands, structures, or buildings such that a literal interpretation of the ordinance would result in an undue hardship.
- C. The Board of Zoning Adjustment shall review the request to determine if the variance should be granted and may grant or deny the request.
- D. If the Board of Zoning Adjustment denies the variance or takes no action on the request within 30 days following the variance request appearing on its agenda, the variance shall be deemed denied. The applicant may then appeal the decision to the City Council. The appeal must be submitted to the Planning Department no less than thirty(30) working days from the date of the Planning Commission's decision or the deemed denied date whichever may apply. In order to be placed on the City Council agenda, the appeal must be submitted no less than eleven (11) days prior to the City Council meeting. If the decision is appealed but it is within the 11 days prior to the next City Council meeting, it shall be placed on the following month's regularly scheduled City Council meeting agenda.
- E. A variance may be granted only when the requirements noted above have been met. The Board of Zoning Adjustment or City Council shall grant only the minimum variance required to make possible the variance request, provided that such variance will be in harmony with the general purpose and intent of the ordinance and will not be injurious to the neighborhood or otherwise detrimental to the public welfare.
- F. Fees shall be submitted and paid prior to review of the application. All fees are non-refundable. The fee shall be set in accordance with a schedule of fees adopted by the City Council. If no schedule of fees is adopted, following adoption of these regulations, the fee shall be two hundred fifty dollars (\$250).

6.03 - Alternative Signage Plan

- A. An alternative signage plan may be used where impractical situations would result from this Ordinance. Alternative locations, size or quantity may be justified due to topography, utility easements, lot configuration or subdivision (particularly with respect to a shopping center), or location and size of pre-existing development. Also, the proposed use or collection of uses may not be captured by the spirit and intent of this Ordinance, justifying an Alternative Signage Plan. Such plans shall require the approval of the Planning Commission.
- B. Application shall be made in the same manner as prescribed in §203. The application must additionally include a written letter of justification for the request detailing how the application meets the approval criteria. No application may be accepted without inclusion of a letter of justification.
- C. The fee for such applications shall be determined by a fee schedule adopted by the City Council. If no fee schedule is adopted following passage of these regulations, the fee shall be two hundred fifty dollars (\$250).
- D. At least one of the following conditions shall be met in order for an Alternative Signage Plan to be considered for approval:
 - The applicant must show that installation of signage per this Ordinance while meeting other site-specific constraints as listed above would put the site in direct violation of other City Ordinances or State or Federal regulations, under any practical site layout configuration.
 - 2. The use(s) and/or architectural elements proposed for the site (as already approved by the Planning Department) are such that a standard sign plan under this Article would be considered not in keeping with the code and fail to meet the general purpose of the code outlined in this Ordinance.
 - 3. The sign is at least fifty (50) years old and can be determined to have important historic significance by the Administrative Official as being a historically important place, historically important business or entity, or embodying a design or features of historical importance based upon generally accepted historic preservation professional practice standards.
 - 4. Approval of the Alternative Signage Plan would result in a preferable outcome to the residents of Bryant in contrast to only advancing the property or economic interests of the applicant.

6.04 - Violations

- A. In cases of emergency, the Administrative Official or his/her designee may cause the immediate removal of a dangerous or defective sign without notice. Signs removed in this manner must present a hazard to the public safety as defined in the local building or traffic codes.
- B. In cases of illegal signs placed in the public right- of-way, or if banners or temporary signs become faded, worn or tattered; or have become detached from the structure designed to support the signage, the Administrative Official or his designee may cause immediate removal of the sign without notification of the owner of the sign.

6.05 - Removal of Signs by the Administrative Official

- A. Signs located within the public right-of-way or which fail to comply with the written orders of removal or repair are subject to removal, the Administrative Official or his designee may order removal of the sign in question. After removal, a notice shall be mailed to the sign owner stating the nature of the work and the date on which it was performed and demanding payment of the costs as certified by the Administrative Official or his designee. Alleged violators shall have sixty (60) days from the date of said notice in which to appeal to the Planning Commission. If the amount specified in the notice is not paid within sixty (60) days of the notice and no appeal to the Planning Commission has been formally lodged, it shall become an assessment upon a lien against the property of the sign owner, and will be certified as an assessment against the property together with a ten percent (10%) penalty for collection in the same manner as the real estate taxes
- B. The owner of the property upon which the sign is located shall be presumed to be the owner of all signs thereon unless documented facts to the contrary are brought to the attention of the Administrative Official or his designee, as in the case of a leased sign. For purposes of removal, the definition of sign shall include all embellishments and structures designed specifically to support the sign.
- C. Removed signs shall be stored at a location designated by the sign Administrative Official or his designee pending return to the owner(s). Signs will be stored in such a manner as to minimize damage to them. The sign Administrative Official or his designee will notify the owner of all removal costs and the procedures for retrieving the removed sign(s).
- D. Temporary signs located within the street right- of-way will be removed without notice and stored for 30 days pending return to owners.

6.06 - Penalties

- A. A violation of this Article shall be deemed a violation and shall be punishable by fine. Fines for a violation shall not be less than fifty dollars (\$50) and no more than two hundred dollars (\$200) per day the violation continues.
- B. If a second offense occurs within twelve (12) months of the prior offense, the fine shall be no less than one hundred dollars (\$100) per day the violation continues.
- C. If a third offense and any subsequent offenses occur within twelve (12) months of the second offense, the fine shall be no less two hundred dollars (\$200) per day the violation continues.

VII. Section Seven: Conflict, Severability and Effective Date

- **7.01 Conflict** If any portion of this code is found to be in conflict with any other provisions of any zoning, building, fire, safety, or health ordinance of the City code, the provision which establishes the stricter standard shall prevail.
- 7.02 Severability If any section, subsection, sentence, clause, or phrase of this code or its application to any person or circumstance is held invalid by the decision of any court of competent jurisdiction, the remainder of this code, or the application of the provision to other persons or circumstances is in effect and shall remain in full force and effect.
- **7.03** Effective Date This Code shall take effect and be in force upon the passage of this Ordinance.

VIII. Section Eight: Definitions

Certain terms are defined for the purposes of this Ordinance as follows:

A-Frame Sign (a.k.a Sandwich Board Sign or Sidewalk Sign) - A freestanding sign that is ordinarily in the shape of an "A" or some variation thereof, which is readily moveable and is not permanently attached to the ground or any structure.

Administrative Official - The person or person(s) designated, in writing, to administer and enforce this Ordinance by the Mayor of the City of Bryant. Where no such designation exists in writing, the Planning and Development Director and their assigns shall be responsible for administration of this Ordinance.

Applicant - Any person, firm, group, organization, or corporation applying for permits or other approvals required by this Ordinance.

Awning - A shelter projecting from and supported by the exterior wall of a building constructed of non-rigid materials on a supporting framework.

Awning Sign - A sign painted on, printed on, or attached flat against the surface of an awning in a permanent manner. Banners attached to awnings are not defined as awning signs.

Banner - A type of temporary sign on cloth, canvas, fabric, vinyl, or other flexible material which projects from or hangs from a building, pole or wire. Banners include flags, cable-hung banners and vertical banners. Depending upon its method of attachment, a banner is a flat-mounted wall sign, projecting sign, or free-standing sign.

Billboard - A permanent sign in a fixed location which meets any one or more of the following criteria:

- 1. It is used for the display of off-premise commercial messages;
- 2. The message display area, or any part thereof, is made available to message sponsors other than the owner(s) or operator(s) of the sign, typically for a fee or other consideration, i.e., it is general advertising for hire;
- 3. The sign is a principal use of the land, rather than appurtenant or accessory to some other principal use of the land;
- 4. The sign is subject to rules and regulations concerning outdoor advertising which are promulgated as a result of Minute Order 72-6 of the Arkansas State Highway Commission, a subsequent amendment of those rules and regulations, or other state regulation governing outdoor advertising;
- 5. The sign has a sign area greater than four hundred (400) square feet in size.

Blade Sign - see "Projecting Sign"

Building - As defined by the Zoning Code.

Canopy (Building) - A rigid multi sided structure covered with fabric, metal or other material and supported by a building at one or more points or extremities and by columns or posts embedded in the ground at other points or extremities. May be illuminated by means of internal or external sources. (compare "Marquee").

Canopy (Freestanding) - A rigid multi sided structure covered with fabric, metal or other material and supported by columns or posts embedded in the ground. May be illuminated by means of internal or external sources.

Canopy Sign - A sign affixed or applied to the exterior facing surface or surfaces of a building canopy or freestanding canopy. Banners attached to canopies are not defined as canopy signs.

Changeable Copy Sign - A sign on which the sign content can be changed or altered by manual, electric, electromechanical, or electronic means. Changeable copy signs include the following types:

- 1. Manual Changeable Copy Sign: Signs whose alphabetic, pictographic, or symbolic sign content can be changed or altered by manual means.
- Electrical Changeable Copy Sign: Signs whose alphabetic, pictographic, or symbolic sign
 content can be changed or altered on a fixed display surface composed of electrically
 illuminated or mechanically driven changeable segments, including electronic message
 boards.

City - Unless the context clearly discloses a contrary intent, the word "City" shall mean the City of Bryant.

Clearance (of a sign) - The smallest vertical distance between the grade of the adjacent sidewalk, pathway, street, highway, street curb, or vehicular/pedestrian passageway and the lowest point of any sign, including framework and embellishments, extending over that grade.

Clear View Zone - An area where placement of signs presents a hazard by obstructing the vision of pedestrian and vehicular traffic at street intersections, publicly accessible fire apparatus roads, driveways, or alleys. Such zones are determined from measuring the point of intersection of lines that extend along the edge of pavement between the aforementioned types of intersections.

Commercial Message or Speech - Any sign wording, logo, design, pictorial image, or other representation that, directly or indirectly, names, advertises, or calls attention to a business, commercial product, accommodation, service, or other commercial activity.

Copy - The graphic content of a sign surface in either permanent or removable letter, pictographic, symbolic, or alphabetic form.

Electronic Message Center - A sign that uses changing light (including LEDs) to form a message, pictures, symbols, or logos in a display controlled by electronic means.

Elevation - The entire side or front of a building including the parapet. Utilized in determining the permissible sign area.

Façade - The entire building front including the parapet.

Fire Apparatus Road - A road, whether public or private, from a building or development obtains access to a public right-of-way and which is at least twenty (20) feet in width.

Freestanding Sign - A sign supported permanently upon the ground by poles, braces, base, or similar support structure and not attached to any building. This sign type is inclusive of other sign types meeting this definition.

Frontage - The length of the property line of any one premise along a public right-of-way or publicly accessible fire apparatus road on which it borders.

Frontage, Building - The length of an outside building wall facing a frontage.

Government Sign - Any temporary or permanent sign erected and maintained by the city, county, state, or federal government for traffic direction or for designation of or direction to any school, hospital, historical site, or public service, property, or facility.

Ground-mounted Sign - A freestanding sign mounted directly to the ground supported by a structural base separate from the sign cabinet and with no poles visible between the sign and the ground.

Illegal Sign - A sign which does not meet the requirements of this code, was not legally permitted, or which does not have legal nonconforming status.

Illuminated Sign - A sign with an artificial light source incorporated internally or externally for the purpose of illuminating the sign.

Incidental Sign - A permanent sign, not exceeding four (4) square feet in size, giving information or direction for the convenience and necessity of the public such as "entrance", "exit", "no admittance", "telephone", "parking", etc.

Maintenance - Cleaning, painting, or minor repair of defective parts of a sign in a manner that does not alter the design, or structure of the sign.

Mansard - A sloped roof or roof-like facade architecturally comparable to a building wall.

Monument Sign - A freestanding sign mounted directly to the ground supported by a structural base separate from the sign cabinet and with no poles visible between the sign and the ground.

Noncommercial Message or Speech - Constitutionally protected speech or messages that addresses topics of public concern or controversy such as, by way of example and not limitation: politics, religion, philosophy, science, art, or social commentary. This definition shall be construed in light of relevant court decisions.

Nonconforming Sign - A sign which was erected legally, but which does not comply with subsequently enacted sign restrictions and regulations. Or, a sign which does not conform to the sign code requirements, but for which a variance or similar approval has been issued.

Occupancy - The portion of a building or premises owned, leased, rented, or otherwise occupied for a given use.

Off-Premise (sign) - A message or sign advertising commercial products, accommodations, services, or activities not provided in or on the property or premises upon which the sign or message is located. This definition does not include noncommercial messages.

On-Premise (sign) - A message or sign that advertises the commercial business, establishment, accommodation, services, or activities provided on the premises on which the sign is located, or is expected to be provided in the near future. In the case of developments subject to an alternative signage plan or which are designated as a regional scale development, all establishments subject to the

plan or in the development are considered on-premise when located inside the development or area of the approved plan. This definition does not include noncommercial messages.

Owner - A person recorded as such on official records. For the purposes of this Ordinance, the owner of property on which a sign is located is presumed to be the owner of the sign unless facts to the contrary are officially recorded or otherwise brought to the attention of the Administrative Official, e.g., a sign leased from a sign company.

Parapet - The extension of a false front or wall above a roofline.

Person - Any individual, corporation, association, firm, partnership, or similarly defined interest.

Pole Cover - Cover enclosing or decorating poles or other structural supports of a sign.

Pole Sign - See freestanding sign.

Portable Sign - Any sign designed to be moved easily and not permanently affixed to the ground or to a structure or building. Permanently affixed shall mean anchored to the ground as stipulated in Section 2303 Construction of the 1991 Edition of the Standard Building Code.

Post and Arm Sign - A sign with a height of four (4) feet or less and two (2) square feet or less in area supported by an upright post with a horizontal arm, from which a sign is suspended. No part of the structural support may be greater than six (6) inches in any dimension.

Projecting Sign - A sign, other than a flat wall sign, which is attached to and projects from a building wall or other structure not specifically designed to support the sign. Typically projecting from the facade of a building and perpendicular to the pedestrian or vehicular right of way.

Premises - A parcel of land with its appurtenances and building which, because of its unity of use, may be regarded as the smallest conveyable unit of real estate.

Pylon Sign - See "pole sign".

Roof Sign - A sign which is attached to a roof or to a structure located on a roof, exclusive of a mansard.

Roofline - The top edge of a roof or building parapet, whichever is higher, excluding any mansards, cupolas, pylons, chimneys, or minor projections.

Rotating Sign - See "Animated Sign, Mechanically Energized"

Sign - Any object, device, display, or structure or part thereof situated outdoors or adjacent to the interior of a window or doorway, which is used to advertise, identify, display, direct, or attract attention to an object, person, institution, organization, business, product, service, event, or location by any means including words, letters, pictures, logos, figures, designs, symbols, fixtures, colors, illumination, or projected images.

Sign Face - The area of a sign on which the copy is placed. This does not include the mounting structure. Sign face does not include an electronic message board or panel.

Sign Relocation - The movement of the sign to a new or changed location and includes without limitation any movement of the sign to a new location on the same structure, on the same parcel or elsewhere. Any movement of a sign, no matter how slight, is a relocation.

Structure - Any mechanical component to which the actual advertising face is attached. Including the pole.

Temporary Sign - A sign not constructed or intended for long-term use or which is portable is considered a temporary sign. This definition includes any sign not permanently embedded in the ground, or not permanently affixed to a building or sign structure that is permanently embedded in the ground. This includes banners, etc.

Under Canopy Sign - A sign fastened under a canopy structure and mounted perpendicular to the face of the building from which the canopy projects.

Vertical Banner - A banner hung or projecting from a banner pole in the public right-of way designated for civic use.

ORDINANCE NO. 2023-___

AN ORDINANCE AMENDING ORDINANCE NO. 2019-26 COMMERCIAL AND RESIDENTIAL ELECTRICAL PERMIT FEES

WHEREAS, The City Council of the City of Bryant has determined that from time to time the fees for Commercial and Residential Permits should be modified and amended to follow surrounding City rates and maintain fair and competitive costing: and

WHEREAS, The City Council has determined that Commercial and Residential Permit Fees charged by the City of Bryant Community Development Department should and hereby is amended as follows below.

NOW, THEREFORE BE IT ordained the City Council of the City of Bryant, Arkansas, as follows:

Section1. Enactment of attached Commercial and Residential construction fees,

The City Council of Bryant, Arkansas hereby approves and adopts by reference the permit and fee scheduled provided herein, and hereby Ordinance No. 2019-26. This Ordinance shall be filed in the office of the City Clerk of the City of Bryant, Arkansas, and from the date on which this ordinance shall take effect shall be controlling for the rates charged as described below. The provisions provided herein shall be controlled within the limits of the City of Bryant and those areas in the territory subject to Bryant permitting regulations.

Schedule of Permit Fees Changes

Electrical Systems, all New Construction, Additions

and Accessory Buildings: \$0.14 per square foot of area under the roof, with a

minimum of \$100.00 whichever is greater.

2. Electrical Systems,

Renovations, Alterations

and Repairs: \$50.00 per inspection

3. Electrical Service Only, Service Change Outs or

Electrical Service Upgrades: \$50.00 per inspection

4. Temporary Service Pole: \$50.00 per inspection

5.	TPP (temporary power to
	Structure prior to final inc

Structure prior to final inspection: \$50.00 per inspection

6. Re-inspections and Additional

Inspections (*see note below): \$50.00 per inspection

7. Alternative Energy Systems – Panels, Fuel Cells, Wind

Generators, Etc.: \$100.00 Electrical Fee

for each system.

8. Mobile Home inside

Mobile Home Park \$100 per residence

9. Mobile Home outside

Mobile Home Park \$150 per residence

Section 2. Severability

The provisions of the Ordinance are separable and if any section, phrase, or provision shall be declared invalid, such declaration shall not affect the validity of the remainder of the Ordinance.

Section 3. Repealer

All ordinances and resolutions and parts thereof in conflict herewith are hereby repealed to the extent of such conflict.

Section 4. Emergency Declared.

This Ordinance is necessary to preserve the public peace,	health, safety, and welfare, an emergency is declared
to exist and this Ordinance shall be in full force and effect	from and after the date of its passage.

PASSED AND APPROVED THIS ARKANSAS.	DAY OF	, 2023, BY THE CITY COUNCIL OF BRYANT,
Mayor Allen E. Scott		Mark Smith, City Clerk

^{*}Note – Re-inspections will not be re-scheduled until each re-inspection fee for each trade that failed inspection has been paid.