

SITE DATA TABLE					
GENERAL SITE DATA					
LEGAL DESCRIPTION	LOT 2, 10 FITNESS ADDITION, CITY OF BRYANT, SALINE COUNTY, ARKANSAS.				
ZONING	C-2 (GENERAL COMMERCIAL)				
SITE ACREAGE	0.93 ACRE (40,406 SF)				
ADDRESS	1901 N REYNOLDS RD, BRYANT, AR. 72022				
BUILDING DATA					
BUILDING SQUARE FOOTAGE	1,683 SF				
BUILDING HEIGHT	19' - 0"				
PARKING DATA					
REQUIRED PARKING SPACES	1,683 SF @ 1:300 = 6 SPACES				
STANDARD SPACES PROVIDED	21				
ACCESSIBLE SPACES PROVIDED	2				
TOTAL SPACES PROVIDED 23					

NOTES

- ALL DIMENSIONS ARE TO FACE OF CURB UNLESS OTHERWISE NOTED.
- REFER TO ARCHITECTURAL CONSTRUCTION DRAWINGS FOR EXACT BUILDING DIMENSIONS. REFER TO LANDSCAPE ARCHITECT'S PLANS FOR DIMENSIONS AND DETAIL OF HARDSCAPE.
- ALL CURB RADII ARE 3 FEET UNLESS DIMENSIONED OTHERWISE. BUILDING, MECHANICAL EQUIPMENT AND SIGNS ARE SHOWN HEREON FOR REFERENCE
- ONLY. REFER TO CONSTRUCTION PLANS OF THOSE ITEMS FOR LOCATIONS AND DIMENSIONS.
- 5. ALL CONSTRUCTION SPECIFICATIONS WITHIN CITY RIGHT-OF-WAY AND EASEMENTS SHALL COMPLY WITH CITY OF BRYANT STANDARDS. PRIOR APPROVAL TO USE ANY NON-STANDARD MATERIAL IS REQUIRED.

CAUTION!! EXISTING UNDERGROUND UTILITIES IN THE AREA CONTRACTOR VERTICAL LOCATION OF ALL UTILITIES PRIOR TO CONSTRUCTION. CONTRACTOR SHALL BE RESPONSIBLE FOR ANY REPAIRS TO EXISTING UTILITIES DUE TO DAMAGE INCURRED DURING CONSTRUCTION. CONTRACTOR SHALL NOTIFY THE ENGINEER OF ANY DISCREPANCIES ON THE PLANS.

STATE OF ARKANSAS DISK FOUND ON HEADWALL ON NORTH SIDE OF ARKANSAS STATE HIGHWAY #183. ELEVATION: 385.95 PK NAIL FOUND ON CURB ON THE PROPERTY WEST OF THIS TRACT APPROX. 100' NORTH OF THE SOUTHWEST CORNER OF THIS TRACT. ELEVATION: 392.79

- 🔶

BM #1

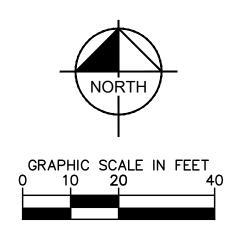
Know what's **below.** Call before you dig.

BENCHMARK LIST

LOCATION MAP NTS ROYA LN ΥNγ RICKETT RD

	PROPERTY BOUNDARY
	PROPOSED SAWCUT LINE
	PROPOSED CURB TRANSITION (0" TO 6" OR AS SPECIFIED)
Y	RETAINING WALL (TRIANGLE INDICATES FACE) (REF. STRUCTURAL PLANS)
	EXTENDED CURB WALL (REF. DETAIL, SHEET 2.5.3)
	PROPOSED FLUSH CURB
-0-0-0-0-0-0-	PROPOSED GUARDRAIL (REF. DETAIL, SHEET 2.5.3)
	PROPOSED 4' TUBULAR STEEL FENCE (REF. DETAIL, SHEET 2.5.2)
OHE	EXISTING OVERHEAD ELECTRIC
$\langle 5 \rangle$	PROPOSED PARKING COUNT
ىغ.	PROPOSED ACCESSIBLE PARKING SPACE
	PROPOSED BARRIER FREE RAMP
	PROPOSED SIDEWALK CHASE
el 🗋	PROPOSED LIGHT POLE
	PROPOSED STORM SEWER GRATE INLET
000	PROPOSED SANITARY SEWER CLEANOUT
•	PROPOSED WATER METER
	PROPOSED BACKFLOW PREVENTER
M	PROPOSED FIRE HYDRANT
S	EXISTING SANITARY SEWER MANHOLE
• <i>CO</i>	EXISTING SANITARY CLEANOUT
Ε	EXISTING ELECTRIC TRANSFORMER
\bigotimes	EXISTING POWER POLE
	EXISTING SIGN
C	EXISTING GUY WIRE
	EXISTING STORM SEWER INLET
1	PROPOSED CLEARANCE BAR (REF. ARCH PLANS)
2	PROPOSED ORDER CANOPY (REF. ARCH PLANS)
3	PROPOSED MENU BOARD (REF. ARCH PLANS)
4	PROPOSED GREASE TRAP (REF. MEP PLANS)
5	ACCESSIBLE PARKING SYMBOL (REF. DETAIL, SHEET 2.5.2)
6	ACCESSIBLE PARKING SIGN (REF. DETAIL, SHEET 2.5.2)
\overline{O}	PROPOSED WHEEL STOP (REF. DETAIL, SHEET 2.5.2)
8	PIPE BOLLARD (REF. ARCH. PLANS)
9	4" PAINTED STRIPE (TYP.)
10	4" PAINTED STRIPING, 2' O.C. @ 45°
(1)	PROPOSED 24" WIDE PAINTED STOP BAR
(12)	PROPOSED "DO NOT ENTER" STRIPING. CONTRACTOR TO PROVIDE SHOP DRAWING OF PAVEMENT MARKINGS FOR APPROVAL PRIOR TO INSTALLATION PROPOSED DIRECTIONAL ARROW STRIPING.
(13)	CONTRACTOR TO PROVIDE SHOP DRAWING OF PAVEMENT MARKINGS FOR APPROVAL PRIOR TO INSTALLATION



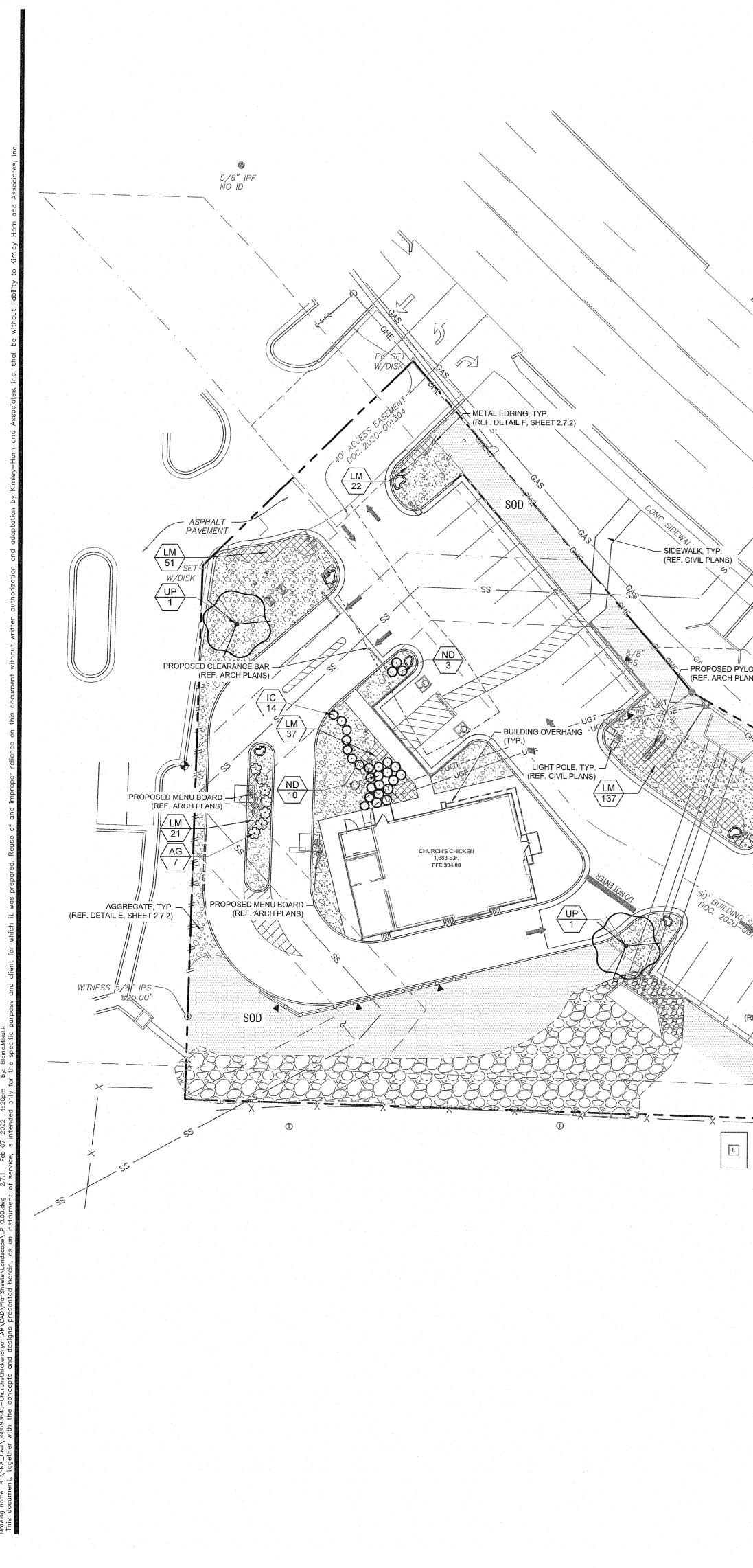


LEGEND

REVISIONS:

'S Chicken Reynolds Rd. AR 72022

ູທ



		ТН
	City of Bryant, Arkansas Site Area - 40,405.20 sqft (0.9276 AC) Zoning - C-2 Control Control Contro	LE IN FEET
	REQUIRED PROVIDED Trees 1/each 1/2 acre 0.9276/0.5 = 2 Trees 2 Trees	
	Evergreens 21 Evergreens (0.9276)(43,560)/2000 = 21 Evergreens 21 Evergreens	
	Spacing will be 40' between trees Yes Yes	
		DLAN PLAN
3	LOCATION MAP NTS A PLANTING NOTES: 1. CONTRACTOR SHALL BE RESPONSIBLE FOR VERIFYING THE LOCATIONS OF ALL UNDERGROUND UTILITIES, PIPE AND LINE RUNS IN THE FIELD PRIOR TO THE INSTALLATION OF ANY PLANT MATERIAL.	
	ROYA LN 2. IT IS THE RESPONSIBILITY OF THE CONTRACTOR TO ADVISE THE LANDSCAPE ARCHITECT OF ANY CONDITION FOR WHICH PERMITS INSTALLATION AS SHOWN ON THESE DRAWINGS. 3. ALL PLANT MATERIAL SHALL BE MAINTAINED IN A HEALTHY, GROWING CONDITION AND MUST BE REPLACED V	
	WITH PLANT MATERIAL OF THE SAME VARIETY AND SIZE IF DAMAGED, DESTROYED, OR REMOVED. 4. CONTRACTOR SHALL BE RESPONSIBLE FOR FINE GRADING AND REMOVAL OF DEBRIS PRIOR TO PLANTING IN A 5. FINAL FINISH GRADING SHALL BE REVIEWED AND APPROVED BY THE LANDSCAPE ARCHITECT. THE CONTRACT RESPONSIBLE FOR ANY ADDITIONAL TOPSOIL REQUIRED TO CREATE A SMOOTH CONDITION PRIOR TO PLANTING	ILL AREAS.
	6. CONTRACTOR SHALL VERIFY ALL PLANT QUANTITIES. ALL PLANT QUANTITIES ARE LISTED FOR INFORMATION IT IS THE CONTRACTOR'S RESPONSIBILITY TO PROVIDE FULL COVERAGE IN ALL PLANTING AREAS AS SHOWN O AND SPECIFIED IN THE PLANT SCHEDULE.	PURPOSES ONLY.
	SITE BRADLEY ST 7. CONTRACTOR TO PROVIDE STEEL EDGING BETWEEN ALL PLANTING BEDS AND TURF AREAS UNLESS OTHERWIS THE DRAWINGS. 8. ALL PLANT MATERIAL SHALL CONFORM TO THE SPECIFICATIONS GIVEN IN THE PLANT SCHEDULE, PLANTING D	
	PLANTING SPECIFICATIONS. 9. ALL PLANT MATERIAL SHALL MEET INDUSTRY STANDARDS AS INDICATED IN THE CURRENT EDITION OF THE AN PRICKETT RD 10. ALL PLANT MATERIAL SUBSTITUTIONS SHALL BE APPROVED BY LANDSCAPE ADDIVIDED TO PURCHASE	
	10. ALL PLANT MIATERIAL SUBSTITUTIONS SHALL BE APPROVED BY LANDSCAPE ARCHITECT PRIOR TO PORCHASE 11. CONTRACTOR IS RESPONSIBLE FOR ALL COORDINATION WITH OTHER CONTRACTORS ON SITE AS REQUIRED T ALL PLANTING OPERATIONS.	
	PRICKETT RD 12. ALL PLANTING AREAS SHALL RECEIVE SOIL AMENDMENTS. 13. PLANT MATERIAL SHALL BE PRUNED PER PLANTING DETAILS UNLESS OTHERWISE NOTED ON DRAWINGS. 14. PLANTING AREAS SHALL BE KEPT FREE OF TRASH, WEEDS, DEBRIS, AND DEAD PLANT MATERIAL. 15. ALL LIME STABILIZED SOIL AND INORGANIC SELECT FILL FOR BUILDING OR PAVING CONSTRUCTION SHALL BE	REMOVED FROM
	ALL PLANTING BEDS TO A MINIMUM DEPTH OF 24" UNLESS OTHERWISE NOTED. REPLACE MATERIAL REMOVE	
	IMPORTED TOPSOIL.	
NRITANIS,		HEIGHT OF
NRTANISAS STATA	 IMPORTED TOPSOIL. 16. TREES OVERHANGING PEDESTRIAN WALKS AND WITHIN VISIBILITY TRIANGLES AS NOTED ON THE PLANS SHALL A HEIGHT OF SEVEN FEET (7'). TREE OVERHANGING PUBLIC STREETS AND FIRELANES SHALL BE LIMBED TO A FOURTEEN FEET (14'). 17. TREES PLANTED NEXT TO ACCESSIBLE ROUTES AND ACCESSIBLE AREAS SHALL BE LIMBED TO 7'6" (80" MIN.) 18. ALL PROPOSED TREES SHALL BE STAKED WITH AN AT-GRADE ROOT BALL SECURING SYSTEM AS SHOWN IN T DETAILS AND SPECIFICATIONS. NO ABOVE-GROUND STAKING SYSTEMS, GUY WIRES/WIRES, HOSES, STRAPS, FOR WOOD) SHALL BE ALLOWED UNLESS AUTHORIZED IN WRITING BY THE LANDSCAPE ARCHITECT. 	HEIGHT OF AFF. HE PLANTING
NRICANISAS STATE HIGHIN	IMPORTED TOPSOIL. 16. TREES OVERHANGING PEDESTRIAN WALKS AND WITHIN VISIBILITY TRIANGLES AS NOTED ON THE PLANS SHALL A HEIGHT OF SEVEN FEET (7'). TREE OVERHANGING PUBLIC STREETS AND FIRELANES SHALL BE LIMBED TO A F FOURTEEN FEET (14'). 17. TREES PLANTED NEXT TO ACCESSIBLE ROUTES AND ACCESSIBLE AREAS SHALL BE LIMBED TO 7'6" (80" MIN.) 18. ALL PROPOSED TREES SHALL BE STAKED WITH AN AT-GRADE ROOT BALL SECURING SYSTEM AS SHOWN IN T DETAILS AND SPECIFICATIONS. NO ABOVE-GROUND STAKING SYSTEMS, GUY WIRES/WIRES, HOSES, STRAPS, F	HEIGHT OF AFF. HE PLANTING POSTS (METAL
TRICANSAS STATE HIGHMANL Republication of the state of th	 IMPORTED TOPSOIL. 16. TREES OVERHANGING PEDESTRIAN WALKS AND WITHIN VISIBILITY TRIANGLES AS NOTED ON THE PLANS SHALL A HEIGHT OF SEVEN FEET (7'). TREE OVERHANGING PUBLIC STREETS AND FIRELANES SHALL BE LIMBED TO A FOURTEEN FEET (14'). 17. TREES PLANTED NEXT TO ACCESSIBLE ROUTES AND ACCESSIBLE AREAS SHALL BE LIMBED TO 7'6" (80" MIN.) 18. ALL PROPOSED TREES SHALL BE STAKED WITH AN AT-GRADE ROOT BALL SECURING SYSTEM AS SHOWN IN T DETAILS AND SPECIFICATIONS. NO ABOVE-GROUND STAKING SYSTEMS, GUY WIRES/WIRES, HOSES, STRAPS, F OR WOOD) SHALL BE ALLOWED UNLESS AUTHORIZED IN WRITING BY THE LANDSCAPE ARCHITECT. 19. CONTRACTOR IS TO PROVIDE WEED BARRIER UNDER ALL AGGREGATE AND PLANTING AREAS. 20. CONTRACTOR IS TO REPAIR/REPLACE ALL DISTURBED AREAS ON-SITE AND REESTABLISH PLANTING. CONTRACTOR 	HEIGHT OF AFF. HE PLANTING POSTS (METAL
Notansas site this this this this this this this this	 IMPORTED TOPSOIL. 16. TREES OVERHANGING PEDESTRIAN WALKS AND WITHIN VISIBILITY TRIANGLES AS NOTED ON THE PLANS SHALL A HEIGHT OF SEVEN FEET (7'). TREE OVERHANGING PUBLIC STREETS AND FIRELANES SHALL BE LIMBED TO A FOURTEEN FEET (14'). 17. TREES PLANTED NEXT TO ACCESSIBLE ROUTES AND ACCESSIBLE AREAS SHALL BE LIMBED TO 7'6" (80" MIN.) 18. ALL PROPOSED TREES SHALL BE STAKED WITH AN AT-GRADE ROOT BALL SECURING SYSTEM AS SHOWN IN T DETAILS AND SPECIFICATIONS. NO ABOVE-GROUND STAKING SYSTEMS, GUY WIRES/WIRES, HOSES, STRAPS, F OR WOOD) SHALL BE ALLOWED UNLESS AUTHORIZED IN WRITING BY THE LANDSCAPE ARCHITECT. 19. CONTRACTOR IS TO PROVIDE WEED BARRIER UNDER ALL AGGREGATE AND PLANTING AREAS. 20. CONTRACTOR IS TO REPAIR/REPLACE ALL DISTURBED AREAS ON-SITE AND REESTABLISH PLANTING. CONTRACTOR 	HEIGHT OF AFF. HE PLANTING POSTS (METAL
NATANSAS RSINATE HICHMAN SOD Oge SOD	IMPORTED TOPSOIL. 18. TREES OVERHANKING PEDESTRIAN WALKS AND WITHIN VISIBILITY TRIANGLES AS NOTED ON THE PLANS SHALL A HEIGH TO SKVEN PEET (7). TREE OVERHANKING PUBLIC STREETS AND ARCESSIBLE BALBES SHALL BE LIMBED TO 76'' (60' MIN). 10. TREES PLANTED NEXT TO ACCESSIBLE ROUTES AND ACCESSIBLE AREAS SHALL BE LIMBED TO 76'' (60' MIN). 18. ALL PROPOSED TREES SHALL BE STAKED WITH AN AT-FRADE ROUTES AND ACCESSIBLE AREAS SHALL BE LIMBED TO 76'' (60' MIN). 19. ALL PROPOSED TREES SHALL BE STAKED WITH AN AT-FRADE ROUTES AND ACCESSIBLE AREAS SHALL BE LIMBED TO 76'' (60' MIN). 10. ALL PROPOSED TREES SHALL BE STAKED WITH AN AT-FRADE ROUTES AND ACCESSIBLE AREAS SHALL BE LIMBED TO 76'' (60' MIN). 10. ALL PROPOSED TREES SHALL BE STAKED WITH AN AT-FRADE ROUTES AND ACCESSIBLE AREAS SHALL BE LIMBED TO 76'' (60' MIN). 10. CONTRACTOR IS TO REPAINED AND AN AT FRADE RESOMNES STAKES, STRAPS, I OR WOOD) SHALL BE ALLOWED UNLESS AUTHORIZED IN WRITING BY THE LANDSCAPE ARCHITECT. 19. CONTRACTOR IS TO REPAINEPAUL AC ALL DISTURBED AREAS ON-SITE AND PLANTING AREAS. 20. CONTRACTOR IS TO REPAINEPAULACE ALL DISTURBED AREAS ON-SITE AND PLANTING, CONTRACT PROVIDE TEMPORARY IRRIGATION IF REQUIRED. PLANT SCHEDULE	HEIGHT OF AFF. HE PLANTING POSTS (METAL
GATE, TYP.	 IMPORTED TOPSOIL. 16. TREES OVERHANSING PEDESTRIAN WALKS AND WITHIN VISIBILITY TRIANGLES AS NOTED ON THE PLANS SHALL A HEIGHT OF SEVEN FEET (7). TREE OVERHANGING PUBLIC STREETS AND FIRELANES SHALL BE LIMBED TO A I FOURTEN FEET (14). 17. TREES PLANTED NEXT TO ACCESSIBLE AREAS SHALL BE LIMBED TO 76" (80" MIN.) 18. ALL PROPOSED TREES SHALL BE STAKED WITH AN AT-GRADE ROOT BALL SECURING SYSTEM AS SHOWN IN T DETAILS AND SPECIFICATIONS. NO ABOVE-GROUND BADY GRADURS DATALING SYSTEM AS SHOWN IN T DETAILS AND SPECIFICATIONS. NO ABOVE-GROUND BADY ENKING SYSTEM AS SHOWN IN T DETAILS AND SPECIFICATIONS. NO ABOVE-GROUND BADY ENKING SYSTEM AS SHOWN IN T DETAILS AND SPECIFICATIONS. NO ABOVE-GROUND BADY ENKING SYSTEM AS SHOWN IN T DETAILS AND SPECIFICATIONS. NO ABOVE-GROUND BADY ENKING SYSTEM AS SHOWN IN T DETAILS AND SPECIFICATIONS. NO ABOVE-GROUND BADY ENKING SYSTEM AS SHOWN IN T DETAILS AND SPECIFICATIONS. NO ABOVE-GROUND BADY ENKING SYSTEM AS SHOWN IN T DETAILS AND SPECIFICATIONS. NO ABOVE-GROUND BADY ENKING SYSTEM AS SHOWN IN T DETAILS AND SPECIFICATIONS. NO ABOVE-GROUND BADY ENKING SYSTEM AS SHOWN IN T DETAILS AND SPECIFICATIONS. TO ABOVE-GROUND BADY ENKING SYSTEM AS SHOWN IN T DETAILS AND SPECIFICATIONS. TO ABOVE-GROUND BADY ENKING SYSTEM AS SHOWN IN T DETAILS AND SPECIFICATIONS. TO ABOVE STAKING SYSTEM AS CHITECT. 19. CONTRACTOR IS TO PROVIDE WEED BARRIER UNDER ALL AGGREGATE AND PLANTING AREAS. 20. CONTRACTOR IS TO REPAIR/REPLACE ALL DISTURBED AREAS ON-SITE AND REESTABLISH PLANTING. CONTRAC PROVIDE TEMPORARY IRRIGATION IF REQUIRED. 	HEIGHT OF AFF. HE PLANTING POSTS (METAL CTOR IS TO
SOU GATE, TYP. ETAIL E, SHEET 2.7.2) METAL EDGING, TYP.	IMPORTED TOPSOIL. INTOPSOIL INTO POSSIL IS. TREES OVERHANNISING PEDESTRIAN VALKS AND WITHIN VISIBILITY TRIANGLES AS NOTED ON THE PLANS SHALL AN HIGH OF SEVEN HET (7/). TREE OVERHANSING PUBLIC STREETS AND PREAMES SHALL BE LIMBED TO 76' (80' MAN.) 10. TREES PLANTED INFORMATION IN A CREATER SHALL BE LIMBED TO 76' (80' MAN.) 11. THEE OVERHANSING PUBLIC STREETS AND ADDESSIBLE AREAS SHALL BE LIMBED TO 76' (80' MAN.) 11. THEES PLANTED INFORMATION IN A CREATER SHALL BE LIMBED TO 76' (80' MAN.) 11. ALL PROPOSED TREES SHALL BE STAKED WITH AN AT-GRADE ROOT BALL SECURING SYSTEM AS SHOWN IN TO DETALS AND SPECIFICATIONS. NO ADDCE ADDUCE AND EXCLORED AS SHOLL BE LIMBED TO 76' (80' MAN.) 11. ALL PROPOSED TREES SHALL BE LIMBED TO 76' (80' MAN.) 13. ALL PROPOSED TREES SHALL BE LIMBED TO 76' (80' MAN.) 13. ALL PROPOSED TREES SHALL BE LIMBED TO AS'STEM AS SHOWN IN TO DETALS AND SPECIFICATIONS. NO ADDCE ADDUCE	HEIGHT OF AFF. HE PLANTING POSTS (METAL CTOR IS TO CTOR IS TO
EGATE, TYP. DETAIL E, SHEET 2.7.2) METAL EDGING, TYP.	MMORINE Drogolu 16. The Tees OverHinking POESTRIAN WALKS AND WITHIN VISUALITY TRANSLES AS NOTE ON THE PLANS SHAL A Height OF SPIKEN FEET (7). THEE OVERHINKING POESTRIAN WALKS AND WITHIN VISUALITY TRANSLES AS NOTE ON THE PLANS SHAL A Height OF SPIKEN FEET (7). THEE OVERHINKING POESTRIAN WALKS AND WITHIN WASHING THE MARGE BOOT BALL SEQUINIS STREETS AS NALL BE LIMBED TO 70° (0° ML). 17. THE EESE DIFFERSION FILLS 18. ALL PROVIDED THEES SHALL BE STREED WITH AN A FARAGE PROOT BALL SEQUINIS SYSTEM AS SHALL BE LIMBED TO 70° (0° ML). 18. ALL PROVIDED THESE SHALL BE LIMBED TO 70° (0° ML). 19. ALL PROVIDED THESE SHALL BE LIMBED TO AT (0° ML). 19. ALL PROVIDED THESE SHALL BE LIMBED TO SATING STREEMES STREED, SUBJECT AND STREEMES STREED, SUBJECT AND STREEMES ADVISION BUSCOPE ARCHITECT. 19. CONTRACTOR TO TO PORTOR TO TO PORTOR TO TO PORTOR TO TO PORTOR TO PORTOR TO TO PORTOR PORTOR PORTOR PLANT PRIVATE PLANTING DE CONTRACTOR TO PORTOR PLANT PORTOR TO PORTOR TO PORTOR PLANT PORTOR PLANT PORTOR PLANT PORTOR TO PORTOR PLANT PLAN	HEIGHT OF AFF. HE PLANTING POSTS (METAL CTOR IS TO D MATCHING
SOU GATE, TYP. ETAIL E, SHEET 2.7.2) METAL EDGING, TYP.	Imported to resolu. Instrumentation of seven freed transmiser processing and watks and within visibility transcess shall be lumbed to a routrear Heet (14). Instrumentation of seven freed (17). These shares have been and a shown in the plants shall be lumbed to a routrear Heet (14). 10. These shares the transmiser processing and and processing and and processing and and plant of seven Heet (17). These shares have been and a shown in the plants shown in the plant of seven Heet (14). These shares have been and shown in the plants shown in the plants and seven in the plant of seven Heet (14). 10. These shares have been and the plants shown in the plant of seven Heet (14). These shares have been and the shown in the plants shown in the plants and seven heet (14). 10. These shares here the plant of seven Heet (14). These shares here the plant of seven Heet (14). These shares here the shares of seven Heet (14). 10. Outreation is to provide veet bandled updates and here here in the plant of seven here here the shares here and here here here here here here here her	HEIGHT OF AFF. HE PLANTING POSTS (METAL CTOR IS TO CTOR IS TO
SUD GATE, TYP. DETAIL E, SHEET 2.7.2) METAL EDGING, TYP. DETAIL F, SHEET 2.7.2) LIM 34 PROPOSED TRASH ENCLOSURE (REF. ARCH PLANS) BOULDER, TYP	Moniting Deposition waves and within visibility transfers as infer on the PLANS SMU A HORIT OF STONE NEE (7), TREE OPERIMENSIONE STUDIES AND ARELEASE SHALL BE LIMBED TO A" (60° MIL) A HORIT OF STONE NEE (7), TREE OPERIMENSIONE SPUGUE STREETS AND ARELSARES SHALL BE LIMBED TO A" OUNT EVENT NEE (14), THESE SHALL BE STARLE OF TAXED ON THE PLANES SHALL BE LIMBED TO A" (60° MIL) A HORIT OF STONE NEE (7), THE TEXE SHALL BE STARLE STARLES TO A ALCESSBRE AREAS SHALL BE LIMBED TO A" (60° MIL) ALCHARDON SHALL BE STARLES ON THAN AT-GRADE ROOT BALL SEQURING SYSTEM AS SHOWN BE ALLY PLOYED AND RECESSBRE AROUTES AND ACCESSBRE AREAS SHALL BE LIMBED TO A" (60° MIL) ALL PROPORD THESE SHALL BE STARLES THAT AT-GRADE ROOT BALL SEQURING SYSTEM AS SHOWN BY IL LANDSCAFE AREAS SHALL BE LIMBED TO A" (60° MIL) ALL PROPORD THESE SHALL BE STARLES THAT AT-GRADE ROOT BALL SEQURING SYSTEM AS SHOWN BY IL LANDSCAFE AREAS SHALL BE LIMBED TO A" (60° MIL) ALL PROPORD THESE SHALL BE STARLES THATES HOLT AND THE PLANES SHALL BE LIMBED TO A" (60° MIL) ALL PROPORD THESE SHALL BE STARLES THAT ALL SEQURING SYSTEM AS SHOWN BY IL LANDSCAFE AREAS ADDITIONED TO A ALL BE STARLES THAT AND THE PLANES AND ACCESSBRE AROUTES. OUNTER ALL DESCRIPTION TO A ALL ADDITIONED AND THE PLANES AND ACCESSBRE AROUTES. OUNTER ALL DESCRIPTION TO A ALL BESTIRATED THE PLANES AND ALL ADDITIONED AND THE PLANES AND ALL ADDITIONED AND THE PLANES AND ALL ADDITIONED AND ALL ADDITIONES AND ALL ADDIT	HEIGHT OF AFF. HE PLANTING POSTS (METAL CTOR IS TO CTOR IS TO
EGATE, TYP. DETAIL E, SHEET 2.7.2) METAL EDGING, TYP. DETAIL F, SHEET 2.7.2) LM 34 PROPOSED TRASH ENCLOSURE (REF. ARCH PLANS) BOULDER, TYP	HANGRING TO DEPOLL IN THESE OFFICIANE WALKS AND WITHIN VISIOLITY TRANSLES AS JOIDE ON THE PLANE SHALL A REPORT OF EXPONENT OF CONTINUES SHALL BE LINKED TO THE PLANE SHALL BE LINKED TO AT POWER THEY OF THE OPENHET OF THE OPENHET OF THE OPENHET OF THE OPENHET OF THE AND AND PLANES SHALL BE LINKED TO AT POWER THEY SHALL BE STARKED WITH AN A FRANCE FOOT PALL SECURING STREM S AND LEVEL AND THE PLANES IS ALL FORMED LIKES SHALL BE STARKED WITH AN A FRANCE FOOT PALL SECURING STREM S AND LEVEL THE PLANES SHALL BE STARKED WITH AN A FRANCE FOOT PALL SECURING STREM S AND AND THE PLANES IS ALL FORMULE SHALL BE STARKED WITH AN A FRANCE FOOT PALL SECURING STREM S AND	HEIGHT OF AFF. HE PLANTING POSTS (METAL CTOR IS TO CTOR IS TO
EGATE, TYP. DETAIL E, SHEET 2.7.2) METAL EDGING, TYP. DETAIL F, SHEET 2.7.2) LIM 34 PROPOSED TRASH ENCLOSURE (REF. ARCH PLANS) BOULDER, TYP	HANNER TO TRANSING AND AND THAN VERBULTY TRANSLESS AS NOTED OF THE FLABS SAME A HEART OF STORM WALKS AND WTIM VERBULTY TRANSLESS AS NOTED OF THE FLABS SAME A HEART OF STORM WALKS AND WTIM VERBULTY TRANSLESS AS NOTED OF THE FLABS SAME A HEART OF STORM WALKS AND ADDRESS AND RESULTS SHALL BE LABORD TO AN A HEART OF STORM WALKS AND ADDRESS ANDRESS AND ADDRESS AND ADDRESS AND ADDRESS AND ADDRESS AND ADDRESS	HEIGHT OF AFF. HE PLANTING POSTS (METAL STOR IS TO D MATCHING D MATCHING THATCHING D MATCHING
EGATE, TYP. DETAIL E, SHEET 2.7.2) METAL EDGING, TYP. DETAIL F, SHEET 2.7.2) METAL EDGING, TYP. DETAIL EDGING, TYP. DETAIL EDGING, TYP. DETAIL F, SHEET 2.7.	PLANT SCHEDULE Biology	HEIGHT OF AFF. HE PLANTING POSTS (METAL STOR IS TO D MATCHING D MATCHING D MATCHING CO THE THE CO THE CO THE CO TH
EGATE, TYP. DETAIL E, SHEET 2.7.2) METAL EDGING, TYP. DETAIL F, SHEET 2.7.2) METAL EDGING, TYP. DETAIL EDGING, TYP. DETAIL EDGING, TYP. DETAIL F, SHEET 2.7.	Network Press Control Press Network Press Private National State Network Private National State Network Press Private National State Network Private National State Network Private National State Network Press Private National State Network Private National State Network Press Private National State Network Private National State Network Private National State Network Private National State Network Private National National Network Private National Nation National State Network Private Nationa	HEIGHT OF AFF. HE PLANTING POSTS (METAL STOR IS TO D MATCHING D MATCHING THATCHING D MATCHING
SUD EGATE, TYP. DETAIL E, SHEET 2.7.2) METAL EDGING, TYP. DETAIL F, SHEET 2.7.2) METAL EDGING, TYP. DETA	PLANT SCHEDULE Biology	HEIGHT OF AFF. HE PLANTING POSTS (METAL STOR IS TO D MATCHING D MATCHING D MATCHING D MATCHING D MATCHING D MATCHING MATCHING



ncken Us Ren 72022


 $0_{\overline{7}}$

ZÀ

N AND ASSOCIATES, INC. 350, SAN ANTONIO, TX 782 3166 FAX: 210-541-8699 COM TBPE FIRM NO. 928

© 2022 KIMLEY-HOR 1 NW LOOP 410, SUITF PHONE : 210-541-WWW.KIMLEY-HORN

-		
· .	REQUIRED	<u>PROVIDED</u>
	2 Trees	2 Trees
		· · · · · · · · · · · · · · · · · · ·
· .	21 Evergreens	45 Evergreens
	Yes	Yes




JOB NO: 068693645 DRAWN BY: BDM SHEET NUMBER:

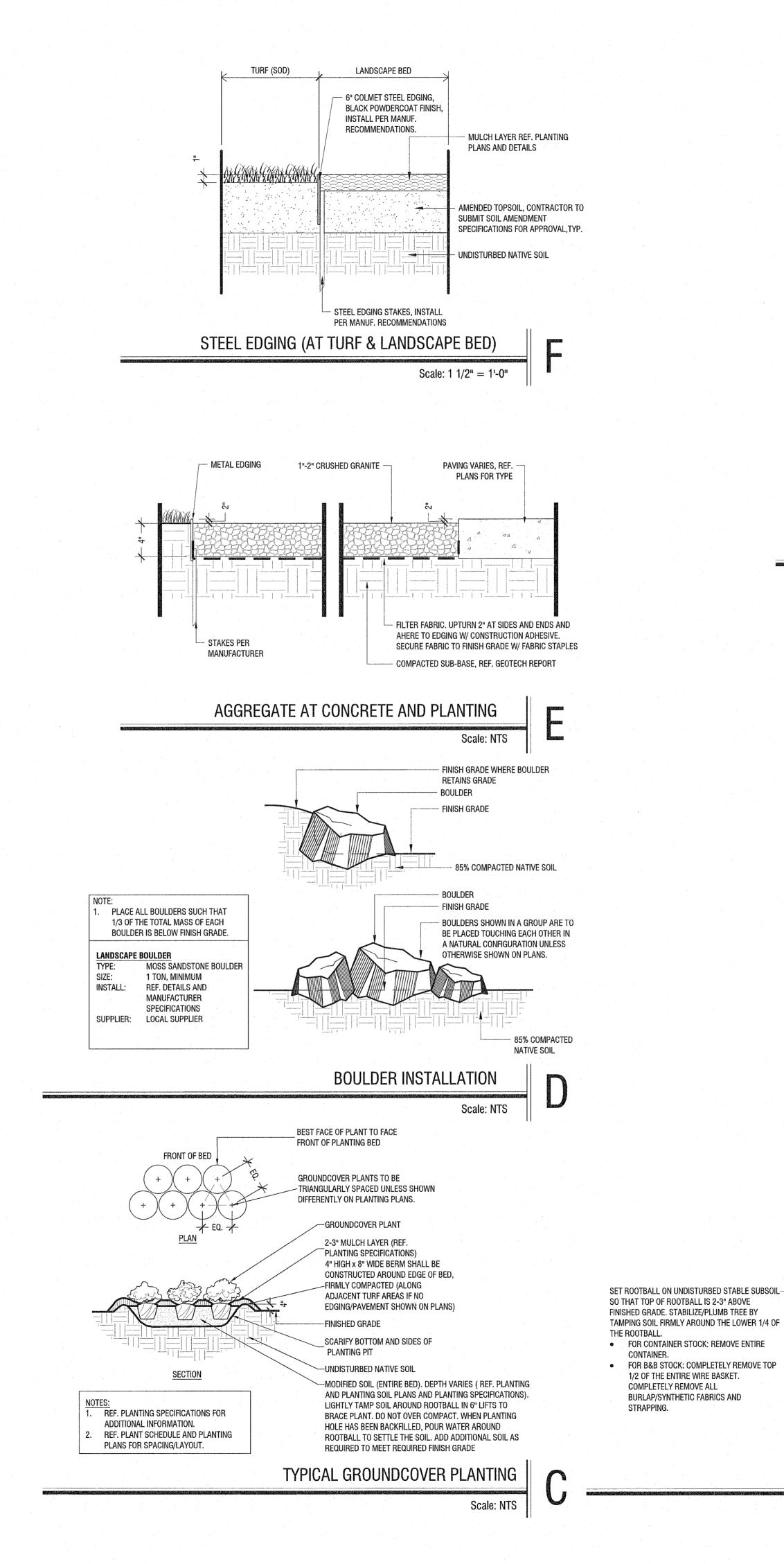
2.7.1

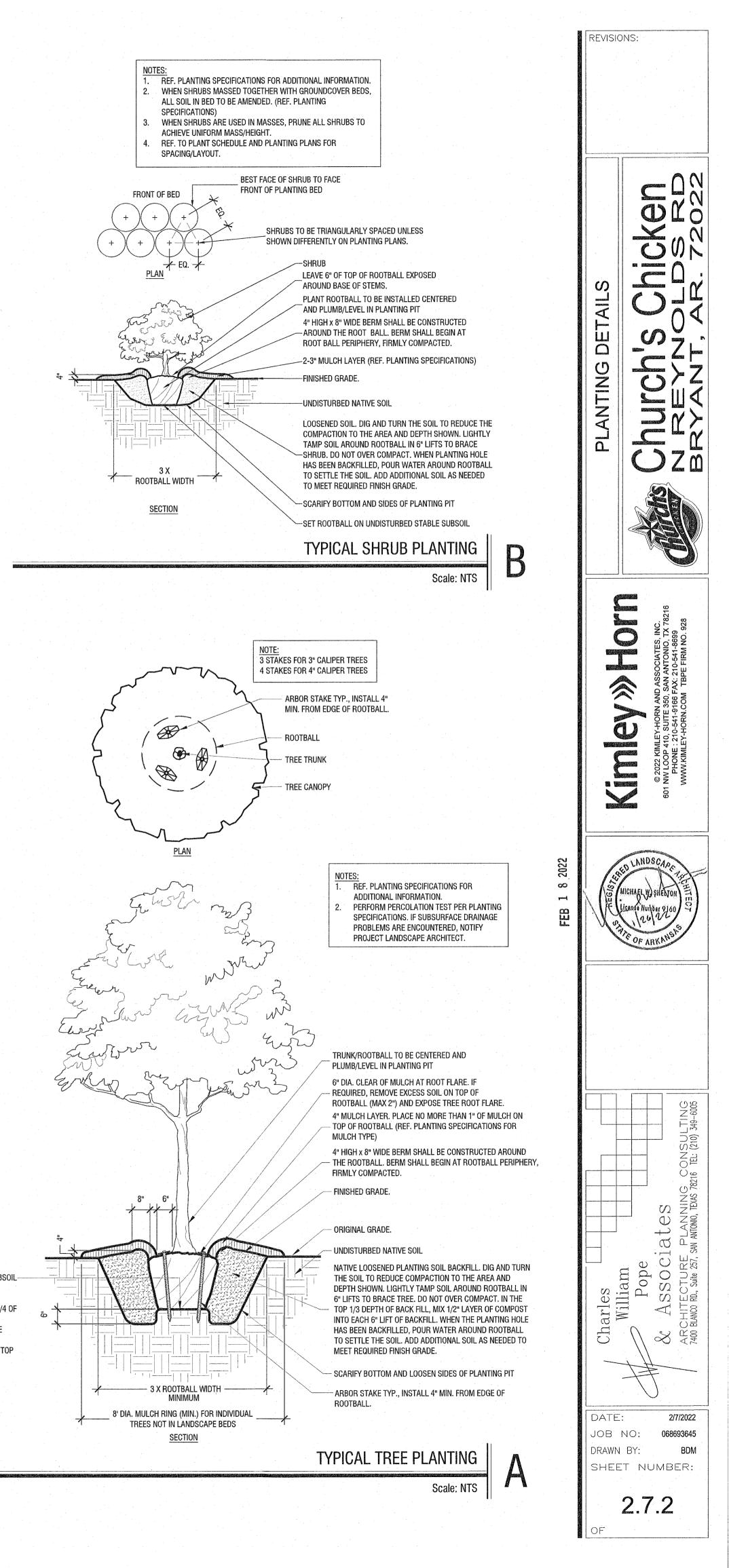


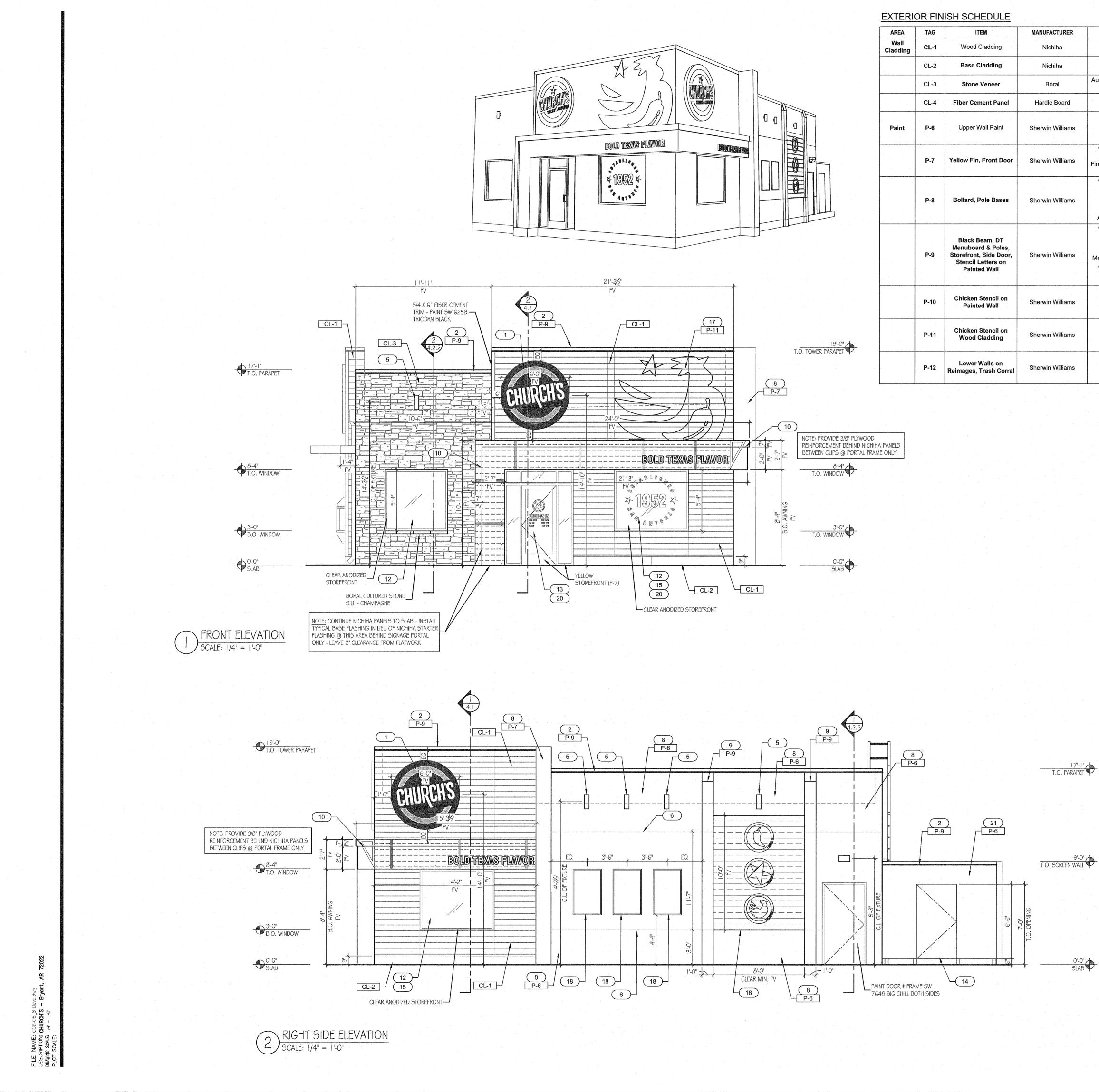
Know what's below. Call before you dig.

CAUTION!!









AREA	TAG	ITEM	MANUFACTURER	MATERIAL TYPE	COLOR (SPEC #)	CONTACT	REMARKS
Wall Cladding	CL-1	Wood Cladding	Nichiha	Vintagewood	Spruce	Contact Church's Chicken construction manager for vendor contact information	Use Church's National Account
	CL-2	Base Cladding	Nichiha	Industrial Block	Gray	Contact Church's Chicken construction manager for vendor contact information	Use below wood - cut to 9", Use below window on drive thru side
	CL-3	Stone Veneer	Boral	Austin Cobblefield stone, Champagne trim (subject to change, being tested)	Austin Cobblefield & Champagne	Contact Church's Chicken construction manager for vendor contact information	
	CL-4	Fiber Cement Panel	Hardie Board	Smooth Hardie Board	P-6	Contact Church's Chicken construction manager for vendor contact information	
Paint	P-6	Upper Wall Paint	Sherwin Williams	"Primer: Loxon Concrete & Masonry Primer, LX02W0050 Finish: 2 coats, Loxon Self Cleaning Acrylic, LX13 Flat or LX14 Satin"	Big Chill SW7648	Call (800) 321-8194 for nearest Sherwin Williams Distributor	Use Church's National Account
	P-7	Yellow Fin, Front Door	Sherwin Williams	"Metal Primer, Pro Industrial Pro-Cryl Universal Primer, B66W01310 Finish: 2 Coats: Pro Industrial DTM Acrylic Semi-Gloss, B66-1100 Series"	Goldenrod SW6677	Call (800) 321-8194 for nearest Sherwin Williams Distributor	Use Church's National Account
	P-8	Bollard, Pole Bases	Sherwin Williams	"Metal Primer, Pro Industrial Pro-Cryl Universal Primer, B66W01310 Concrete Primer: Loxon Concrete & Masonry Primer, LX02W0050 Finish: 2 Coats: Pro Industrial DTM Acrylic Semi-Gloss, B66-1100 Series"	Chinese Red SW0057	Call (800) 321-8194 for nearest Sherwin Williams Distributor	Use Church's National Account
	P-9	Black Beam, DT Menuboard & Poles, Storefront, Side Door, Stencil Letters on Painted Wall	Sherwin Williams	"Metal Primer: Pro Industrial Pro-Cryl Universal Primer, B66W01310 Concrete Primer: Loxon Concrete & Masonry Primer, LX02W0050 Metal Finish: 2 Coats: Pro Industrial DTM Acrylic Semi-Gloss, B66-1100 Series Concrete Finish: 2 coats, Loxon Self Cleaning A"	Tricorn Black SW6258	Call (800) 321-8194 for nearest Sherwin Williams Distributor	Use Church's National Account
	P-10	Chicken Stencil on Painted Wall	Sherwin Williams	"Primer: Loxon Concrete & Masonry Primer, LX02W0050 Finish: 2 coats, Loxon Self Cleaning Acrylic, LX13 Flat or LX14 Satin"	Stamped Concrete SW7655	Call (800) 321-8194 for nearest Sherwin Williams Distributor	Use Church's National Account
	P-11	Chicken Stencil on Wood Cladding	Sherwin Williams	"Primer: Loxon Concrete & Masonry Primer, LX02W0050 Finish: 2 coats, Loxon Self Cleaning Acrylic, LX13 Flat or LX14 Satin"	Library Pewter SW0038	Call (800) 321-8194 for nearest Sherwin Williams Distributor	Use Church's National Account
· ·	P-12	Lower Walls on Reimages, Trash Corral	Sherwin Williams	"Primer: Loxon Concrete & Masonry Primer, LX02W0050 Finish: 2 coats, Loxon Self Cleaning Acrylic, LX13 Flat or LX14 Satin"	Roycroft Pewter SW2848	Call (800) 321-8194 for nearest Sherwin Williams Distributor	Use Church's National Account

KEY NOTES

- 1. BUILDING SIGN (ILLUMINATED) TO BE PROVIDED AND INSTALLED BY SIGN VENDOR UNDER SEPARATE PERMIT. G.C. TO PROVIDE BLOCKING AND COORDINATE J-BOX LOCATIONS WITH PM AND CIRCUITING WITH ELEC. SHEETS. SIZE OF SIGNS ARE SHOWN FOR REFERENCE ONLY.
- 2. PRE-FINISHED METAL COPING, COLOR TO MATCH PAINT COLOR SPECIFIED
- 3. PRE-FINISHED METAL SCUPPER AND DOWNSPOUT, COLOR TO MATCH PAINT COLOR SPECIFIED. VERIFY STORM WATER REQUIREMENTS, SURFACE DRAIN IF ALLOWED.
- 4. PRE-FINISHED OVERFLOW SCUPPER.
- 5. EXTERIOR LIGHT FIXTURE, G.C. TO PROVIDE J-BOX SEE ELEC. DWGS.
- 6. STUCCO JOINT, LOCATE AS DIMENSIONED
- 7. DRIVE-THRU WINDOW, SEE 5.1.1.
- 8. STUCCO WITH FINE TEXTURE FINISH, PAINT COLOR AS SPECIFIED
- 9. 2" DEEP, STUCCO PILASTER WITH WITH FINE TEXTURE FINISH, PAINT COLOR AS SPECIFIED. CHAMFER TOP EDGE TO BE FLUSH WITH BASE STUCCO AT METAL COPING
- 10. PRE-FINISHED METAL BLUE "PORTAL" PROVIDED BY SIGN VENDOR. G.C. TO PROVIDE BLOCKING AND POWER CONNECTION AND COORDINATE WITH VENDOR.
- 11. PRE-FINISHED METAL CANOPY BY SIGN VENDOR
- 12. STOREFRONT WINDOW SEE 5.1.1
- 13. STOREFRONT ENTRY DOOR AND FRAME SEE 5.1.1
- 14. GATE SEE 5.1.1
- 15. SPANDREL GLASS PANEL AT THIS WINDOW SEE 5.1.1
- 16. GRAPHIC PANEL WITH WOOD TEXTURE AND ICONS BY OWNER VENDOR
- 17. PAINTED GRAPHIC BY OWNER VENDOR, PAINT COLOR SPECIFIED
- 18. FRAMED MARKETING PANEL PROVIDED BY OWNER VENDOR
- 19. EXTERIOR WALK-IN COOLER/FREEZER BOX BY OWNER KITCHEN VENDOR. G.C. TO PROVIDE SLAB AND ELECTRICAL CONNECTIONS, COORDINATE WITH VENDOR. PAINT EXTERIOR COLOR SPECIFIED.
- 20. VINYL WINDOW GRAPHIC BY OWNER VENDOR
- 21. SMOOTH HARDIE PANEL FINISH AT SCREEN WALL, PAINT COLOR SPECIFIED.
- 22. EXTERIOR ROOF LADDER, PAINT COLOR SPECIFIED


23. REAR SIGN OPTIONAL FOR USE WHEN BACK OF BUILDING FACES A STREET OR PLAZA.

GENERAL NOTES:

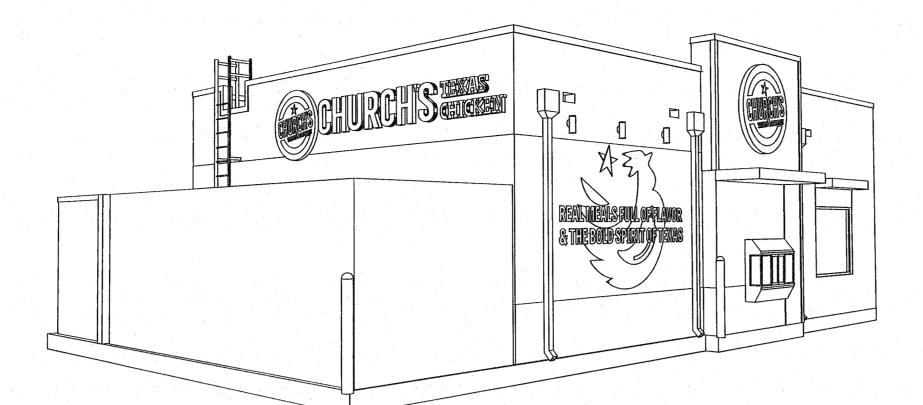
- A. EXTERIOR AWNINGS / CANOPIES / SIGNS TO BE PROVIDED BY OWNER AND INSTALLED BY OWNER VENDOR.
- B. ALL EXTERIOR PENETRATIONS OR OPENINGS FOR RECEPTACLES, HOSE BIBS, ETC. SHALL BE SEALED.
- C. SEE MPE DRAWINGS FOR LOCATION OF ALL EXTERIOR UTILITIES.

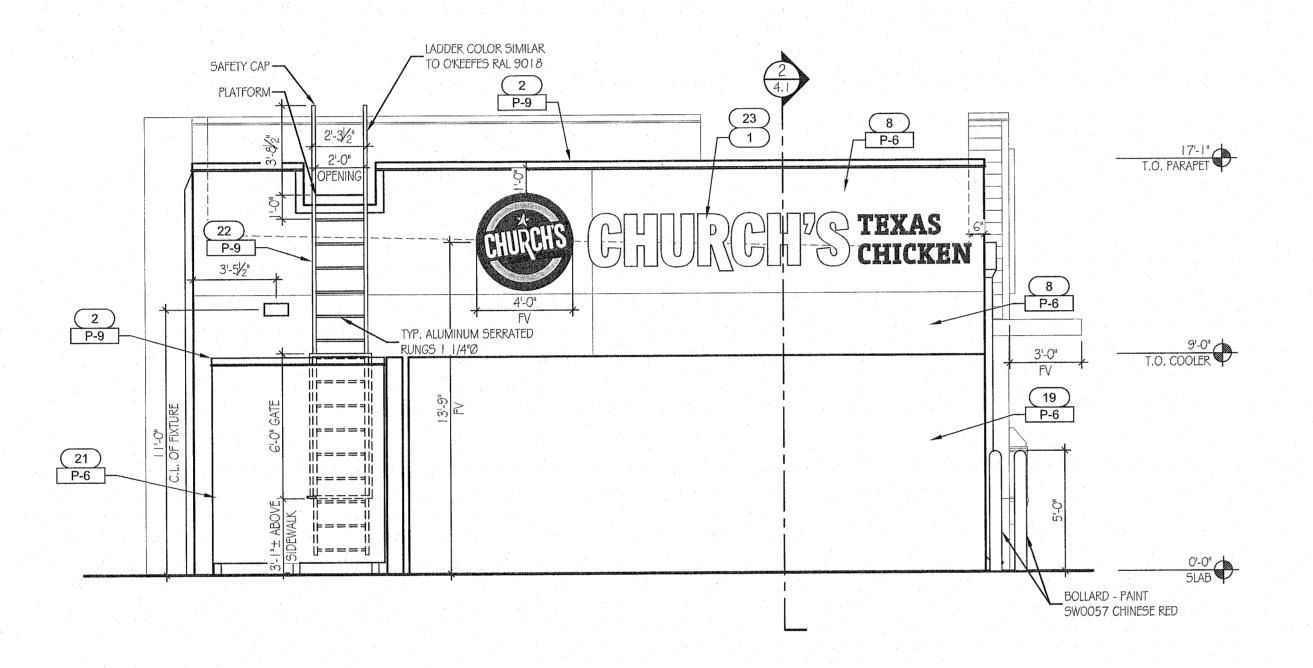
STONE GROUT NOTE:

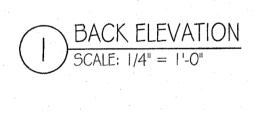
ALL GROUT TO BE SIMILAR TO SPECTRUM AHI TEXAS TAN

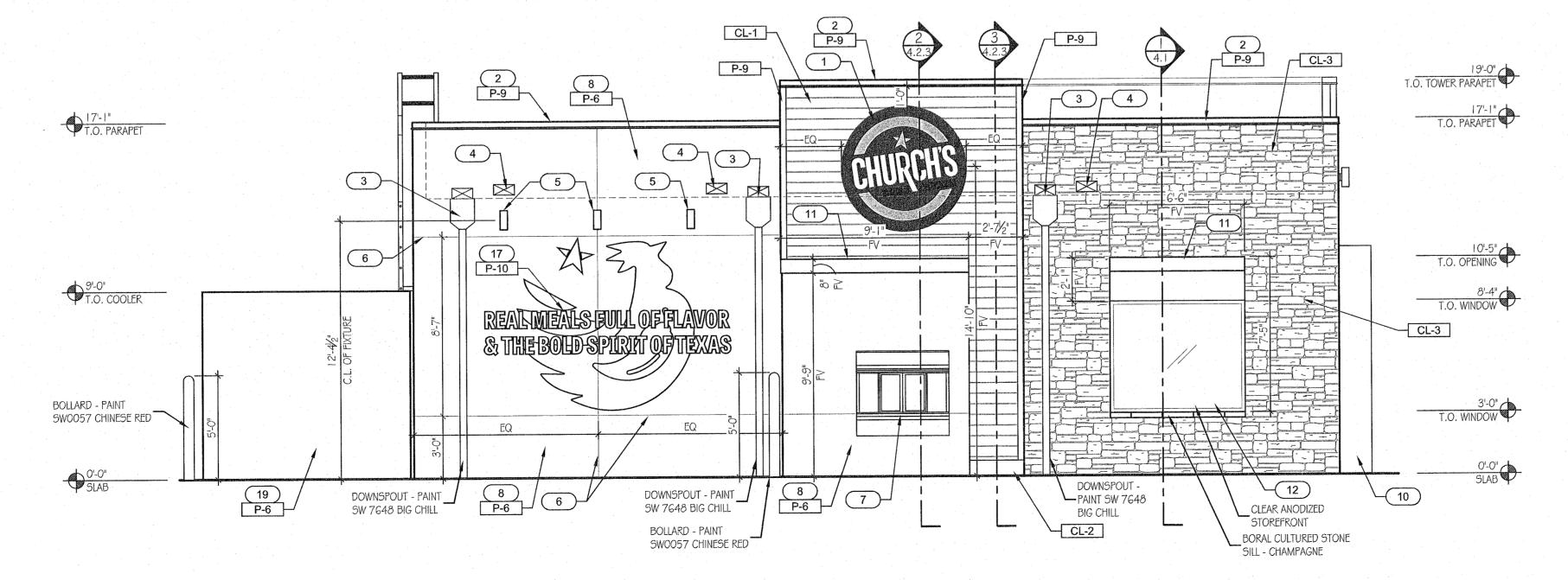


00



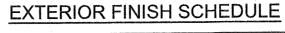






FILE NAME: CCB-03_3 Eleve.dwg DESCRIPTION: CHURCH'S - Bryant, AR 7 DRAMING SCALE: 1/4" = 1'-0" PLOT SCALE: 1

2 DRIVE-THRU SIDE ELEVATION SCALE: 1/4" = 1'-0"



AREA	TAG	ITEM	MANUFACTURER	MATERIAL TYPE	COLOR (SPEC #)	CONTACT	REMARKS
Wall	CL-1	Wood Cladding	Nichiha	Vintagewood	Spruce	Contact Church's Chicken construction manager for vendor contact information	Use Church's National Account
~	CL-2	Base Cladding	Nichiha	Industrial Block	Gray	Contact Church's Chicken construction manager for vendor contact information	Use below wood - cut to 9", Use below window on drive thru side
	CL-3	Stone Veneer	Boral	Austin Cobblefield stone, Champagne trim (subject to change, being tested)	Austin Cobblefield & Champagne	Contact Church's Chicken construction manager for vendor contact information	
	CL-4	Fiber Cement Panel	Hardie Board	Smooth Hardie Board	P-6	Contact Church's Chicken construction manager for vendor contact information	
Paint	P-6	Upper Wall Paint	Sherwin Williams	"Primer: Loxon Concrete & Masonry Primer, LX02W0050 Finish: 2 coats, Loxon Self Cleaning Acrylic, LX13 Flat or LX14 Satin"	Big Chill SW7648	Call (800) 321-8194 for nearest Sherwin Williams Distributor	Use Church's National Accoun
	P-7	Yellow Fin, Front Door	Sherwin Williams	"Metal Primer, Pro Industrial Pro-Cryl Universal Primer, B66W01310 Finish: 2 Coats: Pro Industrial DTM Acrylic Semi-Gloss, B66-1100 Series"	Goldenrod SW6677	Call (800) 321-8194 for nearest Sherwin Williams Distributor	Use Church's National Accoun
	P-8	Bollard, Pole Bases	Sherwin Williams	"Metal Primer, Pro Industrial Pro-Cryl Universal Primer, B66W01310 Concrete Primer: Loxon Concrete & Masonry Primer, LX02W0050 Finish: 2 Coats: Pro Industrial DTM Acrylic Semi-Gloss, B66-1100 Series"	Chinese Red SW0057	Call (800) 321-8194 for nearest Sherwin Williams Distributor	Use Church's National Accoun
	P-9	Black Beam, DT Menuboard & Poles, Storefront, Side Door, Stencil Letters on Painted Wall	Sherwin Williams	"Metal Primer: Pro Industrial Pro-Cryl Universal Primer, B66W01310 Concrete Primer: Loxon Concrete & Masonry Primer, LX02W0050 Metal Finish: 2 Coats: Pro Industrial DTM Acrylic Semi-Gloss, B66-1100 Series Concrete Finish: 2 coats, Loxon Self Cleaning A"	Tricorn Black SW6258	Call (800) 321-8194 for nearest Sherwin Williams Distributor	Use Church's National Accoun
<u>, , , , , , , , , , , , , , , , , , , </u>	P-10	Chicken Stencil on Painted Wall	Sherwin Williams	"Primer: Loxon Concrete & Masonry Primer, LX02W0050 Finish: 2 coats, Loxon Self Cleaning Acrylic, LX13 Flat or LX14 Satin"	Stamped Concrete SW7655	Call (800) 321-8194 for nearest Sherwin Williams Distributor	Use Church's National Accoun
	P-11	Chicken Stencil on Wood Cladding	Sherwin Williams	"Primer: Loxon Concrete & Masonry Primer, LX02W0050 Finish: 2 coats, Loxon Self Cleaning Acrylic, LX13 Flat or LX14 Satin"	Library Pewter SW0038	Call (800) 321-8194 for nearest Sherwin Williams Distributor	Use Church's National Accour
	P-12	Lower Walls on Reimages, Trash Corral	Sherwin Williams	"Primer: Loxon Concrete & Masonry Primer, LX02W0050 Finish: 2 coats, Loxon Self Cleaning Acrylic, LX13 Flat or LX14 Satin"	Roycroft Pewter SW2848	Call (800) 321-8194 for nearest Sherwin Williams Distributor	Use Church's National Accou

KEY NOTES


- BUILDING SIGN (ILLUMINATED) TO BE PROVIDED AND INSTALLED BY SIGN VENDOR UNDER SEPARATE PERMIT. G.C. TO PROVIDE BLOCKING AND COORDINATE J-BOX LOCATIONS WITH PM AND CIRCUITING WITH ELEC. SHEETS. SIZE OF SIGNS ARE SHOWN FOR REFERENCE ONLY.
- 2. PRE-FINISHED METAL COPING, COLOR TO MATCH PAINT COLOR SPECIFIED
- 3. PRE-FINISHED METAL SCUPPER AND DOWNSPOUT, COLOR TO MATCH PAINT COLOR SPECIFIED. VERIFY STORM WATER REQUIREMENTS, SURFACE DRAIN IF ALLOWED.
- 4. PRE-FINISHED OVERFLOW SCUPPER.
- 5. EXTERIOR LIGHT FIXTURE, G.C. TO PROVIDE J-BOX SEE ELEC. DWGS.
- 6. STUCCO JOINT, LOCATE AS DIMENSIONED
- 7. DRIVE-THRU WINDOW, SEE 5.1.1.
- 8. STUCCO WITH FINE TEXTURE FINISH, PAINT COLOR AS SPECIFIED
- 2" DEEP, STUCCO PILASTER WITH WITH FINE TEXTURE FINISH, PAINT COLOR AS SPECIFIED. CHAMFER TOP EDGE TO BE FLUSH WITH BASE STUCCO AT METAL COPING
- 10. PRE-FINISHED METAL BLUE "PORTAL" PROVIDED BY SIGN VENDOR. G.C. TO PROVIDE BLOCKING AND POWER CONNECTION AND COORDINATE WITH VENDOR.
- 11. PRE-FINISHED METAL CANOPY BY SIGN VENDOR
- 12. STOREFRONT WINDOW SEE 5.1.1
- 13. STOREFRONT ENTRY DOOR AND FRAME SEE 5.1.1
- 14. GATE SEE 5.1.1
- 15. SPANDREL GLASS PANEL AT THIS WINDOW SEE 5.1.1
- 16. GRAPHIC PANEL WITH WOOD TEXTURE AND ICONS BY OWNER VENDOR
- 17. PAINTED GRAPHIC BY OWNER VENDOR, PAINT COLOR SPECIFIED
- 18. FRAMED MARKETING PANEL PROVIDED BY OWNER VENDOR
- 19. EXTERIOR WALK-IN COOLER/FREEZER BOX BY OWNER KITCHEN VENDOR. G.C. TO PROVIDE SLAB AND ELECTRICAL CONNECTIONS, COORDINATE WITH VENDOR. PAINT EXTERIOR COLOR SPECIFIED.
- 20. VINYL WINDOW GRAPHIC BY OWNER VENDOR
- 21. SMOOTH HARDIE PANEL FINISH AT SCREEN WALL, PAINT COLOR SPECIFIED.
- 22. EXTERIOR ROOF LADDER, PAINT COLOR SPECIFIED
- 23. REAR SIGN OPTIONAL FOR USE WHEN BACK OF BUILDING FACES A STREET OR PLAZA.

GENERAL NOTES:

- A. EXTERIOR AWNINGS / CANOPIES / SIGNS TO BE PROVIDED BY OWNER AND INSTALLED BY OWNER VENDOR.
- B. ALL EXTERIOR PENETRATIONS OR OPENINGS FOR RECEPTACLES, HOSE BIBS, ETC. SHALL BE SEALED.
- C. SEE MPE DRAWINGS FOR LOCATION OF ALL EXTERIOR UTILITIES.

STONE GROUT NOTE:

ALL GROUT TO BE SIMILAR TO SPECTRUM AHI TEXAS TAN



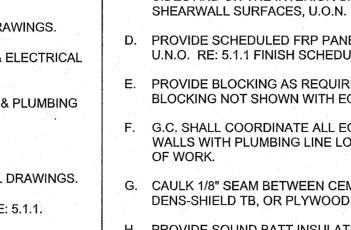
a series was a series of the series of the


KEY NOTES

- 1. FULL HEIGHT, STAINLESS STEEL FINISH BY G.C. RE: 11.2 & 11.3.
- 2. EXTEND STAINLESS STEEL SHEATHING + CEMENT BOARDS 18" BEYOND EDGE OF HOOD AS REQUIRED BY NFPA REQUIREMENTS. RE: 11.2.
- 3. PLYWOOD BACKING 1/2" CDX REQUIRED AT THIS WALL. (FROM 24" A.F.F., COVER ENTIRE LENGTH AND HEIGHT OF WALL. PROVIDED AND INSTALLED BY THE GENERAL CONTRACTOR). OTHER AREAS MAY REQUIRE TREATED WOOD BLOCKING, PLYWOOD, RE: WALL NOTES BELOW.
- 4. STAINLESS STEEL CAP RE: 15/4.6.
- 5. STAINLESS STEEL CORNER GUARD.
- 6. WALL TO BE SET BY CONTRACTOR WITH 6" ELECTRICAL CHASE BETWEEN EXTERIOR WALL. ELECTRICAL PANELS BY CONTRACTOR. RE: ELECTRICAL SHEETS FOR ADDITIONAL INFORMATION.
- PHONE BOARD, IRRIGATION CONTROL & TIME CLOCKS LOCATIONS TO BE CONFIRMED WITH PROJECT MANAGER AND CITY INSPECTOR ON SITE. RE: 11.2
- 8. EXTERIOR SCUPPER AND DOWNSPOUT. RE: 3.3.2.
- 9. CUT OUT AT COUNTER TO RECEIVE HAND SINK, REFER TO SPECS FOR SIZE.
- 10. SALES COUNTER. RE: 12,13/4.6. REAR WALL SUPPORT WITH ADJACENT SHELVES ABOVE AND STEEL ANGLE SUPPORT BY G.C. RE: 14/4.6. G.C. TO PROVIDE NECESSARY CUT-OUTS TO RECEIVE EQUIPMENT, COORDINATE WITH EQUIPMENT VENDOR.
- 11. PROVIDE BLOCKING AS REQUIRED. COORDINATE ADDITIONAL BLOCKING WITH EQUIPMENT VENDOR.
- 12. DOUBLE STUD WALL AT FRONT WALL WITH STEEL COLUMNS. RE: WALL SECTIONS
- 13. G.C. TO COORDINATE INSTALLATION OF HALF-WALLS. VERIFY CORE LOCATIONS WITH SEATING VENDOR PRIOR TO INSTALLATION.

- 14. G.C TO PROVIDE LEG SUPPORTS FOR SERVICE COUNTER (4 LOCATIONS). DIMENSIONS ARE TO
- 15. INSULATED COOLER FLOOR BY COOLER MFR. WITH INTEGRAL RAMP.
- STRUCTURAL DRAWINGS FOR ADDITIONAL
- 17. GAS METER, RE: CIVIL & PLUMBING DRAWINGS.
- 18. CO2 TANK & GREASE TANK. RE: 10.1 & PLUMBING DRAWINGS.
- 19. ELECTRICAL MDP, RE: ELECTRICAL DRAWINGS.
- DRAWINGS.
- DRAWINGS.
- 22. WALLS TO ALIGN.

- 28. FURNITURE BY SEATING VENDOR SEE 10.1 FOR MORE INFO.
- 29. EXTERIOR PARTITION WITH 6" METAL STUD AT 16" 0.C.
- 30. OVERHEAD BULKHEAD: 2X4 WOOD STUDS AT 16" O.C. SUSPEND FROM ROOF STRUCTURE ABOVE. FINISH WITH 5/8" GWB BOTH SIDES AND BOTTOM. RE:2/4.6
- WITH 5/8" CEMENT BOARD FULL HEIGHT ON DINING







-			. *			
	Wall					
	Tag	Location	Size	T		
	4C	Int.	.3 1/2"	W		
	4F	Ext./Int.	3 1/2"	W		
	4M	Int.	3 5/8"	M		
	6C	Int.	5 1/2"	W		
	6F	Ext./Int.	5 1/2"	W		
	6M	Int.	6"	М		
	C	Int.	4"	Ċ		
	1) See Sheet 5.1 for Room					
	2) All	2) All Studs to be 16" o.c				
	3) Pro	ovide Sou	ind Batt Ir	isul		