

### **Bryant City Council Meeting**

Tuesday, October 19, 2021
6:00 PM
Boswell Municipal Complex-City Hall Courtroom
210 SW 3rd Street
Or watch live on YouTube at:
https://www.youtube.com/c/BryantArkansas

### **Agenda**

INVOCATION
PLEDGE OF ALLEGIANCE
CALL TO ORDER
NEW BUSINESS
2022 Budget Draft 10.14.2021
Animal Control
Courts
Fire Department
Police Department
PUBLIC COMMENTS
COUNCIL COMMENTS
MAYOR COMMENTS

**ADJOURNMENT** 

# City of Bryant

# State of Arkansas

Annual 2022 Budget



Prepared by City of Bryant Finance Department

#### Table of Contents

**Cover Page** 

**Table of Contents** 

**Local History** 

Census Data of Bryant, Arkansas

Letter of Transmittal

**Budget and Process Timeline** 

**Budget/City Strategic Focus Areas** 

**Adopting Resolution** 

**GFOA Distinguished Budget Presentation Award** 

City Organization Chart

Policies for Debt and Capital and Auditing and Accounting

Fund Structure Organization Chart and Description

#### Summary of 2017-2021 and Category Totals for Major Funds with Pie Charts

Total Revenues and Expenses with Pie Charts

Summary of City's Debt, Governmental and Business Type

HR, Personnel, and JESAP Overview

Full Time Equivalent Budgeted Employees by Function/Program

Education and Certification Pay Budgeted by Function/Program

#### Performance Measures by Department/Focus Areas

**Governmental Funds** 

Elected Officials - Mayor, City Clerk and City Attorney

**Human Resources** 

**Finance** 

Information Technology

Engineering

**Administration Budget Numbers** 

Community Development (NEW Dept preview depts Planning and Code Combined)

**Community Development Numbers** 

**Animal Control** 

**Animal Control Budget Numbers** 

Court

**Court Budget Numbers** 

Parks and Recreation

Parks and Recreation Budget Numbers

Fire

Fire Budget Numbers

Police

Police Budget Numbers

Non Major Governmental Fund Accounts

**Public Works Administration** 

Street

**Street Budget Numbers** 

Stormwater

Stormwater Budget Numbers

Historical Review of 515 Stormwater Capital Enterprise Fund

**Enterprise Funds** 

Water and Wastewater

Water and Wastewater Budget Numbers

Non Major Enterprise Fund Accounts

Appendix 1 - Major Vendor List

Appendix 2 - SWB (Salaries, Wages, and Benefits Calculation)

Appendix 3 - Bryant General Fund Capital and Maintenance Plan Template

Glossary

#### **LOCAL HISTORY**

The City of Bryant received its start as a very small township in central Arkansas as European settlers established themselves along Hurricane Creek in the early 19th century. Over the years the city saw times of economic struggle, but as the demand for the area's Bauxite grew during the WWII era, development and a steady slow growth began. Since then, the economic landscape of the city has seen many changes, as Bryant evolved from a typical railroad community, into one focused on family, education and quality of life for its residents.

Once, a small industrial town Bryant is now the fastest growing city in Central Arkansas. With a public education system deemed as one of the best in the state, as well as its proximity to the state's capital city of Little Rock, Bryant has more than doubled in population size over the past two decades. A stable and diversified business community as well as a high demand real-estate market now makes Bryant a much sought after community for families and entrepreneurs.

The backbone of Bryant being its competitive spirit, organized youth and adult sports have thrived here. Making quality of life for residents a focus of Bryant's growth plan over the years, the city and school have created joint partnerships to ensure the best use of citizen taxpayer money is being invested back into the community. This has allowed both entities to offer a multitude of sports and educational opportunities to local residents.

The creation of Bishop Park, which opened in 2010 created additional opportunities for many local sports organizations to develop and grow, thus creating a robust sports tourism trade for the city. Bryant hosts numerous sporting events for all ages including baseball, softball, swimming, soccer, football, disc golf, pickleball, and tennis.

Community events are also important to those living in Bryant, connecting people new to the city to the many traditions that have been a part of the community for decades. The Bryant Fallfest Celebration, hosted by the local Chamber of Commerce, is entering its 34th year and is well attended by locals and visitors alike. The city has recently recreated the 4th of July celebrations from years ago, and are now planning the fourth annual Pops in the Park event.

However, the largest event for this area is the annual "Salt Bowl" Competition. This competition, normally held in August/September is the most attended high school football game in Arkansas. During this battle for the title of Salt Bowl Champion, Bryant takes on its neighbor to the south, Benton. With a normal attendance of over 30,000 fans, this long standing rivalry extends out past the football field. The weeks leading up to the game will include competitive food drives between the two cities, including the schools and residents. Local businesses, community sponsors, churches and other organizations also find a way to join in on the friendly community wide rivalry. The event was still held during COVID during 2020 and 2021 but attendance was restricted, and the community looks forward to supporting the event in full force again in 2022.

Economic Development and growth in Bryant has held strong through many market challenges. Mostly due to the comprehensive business make-up of the city. The Bryant School District along with the city government itself are the city's largest employers. There were XXX business licenses re-issued with another XX new licenses requested in 2021. Local industry is varied and it is that myriad of retail, healthcare, restaurants, financial services, and other entrepreneurial opportunities that offers stability to the city's economic development. With Bryant's residential growth still climbing, there is still much opportunity for commercial growth in the city.

In 2021 Bryant saw the opening of the Arkansas Heart Hospital's Encore Medical Center that. This four story building is a general acute hospital care facility with a focus on bariatric surgery and peripheral vascular disease. It also features a full-service emergency department, restaurant and medical offices, bringing an additional 200 jobs to the local healthcare industry.

Arkansas' local economies are commonly supported by sales tax. Arkansas has a statewide sales tax of 6.5%. In Bryant, another 3% is collected and used by the city. This sales tax makes up approximately 80% of the general fund income. I hope you enjoyed this brief Local History on the City of Bryant. Please continue reading to see how we plan to use the resources granted to us by the citizens for the calendar year of 2022.

City of Bryant, Arkansas At a Glance

October 29, 1892

Mayoral/Council 20.5

Demographics

Date of Incorporation

Form of Government Area in Square Miles

Date of City Charter Adoption

Population
Average Age
\$ Avg Existing Home Value
\$ Avg Household Income
Average Household Size

# Building Permits Permits issued

Single Family dwelling
Building Insp. Conducted
\$ Value (SFD) ???

City Employees Full time Part time Seasonal

#### **Departments of Public Safety**

	-
Police Stations	1
# of Police on Patrol	
Motorcycle Units?	
Fire Stations	3
Fire Engines	
Animals	

#### **Parks and Recreation**

Acreage Playgrounds Baseball/Softball Fields Soccer/Football Fields

#### **Public Schools**

https://mysc	hoolinfo.arkansas.gc	v/Districts/Det	tail/6303000
Elementary	Name	Enrollment	Ward
	Parkway	534	1
	Collegeville	466	2
	Springhill	529	2
	Hillfarm	560	3
	Bryant	585	4
	Hurricane Creek	446	OCL
Middle Scho	ol		
	Bryant	870	4
	Bethel	716	2
Junior High S	School		
	Bryant	1469	3
High School			
	Bryant	2036	4

#### Water System

Active Accounts
Avg Customer Con in Gallons
Water Main miles
Fire Hydrants

#### Wastewater System

Active Accounts
Miles of lines



### City of Bryant Facilities

#### City Hall

- Administration
   210 SW 3rd Street
   501-943-0999
   Mayor's Office, Finance, Human Resources, IT,
   Engineering, and Community Development
- Bryant District Court 208 SW 3rd Street 501-943-0440
- Water Billing 210 SW 3rd St 501-943-0441

#### **Animal Control Facility**

 25700 Interstate 30 501-943-0489

#### Fire Department

- Station 1 (Headquarters)
   312 Roya Lane
   All administrative staff are located at this station
- Station 2 (HillFarm)
   1601 South Reynolds Road

   Serves the south end of Bryant.
   Bryant Fire Training Facility located at this station
- Station 3 (Springhill)
   2620 Northlake Road
   Serves the north side of Bryant and the Springhill Fire
   Protection District
- 501-943-0943 Emergency: 911

#### Police Department

 312 Roya Lane Non-emergency contact: 501-943-0943
 Emergency: 911

#### Public Works

- Stormwater 1019 SW 2nd Street 501-943-0468
- Street 1019 SW 2nd Street 501-943-0468
- Water Distribution 1019 SW 2nd Street 501-943-0469
- Wastewater Treatment 7064 Cynamide Road 501-943-0469

#### Parks & Recreation

 Bishop Park, The Center at Bishop Park, Aquatic Center, and Splash Pad
 6401 Boone Road
 501-943-0444

Bishop Park has nine baseball fields, six softball fields, two football/soccer/multipurpose fields, an indoor/outdoor aquatic facility, outdoor splash pad,two ponds, disc golf course, community center, Boys & Girls Club, Senior Activity Center, paved parking, fencing, dugouts, natural walking trail, and a pavillion.

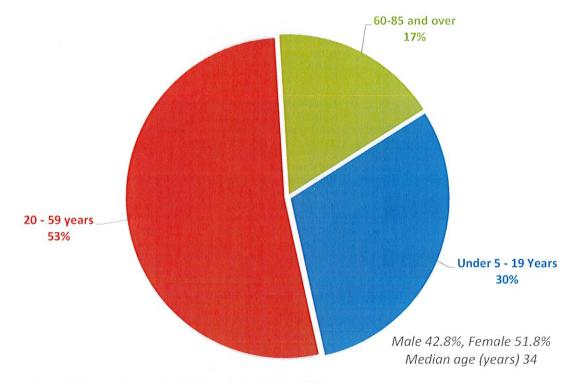
The Center at Bishop Park features three multi purpose courts, equipped to host basketball, volleyball, and pickleball. Also features a large indoor cushioned walking trail, aerobics room, fitness room, cardio room, and multiple events rooms equipped with drop down projector screen and audio. The Aquatic Center features a 25 yard 8 lane competition/lap pool and a therapy pool. The Competition/Lap pool is certified through USA Swimming and capable of hosting USA, AAU, NCAA, and High School swim meets. It also has a 1 meter diving board available for recreational use on the weekends, summer time, and for pool parties. The Competition/Lap pool has an ADA certified pool lift and maintains a temperature of 84 degrees. The Therapy Pool has an ADA accessible, zero entry ramp. Underwater rails are locacted in the middle of the pool for exercise and therapy purposes. Seating around the radius of the pool features 12 jets for hydrotherapy and maintains a temperature of 92 degrees.

- Mills Park and Mills Park Pool 1003 Mills Park Road Mills Park feaures an outdoor swimming pool, concession building, restrooms, three pavilions, playground, outdoor basketball court, outdoor tennis courts, practice fields, and a walking/biking trail.
- Ashley Park
   400 SW 3rd Street
   Three baseball fields, playground, restrooms, and covered pavilion
- Alcoa 40 Park and Bark Park
   1110 Shobe Road

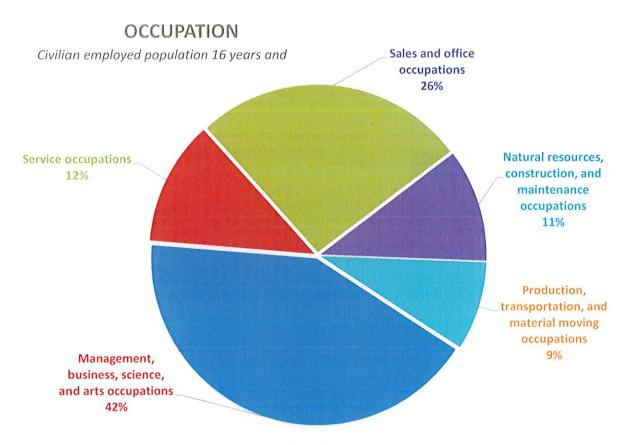
   Two softabll fields, one pee-wee football/multipurpose field, one concession stand, bathrooms, bridge and deck, paved parking, parking lot and field lighting, dugouts, press boxes, bleachers for football/soccer/multipurpose field. The Bark Park is designated for dogs to exercise and play off-leash in a controlled environment with an area for dogs 25 pounds and over and an area for dogs under 25 pounds.
- Midland Park 3865 Midland Four Youth soccer fields, concession building, restroom, sportfield lighting, and paved parking
- Springhill Park
   2110 Binder Street
   Playground, pavillion, water fountain, and paved parking

# Census Data of Bryant, Arkansas to be updated after 11/30/21

#### AGE OF TOTAL POPULATION

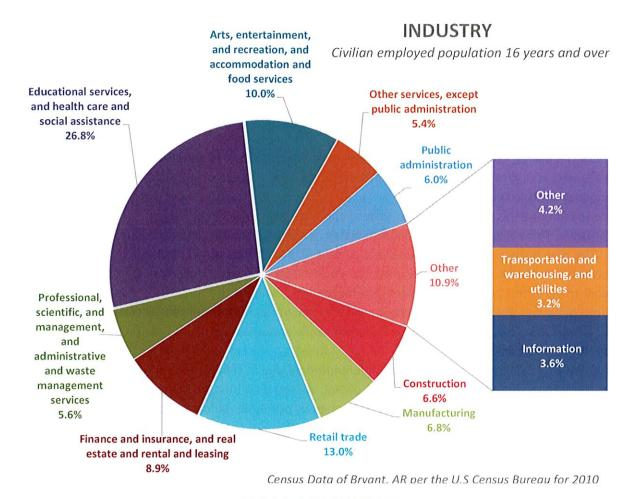


Census Data of Bryant, AR per the U.S Census Bureau for 2010



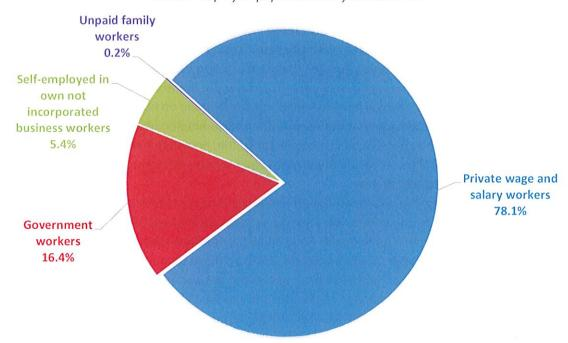
Census Data of Bryant, AR per the U.S Census Bureau for 2010

### Census Data of Bryant, Arkansas to be updated after 11/30/21



#### **CLASS OF WORKER**

Civilian employed population 16 years and over



Census Data of Bryant, AR per the U.S Census Bureau for 2010

#### Letter of Transmittal

Dear Citizens of Bryant, AR,

The annual construction of a budget for the upcoming year is important to your community on many levels. First it creates a road map and a mission on how your city government will utilize the resources allotted to them through sales tax, franchise fees, utility rates, fines, and as well as permits. This roadmap is then set into place to create, and ultimately fulfill, a long term vision for the city.

It is the desire of the mayor, council, and city employees to seek and create smart, positive, and sustainable growth so that Bryant is considered a healthy American city, capable of sustaining itself even during periods of slow growth.

It is our desire to continue this proactive stance toward our city's growth and avoid being reactive when possible. To do this takes very deliberate action, which begins with good policy and a long-term plan. This plan is then implemented one year at a time. The City currently has long-term plans for some funds like Water and Wastewater but not for General Fund. The City is continuing to work towards this goal of a long-term plan for each department.

As we work to achieve this vision, many small goals are set. One of the most important of these would be **public safety**. Keeping our citizens and visitors safe while in our community is imperative to the healthy growth of our community.

The administration of Public Safety for the city is implemented by way of several departments, including Police, Fire, Courts, Public Works and Animal Control. As you read this document, you will find that much of our allotted resources (funding) are consumed by our Public Safety Departments.

From the more obvious safety and community response actions that our Police, Fire and Animal Control perform to the behind the scenes work of the Public Work staff ensuring our local water quality is meeting all standards keeping our community healthy is a main priority.

It is no secret that as Bryant has grown so has its traffic concerns. Traffic congestion is frustrating, bad for businesses, and diminishing to a good quality of life. We devote substantial resources to creating a **well-connected community**, again part of our long-term planning process.

Every year, we work to improve our pedestrian and cycling infrastructure focusing first on connecting our parks, neighborhoods and schools. Many of these improvements are funded through grants that the city applies for in conjunction with city resources. In 2013, Bryant implemented a Complete Street Policy. This policy ensures that as Bryant grows, new developments that will affect our city sidewalk and road infrastructure share in the cost of that impact. By implementing this policy, the city will have to spend less tax revenue on building infrastructure in these areas and can reallocate that money for other much-needed uses within the city. In the future, we will also have the ability to build a connector to the, now under design, Southwest Trail Project. This trail will allow us to link Bryant with communities throughout Central Arkansas through a safe and protected trail system.

The construction of Bryant Parkway, the new North-South traffic corridor partially paid for through a bond refinancing approved by the voters, will also have a huge positive impact on Bryant. Not only will it relieve the traffic congestion on Reynolds Road allowing alternate routes for school transportation it also creates additional pedestrian and bicycle access to these schools as well as neighborhoods and parks. During 2019, 2020, and 2021 progress on this project has been slow as the city waited on official FAA and FHA approval, due to the proximity to the Saline County Regional Airport. However, now this has been obtained and the project is set to be completed in 2023.

During 2020, a budding Engineering department was moved out of Public Works and made into its own Administrative Department in order to better service all the departments of the city. This new department is key to our focus area of smart growth. It will help the other departments make

#### Letter of Transmittal

wiser decisions and be better stewards of their resources. In 2021 the Code and Planning Departments were combined into one department called Community Development. This department is not listed under Public Safety in the Annual Audit but rather under Admin or General Government. It is hoped that by combining these departments it will create a new focus and synergy to be enjoyed by the residents of Bryant. These two changes in recent years are examples of **Smart Growth**. Smart Growth is one of our four Focus Areas as well.

Finally, the last significant focus area to be mentioned here is the **Health and Quality of Life** for the Citizens and Visitors to Bryant. All departments contribute to this goal in one way or another, but the department whose sole focus of this goal is Bryant Parks and Recreation.

As Bryant has grown, it has struggled to balance its growth with the desires of those living in our community. There is no doubt that the Parks and Recreation department has felt this struggle the most. Often, when budget time rolled around Parks was looked upon as a want versus a need. It has received cutbacks in areas that did not allow the employees of that department to deliver the level of services desired by citizens and visitors.

To assist in closing that gap, in July of 2018 Bryant implemented an Advertising and Promotion Tax. This tax was a way for the city to capitalize on its close proximity to the interstate by capturing food and lodging revenue from many of the travelers stopping in our city. A 1% Restaurants and 2% Hotels Lodging tax rate was implemented. Per Arkansas state law this type of tax can only be used in two areas: advertising and parks. This placed the Bryant Parks and Recreation department on a more level competitive field with those parks in surrounding areas many of whom have had an A&P tax in place for several years.

Unfortunately, the Commission could not reach consensus and the Commission disbanded in August of 2019, leaving approximately \$856,000 worth of collections. A portion of that was determined to be used by Council for the completion of services desired by citizens and visitors. Some of those improvements include the construction of a pavilion at Bishop Park, the construction of restrooms at Alcoa and Ashley Park and the creation of a new playground for Ashley Park.

It is important to note during the very short time that the A&P tax was collected it had a major impact on our park system. If this funding were still available, it would help our parks department to remain competitive with surrounding communities. Once these residual funds are depleted, there will be no additional funding outside of our general fund for the parks department in 2022 and beyond. Note, the General Fund alone, with the current revenues sources available, cannot fund the five-year plan for parks included as an appendix to this document.

The 2020 Budget year was different from anyone's expectations all across the world when the COVID 19 Pandemic hit. The city's administration immediately curbed spending and city staff began reevaluating their current budget items. When needed, funding was diverted to cover COVID-19 related costs as we anticipated a drop in sales tax revenue.

As of October 2021, Bryant has not seen a drop of anticipated sales tax revenue during the pandemic, rather an increase. We believe we owe this to several areas. The first, a large percentage of Bryant residents work outside of our city. Many of these workers were asked to stay and work from home causing their spending habits to change. Money that was used in other cities for lunch, was instead used locally for groceries and eating out as the quarantine extended. The second is the convenience that many residents found in shopping online. In April of 2019 cities in Arkansas began receiving online sales tax by jurisdiction. These two combined items have helped Bryant to weather the pandemic. Additionally, the extra money provided to laid off workers by the federal government helped slow a decrease in consumer spending.

Personnel costs make up the largest percentage category for the General Fund each year. Therefore, it makes sense that each year a lot of discussion during budget time is devoted to

#### Letter of Transmittal

personnel items. And Education Pay Program was implemented in 2021. This proposal for 2022 includes funding for a Certification Pay Program. These two programs to officially and separately pay employees for having Associates, Bachelors, Masters, and PhD Degrees and field related certifications have been a goals of the City administration for several years. We are excited to implement them and hope the Sales Tax holds steady enough to allow for them to continue as planned. Each year the Council reviews the JESAP study and its recommendations along with the budget. A section of this document explores this study's recommendations in detail along with a five-year comparison of personnel numbers for the city as a whole.

The only true solution to keep pace with market demands in payroll is growth in sales tax and a diversification of revenue sources. Sales tax makes up the bulk of the General Fund Revenue sources in most Arkansas cities, including Bryant. It is imperative there is a multifaceted approach to business retention, expansion, and recruitment to insure our businesses are successful so that in turn the city is successful. It is only by doing this that the city can hope to maintain the levels of services to which its citizens have become accustomed and maintain a city workforce that is competitive in the employee market. In addition to this growth, other sources of General Fund revenue need to be explored and bolstered.

With growth comes opportunities, change, and challenges. The Mayor, Council and city employees look forward to 2022 and the continued service to you and this community. We are committed to ensuring at all times we are finding creative ways to make the most of the resources you have entrusted to us. We hope you find the following pages breaking down the Budget process, department accomplishments, goals, performance measures and accompanying resources to your satisfaction and that we are being the best stewards possible with the revenues we receive to operate the City of Bryant.

Sincerely, Joy Black City of Bryant, Finance Director

### **Budget and Process Timeline**

#### **Budget Process**

The City of Bryant typically begins constructing the budget for the following year in August/September of the previous year. The Finance Director and Mayor meet with the Department Heads and make a listing of any anticipated notable large changes from one year to the next. The Finance Director opens up a draft in the city software and asks Department Heads to go in and input their budgets. Then the Finance Director pulls all of that detail out and puts it into a draft booklet for the Mayor and Department Heads to review. The Mayor and Department Heads make any adjustments and a draft is then presented to Council for adoption, typically at the last Council meeting of the year.

While the audited financial Statements of the City are prepared using a modified accrual method the budget is prepared using the cash method. The main difference between these two methods for the city of Bryant is the depiction of fixed assets and debt. Debt includes both principal and interest payments. For budgetary purposes fixed assets are shown as expenses that are approved by Council. These are shown as the 58XX series of accounts. However, in the audited financial Statements these, including debt principal and interest payments, are converted via adjustments to the balance sheet.

Prior to the 2018 Adopted Budget, the budget was adopted by line item which was very cumbersome. In 2018 Council adopted the budget by expense category in the major funds, keeping the limited number of Revenue lines still by line item. This year for 2021 we are also adopting the revenue lines by category. This was much easier and efficient to administer the work of the City. With this in mind this 2021 budget will be prepared and presented to Council for approval in that same fashion. This means that the budget can be amended along the same categories/lines that it was adopted for expenses/revenues. Between categories or between depts or funds requires bringing the adjustment back to be approved by City Council. Within the category with in the same department small adjustments can be made with the approval of the Finance Director and the Department Head.

With all the talk of transparency in recent years the Finance Department decided to give out a one page survey to the city committee members to find out how much of the budget process they were understanding and enjoying as citizens. The Finance Department was surprised to discover that many committee members that had served more than one year did not feel like they understood or felt involved in the budgetary process. For this reason we decided to hold more Focus Area Budgetary Meetings open to the public but also held on the normal committee meeting nights/times to encourage their understanding and involvement. The Finance Department also plans to attend Fall Fest.....

### **Budget Timeline**

Budget started in Springbrook (General Ledger Softwa	are) by Dept Heads, Re	evision I	Weeks	8/23/21- 9/3/21
Dept Head meetings to discuss 2021 Budget			Tuesday	9/14/2021
Attended Fallfest with Budget Pamphlets and Materia	als for Citizen input an	d Education	Saturday	9/25/2021
Budget Workshop with Council and Committees	Parks	6pm	Monday	10/4/2021
	Public Safety	6pm	Tuesday	10/19/2021
	Admin	5:30pm	Tuesday	10/26/2021
	Public Works	6pm	Tuesday	11/2/2021
Fullfilling 14-58-201 Mayor to give Budget to Council	by Dec 1st		Tuesday	11/16/2021
Budget Adopted by Resolution at Council Meeting			Tuesday	12/14/2021

# **Budget/City Strategic Focus Areas**

Since 2014 the Four Areas shown below have been the identified and pursued Strategic Focus Areas of the City of Bryant. In this document we have tried to align the Letter of Transmittal along these focus areas as well as all departmental goals, accomplishments and performance measures. Certain departments meet more than one of these goals and are listed as such. This format provides a clear framework around which Department Heads and Departments as a whole can organize their time and resources.

	Governmental	Enterprise W/WW	Gov Debt	W/WW Debt	Totals
Public Safety Fire, PD, Code, Animal, Court					\$0
Health and Quality of Life for the Citizens and Visitors to Bryant Parks					\$0
Connectivity Street, MS4 (Stormwater)					\$0
Smart Growth Planning, Admin, IT, Engineering					\$0
Totals	\$0	\$0	\$ -	\$0	\$0

	General Fund	Street Fund	Water/WW Fund	Non Major Funds	Total Budget Funds	ted
Revenues						0
Expenditures						0
Budgeted Change in Fund Balance	0	0	0	0		0
Capital Minus 2021 Encumbrances	Fund 001 Only	Fund 080 Only	Funds 500/510 Only	002-068, 110-187, and 515-700	Totals	
Cash Balance at 12/31/21						0
Change Proposed	0	0	0	0		0
Cash Balance at 12/31/22	0	0	0	0		0

### **Adopting Resolution**

#### **RESOLUTION NO. 2021 -XX**

A RESOLUTION PROVIDING FOR THE ADOPTION OF A BUDGET FOR THE CITY OF BRYANT, ARKANSAS FOR THE TWELVE MONTH PERIOD BEGINNING JANUARY 1, 2022 AND ENDING DECEMBER 31, 2022

WHEREAS, the City Council has reviewed the proposed budget submitted by the Mayor and;

**WHEREAS**, it is the finding and conclusion of the City Council that the schedules and exhibits of anticipated revenues and expenditures for the calendar year appear appropriate for budgetary purposes.

#### NOW, THEREFORE, BE IT RESOLVED BY THE CITY COUNCIL OF BRYANT, ARKANSAS THAT:

This resolution shall be known as the budget resolution for the City of Bryant, Arkansas, for the Section 1. twelve (12) month period beginning January 1, 2022 and ending December 31, 2022. The attached budget, incorporated herein, reflects estimated revenues and expenditures as set forth on the

The respective funds for each item of expenditure proposed in the budget for 2022 are hereby approved and adopted for the operation of the City of Bryant, Arkansas, by the City Council on this date and constitute an appropriation of funds which are lawfully applicable to the items contained with the budget.

The Mayor or her duly authorized representative may approve for payment, out of funds appropriated by this budget or otherwise approved by the City Council for that purpose or may disapprove any bills, debts, or liabilities asserted as claims against the City up to a maximum amount allowed by Arkansas law and the payment or disapproval of any bills, debts, or liabilities exceeding that amount shall require the confirmation of this governing body.

PASSED AND APPROVED this 14 day of December, 2021.

APPROVED

Allen E. Scott, Mayor



#### GOVERNMENT FINANCE OFFICERS ASSOCIATION

# Distinguished Budget Presentation Award

PRESENTED TO

City of Bryant Arkansas

For the Fiscal Year Beginning

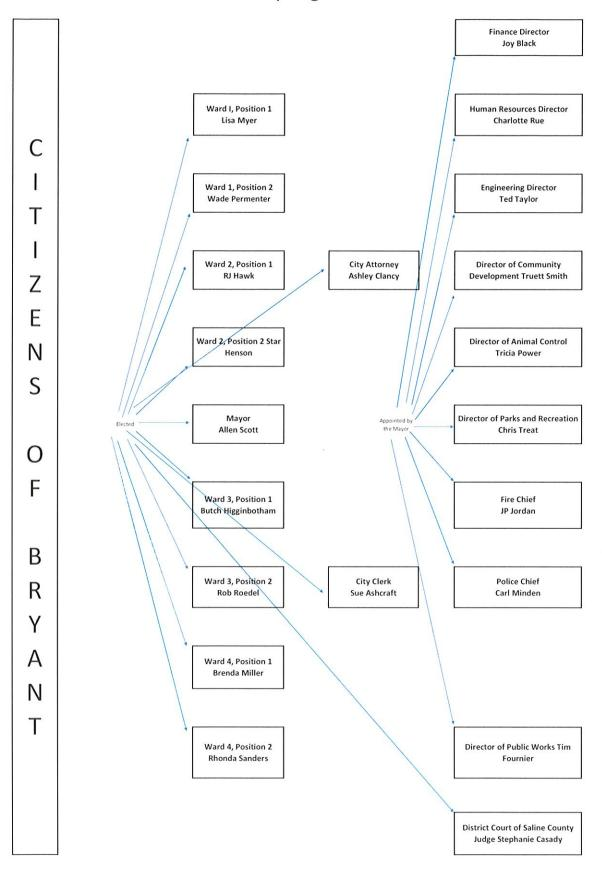
January 01, 2021

Christopher P. Morrill

**Executive Director** 

Government Finance Officers Association of the United States and Canada (GFOA) presented a Distinguished Budget Presentation Award to the City of Bryant, Arkansas, for its Annual Budget for the fiscal year beginning January 1, 2021. In order to receive this award, a governmental unit must publish a budget document that meets program criteria as a policy document, as a financial plan, as an operations guide, and as a communicative device. This award is valid for a period of one year only. We believe our current budget continues to conform to program requirements, and we are submitting it to GFOA to determine its eligibility for another award.

# City Organization Chart



### Policies for Debt and Capital and Auditing and Accounting

The City of Bryant have put in place several policies to promote compliance and integrity in accordance to Arkansas Code annotated.

As a municipality, the City of Bryant has an established system of internal control that provides reasonable assurance that objectives have been achieved in 1) the effectiveness and efficiency of operations, 2) the reliability of financial reporting and 3) compliance with applicable laws and regulations. The City of Bryant also has established an effective anti-fraud program that: 1) creates a culture of honesty, 2) evaluates the risks of fraud and implements the processes, procedures and controls needed to mitigate those risks and 3) develops an appropriate oversight process. It is the policy of the City of Bryant, to the extent that is reasonable, to conduct its contracting affairs in an open, competitive manner.

#### **ACCOUNTING, AUDITING AND FINANCIAL REPORTING CITY POLICIES**

The City's accounting and financial reporting systems will be maintained in conformance with Generally Accepted Accounting Principles (GAAP) and the standards set by the Governmental Accounting Standards Board (GASB) and the Government Finance Officers Association (GFOA).

An independent public accounting firm will perform an annual audit. The auditor's opinion will be included with the City's published Annual Financial Reports.

The City's Budget should satisfy criteria as a financial and programmatic policy document, as a comprehensive financial plan, as an operations guide for all organizational units and as a communications device for all significant budgetary issues, trends and resources.

Monthly Reports shall be prepared and presented to the Bryant City Council on a timely basis.

Balancing the budget - the state of Arkansas requires that a balanced budget be presented to Council by December 1st before the year of the budget proposed in State Statute 14-58-201.

Ordinance 2007-35, ACA 14-58-303 and ACA 14-58-306, outlines that the Mayor may sell city assets not exceeding \$6000 in fair market value without competitive bidding. The sale of city assets over \$6000 in fair market value must be brought to council for disposal approval and recommendations.

Ordinance 2014-01 ACA 14-43-501 provides for organization of the City Council meetings and approval of the financial report from the previous month as a new business item at each monthly council meeting.

### Policies for Debt and Capital and Auditing and Accounting

#### **DEBT MANAGEMENT CITY POLICIES**

The City will seek to maintain and, if possible, improve its current bond rating in order to minimize borrowing costs and preserve access to credit. The City will encourage and maintain good relations with financial bond rating agencies and will follow a policy of full and open disclosure.

Every future bond issue proposal will be accompanied by an analysis showing how the new issue combined with current debt impacts the City's debt capacity and conformance with City debt policies.

Financing shall not exceed the useful life of the asset being acquired.

The City will not use long-term debt to finance current operations.

The general policy of the City is to fund capital projects (infrastructure) with new, dedicated streams of revenue or voter approved debt. Nonvoter approved debt may be utilized when a dedicated revenue source other than general revenue can be identified to pay debt service expenses.

Interest earnings on bond proceeds will be limited to: 1) funding the improvements specified in the authorizing bond ordinance; or 2) payment of debt service on the bonds.

Utility rates will be set to ensure debt service coverage exceeds the bond indenture requirement of 110%.

The City shall comply with the Internal Revenue Code Section 148 - Arbitrage Regulation for all taxexempt debt issued.

Proceeds from debt will be used in accordance with the purpose of the debt issue. Funds remaining after the project is completed will be used in accordance with the provisions stated in the bond ordinance that authorized the issuance of the debt.

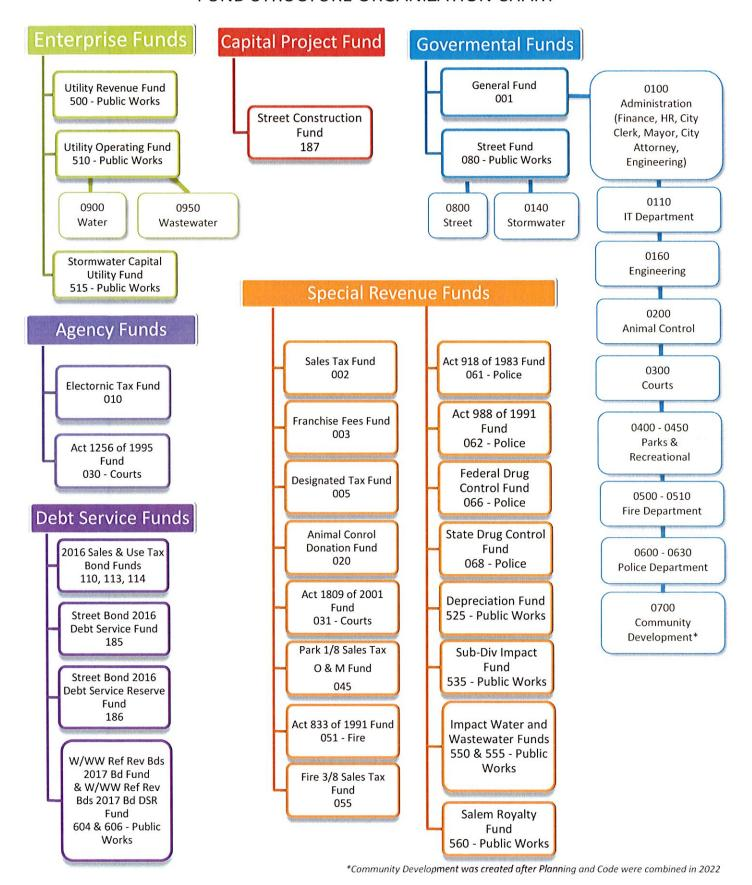
#### **CAPITAL MANAGEMENT CITY POLICIES**

A Capital Improvement Plan will be updated annually, including anticipated funding sources. Capital improvement projects are defined as infrastructure or equipment purchases or construction that results in a capitalized asset costing more than \$2,500 and having a useful life (depreciable life) of two (2) years or more, per Ordinance 2002-09.

Proposed capital projects will be reviewed by a cross-departmental team for accurate costing (design, capital, and operating), congruence with City objectives and prioritized by a set of deterministic criteria. Financing sources will be sought for the highest-ranking projects.

Capital improvement operating budget impacts will be coordinated with the development of the annual operating budget. Future operating, maintenance, and replacements costs will be considered.

#### **FUND STRUCTURE ORGANIZATION CHART**



# Govermental Funds

General Fund (001) is the city's primary operating fund. It accounts for all financial resources of the general government except those required to be accounted for in another fund.

Street Fund (080) is a special revenue fund to account for all activities associated with maintaining and constructing streets. Arkansas statutes that provide funding for street and drainage projects require that these activities be accounted for separately. The Street fund is financed by state turnback funds, and a portion of a state-wide 1/2 cent saled tax approved by the voters in July 2013.

# Capital Project Fund

Street Construction Fund (187) were designated to be spent within three years of the 2016 Sales & Use Bond for park and street capital projects. Bond funds remaining in 2020 are encumbered for work in progress.

# **Enterprise Funds**

Utility Revenue Fund (500) is used to account for activities associated with collecting the revenues of water, wastewater, and stormwater via the monthly bill collections.

Utility Operating Fund (510) is used to account for activities associated with collecting, treating, and disposing sewage from customers in one department 0950 and the treatment and distribution of drinkable water to customers in another department 0900.

Stormwater Utility Fund (515) is used to account for activities associated with completing major capital stormwater projects.

# **Agency Funds**

Electronic Tax Fund (010) is used to house payroll associated liabilities and sales taxes as they come in from the state. Any funds left in this fund over a period belong to another entities such as the state or county or to employees, etc. This fund merely serves as a clearing fund.

Act 1256 of 1995 (030) Administration of Justice Fund - ACA 16-10-308 established that cities would receive a share of the uniform court costs and filing fees levied by the state law. These may be used to defray a part of the expenses of the administation of justice in the City. These funds are kept and spent from this fund.

#### Special Revenue Funds

Sales Tax Fund (002) is where the intial deposits of sales tax collections from the state before being distributed to other funds. For audit purposes it is shown with the General Fund (001).

Franchise Fees (003) is where the initial deposit of franchise fees collected from utiliy companies before being distributed to other funds.

For audit purposes, it is shown with the General Fund (001).

Designated Tax Fund (005) Bryant Ordinance no. 1996-08 (March 25, 1996) provided for the levy of a one cent sales and use tax for the purpose of street improvements (30%), fire department (25%), police department (25%), city parks (10%), and animal control (10%).

Act 1809 of 2001 (031) District Court Automation Fund ACA 16-13-704 established that 1/2 of \$5 per month on each person in the court could only be used for court-related technology. These funds are kept and spent from this fund

Park 1/8 Sales Tax O & M (045) Bryant City Code 12.32.01 (2013) levied a .125% sales and use tax to be used to acquire, construct, improve, expand, equip, furnish, operate and maintain new or existing park and recreational facilities, including parking, landscaping, signage, lighting, concession, road and utility improvements, and to pay and secure the repayment of park and recreational bonds.

Animal Conrol Donation (020) Bryant City Code 6.12.01 (2013) via Ordinance 2011-24 established fund to receive donations for the animal control department to be used for any purpose reasonably related to the care, custody, and control of animals secured by the department including training, education, and assistance.

Act 833 of 1991 (051) Fire Equipment and Training fund is used to account for specific revenues per ACA 14-284-403, 404 which requires insurance premium tax funds to be distributed by the County to municipal fire departments for training, purchase and improvement of fire fighting equipment, initial capital construction or improvements of fire departments, insurance for buildings and utilities costs.

Fire 3/8 Sales Tax (055) Bryant City Code 2.36.07 (2013) levied a .375% sales and use tax to be used to operate and maintain; acquire apparatus and equipment, acquire, construct, improve, and expand facilities; to pay and secure repayment of fire department bonds

Act 918 of 1983 (061) ACA 12-41-701 established the ability of cities to receive a portion of fines and penalties from the Courts to be used for law enforcement purposes. These funds are kept and spent from this fund.

Act 988 of 1991 (062) ACA 27-22-103 established the ability of cities to receive the fine for citizens who fail to insure their motor vehicles and use those fines for the purchase and maintenance of rescue, emergency medical, and law enforcement vehicles, communication equipment, animals owned or used by law enforcement agencies, life saving medical apparatus, and law enforcement apparatus. These funds are kept and spent from this fund.

Federal Drug Control (066) and State Drug Control (068) established that asset forfeitures resulting from drug offense cases should go to the arresting agency. These revenues shall only be used for law enforcement purposes.

Depreciation WW (525) holds money set aside each month by the Customer Service Management Group per the Bond Debt Covenants.

Sub-Div Impact Fund (535) collected by Code Enforcement for Water and Wastewater.

Impact Water and Wastewater Funds (550 & 555) holds money collected by Code Enforcement as well approximately \$600 collected for Water and \$500 for Wastewater.

Salem Royalty Fund (560) holds charges on the Water and Wastewater bills then predetermined amounts based on zip codes are sent back to the Salem Water Group.

# **Debt Service Funds**

2016 Sales & Use Tax Bond Funds (110, 113, 114) These bonds were obtained to fund two Fire Stations, several Parks Projects and the Street connection from I30 to the Airport.

Street Bond 2016 Debt Service Fund (185) These bond funds were refunded in 2016 and the proceeds used to fund the on off ramp connecting I30 to the Street discussed above connecting I30 to the Airport and providing traffic relief along Reynolds Road.

Street Bond 2016 Debt Service Reserve Fund (186) is the Debt Bond Requirement for the 2016 Franchise Fee Funded Bonds.

W/WW Ref Rev Bds 2017 Bond Fund and W/WW Ref Rev Bond Debt Service Revenue Fund (604 & 606) hold money associated with the 2017 Water/Wastewater Revenue Bonds - Thse bonds have been refunded and used several times to fund various Water and Wastewater infrastructure needs.

#### Summary of 2019,2020,2021 and Proposed 2022 and Category Totals for Major Funds for Proposed 2022

		Admin	Planning	Animal Control	Court	Park	Fire	Police	Code	General TOTAL	Street	Water/WW
Adopted 2019 Revenues		5,452,200	7,000	484,500	743,420	2,061,495	2,880,450	1,614,980	409,045	13,653,090	3,031,568	8,386,653
Adopted 2019 Expenses		934,405	321,732	448,711	460,748	2,510,195	4,004,408	4,587,375	383,943	13,651,517	3,302,697	12,285,972
Adopted 2019 Net		4,517,795	(314,732)	35,789	282,672	(448,700)	(1,123,958)	(2,972,395)	25,102	1,573	(271,129)	(3,899,319
		F 5-1000 1000 1000 400 400 4000						No.				
Adopted 2020 Revenues		5,749,000	7,000	511,500	743,420	2,165,495	3,060,950	1,585,480	550,755	14,373,600	3,132,833	8,067,892
Adopted 2020 Expenses		1,089,839	265,467	525,860	485,408	2,573,923	4,167,010	4,879,244	386,849	14,373,600	3,822,657	12,961,816
Proposed 2020 Net		4,659,161	(258,467)	(14,360)	258,012	(408,428)	(1,106,060)	(3,293,764)	163,906	(0)	(689,824)	(4,893,925
Requested Revision I	Engineering	Admin	Planning	Animal Control	Court	Park	Fire	Police	Code	General TOTAL	Street	Water/WW
Proposed 2021 Revenues	0	5,925,004	7,000	554,004	743,420	2,209,495	3,243,454	1,914,984	532,870	15,130,231	3,862,833	17,992,735
Proposed 2021 Expenses	37.360	757,659	260,618	552,845	508,236	2.631.470	4,475,767	5,478,426	434,022	15,136,403	5,579,040	21,118,920
Proposed 2021 Net	(37,360)	5,167,345	(253,618)		235,184	(421,975)	(1,232,313)	(3,563,442)	98,848	(6,172)	(1,716,207)	(3,126,185
									Community			
and the second second	30000000000000000000000000000000000000	100000000000000000000000000000000000000	0.4400000000000000000000000000000000000			Park	Fire	Police	Development*	General TOTAL	Street	Water/WW
Requested Revision I	Engineering	Admin	Planning	Animal Control	Court						4,332,276	18,609,235
Proposed 2022 Revenues	0	6,987,736	0		743,420	2,390,621	3,767,410	2,087,064	566,120	17,171,705		25.121.271
Proposed 2022 Expenses	42,910	1,165,585	0	728,643	509,826	2,816,454	4,772,165	6,267,374	752,709	17,055,666	5,583,919	
Proposed 2022 Net	(42,910)	5,822,151	0	(99,309)	233,594	(425,833)	(1,004,755)	(4,180,310)	(186,589)	116,039	(1,251,643)	(6,512,036
Change from DRAFT I		40,897				4,480	47,720	22,231	44,283			
Revenues										and the second second second		
Tax										0		
Other										0		
Total		0	0	0	0	0	0	0	0	0	0	0
Expenses												
Personnel										0		
Building&Grounds										0		
Vehicle										0		
Supply										0		
Operations										0		
Professional Services										0		
Miscellaneous										0		
Contract/Donations/Overlay	5									0		
Grant/Bonds/Transfers										0		
Fixed Assets/Leases										0		
Total	0	0	0	0	0	0	0	0	0	0	0	C

Each month the City receives 3% of sales tax back from the State of Arkansas. This 3% is mandated by the Citizens via vote to be spent on the following listed categories. You can see from the charts above and below what a large percentage Sales Taxes make up of the overall total Revenues for the General Fund.

The chart below shows how the 3% sales tax above is allocated and budgeted for 2022. 5,938,336 1/8 Parks 61,858 742.292 4/8 Bond 247,431 2,969,168 593,834 593,834 1,484,584 1,484,584 Animal 109 Parks 10% 49,486 123,715 123.715 148,458 1,781,501 Street 30% 17,815,008 2,233.30 5,938,336 Divided by 3

684,000 1,823,000 open to get the divide Street Cap Total WW Cap 1,120,914 Difference btw Total W.WW Capital and Change in Fund Balance Above

Street (inc SW Or Water/WW 3,862,833.19 17,992,735.00 15,130,231.00 5,579,039.76 Expenses 15.136.402.90 21,118,920.18

Plans for Fund Balances for the three major funds (General, Street, and Water/Wastewater) are shown above and on the Focus Area page 13. Street completed several projects in 2021. However, a few projects for both Street and Water/Wastewater were carried over via Purchase Order Encumbrances so separately adopted by Council and not in this budget. Any dipping into Fund Balances is the result of Capital Plans. Street adopted capital plans for \$X,XXX,XXX in this budget and Water/Wastewater adopted plans for \$X,XXX,XXX (this includes \$X,XXX,XXX of depreciation expense as well). While these plans were adopted in this budget in these amounts it is likely that they will be on going in part into 2023. These capital plans for Public Works (Street, Stormwater, and Water/Wastewater) will necessitate that the Finance Director and the Public Works Director work closely together to monitor and adjust as needed the cash flow plans. Note further that some one time capital projects were approved out of General Fund savings in January of 2022 after this initial budget was adopted. Council wisely waited to see how the year ended before approving these projects. Council and the Administration has followed this process for the past several years.

\*Community Development was created after Planning and Code were combined in 2022

The City has been fortunate to have had at least a moderate increase in Sales Tax every year for the past decade. This is great but it has made it difficult for the Finance Department to convince Council and the citizens of the need to diversify our revenue streams. The nature of Sales tax is mercurial. Also cities in Arkansas are not given a great deal of minute detail on their Sales tax receipts from the State. With 2022 being an Election Year it will be difficult to push through any significant or controversial changes; however, starting again at the beginning of 2023 increased emphasis needs to be placed on increasing the city's millage rate, bringing back the A&P Tax and consideration of any needed Impact fees

#### Sales Tax Decade Review and Summary

City Sales & Use Tax (Three Cent Sales Tax)

	January	February	March	April	May	June	July	August	September	October	November	December	YTD Total	Year over Year Change
201	838.829	1.036.222	750,597	789,903	882,126	852,639	876,781	882,602	874,371	888,881	884,298	846,277	10,403,526	
201	861.185	1.067.401	805,450	893,549	1,029,730	927,500	967,355	970,081	881,285	943,937	927,061	884,848	11,159,382	6.77%
201		1,087,258	866,467	922,534	1,006,764	964,906	983,742	985,949	898,138	958,546	927,035	888,383	11,420,192	2.28%
201		1,021,873	808,370	903,239	1,033,766	894,179	1,006,970	963,548	950,648	971,548	976,553	954,234	11,448,466	0.25%
201	901,561	1.162,729	817,653	956,557	1,103,469	1,043,758	1,098,929	1,118,196	1,075,314	1,120,300	1,074,631	1,012,371	12,485,468	8.31%
201		1,202,594	885,470	976,896	1,135,189	920,742	1,072,236	1,068,443	1,097,107	1,084,466	1,089,853	1,035,963	12,571,031	0.68%
201		1,291,007	966.327	987.020	1,129,225	1,051,411	1,166,069	1,105,701	1,088,135	1,111,557	1,088,240	1,018,661	13,050,995	3.68%
201		1,295,841	969,264	939,761	1,245,252	1,093,015	1,195,341	1,240,049	1,179,113	1,056,462	1,099,036	1,093,013	13,469,452	3.11%
201		1.323.467	1.043.677	1,027,608	1,205,192	1,190,014	1,258,250	1,257,197	1,140,531	1,243,134	1,155,335	1,157,926	14,164,513	4.91%
202		1.157.716	1.085.494	1,086,993	1,259,760	1,254,769	1,356,933	1,434,834	1,373,873	1,330,458	1,460,079	1,387,558	15,371,683	7.85%
202		1,648,283	1,323,761	1.149,770	1,663,928	1,570,489	1,526,745	1,567,875	1,457,964	1,477,013	1,477,013	1,477,013	17,724,154	13.27%
											inc. of half %	88,620.77	9 yr. avg.	0.04
						1,477,012.83	estimated last thre	e months of the y	year			17,812,774.70		

# **Total Revenue and Expense Categories**

Category	Accounts	Budgeted Amounts	Enterprise/ Governmental
R50 Sale of Services	4504-4569		Е
R60 Misc Rev	4600		E
R62 Intergovernmental Revenues	4625-4632		E
R64 Reimbursement	4640-4560		E
R66 Sale of Equipment	4900	1.00	E
R85 Interest Revenues	4850		E
E01 Personnel	5000-5070		E
E10 Building & Grounds	5102-5145		E
E20 Vehicles	5200-5225, 5240		E
E30 Supplies	5300-5380		E
E40 Operations	5405-5547		E
E55 Prof Services	5550-5593		E
E60 Misc	5600-5650		E
E62 Intergovernmental Transfers	5625-5642		E
E68 Contract/Donations	5680-5682		E
E70 Grant	5700-5705		E
E72 Bond Expense includes Int Exp	5722		E
E80 Fixed Assets/Debt/Leases and Overlays	5800-5910		E
R10 Taxes Sales	4656		G
R15 Taxes Property	4150-4152		G
R20 License, Permits and Fees	4200-4258		G
R30 Membership Fees	4300-4323		G
R33 Rental Fees	4332-4354		G
R36 Park Program	4259-4260, 4360, 4390		G
R40 Fines and Forfeitures	4400-4428		G
R50 Sales of Service	4500-4534		G
R60 Misc Rev	4600, 4602, 4394, 4650		G
R62 Intergovernmental Revenues (Sales Tax)	4626-4629		G
R64 Reimbursement	4640, 4560		G
R66 Sale of Equipment	4900		G
R70 Grant Revenues	4700-4705		G
R74 Sponsorship Revenues	4740-4742		G
R85 Interest Revenues	4850	:	G
E01 Personnel	5000-5070		G
E10 Building & Grounds	5102-5145		G
E20 Vehicles	5200-5225		G
E30 Supplies	5300-5380		G
E40 Operations	5405-5547		G
E55 Prof Services	5550-5593		G
E60 Misc	5600-5650		G
E62 Intergovernmental Transfers	5625-5642		G
E68 Contract/Donations	5680-5682		G
E70 Grant	5700-5705		G
E72 Bond Expense includes Int Exp	5722		G
E80 Fixed Assets/Debt/Leases and Overlays	5800-5910		G

### Summary of City's Debt, Governmental and Business Type

The use of Long Term Debt or Bonds is an essential item to many municipalties to allow them to fund larger more costly projects. Similar to individual financing a car, bonding allows city's to spread the expense of an item over the life of the item. In many cases city's assets like roads and water plants have thirty plus year life spans.

	TOTAL CITY	DEBT PAYMENTS	
Year	Total Govt	Total Bus.	Total City
Original Par	39,380,000	20,245,000	59,625,000
2018	2,121,531	1,516,742	3,638,273
2019	2,120,256	1,608,758	3,729,015
2020	2,121,856	1,609,158	3,731,015
2021	2,119,681	1,609,358	3,729,040
2022	2,117,469	1,614,358	3,731,827
2023	2,123,044	1,233,543	3,356,587
2024	2,117,569	1,230,498	3,348,067
2025	2,115,588	1,236,873	3,352,461
2026	2,117,063	1,232,998	3,350,061
2027	2,116,613	1,233,736	3,350,348
2028	2,121,425	1,234,336	3,355,761
2029	2,115,675	1,234,386	3,350,061
2030	2,121,613	1,234,286	3,355,898
2031	2,120,788	1,228,817	3,349,605
2032	2,120,272	1,233,348	3,353,620
2033	2,121,988	1,232,336	3,354,323
2034	2,116,597	1,019,894	3,136,491
2035	2,117,966	235,919	2,353,884
2036	2,117,806	233,744	2,351,550
2037	2,120,263	236,131	2,356,394
2038	2,115,225	233,156	2,348,381
2039	2,118,434		2,118,434
2040	2,119,734		2,119,734
2041	1,480,750		1,480,750
2042	1,483,550		1,483,550
2043	1,480,150		1,480,150
2044	1,480,700		1,480,700
2045	1,480,050		1,480,050
2046	1,483,200		1,483,200
Total	57,626,854	23,482,376	81,109,229

The Enterprise Debt Issuances are Revenue Bond Debt. Prior to issuing enterprise fund bonds, an analysis of current revenues and expenses is conducted to determine the revenues required to support a bond issue.

Only the City's limited Amendment 78 Financing counts as General Obligation Debt limited by State Statute to 20% of the assessed value of the property located within the City.

The City's two Governmental Debt Issuances are Special Obligation Debt which is limited by the maximum amount of the special source (such as Sales tax or Franchise Fee) can generate within terms of bond covenants.

# Summary of City's Debt, Governmental and Business Type

			G	overnmental Deb	t				
Series	2016					2016			Total Govt
Туре	Sales and Use Tax Bonds					Franchise Fee Rev Impro			
	12/1/2016					3/31/2016			
Original Par	28,755,000					10,625,000			39,380,000
Year	Annual Prin (12/1) Tax- Exempt	Annual Prin (12/1) Taxable	Interest Rate	Interest Tax- Exempt	nterest Taxable	Annual Prin (2/1)	Interest Rate	Interest	
2018		650,000	2.00%	686,932	146,406	325,000.00	2.000%	313,193.76	2,121,531
2019		660,000	2.00%	686,932	133,406	335,000.00	3.000%	304,918.76	2,120,256
2020		675,000	2.00%	686,932	120,206	345,000.00	3.000%	294,718.76	2,121,856
2021		690,000	2.125%	686,932	106,706	350,000.00	2.000%	286,043.76	2,119,681
2022		700,000	2.25%	686,931	92,044	360,000.00	2.250%	278,493.76	2,117,469
2023		720,000	2.375%	686,931	76,294	370,000.00	2.500%	269,818.76	2,123,044
2024		735,000	2.375%	686,931	59,194	375,000.00	2.000%	261,443.76	2,117,569
2025		750,000	2.375%	686,931	41,738	385,000.00	3.000%	251,918.76	2,115,588
2026		770,000	1.875%	686,931	23,925	395,000.00	2.500%	241,206.26	2,117,063
2027	95,000		75%/3.5%	686,931	9,488	405,000.00	3.000%	230,193.76	2,116,613
2028	800,000	000,000	3.50%	683,606	5,.00	420,000.00	3.000%	217,818.76	2,121,425
2029	825,000		3.75%	655,606		430,000.00	3.000%	205,068.76	2,115,675
2030	860,000		3.75%	624,669		445,000.00	3.000%	191,943.76	2,121,613
2031	890,000		4.00%	592,419		460,000.00	3.000%	178,368.76	2,120,788
2031	925,000		4.00%	556,819		475,000.00	3.375%	163,453.13	2,120,730
2032	965,000		4.00%	519,819		490,000.00		147,168.75	2,120,272
									2,121,986
2034	1,000,000		3.125%	481,219		505,000.00		130,378.13	
2035	1,030,000		3.125%	449,969		525,000.00	3.375%	112,996.88	2,117,966
2036	1,065,000		3.125%	417,781		540,000.00	3.375%	95,025.00	2,117,806
2037	1,100,000		3.125%	384,500		560,000.00	3.625%	75,762.50	2,120,263
2038	1,130,000		3.125%	350,125		580,000.00	3.625%	55,100.00	2,115,225
2039	1,165,000		3.125%	314,813		605,000.00	3.625%	33,621.88	2,118,434
2040	1,205,000		3.125%	278,406		625,000.00	3.625%	11,328.13	2,119,734
2041	1,240,000		3.00%	240,750					1,480,750
2042	1,280,000		3.00%	203,550					1,483,550
2043	1,315,000		3.00%	165,150					1,480,150
2044	1,355,000		3.00%	125,700					1,480,700
2045	1,395,000		3.00%	85,050					1,480,050
2046	1,440,000		3.00%	43,200					1,483,200
Гotal	21,080,000	7,040,000		14,042,462	809,407	10,305,000		4,349,985	57,626,854
nsurance	No					No			
Current Rating	A+					А			
Call Schedule	12/1/2026		Special Ele	ection 8/9/16		8/1/2021 @ 10	00		
Purpose	63		Amendme	nt 62		Street Impr			
Security	64		Series A Taxa	ble; Series B Tax-Ex	empt	Franchise Fees			
Refundable	Advance Refunda	ble	\$24.5 mil in p	project funds; Restru	uctured 2006;2007	Advance Refun	dable		
City Fund #	110-114, 147, 157	7, 187				185,186			
	21 Enterprise Rent	Arrangeme	nts were m	ade for the Polic	e and other Depa	artment Fleets			
Multi Year or Ar	mendment 78 Borr	rowing (App	rox. total o	f both Principal	and Interest)				
Year	2018	2019	2020	2021	2022	2023	2024	2025	
Police Fleet	342,000	342,000	356,000	335,952	335,952	335,952	335,952	335,952	
Police Tower/Ed		-6	38,722	464,662	464,662	464,662	464,662	425,940	
Police 911 Equi			,	,	100,203	100,203	100,203	,	
Fire Trucks	160,500	172,500	172,500	172,500	172,368	28,728			
Parks Equip	50,400	67,000	67,000	67,000	67,032	11,172			
Totals	552,900	581,500	634,222	1,040,114	1,140,217	940,717	900,817	761,892	
	332,300	301,300	00.,222	2,0.0,11	1,170,217	340,717	300,017	, 51,052	

# Summary of City's Debt, Governmental and Business Type

	<b>国际国际</b>		Fall Value	Busin	ess Type/Ente	rprise Debt				
Series	2017			2011	.,,,,,,,,,,,,,,,,,,,,,,,,,,,,,,,,,,,,,,		2012	90 EU EXCENSES ES		Total Bus
Туре	Water and Sewer Refunding 11/30/2017			Water 10/15/2014			Wastewater 4/15/2015			
Original Par	5,245,000			6,500,000			8,500,000			20,245,000
Year	Annual Prin (12/1)	Interest Rate	Interest	Semi Annual (4/15, 10/15)	Interest and 1% Service Fee	Interest	Semi Annual (4/15, 10/15)	Interest and 1% Service Fee	Interest	20,243,000
2018	380,000	2.00%	138,500	268,783	2.95%	163,789	346,374	2.95%	219,296	1,516,742
2019	480,000	2.00%	130,516	276,769	2.95%	155,803	356,667	2.95%	209,003	1,608,758
2020	490,000	2.00%	120,916	284,995	2.95%	147,577	367,267	2.95%	198,403	1,609,158
2021	500,000	2.00%	111,116	293,465	2.95%	139,107	378,181	2.95%	187,489	1,609,358
2022	515,000	2.10%	101,116	302,186	2.95%	130,386	389,420	2.95%	176,250	1,614,358
2023	145,000	2.10%	90,301	311,166	2.95%	121,406	400,992	2.95%	164,678	1,233,543
2024	145,000	2.50%	87,256	320,413	2.95%	112,159	412,909	2.95%	152,761	1,230,498
2025	155,000	2.50%	83,631	329,934	2.95%	102,638	437,814	2.95%	127,856	1,236,873
2026	155,000	2.75%	79,756	339,739	2.95%	92,833	437,814	2.95%	127,856	1,232,998
2027	160,000	2.75%	75,494	349,835	2.95%	82,737	450,825	2.95%	114,845	1,233,736
2028	165,000	3.00%	71,094	360,232	2.95%	72,340	464,224	2.95%	101,446	1,234,336
2029	170,000	3.00%	66,144	370,938	2.95%	61,634	478,019	2.95%	87,651	1,234,386
2030	175,000	3.125%	61,044	381,961	2.95%	50,611	492,225	2.95%	73,445	1,234,286
2031	175,000	3.125%	55,575	393,312	2.95%	39,260	506,853	2.95%	58,817	1,228,817
2032	185,000	3.25%	50,106	404,999	2.95%	27,573	521,914	2.95%	43,756	1,233,348
2033	190,000	3.25%	44,094	417,035	2.95%	15,537	537,424	2.95%	28,246	1,232,336
2034	200,000	3.50%	37,919	213,134	2.95%	3,144	553,422	2.95%	12,275	1,019,894
2035	205,000	3.50%	30,919							235,919
2036	210,000	3.625%	23,744							233,744
2037	220,000	3.625%	16,131							236,131
2038	225,000	3.625%	8,156							233,156
2039										
2040										
2041										
2042										
2043										
2044										
2045 2046										
Total	5,245,000		1,483,529	5,618,896		1,518,534	7,532,344		2,084,073	23,482,376
Insurance	No		1,403,329	No		1,310,334	7,332,344 No		2,004,073	23,402,370
Current Rating				Not Rated			Not Rated		Interest	5,086,136
Call Schedule	12/1/2022			10/15/2020			not nated		medest	3,000,130
Purpose	Current Refu	nd 2008A B		Water			WW		Int % of Debt	0.22
Security	Water/WW	110 Z000A, D		Water			ww		ine /0 of Debt	0.22
Refundable	Not Advance	Refundable		Advance Ref	undabla					

#### HR, Personnel and JESAP Overview

The city of Bryant uses the Job Evaluation and Salary Administration Program known as JESAP to evaluate its overall Personnel costs. This system is provided by an independent vendor named DB Squared. DB Squared also provides these services for several other city's within Arkansas and for the Arkansas Municipal League. The system compares the City of Bryant with 12 of these data sources. For the last five years with the budget process the most currently available JESAP study is reviewed and accepted by Council as well. This budget document is no different; acceptance of this Budget Book is also the acceptance of the current JESAP Report. During the last six years in every JESAP report the City of Bryant has been significantly below the market. The City used to request the JESAP study only every other year. In an attempt to help to mitigate personnel issues in a more timely manner the city now requests this review each year. See the most recent JESAP recommendations below:

In Exhibit 8 of the full JESAP Report received August of 2021, three recommendations were as follows:

- 1. Increase performing employees under minimum to at least minimum and/or above. Response: There were only three employees under minimum when the numbers were submitted in June for the Report. These have now in 2021 been brought to above the minimum.
- 2. Use the recommended salary budget funds (6.0%) to provide a market and merit adjustment based on employee performance and where each employee is within their salary range. Response: This Proposed 2022 Budget Book includes an across the board 4% employee raise as well as a Certification and Education Pay Programs. Administration is hoping this combination will total the 6% and bring us up to market.
- 3. JESAP recommends that the current salary ranges remain at the same level for 2022. There is still plenty of room for the employees to progress through their respective salary ranges. However, the City needs to move more employees to their respective market midpoints to avoid losing ground with the area municipalities and other employers. Response: Administration hopes the changes they have made in both the second half of 2021 and those proposed in this budget for 2022 will accomplish this recommendation.

Note further that in the JESAP report found the City has no employees in the 4th quartile or over max anymore. The last few years of changes have contracted our bell curve. The city had 27 employees in the 3rd quartile, 81 in the 2nd quartile, and 86 in the first quartile (with the three below min. discussed above) totaling 197 when the information was submitted for the report.

## Full Time Equivalent Budgeted Employees by Function/Program

Function/Program		2019	2020	2021	2022	Vacant/NEW /Frozen/ Proposed
General government	Staff attorney	1	0	0	0	
	Elected attorney	1	1	1	1	
and the control of th	Mayor 's office	3	3	3	4	1
	Human resources	3	3	3	3	
	Finance	4	4	4	5	1
	City clerk	1	1	1	1	
	Office of Technology	1	2	2	2	
	Engineering	0	4	4	4	
Code	Combined into one Dept	2	2	2	8	1
Planning	Com. Dev in 2022	5.5	5	5	0	
Animal Control		4	6	6	7	2
Court (includes the Judg	e who is paid by the County)	8	8	8	8	
Parks	Admin	4	3	2	2	
	Parks	14	13	17	16	2
	Recreation/Part Time Starting in 2021	3	4	10	10	
Public Safety - Fire	Uniform	48	49	49	49	
	Clerical	1	1	1	1	
Public Safety - Police	0600 Uniform	37	39	39	43	1
	0620 Uniform (SRO)	8	8	8	8	
	0610 Communication (Dispatch)	10.5	10	10	12.5	2.5
	0600 Clerical	1.5	2	2	2	
Public works	Admin (includes Customer Service 3 and Pumps&Controls	term say to	es produ			
	4)	12	12	12	12.5	2
	Stormwater (MS4)	3	3	3	3.5	
	Street and drainage	14	13	13	13.5	3
Enterprise funds	Water	5	7	7	7	2
	Wastewater	19	14	14	21	8
Total		213	217	226	244	25.5
SOURCE: HR		(A)	(B)	(C.)	(D)	(D)

(A) For the 2019 Budget the temporary position in the Mayor's office was removed and a Part Time Code Enforcement Officer was proposed and a new SRO officer to be paid half from the school was added to PD.

(B)in 2020 the Staff Attorney position was combined with Elected City Attorney position. IT was hired in house with one staff. Engineering was moved out of Public Works to become its own four person department. Animal control added two new postions. Parks reduced its Admin by one position and moved one from Parks to Rec. The new Fire Marshal position was added in 2020. One SAT was added in PD along with a Public Information Officer and Administrative Assistant.

- (C.) a more precise budgeting for Parks Part Time Position led to 10 being reflected here, see the Parks organization chart for further clarification. Police moved two SAT positions to K9.
- (D) One position was added in the Mayor's office, a Facilities Manager. One position was added in the new Community Development dept, a Grants Manager and one position was added in Finance, a Purchasing Coordinator. 1 Proposed Animal Tech was added. 6.5 Positions were added to Police. A mistake was made last year and the Warrants officer was left off the org chart. A Partime and two full time positions in Dispatch. Corporals were removed from the Organization Structure and 4 Uniform positions were added. 8.5 Positions were added across Public Works mostly in Wastewater.

# Education and Certification Pay Budgeted Employees by Function/Program

Function/Program		Education	Certifications	Tota
General government	Staff attorney	4,660	0	4,660
	Mayor 's office	4,200	0	4,200
	Human resources	3,000	0	3,000
	Finance	3,000	1,200	4,200
	City clerk	0	0	0
	Office of Technology	0	0	0
	Engineering	1,200	9,000	10,200
	Com. Dev started in 2022	3,800	9,000	12,800
Animal Control		600	3,600	4,200
Court (includes the Judg	ge who is paid by the County)	0	2,160	2,160
Parks	400 Dept	3,900	5,000	8,900
	430 Dept	5,700	5,000	10,700
Public Safety - Fire		10,200	62,124	72,324
Public Safety - Police	600 Dept General	9,000	38,149	47,149
	610 Dept Dispatch	1,200	0	1,200
	620 Dept SRO	1,200	6,430	7,630
Public works				
	Stormwater (MS4)	2,250	8,400	10,650
	Street and drainage	450	15,540	15,990
Enterprise funds	Water	2,250	10,500	12,750
·	Wastewater	1,650	33,060	34,710
Total		58,260	209,163	267,423

# Performance Measures by Department/Focus Areas

Function/Program	Performance Measure	2019	2020	2021	
	Focus Area - Smarth Growt	h			
Staff attorney	# of Contracts Reviewed				
	Verdicts Received/Cases Presided				
Mayor 's office	# of Meetings Presided over				
Human resources	# of Intakes Processed				
	# of Exits Processed				
	WellnessFair/Clinics/On Boarding				
	# of employees retained 5+ years				
Finance	# of Purchase Orders Processed	9814	8937	6877	thru 9/21
	Audit Submissions Timely	Yes	Yes	Yes	
	Budget Book Award Received	Yes	Yes	Yes	
City clerk	# of Resolutions Processed				
	# of Ordinances Processed				
Office of Technology	# of Computer Replaced				
	# of Help Desk Tickets				
Engineering	# of Projects Reviewed	NA	22	16	
	# of Prelim Plans/Plats Reviewed	NA	52	29	
Community Development	# of Business Licenses Issued		647	774	
	# of New residential Permits	130	115	87	Thru Sept
	# of New commercial Permits	17	16	10	Thru Sept
	Focus Area - Public Safet	у			
Animal Control	# of Animal Impounds				
	# of Animals Claimed				
	# of Adoptions				
	# of Pet Registrations				
	# of Special Events Held/Attended				
Courts	# of Cases Filed	10135	8150	6181	Thru Aug
	# of Dismissals	501	277	293	Thru Aug
	# of Guilty Pleas	4083	2326	1293	Thru Aug
	# of Bond Forfeits	2038	1240	39	Thru Aug
	# of NoI Prossed	1475	1661	1326	Thru Aug
	# of Finding Entered	291	1059	1349	Thru Aug
	# of Other	211	186	235	
	# of Cases Closed	8599	6749	4535	Thru Aug
	ISO Rating of a Class I, Reviewed				1 33.50,
Public Safety - Fire	and awarded every four years last reviewed in 2021	Yes	Yes	Yes	
r ublic Salety - I lie	# of Community Outreach Programs -	3	3	3	, i
	Fire Fest, Citizen Academy and School Outreach	J	J	J	
*available by station	# of Calls for Fire and Medical	5826	5562	3174	Thru Sept
*available by station	# of Calls for Unauthorized Burning	144	116	46	Thru Sept
Public Safety - Police	# of calls for service	22036	29773	18569	Thru Aug
	Other?	17386	26417	15628	
	Accident Calls	1434	1171	896	
	Business Alarms	912	677	896	
	Residential Alarms	540	385	239	
	Breaking and Entering	236	224	179	
	Shoplifing	311	304	197	

# Performance Measures by Department/Focus Areas

	911 Hang Up Calls	1217	595	534	
	Extra Patrols	10924	11406	5881	1
	# of Social Media Followers			27592	Thru 10/1
PW Customer Service and Pumps&Controls	# of Bills Processed				
	# of Late Notices				
	Collection Attempts				
	# of new acts processed				
	# of Work Orders Completed				
PW Water	Unaccounted for Water Loss Avg	news pages	38%	30%	Thru Aug
PW Wastewater	Linear Feet of Pipe Bursting	900 ACT	2100 in house	1400 in house	thru 10/5
	Linear Feet of Open cuts	450	0	976	thru 10/5
	# of Manhole rehabs/replacements	53	37	30	thru 10/5
	Focus Area - Connectivity	<i>y</i>			
PW Street and drainage	# of miles paved				
	# of Sidewalk repairs (linear feet)				
	Linear feet of culvert installs				
	Linear feet of swale rehabs				
PW Stormwater (MS4)	# of Outreach events				
	# of flood mitigation events				
F	ocus Area - Health and Quality	of Life			
# 0	f Years Received Tree City USA Award				
Parks	# of Youth Participants	3015	1819	3283	Thru Sept
	# of Swim Lessons Provided	4158	1568	3340	Thru Sept
	# of Youth Sports Tournaments	51	31	48	Thru Sept
	Amount of Like Kind Dollars	\$259,603			300

<sup>\*</sup> Note that Water and Wastewater also play a large role in the Health and Quality of Life Focus Area.

#### Governmental Funds

The City has two major Governmental Funds - the General Fund and the Street Fund. The General Fund includes the Sales Tax Fund 002, and the Franchise Fee Tax Fund 003 when it is shown in the audited financial statements. However, so that the individual budgeted lines can be viewed by Council those funds are broken out in this budget book and shown under the Non Major Governmental Funds section. General Fund includes the following departments as well. Administration which includes the Mayor, City Clerk, Office of Technology, Human Resources, and Finance, 0100 is this department's code. IT has a code of 0110. The new Engineering Department has a code of 0160. Animal Control is department 0200. The Court system is shown in department 0300. However, note that the Judge is elected and half of the Courts costs are borne by the city and half by the county. Parks and Recreation is shown by park in the following departments 0400 for Parks General, 0410 for Mills Park, 0420 for Midland Park, 0430 for Bishop Park and Center, 0440 for Alcoa Park and 0450 for Ashley Park. The city has a few more small parks but the expenses associated with these are shown under Parks General 0400. The Fire Department is in the General fund under 0500 and the reciprocal agreement the City has with Springhill Fire District is shown under department 0510. The Police Department is shown under Departments 0600 for General Patrol and Administration of PD. 0610 is the department that shows the costs and revenues associated with Dispatch and 911 calls. The 0620 department shows the costs and revenues associated with the School Resource Officer Program. The City and the School District split these costs. The K9 unit costs are shown under department 0630. The New Community Development Department is shown under department 0700. The General Fund accounts for all the City's financial resources of the general government except those required to be accounted for in another fund.


The Street Fund is 080 and is a special revenue fund used to account for all activities associated with maintaining and constructing streets. Arkansas statutes that provide funding for street and drainage projects require that these activities be accounted for separately. The Street Fund is financed by state turnback funds and a portion of a state wide 1/2 cent sales tax and 30% of the 1% Designated Tax.

While Street is a Governmental Fund it is managed under the Public Works Director with all the Enterprise Funds.

Other Governmental Funds are shown together and listed in this document as Non Major. These Non Major Funds include some Agency, Debt and Construction Funds.

#### **Elected Officials**

# Elected Mayor (2019 - ) at City Hall - 210 SW 3rd St.



#### Mayor Allen Scott

The Mayor's office is responsible for overseeing departments and executing policies, including:

Assuring that all City services are delivered to the citizens of Bryant in an effective, efficient, and equitable manner and in compliance with City Council policy

Overseeing long-range planning and improvement of departmental management and service delivery

Serving as a catalyst for developing community-wide goals and mobilizing the resources to attain them

Serving as the primary outreach arm of the City government to other cities the business community, and other government agencies.

#### 2021 Accomplishments:

- 1. Continued to monitor city spending during the pandemic to protect the financial security of the city.
- 2. Continued live streaming council meetings and other public city meetings.
- 3. Received \$300,000 in state aid grant to overlay approximately 4 miles of city streets.
- 4. Received \$3,000,000 in grants from Metroplan for Bryant Parkway construction.
- 5. Completed construction of bathrooms at Ashley Park.
- 6. Completed construction of a roundabout at the intersection of Hilltop Road and Bryant Parkway.
- 7. Completed construction of AWIN tower to improve radio coverage.
- 8. Completed deployment of new radios for Police, Fire, and Animal Control.
- 9. Continued improvements to stormwater infrastructure to help mitigate flooding.
- 10. Continued improvements to water and wastewater infrastructure.
- 11. Completed the replacement of the faulty nodes in the water meter system.
- 12. Continued to meet with local officials in an effort to work better together.
- 13. Continued to update city policies and procedures for more efficient operations.
- 14. Implemented education pay and gained council approval for certification pay to be implemented in the 2022 budget.
- 15. Formed the Community Engagement Committee to assist with improved communication between citizens and residents.
- 16. Completed multiple improvements in the parks system
  - a. Lap and therapy pool resurfacing.
  - b. Repair pool roof panels and pool lights
  - c. Install poolpak dehumidifier.
  - d. New park signs at Alcoa 40, Mills, and Ashley Parks.
  - e. Complete refurbishment of Springhill Park.

#### 2022 Goals:

- 1. Continue to Strengthen communication between the city administration, council, and residents.
- 2. Continue to collaborate with the Chamber of Commerce to attract new business and industry to Bryant.
- 3. Continue to update and improve city policies and procedures to enhance the efficiency of city government.
- 4. Continue with the construction of Bryant Parkway.
- 5. Continue to improve the city water and wastewater infrastructure.
- 6. Continue to improve connectivity to improve traffic flow through Bryant.
- 7. Continue to ensure public safety through continuous improvements in the police and fire departments.
- 8. Continue to improve the city stormwater system to mitigate flooding problems and improve property values.
- Continue the multi-year improvements to the city park system to increase livability in Bryant.
- 10. Improve fiscal responsibility and community communication through the implementation of new software.
- 11. Continue to work with City Council to ensure the smooth running of the city government.
- 12. Work to increase bilingual access for our residents through the city website and interactions.

In addition to all the department heads reporting directly to the Mayor two other positions do as well, the Mayor's Assistant/Legal Assistant and Maintenance for City Hall.

Mayor's Secretary/Legal Assistant, Dana Poindexter Maintenance, Jimmy Ashley Proposed NEW OPEN Facilities Manager

#### **Elected Officials**

# Elected City Clerk at City Hall - 210 SW 3rd St.

Elected City Clerk, Sue Ashcraft



Mission Statement: To ensure the City's legislative processes are open and transparent by providing a bridge between citizens and government through the dissemination of information, and to ensure the preservation, access and integrity of records required to be stored for legal and business purposes.

The City Clerk is an elected official, who like the Mayor and Council, works for the citizens.



The Clerk's office is a source of information for the public, city staff, government agencies, and elected officials. The Clerk is the legal custodian of the city's official records and city seal. These records include but are not limited to: ordinances, resolutions, council agenda's, meeting minutes, contracts, agreements, deeds, etc.

The Clerk's office provides staff support for the City Council, and is responsible for the agenda process, gathering all corresponding paperwork and electronically sending it as a packet to the council. The City Clerk is also for recording and publicizing the proceedings of the meetings, preparing the council approved ordinances and resolutions which are numbered, signed by the mayor and attested by the clerk and sealed.

It is also the duty of the City Clerk to receive, file, and retain the Code of Ethics and Financial Disclosure Statements from appointed municipal commissioners and elected officials, including the mayor, aldermen, clerk, treasurer, city attorney, and municipal judge and to work in cooperation with the Saline County Election Commission to prepare for City Elections. The term of office for the City Clerk is four years.

Ashley Clancy

# Elected City Attorney at City Hall - 210 SW 3rd St.

Mission Statement: It is the mission of the City Attorney's Office to provide sound legal advice to the Mayor, City Council, City Departments, Commissions and Committees. It is also our mission to initiate and defend legal actions on behalf of the City, which may include City employment and personnel matters, condemnations, property issues, zoning issues, contract and lease disputes, and other causes of action in both State and Federal Courts.

#### Goals

- 1. To promote integrity in all facets of work and professional conduct.
- 2. To serve our community with competent professional legal representation.
- 3. To treat all persons with a professional, respectful and compassionate manner.
- 4. To be accountable for ensuring the policies of the office and the needs of the community are served.
- 5. To be open and forthright in our communications with all parties involved in any city legal related issues.

#### Legal Advice to the Public

The City Attorney is the attorney for the City of Bryant as represented by the elected Mayor and Council Members. Because of that relationship, the office cannot represent or provide legal advice to the public, individual citizens or private organizations.

## **Human Resources**

# The Human Resources Department at City Hall

HR Manager, Alisha Runnells

HR Assistant, Osha Martin



Human Resources Director, Charlotte Rue

Charlotte started at the City in Oct of 2015.

Mission Statement: The City of Bryant Human Resources Department is committed to providing all of our employees a stable and safe work environment with equal opportunity for learning, professional and personal growth. We strive to support our City's mission through the development of programs designed to help us recruit and retain the best of the best to serve our City. Through effective and consistent HR processes we are able to provide essential services to our employees.

#### 2021 Accomplishments:

- 1. Implemented the updated employee evaluation process which included the opportunity for a greater merit increase.
- 2. Implemented the Education Pay program providing forty-five employees with hte benefit.
- 3. Developed Certification Pay program and included it in the 2022 budget for implementation.
- 4. Updated critical policies in order to maintain compliance with our safety and security defined position.
- 5. Continued to navigate COVID-19 and the impacts it has had on the workplace.
- 6. Provided COVID-19 vaccination clinics to all employees willing to get the vaccine.
- 7. Updated Employee Compensation Policy manual.
- 8. Bringing on a new, more user friendly, Flexible Spending account program.
- 9. Upgraded employee benefit information and provided additional education to employees regarding their benefits.
- 10. Based on employee feedback, provided a four-part financial wellness program through Regions Bank.
- 11. Began implementation of consistent employee identification badges.
- 12. Successfully on boarded 57 new employees.

- 1. Continue to update policies and position descriptions to try to recruit and retain top employees.
- 2. Implement proposed Certificate Pay program.
- 3. Continue to work on the software transition to Tyler Incode General Ledger Software.
- 4. Continue to educate employees about aspects of their health benefits in an effort to reduce our insurance costs.
- 5. Establish a comprehensive and effective document retention program.

# The Finance Department at City Hall



Finance Director, Joy Black, joined the City of Bryant in August of 2014

Finance Coordinator I, Crystal Winkler

Accounts Payable Technician, Tabatha Koder

Finance Coordinator II, Nichole Manley

Proposed NEW OPEN - Purchasing Manager

Mission Statement: In the spirit of excellence, integrity, and dedication, the Finance Department is committed to providing timely, accurate, clear and complete information to other city departments, the Council, and the community.

#### 2021 Accomplishments:

- 1. Completion of the 2020 Audit, submitted to Council at the June 29th 2021 Council meeting.
- 2. For the 4th year in a row obtained the GFOA Budget Book Award.
- 3. Assisted in closing out the 2016 Parks Bond Projects for the second year.
- 4. Continued to adhere to the Record Retention and Destruction Policy.
- 5. Continued to streamline the use of the Fixed Asset Module in Springbrook.
- 6. Trained and put procedures in place to have back ups in the Finance Department for key functions.

- 1. Complete the 2021 Audit on or before June 30th of 2022.
- 2. For the 5th year in a row obtain the GFOA Budget Book Award.
- 3. Continue to explore aligning the funding for fleet vehicles across the city.
- 4. Assist the Mayor in finding funding opportunities for the completion of the Bryant Parkway.
- 5. Continue to support the personnel in continuing their accounting and department education goals, including obtaining certificates.
- 6. Continue to work with the Department Heads on 5 year plans for Capital and Operations.
- 7. Continue the process of upgrading the General Ledger Software.
- 8. Work with the Mayor to develope the new Purchasing Position funded in this Budget Document.

## Information Technology

# Information Technology (IT) Department

- at City Hall



IT Director, Gordon Miller Systems Administrator, Stacy Reynolds

Joined the City of Bryant in 2019

Mission Statement: The City of Bryant Information Technology Department is committed to providing timely technical support for all departments in the city. We are responsible for maintaining, updating, and growing the City's network, as well as keeping it secure. We assist all departments with finding technical solutions that fit their needs, and strive to keep up with the ever-changing technology advances.

#### 2021 Accomplishments:

- 1. Replaced remaining computers that were 5 year old or older.
- 2. Replaced network copiers.
- 3. Got Laserfiche migrated to the cloud, and got the public portal working on the city website.
- 4. Had new security camera systems installed at Mills Park, City Hall, and Public Works.
- 5. Swapped out all the SRO PD laptops for new ones.
- 6. Got video streaming and Zoom working smoothly for City meetings held in the Court Chambers.
- 7. Installed panic buttons in Water Billing, Courts, Community Development, HR, Animal Control and Parks.
- 8. Implemented wireless network solution to provide internet access at Bishop Pavilion.
- 9. Attended Wmware certiciation course.

- 1. Upgrade or decommission any servers that are running Operating system less than 2019.
- 2. Implement network wide web filtering
- 3. Migrate servers that are still at City Hall to Public Safety
- 4. Implement/re-configure city-wide Wi-Fi network
- 5. Replace old server hardware at City Hall.
- 6. Implement Cybersecurity monitoring service.

## Engineering

# Engineering Department - at City Hall

Previously (pre 2020) under the Public Works Area, Engineering was moved to Administration in order to be used by all departments not just Public Works going forward.

Engineering Department Director, Ted Taylor

Mission Statement: Provide a centralized department to design, review, and commission engineering and construction projects for the responsible growth of this City. To further institute construction practices and inspection standards to insure strong and well maintained city infastructure.

Director effective 2020



Construction Project Coordinator, Scott Chandler Construction Project Coordinator, Joe Henry Construction Project Coordinator, Daran Robertson

#### 2021 Accomplishments:

- 1. Managed \$1,000,000 worth of Stormwater Construction Projects.
- 2. Provided continued construction oversite during COVID 19 restrictions.
- 3. Completed Hilltop/Hilldale Parkway Intersection Improvements.
- 4. Updated GIS to improve accuracy of the Water and Wastewater infrastructure.
- 5. Asumed duties of the Certified Floodplain management for the city.
- 6. Worked with regional (Saline County) agencies to advance securing an additional water supply for the City of Bryant.
- 7. Worked with the Parks Department on 4 Parks Improvement Projects.
- 8. Managed and inspected 16 construction projects this year to date.

- 1. Complete Bryant Parkway Phase 2 design and begin construction.
- 2. Complete Hilltop and Springhill Drainage Improvement Project.
- 3. Transition City Infrastructure asset information to new tracking software.
- 4. Maintain The City GIS and keep current.
- 5. Expand department to include more design capabilities.

	Administration												
			Rev	en	ues								
Cat.	Description	20	22 Proposed		2021 Budget	202	1 Estimated	2	2020 Actuals				
R10	Taxes - Sale	\$	-	\$	-	\$	-	\$	-				
R15	Taxes - Property	\$	872,400.00	\$	748,000.00	\$	-	\$	918,268.03				
R20	Licenses Permits & Fees	\$	-	\$	-	\$	-	\$	-				
R30	Membership Fees	\$	-	\$	-	\$	_	\$	-				
R33	Rental Fees	\$	-	\$	-	\$	-	\$	-				
R36	Park Program Fees	\$	-	\$	-	\$	-	\$	-				
R40	Fines & Forfeitures	\$	-	\$	-	\$		\$	-				
R50	Sale of Services	\$	-	\$	•	\$	-	\$	-				
R60	Miscellaneous Revenue	\$	1,000.00	\$	1,000.00	\$	-	\$	20,318.44				
R62	Intergovernmental Tsfrs	\$	6,113,336.00	\$	5,175,004.00	\$	-	\$	4,975,000.00				
R64	Reimbursement	\$	-	\$	-	\$	-	\$	-				
R66	Sale of Equipment	\$	-	\$	-	\$		\$	-				
R70	Grant Revenue	\$	-	\$	-	\$	_	\$	-				
R74	Sponsorships	\$	-	\$	-	\$	-	\$	-				
R85	Interest Revenue	\$	1,000.00	\$	1,000.00	\$	-	\$	1,021.07				
	Totals	\$	6,987,736.00	\$	5,925,004.00	\$	-	\$	5,914,607.54				

	Expenses												
Cat.	Description	202	21 Proposed	202	0 Budget	2020 Es	timated	201	9 Actuals				
E01	Personnel Expense	\$	714,543.55	\$	424,434.19	\$	-	\$ 2	2,338,053.07				
E10	Building & Grounds Exp	\$	49,246.24	\$	46,370.24	\$	-	\$	51,448.15				
E20	Vehicle Expense	\$	23,860.00	\$	21,785.00	\$	<del></del>	\$	18,133.94				
E30	Supply Expense	\$	14,500.00	\$	14,878.40	\$	-	\$	16,522.43				
E40	Operations Expense	\$	63,100.00	\$	53,800.00	\$	-	\$	45,601.30				
E55	Professional Services	\$	49,690.00	\$	53,249.80	\$	-	\$	50,316.76				
E60	Miscellaneous Expense	\$	160,645.00	\$	136,270.00	\$	-	\$	136,319.19				
E62	Intergovernmental Tsfr	\$	-	\$	-	\$	-	\$	-				
E68	Donation Expense	\$	90,000.00	\$	90,000.00	\$	-	\$	90,000.00				
E70	Grant Expense	\$	_	\$	_	\$	-	\$	-				
E72	Bond Expense	\$	-	\$	-	\$	-	\$	-				
E80	Fixed Assets	\$	-	\$	-	\$	-	\$	-				
E85	Interest Expense	\$	-	\$	-	\$	-	\$	-				
	Totals	\$	1,165,584.79	\$	840,787.63	\$	-	\$ :	2,746,394.84				

40

# The New Community Development Department

at City Hall

Records and Permits Secretary, Tracy Picanco

Code Enforcement Officer, Joe Thomas Director, effective 12.19.17, Truett Smith, overseeing new combined department starting 1/1/21.

Chief Building Inspector, Doug Smith

Code Enforcement Officer, Allen Carver

Planner, Colton Leonard



Proposed NEW OPEN Grants Manager

Mission Statement: To help plan, build, and maintain a great city.

#### 2021 Accomplishments:

- 1. Merged the Planning and Code Departments into one Department named Community Development.
- 2. Moved this new department in its entirety to City Hall.
- 3. Implemented two new permits: Burn and Stormwater.
- 4. Designed and began using a new "Report a Concern" system for the City.
- 5. Assisted with redistricting of city wards due to Census.
- 6. Updated the city Street Plan.
- 7. Received \$3 million STBG grant for Bryant Parkway.

- 1. Continue to stream line and evaluate codes and procedures for the new department.
- 2. Implement Energov software and City App.
- 3. Finish Development Code Update.
- 4. Update the Pedestrian Plan.
- 5. Assist with creating more trail building opportunities inside the City.
- 6. Find Creative ways to be more effective.



	Community Development													
			Rev											
Cat.	Description	20	22 Proposed	2	021 Budget	202	1 Estimated	2	020 Actuals					
R10	Taxes - Sale	\$	38,000.00	\$	38,000.00	\$	-	\$	34,419.01					
R15	Taxes - Property	\$	-	\$	-	\$	-	\$	-					
R20	Licenses Permits & Fees	\$	522,120.00	\$	496,870.00	\$	-	\$	609,566.19					
R30	Membership Fees	\$	-	\$	-	\$	-	\$	- i					
R33	Rental Fees	\$	-	\$	-	\$	-	\$	-					
R36	Park Program Fees	\$	-	\$	-	\$		\$	-					
R40	Fines & Forfeitures	\$	-	\$	-	\$	-	\$	-					
R50	Sale of Services	\$	-	\$	-	\$	-	\$	-					
R60	Miscellaneous Revenue	\$	1,000.00	\$	5,083.04	\$	-	\$	-					
R62	Intergovernmental Tsfrs	\$	-	\$	-	\$	_	\$	-					
R64	Reimbursement	\$	5,000.00	\$	7,000.00	\$	-	\$	197.44					
R66	Sale of Equipment	\$	-	\$	-	\$	-	\$	-					
R70	Grant Revenue	\$	-	\$	-	\$	**	\$	-					
R74	Sponsorships	\$	-	\$	-	\$	-	\$	-					
R85	Interest Revenue	\$	-	\$	-	\$		\$						
	Totals	\$	566,120.00	\$	546,953.04	\$	-	\$	644,182.64					

	Expenses												
Cat.	Description	20	22 Proposed	2	021 Budget	2021	Estimated	2	020 Actuals				
E01	Personnel Expense	\$	562,924.13	\$	454,374.57	\$	-	\$	516,093.84				
E10	Building & Grounds Exp	\$	8,310.00	\$	9,490.24	\$	-	\$	8,719.40				
E20	Vehicle Expense	\$	24,250.00	\$	29,200.00	\$	-	\$	12,742.24				
E30	Supply Expense	\$	4,000.00	\$	11,700.00	\$	-	\$	3,378.72				
E40	Operations Expense	\$	37,500.00	\$	36,700.00	\$	-	\$	37,578.75				
E55	Professional Services	\$	62,700.00	\$	61,650.00	\$	_	\$	33,857.54				
E60	Miscellaneous Expense	\$	53,025.00	\$	82,974.50	\$	-	\$	5,501.88				
E62	Intergovernmental Tsfr	\$	_	\$	-	\$	-	\$	-				
E68	Donation Expense	\$	-	\$	-	\$	_	\$	-				
E70	Grant Expense	\$		\$	-	\$	-	\$	-				
E72	Bond Expense	\$	-	\$		\$	-	\$	-				
E80	Fixed Assets	\$	-	\$	-	\$	-	\$	-				
E85	Interest Expense	\$	-	\$	-	\$	-	\$	-				
	Totals	\$	752,709.13	\$	686,089.31	\$	-	\$	617,872.37				

 $\mathcal{N}_{\mathcal{A}}$ 

## **Animal Control**

# **Animal Control and Adoption Center**

- located at 25700 Interstate 30

Sr. Animal Control Officer, Beck Bennett

Animal Control Officer,

Jackie Skasick

Animal Control Officer, Jeanetta Bean

Animal Control Officer, Sarah Smith Animal Control Director, Tricia Power, has been with the City of Bryant since 1999

Animal Control Tech, Vacant (2)



The mission of Bryant Animal Control and Adoption Center is to provide compassionate, timely and effective response to domestic animal situations in order to ensure the safety of all citizens and animals through the consistent enforcement of state and local laws relating to the humane treatment and control of domestic animals.

#### 2021 Achievements:

- 1. Nearly reached the goal of decreasing the average length of stay for dogs in the shelter by 10%, when we hit a 9.1% decrease.
- 2. Work began on improvements and clarification to the Disaster Plan for the Animal Shelter.
- 3. Work began on improvements to a City-Wide and County-Wide Animal Disaster Plans.
- 4. Maintained a Live Release Rate of over 70% (2021 was 75.3%.) Live Release Rate for 2020 was 78.8%.
- 5. Maintained an overall Save Rate of over 70% (Intake all other outcomes except euthanasia regardless if owner requested) was 79.2% in 2020, and 74.1% in 2021.
- 6. Continued to offer free pet food via the Free Pet Food Pantry, giving out over 4 tons of pet food.
- 7. All ACOs began studying for their NACA Level I Certification.
- 8. Completed Phase I of plans for new Animal Shelter in 5-10 years.
- 9. Status of fee/ord review?
- 10. Status of two vehicle replacements?

- 1. Continue work on improving and implementing the Disaster Plan for the Shelter.
- 2. Continue work to improve and implement a City-Wide Animal Disaster Plan.
- 3. Decrease the length of stay for dogs by an addition .08% for a total of 10% over 2019.1. Continue to update entire department SOPs.
- 4. Add a transport vehicle to the department.
- 5. Add an additional ACT.
- 6. Repave the parking lot, if funds allow.
- 7. Begin 2nd phase of planning for the New Animal Shelter.
- 8. Maintain a Live Release Rate of over 71%
- 9. Maintain an overall Save Rate of over 71%.
- 10. Complete NACA Level I & Level II Certifications for all ACOs.
- 11. Complete Euthanasia & Chemical Capture Certification Training for all ACTs.
- 12. Add gravel and drainage improvements and install enrichment activities in the backyard area.
- 13. Clean up & maintain front plant beds, lower yard, and fence lines at the shelter.

## **Animal Control**



Each year the Animal Control Department hosts and participates in several Drives and Events. Our Animal Control Center encourages the public to come for a visit.

Hours are XXXX





Page 48 of 73



Animal Control												
			Reve	nue	s							
Cat.	Description	20	22 Proposed	20	021 Budget	202	21 Estimated	20	020 Actuals			
R10	Taxes - Sale	\$	-	\$	•	\$		\$	-			
R15	Taxes - Property	\$	-	\$	-	\$	-	\$	-			
R20	Licenses Permits & Fees	\$	29,500.00	\$	23,000.00	\$	-	\$	27,462.62			
R30	Membership Fees	\$	-	\$	-	\$	-	\$	-			
R33	Rental Fees	\$	<u> </u>	\$	<del>-</del>	\$	-	\$	-			
R36	Park Program Fees	\$	-	\$	-	\$	-	\$	-			
R40	Fines & Forfeitures	\$	6,000.00	\$	6,000.00	\$	-	\$	5,815.00			
R50	Sale of Services	\$	-	\$	-	\$	-	\$	•			
R60	Miscellaneous Revenue	\$	-	\$	-	\$	-	\$	_			
R62	Intergovernmental Tsfrs	\$	593,834.00	\$	525,004.00	\$	-	\$	480,000.00			
R64	Reimbursement	\$	-	\$	-	\$	-	\$	-			
R66	Sale of Equipment	\$	-	\$	-	\$	-	\$	-			
R70	Grant Revenue	\$	-	\$	-	\$		\$	-			
R74	Sponsorships	\$	-	\$	-	\$	-	\$	-			
R85	Interest Revenue	\$	-	\$	-	\$	-	\$	-			
	Totals	\$	629,334.00	\$	554,004.00	\$		\$	513,277.62			

	Expenses												
Cat.	Description	20	22 Proposed	20	021 Budget	2021	Estimated	20	020 Actuals				
E01	Personnel Expense	\$	572,646.24	\$	446,556.15	\$	-	\$	380,887.98				
E10	Building & Grounds Exp	\$	64,696.00	\$	44,494.00	\$	-	\$	39,209.40				
E20	Vehicle Expense	\$	14,405.90	\$	9,600.00	\$	-	\$	7,198.83				
E30	Supply Expense	\$	21,950.00	\$	14,750.00	\$	-	\$	10,256.64				
E40	Operations Expense	\$	15,945.00	\$	15,945.00	\$	-	\$	1,602.09				
E55	Professional Services	\$	35,000.00	\$	20,500.00	\$	-	\$	25,783.96				
E60	Miscellaneous Expense	\$	4,000.00	\$	3,805.00	\$	-	\$	2,574.55				
E62	Intergovernmental Tsfr	\$	-	\$	-	\$	•	\$	-				
E68	Donation Expense	\$	~	\$		\$	-	\$	_				
E70	Grant Expense	\$	-	\$	_	\$	-	\$	-				
E72	Bond Expense	\$	-	\$	-	\$	-	\$	-				
E80	Fixed Assets	\$	-	\$	7,500.00	\$	-	\$	48,056.00				
E85	Interest Expense	\$	-	\$	-	\$	-	\$	-				
	Totals	\$	728,643.14	\$	563,150.15	\$	-	\$	515,569.45				



#### Court





Judge Stephanie Cassady

at City Hall 208 SW 3rd Street

Mission: To serve the people by efficient and accessible administration of justice for all, to treat everyone with integrity, fairness and respect.

Executive Assistant to the Judge, Debora Midget

District Court Clerk, Lindsey Dinwiddle Trial Coordinator,
Jackie Lindsey

Deputy Court Clerks: Deana Pankey Debra Styles Grace Buchanan

Ancillary District Court Clerk, Melanie Smith

In Arkansas, district courts were formerly known as municipal courts before the passage of Amendment 80 to the Arkansas Constitution in 2000. Act 3 and Act 627 of 2009 created 25 pilot district judgeships in the state, two of which are in Saline County. The Saline County District Courts exercise countywide jurisdiction over misdemeanor criminal cases, preliminary felony cases, and in certain types of civil cases in matters of less than \$25,000. There are no jury trials in district court. In a district court trial, the judge makes both findings of fact and rulings of law.

A small claims division of the Saline County District Court is administered by the Bryant Department and presided over by Judge Casady of the Bryant Department. This small claims division provides the citizens of Saline County a forum in which citizens may represent themselves to resolve minor civil matters. No attorneys may take part in litigation in the small claims division.



	Courts												
			Revei	านย	s								
Cat.	Description	20	22 Proposed	2	021 Budget	202	1 Estimated	20	020 Actuals				
R10	Taxes - Sale	\$	-	\$	-	\$	-	\$	_				
R15	Taxes - Property	\$	-	\$	-	\$	-	\$	-				
R20	Licenses Permits & Fees	\$	-	\$	-	\$	-	\$	-				
R30	Membership Fees	\$	-	\$		\$		\$	-				
R33	Rental Fees	\$	_	\$	-	\$	-	\$	-				
R36	Park Program Fees	\$	_	\$	-	\$	-	\$	-				
R40	Fines & Forfeitures	\$	532,900.00	\$	532,900.00	\$	-	\$ :	599,788.04				
R50	Sale of Services	\$	-	\$	_	\$	-	\$					
R60	Miscellaneous Revenue	\$	50,520.00	\$	50,520.00	\$	-	\$	51,033.72				
R62	Intergovernmental Tsfrs	\$	-	\$	-	\$	-	\$	-				
R64	Reimbursement	\$	160,000.00	\$	160,000.00	\$	-	\$ :	141,523.61				
R66	Sale of Equipment	\$	-	\$	-	\$	-	\$	-				
R70	Grant Revenue	\$	-	\$	_	\$		\$					
R74	Sponsorships	\$	-	\$	-	\$	-	\$	-				
R85	Interest Revenue	\$	-	\$		\$	-	\$	-				
	Totals	\$	743,420.00	\$	743,420.00	\$	-	\$	792,345.37				

	Expenses												
Cat.	Description	20	22 Proposed	2	021 Budget	20:	21 Estimated	20	20 Actuals				
E01	Personnel Expense	\$	462,240.15	\$	468,063.46	\$	-	\$ 3	382,788.58				
E10	Building & Grounds Exp	\$	23,646.00	\$	23,646.00	\$	-	\$	14,718.53				
E20	Vehicle Expense	\$	-	\$	_	\$		\$	-				
E30	Supply Expense	\$	11,000.00	\$	11,000.00	\$		\$	7,507.58				
E40	Operations Expense	\$	3,000.00	\$	3,000.00	\$	-	\$	1,230.39				
E55	Professional Services	\$	5,500.00	\$	5,500.00	\$	_	\$	734.96				
E60	Miscellaneous Expense	\$	4,440.00	\$	6,252.00	\$	_	\$	3,320.52				
E62	Intergovernmental Tsfr	\$	-	\$	-	\$	-	\$	-				
E68	Donation Expense	\$	-	\$	-	\$	-	\$	-				
E70	Grant Expense	\$	-	\$	+	\$	-	\$	-				
E72	Bond Expense	\$	-	\$	-	\$	-	\$	-				
E80	Fixed Assets	\$	-	\$	-	\$	-	\$	-				
E85	Interest Expense	\$	-	\$	-	\$	-	\$	-				
	Totals	\$	509,826.15	\$	517,461.46	\$	-	\$ 4	410,300.56				

5~

## Parks and Recreation









Bryant Parks & Recreaction Department exists to provide exceptional opportunities to enjoy the beauty of nature, the wonder of relationships, and experiences that remind us what it means to be human.



# Parks and Recreation Department



Parks Director Chris Treat since 2016 (shown right)

Assistant Director - Keith Cox



Center Superintendent, Ebonee Scott Grounds Superintendent, Matt Martin Aquatics Coordinator, Kristin Robinson Community Outreach Coordinator, Cassie Henry - Saorrono

Assistant Center Super OPEN Foreman: Mike Beckwith Dale Sanford Assistant Aquatics Coordinator, Compassion Moomey

Parks Staff: Tracy Butler Sylvia Boyd Parks Labor Kevin Smith John Stuckey Tyler Mimms Colton Heath Brady Morris VACANT

Lifeguards at Mills and Bishop XX Seasonal Part Time Positions Note: \$238,000 is budgeted for Part Time Payroll in this approved budget, at between \$11-\$12 it approximates 10 FTE Positions

Bishop Center Part Time Staff

Parks Labor Part Time, Typically 2

The Parks Committee meets once a month on the first Monday of the month at 6:00pm at City Hall.

#### 2021 Accomplishments:

- 1. Installed new signs at Ashley, Alcoa, and Mills Parks.
- 2. Completed Phase I of the Aquatic Center Upgrades.
- 3. Offered free community minded programming.
- Renovated Springhill Park.
- 5. Rejuvenated the Parks Committee.

- 1. Update the Parks Master Plan.
- 2. Complete renovations to Mills Park using grants and city savings for funding.
- 3. Complete Phase II of the Aquatics Center Upgrades, on the CIP Request list at the back of this document.
- 4. Acquire grant funding for a Skate Park, design included in Parks Master Plan.
- 5. Continue to grow programming to reach underserved residents.



## Parks

	Revenues												
Cat.	Description	20	22 Proposed	2	2021 Budget	202	Estimated	2	2020 Actuals				
R10	Taxes - Sale	\$	-	\$	-	\$	-	\$	-				
R15	Taxes - Property	\$	•	\$	-	\$	-	\$	-				
R20	Licenses Permits & Fees	\$	-	\$	•	\$	-	\$	-				
R30	Membership Fees	\$	370,000.00	\$	370,000.00	\$	-	\$	150,162.84				
R33	Rental Fees	\$	186,995.00	\$	186,995.00	\$	-	\$	70,122.00				
R36	Park Program Fees	\$	162,000.00	\$	167,000.00	\$	_	\$	58,626.15				
R40	Fines & Forfeitures	\$	_	\$	-	\$	-	\$	-				
R50	Sale of Services	\$	203,000.00	\$	203,000.00	\$	-	\$	97,981.11				
R60	Miscellaneous Revenue	\$	5,000.00	\$	222,194.93	\$	-	\$	226,879.67				
R62	Intergovernmental Tsfrs	\$ 3	1,336,126.00	\$	1,150,000.00	\$	_	\$	1,080,000.00				
R64	Reimbursement	\$	-	\$		\$	-	\$	-				
R66	Sale of Equipment	\$	-	\$	-	\$	-	\$	-				
R70	Grant Revenue	\$	-	\$	-	\$	-	\$	-				
R74	Sponsorships	\$	127,500.00	\$	127,500.00	\$	-	\$	93,745.00				
R85	Interest Revenue	\$	-	\$	-	\$	_	\$	-				
	Totals	\$ 2	2,390,621.00	\$	2,426,689.93	\$		\$	1,777,516.77				

	Expenses													
Cat.	Description	20	22 Proposed	1	2021 Budget	202	1 Estimated	2	020 Actuals					
E01	Personnel Expense	\$ :	1,604,939.96	\$	1,576,065.62	\$	-	\$	1,292,934.60					
E10	Building & Grounds Exp	\$	702,514.00	\$	664,467.00	\$	-	\$	658,669.72					
E20	Vehicle Expense	\$	65,000.00	\$	42,300.00	\$	-	\$	36,999.87					
E30	Supply Expense	\$	98,100.00	\$	98,100.00	\$	-	\$	48,458.52					
E40	Operations Expense	\$	30,623.40	\$	30,623.40	\$	-	\$	18,206.03					
E55	Professional Services	\$	230,720.00	\$	180,082.59	\$	-	\$	126,210.88					
E60	Miscellaneous Expense	\$	22,005.00	\$	24,795.00	\$	-	\$	27,488.43					
E62	Intergovernmental Tsfr	\$	-	\$	-	\$	-	\$	-					
E68	Donation Expense	\$	-	\$	-	\$	-	\$	-					
E70	Grant Expense	\$	-	\$	-	\$	-	\$	-					
E72	Bond Expense	\$	65,993.08	\$	64,450.98	\$	-	\$	63,142.29					
E80	Fixed Assets	\$	-	\$	300,946.93	\$	-	\$	265,723.99					
E85	Interest Expense	\$	1,038.88	\$	3,997.80	\$	-	\$	3,889.71					
	Totals	\$ :	2,820,934.32	\$	2,985,829.32	\$		\$	2,541,724.04					





# Fire Department

Fire Chief, J.P. Jordan Fire Station 1 at 312 Roya Lane Fire Station 2 at 1601 S. Reynolds Fire Station 3 at 2620 Northlake

Assistant Chief, **Brandon Futch** 

Executive Assistant, Cindy Bell

Battalion Chief - A

Captain A

Lieutenant A (3)

Battalion Chief - B

Captain B

Lieutenant B (3)

Battalion - C

Captain C

Lieutenant C (3)

Firefighters A (10)

Firefighters B (10)

Firefighters C (10)

## Mission:

- \*Reduce and prevent the loss of life and property damage through adequate, efficient, and timly response
- \*Continue to strive for excellence by providing the highest quality of customer service through continued training and education
- \*Provide timely and effective life and fire safety education throughout our community and schools
- \*Adapt to the ever changing needs of our community
- \*Adequately plan and have a vision for progressive growth of our Fire Department within the community

#### 2020 Accomplishments:

- 1. Maintained ISO Rating
- 2. Continued to serve our stakeholders without any decline in service levels despite another resurgence in COVID-19 and challenging staffing conditions.
- 3. Completed a major portion of training and education for our Fire Marshal Position.
- 4. Continued utilization of our fire training facility including training with outside stakeholders.
- 5. Made steps on a city level to the committment of retaining valued employees by implementing certification pay.

#### 2022 Goals:

- 1. Continue to develop specifications and begin ordering process for another new fire apparatus as scheduled on a five year interval.
- 2. Work with incoming EMS/Ambulance Service provider to ensure successful transition into area.
- 3. Add to department IT and Training infrastruture.
- 4. Maintain ISO rating
- 5. Continue to offer quality professional development and training opportunities to our personnel



Chief Jordan joined the

City in 2012

Fire Marshal-

**Battalion Chief** 

**Training Officer** 



	Fire													
			Re	ven	ue									
Cat.	Description	202	22 Proposed	(2	2021 Budget	2021	I Estimated	2	2020 Actuals					
R10	Taxes - Sale	\$	-	\$	-	\$	-	\$	-					
R15	Taxes - Property	\$	55,700.00	\$	55,700.00	\$	-	\$	102,900.60					
R20	Licenses Permits & Fees	\$	-	\$	-	\$	-	\$	-					
R30	Membership Fees	\$	_	\$	-	\$	-	\$	-					
R33	Rental Fees	\$	-	\$	-	\$	-	\$	_					
R36	Park Program Fees	\$	-	\$	-	\$	-	\$	-					
R40	Fines & Forfeitures	\$	-	\$	-	\$	-	\$	-					
R50	Sale of Services	\$	_	\$	-	\$	-	\$	-					
R60	Miscellaneous Revenue	\$	250.00	\$	250.00	\$		\$	684.69					
R62	Intergovernmental Tsfrs	\$ 3	,711,460.00	\$	3,187,504.00	\$	-	\$	3,000,000.00					
R64	Reimbursement	\$	-	\$	-	\$	-	\$	-					
R66	Sale of Equipment	\$	-	\$	-	\$	-	\$	9,100.00					
R68	Donation Revenue	\$	-	\$	-	\$	-	\$	-					
R70	Grant Revenue	\$	-	\$	-	\$	-	\$	-					
R74	Sponsorships	\$	-	\$	-	\$	-	\$	-					
R85	Interest Revenue	\$	-	\$	-	\$	-	\$	-					
	Totals	\$ 3	,767,410.00	\$	3,243,454.00	\$	-	\$	3,112,685.29					

	Expenses												
Cat.	Description	2022 Proposed	2021 Budget	2021 Estimated	2020 Actuals								
E01	Personnel Expense	\$4,106,248.37	\$3,917,969.72	\$0.00	\$3,854,835.69								
E10	Building & Grounds Exp	\$174,783.96	\$151,727.96	\$0.00	\$144,159.14								
E20	Vehicle Expense	\$123,200.00	\$126,494.15	\$0.00	\$108,133.15								
E30	Supply Expense	\$165,940.00	\$103,700.00	\$0.00	\$73,421.61								
E40	Operations Expense	\$14,000.00	\$13,550.00	\$0.00	\$892.37								
E55	Professional Services	\$2,100.00	\$1,500.00	\$0.00	\$1,769.10								
E60	Miscellaneous Expense	\$13,525.00	\$17,035.00	\$0.00	\$10,316.37								
E62	Intergovernmental Tsfr	\$ -	\$ -	\$ -	\$ -								
E68	Donation Expense	\$ -	\$ -	\$ -	\$ -								
E70	Grant Expense	\$ -	\$ -	\$ -	\$ -								
E72	Bond Expense	\$169,696.51	\$165,745.38	\$0.00	\$162,365.85								
E80	Fixed Assets	\$0.00	\$0.00	\$0.00	\$0.00								
E85	Interest Expense	\$2,671.40	\$10,280.04	\$0.00	\$10,002.03								
	Totals	\$ 4,772,165.24	\$ 4,508,002.25	\$ -	\$ 4,365,895.31								



#### **Police**

# Police Department - station at 312 Roya Lane



Police Chief Carl Minden

Serving Since 2019



Asst. Chief JW Plouch Serving Since 1998 CAPT = Captain

LT = Lieutenant

SGT = Sergeant

PTL = Patrol

OFC = Officer

SRO = School Resource Officer

RES = Reserve Officer

SAT = Strategic Accident Traffic Unit

CID = Criminial Investigation Division

PIO = Public Information Officer

PSU = Professional Standards Unit (added during 2020)

\*shaded in Admin/Warrants/Training and PIO. This year in 2022 Corporals will no longer be a rank.

Laura Beck, Adminis	strative Assistant		Jan McDerm	ott, Records Secretary
Admn. CAPT J. Payte	Support CAPT S. Fullington	PTL CAPT P. Tarvin	PSU SGT	PIO/Com. Relations SGT
Training - SGT	SRO LT	PTL LT X 4	SAT OFC X 1	CID LT
Dispatch Supervisor	SRO SGT	PTL SGT X 4 (one K9)	Warrants X 1	CID SGT
Dispatch X 10	SRO X 6 (one K9)	PTL OFC X 20 (3 K9)		CID X 3
Part - Time Dispatch X 3		RES OFC X 15 (unpaid)		

Mission Statement: The mission of the Bryant Police Department is to work in harmony with all citizens of the community to create a safe and secure environment and to improve the quality of life for our residents with an emphasis on equality, fairness, integrity and professionalism.

#### 2021 Accomplishments:

- 1. 40 hours of annual training per officer.
- 2. Fleet rollover (35 total vehicles).
- 3. Implemented new Internal Affairs Software.
- 4. Implemented Responder First Call 24/7 mental health hot line.
- 5. Halfway toward completion of ALEAP accreditation.

- 1. Construct New Training Facility. Proposed by Chief to be funded from Police Designated Funds but pending Council approval. Not in this budget document.
- 2. Rank Structure Change.
- 3. Complete ALEAP Accreditation.
- 4. Obtain additional staffing for Patrol and 911, included/funded in this Budget Book Document.



	Police											
	Revenues											
Cat.	Description	20	22 Proposed	:	2021 Budget	202	1 Estimated	2	2020 Actuals			
R10	Taxes - Sale	\$	-	\$	-	\$	-	\$	-			
R15	Taxes - Property	\$	-	\$	-	\$	_	\$	-			
R20	Licenses Permits & Fees	\$		\$		\$	-	\$	-			
R30	Membership Fees	\$	-	\$	-	\$	-	\$	-			
R33	Rental Fees	\$	-	\$	-	\$	-	\$	-			
R36	Park Program Fees	\$	-	\$	-	\$	-	\$	-			
R40	Fines & Forfeitures	\$	780.00	\$	780.00	\$	-	\$	805.68			
R50	Sale of Services	\$	-	\$	-	\$	-	\$	-			
R60	Miscellaneous Revenue	\$	250,000.00	\$	268,840.26	\$	**	\$	359,443.59			
R62	Intergovernmental Tsfrs	\$	1,484,584.00	\$	1,312,504.00	\$	-	\$	1,200,000.00			
R64	Reimbursement	\$	293,000.00	\$	293,000.00	\$	-	\$	282,750.00			
R66	Sale of Equipment	\$	25,000.00	\$	25,000.00	\$	-	\$	2,782.56			
R70	Grant Revenue	\$	33,700.00	\$	33,700.00	\$	-	\$	26,484.39			
R74	Sponsorships	\$	-	\$	-	\$	-	\$	-			
R85	Interest Revenue	\$	-	\$	-	\$	-	\$	-			
	Totals	\$	2,087,064.00	\$	1,933,824.26	\$	-	\$	1,872,266.22			

	Expenses										
Cat.	Description	2022 Proposed			2021 Budget		1 Estimated	2020 Actuals			
E01	Personnel Expense	\$	4,738,978.51	\$ 4,207,284.54		\$	-	\$ 4	4,364,928.98		
E10	Building & Grounds Exp	\$	126,713.92	\$	124,780.92	\$	-	\$	113,511.00		
E20	Vehicle Expense	\$	250,250.00	\$	235,500.00	\$	-	\$	258,711.22		
E30	Supply Expense	\$	61,600.00	\$	66,889.26	\$		\$	54,388.21		
E40	Operations Expense	\$	16,600.00	\$	16,600.00	\$	-	\$	14,495.06		
E55	Professional Services	\$	12,450.00	\$	12,450.00	\$	-	\$	6,419.68		
E60	Miscellaneous Expense	\$	155,465.00	\$	135,120.00	\$	-	\$	240,932.79		
E62	Intergovernmental Tsfr	\$	-	\$	-	\$	-	\$	-		
E68	Donation Expense	\$	-	\$	<b>-</b>	\$	-	\$	-		
E70	Grant Expense	\$	4,500.00	\$	5,500.00	\$	-	\$	-		
E72	Bond Expense	\$	808,119.23	\$	676,026.70	\$	-	\$	331,268.97		
E80	Fixed Assets	\$	-	\$	_	\$	-	\$			
E85	Interest Expense	\$	92,697.62	\$	41,000.00	\$	-	\$	9,034.03		
	Totals	\$	6,267,374.28	\$	5,521,151.42	\$	-	\$	5,393,689.94		





## **Public Works Administration**

# **Public Works Department**

- Office at 7064 Cynamide Road

Public Works oversees the Street, Stormwater, Water and Wastewater functions of the City.

Administrative Assistant Christina Call Public Works Director Tim Fournier Director beginning 4/27/21



Customer Service Supervisor Angela Shepard

Pumps & Controls Manager Bryce Rimmer

Inventory Control Specialist Nancy Addante

**PUBLIC WORKS** 

Senior Office Assistant Brenda Lee Utility Worker II Eric Ahart

Utility Worker II Mindy Cox Mechanic, Dylan Hogue (note this position and the asst. is paid out of Admin but reports to the Street Superintendent)

FIRST RESPONDER

Customer Service Rep Legina Holt

Pumps & Controls Operator Josh Byrd Mechanic Assistant New OPEN

Customer Service Rep Part Time - NEW, OPEN Note: Bryce Rimmer manages the Pumps and Controls and Water Departments but Pumps and Controls does work for both Water and Wastewater and is paid from both sets of funds.

Mission Statement: Provide quality of life to residents by building and maintaining Public Works infrastructure to protect the health and welfare of the city residents, businesses, and visitors along with the environment. We will also provide superior customer service in a timely and efficient manner. The department works to provide these services, as well as to support economic growth and development, with the teamwork and trust of highly qualified and skilled personnel.



Page A of 73

#### **Public Works Administration**

	Certification	s/Licenses			
Employee	Water Distribution		Wastewater Operator	CDL	CSI & CISEC
Ken Gorden		Class II			, , , , , , , , , , , , , , , , , , , ,
David Stephens	Grade 2		Class I	Α	
Robert Green				В	
Tim Price			Class II	В	
Frankie Glover				Α	
Bryce Rimmer			Class I		
Josh Byrd	Grade 2		Class I		
Jeremy Cogburn	Grade 4		Class I		
Gregg Asher	Grade 4		Class IV		
Austin Anders			Class III		
Justin Causey			Class II		
Dale Watkins			Class I	Α	
Gary Smith			Class I	Α	
Tim Fournier				Α	CISEC
Jamie Sledd				В	
David Baker				Α	
Nicholas Mitchell				Α	
Charlie Drake				В	
Chad Moseley				В	
Ryan Ayres				В	
Donald Tarvin				Α	
Justin Davis			Class II	В	
Christina Call				В	
Josh Evans			Class I	Α	CISEC
Ben Wilson					CSI & CISEC
Angela Alexander					CSI & CISEC
Jay Stake					CSI & CISEC
Troy Ellis					CSI & CISEC

<sup>\*</sup>CSI stands for Certified Stormwater Inspector and CISEC for Certified Inspector for Sediment & Erosion Control

#### 2021 Public Works Accomplishments:

- 1. Participation in the implementation of a city wide Degree Pay Program.
- 2. Conversion of the old Water Dept building into a localized sign shop and Public Works Conference Room.
- 3. Conversion of the Street Department loft into 6 additional offices for managers and supervisors.

#### Public Works 2022 Goals:

- 1. Implementation of a Certification Pay Program.
- 2. Improvements to large sewer mains to continue responsible development.
- 3. Regional Detention.
- 4. Overlay 6 miles of road.

#### Street and Stormwater

# Street and Stormwater Departments

Street and Stormwater Superintendent Troy Ellis



Stormwater Manager Ben Wilson Field Supervisor Charles Drake Field Supervisor David Baker

Stormwater Inspector Jay Stake Equipment Operator III

Jamie Sledd

**Equipment Operator II Chad Moseley** 

Stormwater Enforcement Angela Alexander Equipment Operator II

Equipment Operator II Donald Tarvin

Signal Tech. Ryan Ayres

**Equipment Operator II OPEN** 

Equipment Operator I Cody Bryant

Locate Tech. James Harris

**Equipment Operator I OPEN** 

Equipment Operator I Calvin Ray

Equipment Operator I NEW OPEN

#### 2021 Stormwater Accomplishments:

- 1. Completed Hanover, Millspartk/Eastwood, Dogwood Phase 2A, and Hilltop/Springhill Rd. Projects.
- 2. Completed the Design for the Northlake Crossing, Augusta Cove Phase 2, and 916 Shobe Rd Projects.
- 3. RFQ for 10 year Capital Drainage Improvement Plan and Feasibility Study completed and awarded.
- 4. Expansion of Stormwater Department to include Superintendent.

#### 2022 Stomwater Goals:

- 1. Inplementation of 10 year Capital Drainage Improvement Plans
- 2. Completion of Drainage Feasibility Study
- 3. Completion of Northlake, Dogwood Phase 2B and Augusta Cove Phase 2 Drainage Projects
- 4. Implementation of Dye Testing, and apply for BRIC(Building Resilient Infrastructure and communities)/Hazard Miligation funding through grants.
- 5. Attend EPA Region 6 Stomwater Conference and obtain Employee Certification of Herbicide Applicators in Waterways.
- 6. Create a Stormwater Capital Improvement Plan.

#### 2021 Street Accomplishments:

- 1. Completed Neal St., B Street, Mt. Carmel, and Henson/Ozark Overlays and Drainage Projects.
- 2. Completed Spanway, Millspark, Boone Rd, West Farmers Market, and Midland ....
- 3. Completed Andrew Drive Concrete Overlay and Debswood Culvert Crossing.
- 4. Completed a full signal ligh upgrade at Reynolds Rd. and Sullivan Dr for ADA Compliance.
- 5. Copleted Hilltop Parkway Intersection Improvement Project.
- 6. Implemented the five year upgrade plan for signal light and pedestrian crossings.
- 7. Acquired training and certification for the city's 1st Signal Techician Position.

#### 2022 Street Goals:

- 1. Complete the Justus Loop and North Prickett Rd. Overlay Project.
- 2. Perform a Street Pavement and Culvert Analysis.
- 3. Complete the Eastside of Johnswood Dr. Overlay Project.
- 4. Complete the Bryant Parkway and Hunter Lee sidewalk, curb, and gutter Project.
- 5. Have an employee become certified in Herbicide Application in ROWs.
- 6. Add a certified diesel and gas mechanic position.
- 7. Update to MUTCD (Manual of Uniform Traffic Control Devices) current standards for stop signs and other street signs.

	Street											
	Revenues											
Cat.	Description	202	2 Proposed	2	2021 Budget	202	1 Estimated	2	020 Actuals			
R10	Taxes - Sale	\$	456,000.00	\$	396,058.19	\$	-	\$	408,760.48			
R15	Taxes - Property	\$ 1	,368,000.00	\$	1,240,000.00	\$	-	\$ :	1,366,184.99			
R20	Licenses Permits & Fees	\$	-	\$	-	\$	-	\$	-			
R30	Membership Fees	\$	-	\$	-	\$	-	\$	1			
R33	Rental Fees	\$	-	\$	-	\$	-	\$	-			
R36	Park Program Fees	\$	-	\$	-	\$	-	\$	-			
R40	Fines & Forfeitures	\$	-	\$	-	\$	-	\$	_			
R50	Sale of Services	\$	-	\$	_	\$	-	\$	0			
R60	Miscellaneous Revenue	\$	1,000.00	\$	306,000.00	\$	-	\$	6,083.10			
R62	Intergovernmental Tsfrs	\$ 1	,781,501.00	\$	1,500,000.00	\$	-	\$ .	1,440,000.00			
R64	Reimbursement	\$	725,000.00	\$	725,000.00	\$	-	\$	76,831.60			
R66	Sale of Equipment	\$	-	\$	-	\$	-	\$	•			
R70	Grant Revenue	\$	-	\$	-	\$	-	\$	-			
R74	Sponsorships	\$	-	\$	-	\$	-	\$				
R85	Interest Revenue	\$	775.00	\$	775.00	\$	-	\$	1,028.26			
	Totals	\$ 4	,332,276.00	\$	4,167,833.19	\$	-	\$	3,298,888.43			

	Expenses											
Cat.	Description	2022 Proposed	2021 Budget	2021 Estimated	2020 Actuals							
E01	Personnel Expense	\$ 1,143,783.81	\$ 967,878.89	\$ -	\$ 831,689.17							
E10	Building & Grounds Exp	\$ 104,704.96	\$ 123,200.00	\$ -	\$ 67,451.69							
E20	Vehicle Expense	\$ 238,500.00	\$ 259,930.00	\$ -	\$ 108,343.00							
E30	Supply Expense	\$ 388,952.16	\$ 256,700.00	\$ -	\$ 248,767.01							
E40	Operations Expense	\$ 516,612.00	\$ 343,728.00	\$ -	\$ 133,814.09							
E55	Professional Services	\$ 330,500.04	\$ 301,717.10	\$ -	\$ 191,490.85							
E60	Miscellaneous Expense	\$ 22,285.00	\$ 21,460.00	\$ -	\$ 11,316.39							
E62	Intergovernmental Tsfr	\$ -	\$ -	\$ -	\$ -							
E68	Donation Expense	\$ -	\$ -	\$ -	\$ -							
E70	Grant Expense	\$ -	\$ -	\$ -	\$ -							
E72	Bond Expense	\$ -	\$ -	\$ -	\$ -							
E80	Fixed Assets	\$ 1,823,000.00	\$ 2,336,224.37	\$ -	\$ 2,605,257.28							
E85	Interest Expense	\$ -	\$ -	\$ -	\$ -							
E90	Construction Projects	\$ 600,000.00	\$ 600,764.54	\$ -	\$ 146,593.42							
	Totals	\$5,168,337.97	\$5,211,602.90	\$0.00	\$4,344,722.90							



	Stormwater									
	Revenues									
Cat.	Description	2022	Proposed	202	21 Budget	2021	Estimated	202	20 Actuals	
R10	Taxes - Sale	\$	-	\$	-	\$	-	\$	-	
R15	Taxes - Property	\$	-	\$	-	\$		\$	_	
R20	Licenses Permits & Fees	\$	-	\$	_	\$	-	\$	_	
R30	Membership Fees	\$	-	\$	-	\$	-	\$	-	
R33	Rental Fees	\$	-	\$	-	\$	-	\$	-	
R36	Park Program Fees	\$	-	\$	-	\$	-	\$	-	
R40	Fines & Forfeitures	\$	-	\$	_	\$	-	\$	-	
R50	Sale of Services	\$	-	\$	-	\$	-	\$	_	
R60	Miscellaneous Revenue	\$	-	\$	-	\$	-	\$	-	
R62	Intergovernmental Tsfrs	\$	-	\$	-	\$	-	\$	-	
R64	Reimbursement	\$	=	\$	=	\$	-	\$	-	
R66	Sale of Equipment	\$	-	\$	-	\$	-	\$	-	
R70	Grant Revenue	\$	-	\$	-	\$	-	\$	-	
R74	Sponsorships	\$	-	\$	-	\$	-	\$	-	
R85	Interest Revenue	\$	-	\$	-	\$	-	\$	-	
·	Totals	\$	-	\$	-	\$	-	\$	_	

	Expenses										
Cat.	Description	20	22 Proposed	2021 Budget		2021 Estimated		2020 Actuals			
E01	Personnel Expense	\$	260,366.74	\$	259,039.73	\$		\$	204,026.71		
E10	Building & Grounds Exp	\$	3,024.00	\$	3,320.00	\$	-	\$	2,442.90		
E20	Vehicle Expense	\$	21,200.00	\$	15,000.00	\$	-	\$	6,755.19		
E30	Supply Expense	\$	23,540.00	\$	31,590.00	\$	-	\$	11,820.31		
E40	Operations Expense	\$	6,200.00	\$	5,250.00	\$	-	\$	4,383.31		
E55	Professional Services	\$	101,250.00	\$	75,250.00	\$	-	\$	-		
E60	Miscellaneous Expense	\$	-	\$	-	\$	-	\$	-		
E62	Intergovernmental Tsfr	\$	-	\$	-	\$	-	\$	-		
E68	Donation Expense	\$	-	\$	-	\$	-	\$	-		
E70	Grant Expense	\$	-	\$	-	\$	-	\$	-		
E72	Bond Expense	\$	-	\$	-	\$	-	\$	-		
E80	Fixed Assets	\$	-	\$	-	\$	-	\$	-		
E85	Interest Expense	\$	-	\$	<del>-</del>	\$	-	\$	-		
E90	Construction Projects	\$	-	\$	-	\$	-	\$	-		
	Totals	\$	415,580.74	\$	389,449.73	\$		\$	229,428.42		



# Historical Review of 515 Stormwater Capital Enterprise Fund

Out of 515 Stormwater Capital Fund

	Budgeted/E stimated	Vendors/Engineers	Encumbered as of 9/24/21 in 515 Fund	Spent in 2017	Spent in 2018	Spent in 2019	Spent in 2020	Spent in 2021 thru 10/1	Total since 2017
5808 Vehicles and Equipment				68,101	29,000				97,101
August Cove	75,000			164,991	23,000				164,991
Bame to White Blossom	75,000			104,331		11,250	750		12,000
Boone estimated at \$600,000						PERSONAL PROPERTY.	ALYE BURNER		0
Bridgeport						45,455			45,455
Cambridge				6,500					6,500
Carrywood/Raintree Acres Proj 2.6.8		Garver, Garnat, Scurlock	307,341			3,638	39,088	2,709	45,435
Debswood		JcCon	4,900			ANTIC THE	MEN MEN MAN		0
Dogwood	125,000					73,849	4,290		78,139
Hanover/Other/Span Rd.		Gene Summers	71,968					10.308	10,308
Henson/Ozark		Redstone, McC, Jcon, Sci	ırlock			10,578	64,459	5,655	80,693
Hidden Creek		McC					8,156		8,156
Hilltop/Springhill Intersection		Redstone, Garnat, Pinac	271,095				5,300	2,500	7,800
Hwy 5 Sign									0
Jon Drive		Conso Pipe			12,370				12,370
Lexington					18,030	5,971			24,001
Mills Park Rd		McC	24,700				21,721	71,258	92,979
Monticello					1,415	147,759			149,174
Northlake	484,000						3,900	19,900	23,800
Oak Glenn									0
Richland park				210,500	5,202				215,702
Robinwood		McC					134,326		134,326
Springhill		McC, Consol Pipe							0
Stillman Loop		McC				9,557	7,000		16,557
StoneyBrook					8,360	2,776			11,136
SW 3rd Sidewalk		JCI							0
Target Parking Lot						17,289			17,289
Westpoint/Hensley						6,300	26,783		33,083
Woodland Park							8,313		8,313
Timbercreek							66,533		66,533
Totals	684,000		680,003	450,092	74,377	334,422	390,620	112,330	1,361,841
	(A)								
			2016	2017	2018	2019	2020	2021 Thru 8/31	Total
500-0140-4567 SW In Lieu			1,500.00	46,565.00	6,500.00	91,586.87	2,800.00	15,905.00	164,856.87
500-0140-4568 SW Residential			138,822.00	243,074.63	248,889.00	246,249.00	244,158.65	182,880.00	1,304,073.28
500-0140-4569 SW Business			17,130.00	32,500.00	32,412.00	42,018.00	44,365.80	33,522.00	201,947.80
515-0140-4850 SW Int		_	14.40	91.29	60.44	140.72	297.22	48.26	652.33
@		_	157,466.40	322,230.92	287,861.44	379,994.59	291,621.67	232,355.26	1,671,530.28
500-0140-5622 SW Transfer		_	132,865.00	344,276.63	264,515.00	379,307.87	291,246.45	229,253.00	1,641,463.95
@			24,601.40	(22,045.71)	23,346.44	686.72	375.22	3,102.26	30,066.33
515-0140-1000 just deposits			135,341.32	344,367.92	264,575.44	879,448.59	294,387.27	782,737.13	
@		_	(2,476.32)	(91.29)	(60.44)	(500,140.72)	(3,140.82)	(553,484.13)	(1,059,393.72)
						*\$500K	Transfer from GF		
515-0140-5816 Infrastructure			0.00	381,991.78	45,376.56	334,422.10	390,620.32	112,329.69	1,264,740.45
515-0140-5808 Vehicles/Equip			0.00	68,100.62	29,000.00			,-30100	97,100.62
Total Capital Spend		-	0.00	450,092.40	74,376.56	334,422.10	390,620.32	112,329.69	1,361,841.07
		=							
			157,466.40	29,604.92	243,089.80	788,662.29	689,663.64	809,689.21	1,119,378.42
Cash 1000			135,341.32	29,616.84	221,639.52	782,246.76	667,259.16	782,737.13	watercontention and distri
@			22,125.08	(11.92)	21,450.28	6,415.53	22,404.48	26,952.08	

(A) Note that double these amounts are also budgeted in the Proposed 2022 budget under the Street Fund 080-0800-5828 with an additional \$232K for Northlake and note further that the city is exploring obtaining a grant to help fund this Northlake Project. Also historically double these amounts shown were spent on these projects because another half was spent out of the Street Fund.



## **Enterprise Funds**

The City has a major Enterprise Fund called the Utility Revenue Fund shown as number 0500. This fund started out housing the collections of the water payments on the utility bills; however, now both stormwater and wastewater funds are collected through this fund as well. Any Enterprise Fund revenues are collected through this fund and then distributed out to their separate funds via transfers.

Additionally, Fund 0510 Utility Operating shows both the water expenses and the wastewater expenses in respectively departments 0900 and 0950. The water expenses are derived from the treatment and distribution of water to approximately 9000 customers. The Water department received its water from the Central Arkansas Water Authority in Little Rock, Arkansas. The expense to pay for the water is listed under the supplies category.

In 2016 the City added a new enterprise fund, one for Stormwater capital costs. The city collects on the Utility bills \$3.00 from all residential customers and \$6.00 from all commercial customers to help fund capital projects associated with stormwater issues. This is fund 515.

The Water and Wastewater Divisions had Twenty Year Master Plans completed by the Engineering Firm of Crist in 2008. The Public Works and Finance Directors have been reviewing these documents for possible inclusion into this document as Appendices. We would like to have all the future plan documents in one place for easy reference. However, first we want to review these documents to see how our current 2021 outlook lines up with the estimates and projections and completion schedules within these documents.



Page 60% of 73

# Wastewater Department

- The Wastewater Plant is located at 7064 Cynamide Drive

The Water and Wastewater Committee (WSAC) meets on the last Tuesday of each month at 5:30 pm.

Water Superintendent Josh Evans

Field Supervisor Frankie Glover Chief Plant Manager Gregg Asher

Chief Plant Operator OPEN

DE RYANTA

Maitenance Utility Worker II Tim Price Maintenance Utility Worker II Justin Davis Maintenance Utility Worker II OPEN Wastewater Equipment Operator Justin Causey Wastewater Treatment Operator NEW OPEN

Maintenance Utility Worker II Jose Tobias Repair Utility Worker I Matt Hawkins Maintenance Utility Worker I Robert Green Wastewater Equipment Operator Dale Watkins

Wastewater Lab Tech. NEW OPEN

Maintenance Utility Worker I David Stephens Equipment Operator NEW OPEN

P&C Manager OPEN Wastewater Equipment Operator Gary Smith Wastewater
Equipment
Operator
Jeffrey Sledd

Maintenance Utility Worker I OPEN Maintenance Utility Worker I NEW OPEN

#### 2021 Wastewater Accomplishments:

- 1. Completed over 1800 Work Orders with 74 being after hour callouts.
- 2. Processed 9.5 mil gallons of waste sludge (producing 1659 tons of dewatered cake disposal).
- 3. Discharged over 828 mil gallons of effluent
- 4. Completed 1612 feet of pipebursting on the Justus Loop and Henson Place Projects.
- 5. Completed CAO Project, Dell Creek, replaced 914 feet of 10 inch line with 15 inch line.
- 6. Inspected and cleaned over 120,000 feet of the collection system pipeline.
- 7. Completed a manhole replacement at Whispering Pines.
- 8. Implemented a rootsaw program to regulate problematic areas.

#### 2022 Wastewater Goals:

- 1. Complete the Shobe Road Force Main relocation project.
- 2. Continue to upgrade current infrastructure as needed at Lift Stations.
- 3. Raise 10 manholes above flood lines to assist in mitigation of I&I.
- 4. Obtain Class II Wastewater licenses for all WW employees.
- 5. Continue to achieve progress on CAO CIP for Wastewater Collections System.
- 6. Implement and update new Tyler Software Inventory Control Module to produce real time reports.
- 7. Updated the 20 year Master Plan .

73

### Water

# Water Department

Water Superintendent Bryce
J. Rimmer



Field Supervisor NEW OPEN

Utility Worker I Kayla Wilson

Equipment Operator John Boyette

Utility Worker I Jared Reedy

Equipment Operator Jeremy

Cogburn

Utility Worker I Ken Gorden

**Equipment Operator OPEN** 

### 2021 Water Accomplishments:

- 1. Implemented a valve exercising program.
- 2. Implemented a hydrant maintenance program.
- 3. Updated Iworgs inventory control module to include current product available for use.
- 4. updated Iworgs water valve and water line infrastructure within the Edge Software.
- 5. Installed water mixing cholorination system for south pressure plan.
- 6. connected water lines on NE 1st and NW 3rd to improve water pressure and freshness of water through mainstream ciculation.
- 7. Installed new credit card readers and new computers for the billing department.
- 8. Updated the back flow prevention program (RPZ Reduced Pressure Zone).

#### 2022 Water Goals:

- 1. Upgrade and include a new water connection to the Heart Hospital as part of the city of Bryant's 20 year master plan.
- Create and implement processes for emergency water connection in conjunction with water users LLC.
- 3. Connect water lines located at NE2nd to improve water pressure and freshness.
- 4. Continue to upgrade water lines located in the Indian Springs Mobile Home Park Community.
- 5. Purchase and install a new water billing kiosk for the Lobby.
- 6. Continue to obtain water distribution licenses for all employees.
- 7. Update 20 year Master Plan.

11

-	"		Water 8	. W	astewater				
			Re	eve	nues				
Cat.	Description	2022 Proposed			2021 Budget	2021 Estimated			2020 Actuals
R10	Taxes - Sale	\$	-	\$	-	\$	-	\$	-
R15	Taxes - Property	\$	-	\$	-	\$	-	\$	-
R20	Licenses Permits & Fees	\$	<del>-</del>	\$	-	\$		\$	-
R30	Membership Fees	\$	-	\$	-	\$	-	\$	-
R33	Rental Fees	\$	-	\$	-	\$	_	\$	-
R36	Park Program Fees	\$	-	\$		\$	-	\$	•
R40	Fines & Forfeitures	\$	-	\$	_	\$	-	\$	-
R50	Sale of Services	\$	10,960,035.00	\$	9,443,535.00	\$	-	\$	7,879,416.25
R60	Miscellaneous Revenue	\$	85,200.00	\$	85,200.00	\$	_	\$	111,751.69
R62	Intergovernmental Tsfrs	\$	7,564,000.00	\$	8,464,000.00	\$	_	\$	8,600,000.00
R64	Reimbursement	\$	<del>-</del>	\$	-	\$	-	\$	-
R66	Sale of Equipment	\$	-	\$	_	\$	-	\$	-
R70	Grant Revenue	\$	-	\$	-	\$	-	\$	-
R74	Sponsorships	\$	_	\$	-	\$	-	\$	-
R85	Interest Revenue	\$	-	\$	-	\$	-	\$	
	Totals	\$	18,609,235.00	\$	17,992,735.00	\$	-	\$	16,591,167.94

	Expenses												
Cat.	Description	_2	022 Proposed		2021 Budget	2021 Esti	mated		2020 Actuals				
E01	Personnel Expense	\$	2,908,380.31	\$	2,278,911.30	\$	-	\$	2,199,404.44				
E10	Building & Grounds Exp	\$	761,009.20	\$	690,802.00	\$	-	\$	573,855.20				
E20	Vehicle Expense	\$	286,157.96	\$	183,800.00	\$	-	\$	164,071.78				
E30	Supply Expense	\$	2,582,988.92	\$	2,259,307.00	\$	-	\$	2,155,078.82				
E40	Operations Expense	\$	816,916.00	\$	462,900.00	\$	-	\$	474,368.69				
E55	Professional Services	\$	197,906.08	\$	141,201.00	\$	-	\$	153,258.24				
E60	Miscellaneous Expense	\$	120,490.00	\$	130,990.00	\$	-	\$	81,521.33				
E62	Intergovernmental Tsfr	\$	8,174,000.00	\$	8,160,500.00	\$	-	\$	9,192,600.07				
E68	Donation Expense	\$	-	\$	-	\$	-	\$	-				
E70	Grant Expense	\$	-	\$	-	\$	-	\$	-				
E72	Bond Expense	\$	115,999.92	\$	1,237,516.00	\$	-	\$	113,054.38				
E80	Fixed Assets	\$	8,749,950.00	\$	3,787,871.88	\$	- "	\$	4,008,050.22				
E85	Interest Expense	\$	407,473.00	\$	495,322.00	\$	-	\$	346,790.51				
E90	Construction Projects	\$	-	\$	-	\$	-	\$	-				
	Totals	\$	25,121,271.39	\$	19,829,121.18	\$	-	\$	19,462,053.68				





## Appendix 1 - Major Vendor List

# Major Vendor List

- \* Under Contract, Sole Source, State Bid Contract Pricing, TIPS/TAPS, etc. D = for DRAFT
- Arkansas Department of Finance and Administraion
- Arkansas Municipal League for Various Items and Programs Arkansas Public Employees Retirement System (APERS)
- \* AR on site
- D AT&T for PD Phone move below?

Action Electric

Advanced Security

- \* Atco International
- \*D Bonds Regions, First Security
- D Boston Mutual
- \* Boys & Girls Club
- \* Baptist Health Clinic for Physicals
- D Blue Fin for Utility Payments on Credit Cards
- Canon for Copiers
- \*D Centerpoint for Gas
- \* CDW Sole Source for IT
- \*D Central Arkansas Water Utility Billing Services
- Civic Plus for the City Website
- Civic Rec replaced Activenet in 2018
- D Clearent
- \* Clifford (for Generator Maintenance)
- D Comcast for TV and back up Internet

Complete Computing

Consolidated Pipe

County - Special Elections

- \* Cranford Bid Out no other Respondents for Street Asphalt
- \* Crews
- \* Crist Engineering
- \* Cruse Uniforms (PD)
- \* DeGray Water Agreement

Dell for IT

- Dusty Mop
  - Eagle Electric
- Eliant Solutions Inc. for IT

**Employement Solutions** 

- \* Employee Assistance Plan
  - Enterprise Rent a Car, see below as well
- \*D Entergy
- \*D Fidelity for Internet
- \*D First Electric
- \* Friday, Eldridge & Clark for Bond Counsel

Garnat

- \* Garver Engineering
- \* Granite Mountain Bid Out no Bid Gravel, Ballast, etc.

Gene Summers Construction

Gym Masters

Harcros

D Heartland Clark

Historic Society

Homemark

- \* Humane Society of Saline County
- \* Iworqs Work Orders for Code, PW, Animal and Planning IT on the Go (Courts)
- D Itransact
- D Internal Revenue Service (IRS)
- \* Jack Tyler Engineering for WWTP Sole Source

Jacc

JCI

- \* Jcon BID OUT Concrete
- \* JWCK for Audit Services

Landscape Structures

Linage

- D Local Fire and Police Retirement System (LOPFI)
- \*D Leases First Security, Regions

LR Winwater

Martin Marietta

McClelland Engineering

- \* Middleton Heat & Air HVAC Services
- \* Motorola for PD
- \* MSI for Courts
- \* Mueller for Water.WW

Munical Emergency Services

- \* Open Gov
- \* Pepsi Cola for Parks

Pettus Office Products

- \* Pitney Bowes for Postage machine
- \* Pro Chem certain items on contract, certain sole source
- \*D Regions Credit Cards and Banking Services

Republic Services for Sanitation for Certain Depts

\* SAF Coat for Parks - Regional Sole Source

#### \*D Salem Water

Saline County Public Water Authority

Saline County Regional Solid Waste

Saline Courier

- \* Senior Center
- \* Shred It
- \* SkyBox White River (9/2019 started) for Landline Phone Services
- \* Springbrook/Accela General Ledger Software
- \* State Sales Tax and Surcharge
- \* Stephens
- \* SunBelt

Symmetry for Parks Bulk Natural Gas

Teeco Safety

- \* Thomas & Thomas for Arbitrage (now Landmark)
- \*D Valero Gas Cards for all City Vehicles
- \* Verizon for Cell phones and internet

Walden Chemicals

Waste Management for Sanitation for Certain Depts

- \* West Law for Legal and PD
- D Wright Express (Enterprise?)

Note: State Statute (A.C.A 14-58-303)b)(2)(B) says that bids are not required on motor fuels, oil, asphalt, asphalt oil, natural gas and in some cases on motor PD ONLY VENDOR LIST CONTRACTED AMOUNTS AND SERVICES

VENDOR	AMOUNI	LINETTEM
PM AM HSM	\$1,975	001-0600-5608
Axon – Tasers	\$16,810.88 (2021, 2022, 2023, 2024)(then renew)	001-0600-5310
Thomson Reuters (CLEAR)	\$3,180 (\$265 a month)	001-0600-5116
TLO	\$600 (\$50 a month)	001-0600-5608
Enterprise	\$30,000 (10 vehicles x \$250 a month x 12 months)	001-0600-5245
Fulcrum Biometrics	\$749	001-0600-5608
LeadsOnline	\$2,395	001-0600-5608
LESO (Law Enforcement Support Organization)	\$750	001-0600-5480



# Appendix 1 - Major Vendor List

WatchGuard	\$30,000	001-0600-5604
Spillman	\$34,000	001-0600-5608
AACP (Arkansas Association of Chief of Police)	\$100	001-0600-5480
IACP (International Association of Chiefs of Police)	\$190	001-0600-5480
CRIMESTOPPERS	\$500	001-0600-5480
CJI (Criminal Justice Institute)	\$1,250	001-0600-5060
Range Dues	\$1,000	001-0600-5060
Virtual Academy	\$1,925	001-0600-5060



# Appendix 2 - SWB (Salaries, Wages, and Benefits Calculation)

#### Salaries, Wages, Benefits Allocation Review

It is a very common practice for shared cost centers in Administration or a general fund of a city to be allocated out to other funds. In the case of the City of Bryant services provided by the departments outlined below - Finance, HR, Attorney, Mayor, City Clerk, Information Technology, and Engineering - are provided to the other departments but the costs associated with their payroll are housed in Administration. To more accurately reflect these costs where they are utilized the Salaries, Wages, and Benefits Calculation is performed each budget season and an agreed upon amount is charged back to the other departments to reflect these costs/usages.

#### SWB Allocation Review (Salaries, Wages, and Benefits of Admin Staff)

In October of 2020 Department Heads from the seven depts shown below across the top of the chart from Admin were asked to divide 100% of their time amongst all the depts.

It was determined there were no changes	for	2022.
---	-----	-------


		FIN	HR	ATT	MAY	CC	IT	ENG	total	Div by 7					Rounded
100	Admin	5.00	8	20.00	9.10	5.00	20.50	5.00	72.60	10.37					
120	Planning	2.00	2	10.00	9.09	10.00	0.10	10.00	43.19	6.17					
200	Animal	5.00	4	2.00	9.09	5.00	2.50	2.00	29.59	4.23		1-17-21-2		July 6	92,493
300	Courts	2.00	2	15.00	9.09	0.00	0.00	2.00	30.09	4.30					
400+	Parks	10.00	20	10.00	9.09	20.00	7.00	10.00	86.09	12.30					184,986
500+	Fire	10.00	20	5.00	9.09	20.00	10.50	7.00	81.59	11.66					184,986
600+	Police	10.00	20	5.00	9.09	5.00	36.70	2.00	87.79	12.54	25.00	25.57	Unallocated		184,986
700+	Code	2.00	4	8.00	9.09	5.00	3.00	2.00	33.09	4.73	42.00	40.72	Govt Des Tax Al	located	
800+140	Street and Storn	18.00	8	10.00	9.09	10.00	4.20	20.00	79.29	11.33	33.00	33.71	PW %	20 61 70	169,571
900	Water	18.00	6	10.00	9.09	10.00	10.00	20.00	83.09	11.87				1	169,571
950	ww	18.00	6	5.00	9.09	10.00	5.50	20.00	73.59	10.51	A SAME SHEET	45,0 110/11		75 6136	169,571
	Total	100	100	100	100	100	100	100	700	100					1,156,165

#### 1,541,553.00 Accounts 5000-5057 no travel/train is included

	1,541,553.00	Accounts 5000-	5057 no trav	el/train is inclu	ded		
	508,712	so stre,w.ww e	ach	169,571	508,712		
	647,452	fire,pd,pks each	1	184,986	554,959	animal	92493.18
	385,388	unallocated					
				1,156,165	Representi	ng salaries only	/
	Allocation in	Allocation in	Allocation	Allocation in	Allocation	Allocation in	
	2022	2021	in 2020	2019	in 2018	2017	
Fire	184,986	184,986	128,400	0	0	0	
Police	184,986	184,986	128,400	0	0	0	
AC	92,493	92,493	64,200	43,600	53,375	43,600	
Pks	184,986	184,986	128,400	174,400	160,125	174,400	
Street	169,571	169,571	117,700	109,000	132,167	109,000	
Water	169,571	169,571	117,700	109,000	132,167	109,000	
ww	169,571	169,571	117,700	109,000	132,166	109,000	

802,500

610,000



## **Appendix 3 - Preliminary Capital Improvement Projects**

The City of Bryant started applying for the GFOA Budget Book Award in 2017. The City first received the Award for their 2018 Budget Book. Planning and long term goal setting have always taken place within the city but with the submission of the budget book these processes have begun to be more fully documented by the present City Finance Department.

The 2016 \$26 million dollar Bond issuance was under taken in part to fund two Fire Stations and several parks projects that had been planned for some time and in part were discussed in conjunction with a 2020 plan. These are all now complete except for the Bryant Parkway Street Project which was delayed by several external factors.

It was planned in both 2020 and 2021 to hold several joint meetings to begin to solidify a 2040 Plan between the City Chamber and the City's offices; however, because of COVID these meetings have been put on indefinite hold. On the City's side to start an informal process of listing items considered for General Fund for the next 20 years the Department heads were polled. Some of the items listed came from the feedback received from Department heads. We have been included this listing in the Budget Books for 2020, 2021 and now 2022.

The State of Arkansas mandates that General Funds be budgeted balanced each year excluding capital projects. In order for this to be clearly and transparently accomplished each year the Council has chosen to adopt the regular budget in December and then come back and adopt any capital in January or in later months.

This appendix for General Fund is not intended to provide for precise budgeting. The costs are estimates. Annually in the Budgeting process updates to the plan, deletions, additions, delays or other revisions may occur which will reflect changing community needs and resources. Only after incorporation in successive budgets or as approved separately by the City Council will these items be considered funded.

Some of the items contained here in this appendix will require on going operational costs and in some cases produce operational savings. However, given the speculative nature of these items these operational additional costs or savings have not been estimated at this time.

Some of the items discussed for the 2040 plan may require additional review or approval by the various city committees/commission including but not limited to Water/Wastewater, Parks, Community Development and Review, Planning Commission and also review or discussion or reciprocal agreements with the County or State. Additionally some may require public hearings.

Bryant General Fund Capital and Maintenance Plan Template										
Bryant Parks										
5 year capital and maintenance plan										
Description	Estimated Cost \$	Schedule	2022	2023	2024	2025	2026	Subtotal	Park Totals	2021 for now
Bishop Park					1934 1911			September 1	1,926,000	
quatic Center										
Pool Pack Dehumidifier - in progress, COVID Delays	50,000	2021								50,000
Repair Roof Panels in progress, COVID Delays	72,000	2021								72,000
Exterior Pool Chemical Storage (under estimate)  Mechanical Additions (Heaters & Circulation)	40,000 25,000	2021 2022	25,000							40,000
Non-Slip Flooring (paint on pool deck/tile in bh)	75,000	2022	56,000							
Ozone & Pool Chemistry Upgrades	140,000	2022	36,000	140,000						
Engineering/Design/Bidding/Inspection	20,000	2023		20,000						
ishop Grounds & Center				20,000						
Replace Marquee	39,000	2021								39,000
Irrigation upgrades - infield softball, grass baseball	100,000	2022	100,000							
(A) Complex backstop netting not done with others										
before	20,000	2022	20,000							
Finish LED upgrade Sr center and BG Club	50,000	2022	50,000							
Boone Rd cross walk and sidewalk	15,000	2022	15,000							
Reline parking lot A complex restroom	15,000	2022	15,000	150.000						
Festival restroom	150,000 225,000	2023 2023		150,000						
Asphalt Main Yard	150,000	2023		225,000	150,000					
	130,000	2024			150,000					
Lake Charles Expansion/Storm Water Mgmt. est needed	0	2025				0				
Sleepy Village Drive Connection	400,000	2026				0	400,000			
Engineering/Design/Bidding/Inspection	40,000	2026				0	40,000			
Reynolds Property Acquisition	300,000	2025				300,000				
shley Park Maintenance		TELEVISE.	Tening (SE)		Design 1	19 10 E. 10.	SENGLEE.	MINISTER STATE	0	
Pavilion										
Bathrooms (Funded by A&P Tax)	0									
Park Sign	0									
Playground (Funded by A&P Tax)	0									
Icoa 40 Park Upgrades	Service of			100					1,037,280	
Bathrooms and Pavilion, in progress, COVID Delays - AP	161,280	2021								161,280
Engineering/Design/Bidding/Inspection in progress	16,000	2021								16,000
Grounds - Funded by TAP Grant with Parkway										
Res. 2020-06, 07 \$290,146.51 contract, state \$232,000	400.000	2021								
Trail System Upgrades, to be completed in October Engineering/Design/Bidding/Inspection	100,000 45,000	2021								100,000
Engineering/Design/Blading/Inspection	45,000	2021								45,000
Removal of old Concession Stand, complete in October	15,000	2021								15,000
Fields	15,000	2021								15,000
Expand Green Space	150,000	2023		150,000						
Fencing & Field Repair	50,000	2023		50,000						
Engineering/Design/Bidding/Inspection	\$-	2023								
Skate Park	500,000	2024		0	500,000					
lidland Park Upgrades	Balance State	Case Cally	Marie Su	Name of Street	William I	10 Ok	Tak Bira		280,000	
Field Lighting, \$71K approved out of AP Funds	230,000	2023	ENERSEDE	230,000		Sandy Sandy	-40-100391	A CONTRACTOR	200,000	SAN YEAR
Long Range Planning (Architecture) for Park Expansion	50,000	2023		50,000						
Aills Park Upgrades		WELL BEET		Witten !		1	William.	THE WATER	750,000	
Playground Phase 2	175,000	2022	175,000						,500	
Courts Basketball Resurface	25,000	2022	25,000							
New expanded tennis/pickleball courts	300,000	2022	300,000							
From 2 courts to 3 - \$100,000 a piece										
	75 000	2022	75,000							
Parking Lot Expansion	75,000		75,000							
Pavilion Refurbish & Electrical	75,000	2022				20.000	20.000			
Pavilion Refurbish & Electrical  Trails - Asphalt ongoing resurfacing		2022 2022-2026	20,000	20,000	20,000	20,000	20,000			
Pavilion Refurbish & Electrical  Trails - Asphalt ongoing resurfacing pringhill Park Upgrade	75,000 100,000	2022-2026		20,000	20,000	20,000	20,000		317,000	
Pavilion Refurbish & Electrical Trails - Asphalt ongoing resurfacing pringhill Park Upgrade Replace Playground Equipment, done in October	75,000 100,000 150,000	2022-2026		20,000	20,000	20,000	20,000			150,000
Pavilion Refurbish & Electrical Trails - Asphalt ongoing resurfacing poringhill Park Upgrade Replace Playground Equipment, done in October Fencing	75,000 100,000 150,000 6,000	2022-2026 2021 2021			20,000	20,000	20,000			150,000 6,000
Pavilion Refurbish & Electrical Trails - Asphalt ongoing resurfacing pringhill Park Upgrade Replace Playground Equipment, done in October Fencing Bathrooms	75,000 100,000 150,000 6,000 150,000	2022-2026 2021 2021 2023		150,000	20,000	20,000	20,000			
Pavilion Refurbish & Electrical Trails - Asphalt ongoing resurfacing pringhill Park Upgrade  Replace Playground Equipment, done in October Fencing Bathrooms Engineering/Design/Bidding/Inspection	75,000 100,000 150,000 6,000 150,000 6,000	2022-2026 2021 2021 2023 2023		150,000 6,000	20,000	20,000	20,000			
Pavilion Refurbish & Electrical Trails - Asphalt ongoing resurfacing pringhill Park Upgrade Replace Playground Equipment, done in October fencing Bathrooms Engineering/Design/Bidding/Inspection Park Sign	75,000 100,000 150,000 6,000 150,000	2022-2026 2021 2021 2023		150,000	20,000	20,000	20,000			
Pavilion Refurbish & Electrical  Trails - Asphalt ongoing resurfacing pringhill Park Upgrade  Replace Playground Equipment, done in October Fencing Bathrooms Engineering/Design/Bidding/Inspection Park Sign  flidtown Parks	75,000 100,000 150,000 6,000 150,000 6,000 5,000	2022-2026 2021 2021 2023 2023 2023 2023		150,000 6,000 5,000	20,000	20,000	20,000			
Pavilion Refurbish & Electrical Trails - Asphalt ongoing resurfacing pringhill Park Upgrade Replace Playground Equipment, done in October Fencing Bathrooms Engineering/Design/Bidding/Inspection Park Sign Aidtown Parks Engineering & Design	75,000 100,000 150,000 6,000 150,000 6,000	2022-2026 2021 2021 2023 2023		150,000 6,000	20,000	20,000	20,000		10,000	
Pavilion Refurbish & Electrical Trails - Asphalt ongoing resurfacing pringhill Park Upgrade  Replace Playground Equipment, done in October Fencing Bathrooms Engineering/Design/Bidding/Inspection Park Sign lidtown Parks Engineering & Design re Chief Park	75,000 100,000 150,000 6,000 150,000 6,000 5,000	2022-2026 2021 2021 2023 2023 2023 2023		150,000 6,000 5,000		20,000	20,000			
Pavilion Refurbish & Electrical Trails - Asphalt ongoing resurfacing poringhill Park Upgrade Replace Playground Equipment, done in October Fencing Bathrooms Engineering/Design/Bidding/Inspection Park Sign Iiddown Parks Engineering & Design rer Chief Park Engineering & Design	75,000 100,000 150,000 6,000 150,000 6,000 5,000 10,000	2022-2026 2021 2021 2023 2023 2023 2023	20,000	150,000 6,000 5,000 10,000	10,000				10,000	6,000
Pavilion Refurbish & Electrical Trails - Asphalt ongoing resurfacing pringhill Park Upgrade  Replace Playground Equipment, done in October Fencing Bathrooms Engineering/Design/Bidding/Inspection Park Sign Aidtown Parks Engineering & Design ire Chief Park	75,000 100,000 150,000 6,000 150,000 6,000 5,000	2022-2026 2021 2021 2023 2023 2023 2023		150,000 6,000 5,000 10,000		320,000		PARKS TOTAL =	10,000	6,000
Pavilion Refurbish & Electrical Trails - Asphalt ongoing resurfacing pringhill Park Upgrade Replace Playground Equipment, done in October Fencing Bathrooms Engineering/Design/Bidding/Inspection Park Sign Iidtown Parks Engineering & Design Iire Chief Park Engineering & Design	75,000 100,000 150,000 6,000 150,000 6,000 5,000 10,000 10,000 4,330,280	2022-2026 2021 2021 2023 2023 2023 2023	20,000	150,000 6,000 5,000 10,000	10,000		460,000		10,000 10,000 4,330,280	6,000
Pavilion Refurbish & Electrical Trails - Asphalt ongoing resurfacing poringhill Park Upgrade Replace Playground Equipment, done in October Fencing Bathrooms Engineering/Design/Bidding/Inspection Park Sign Iiddown Parks Engineering & Design rer Chief Park Engineering & Design	75,000 100,000 150,000 6,000 150,000 6,000 5,000 10,000	2022-2026 2021 2021 2023 2023 2023 2023	20,000	150,000 6,000 5,000 10,000	10,000		460,000	PARKS TOTAL =	10,000 10,000 4,330,280	6,000
Pavilion Refurbish & Electrical Trails - Asphalt ongoing resurfacing poringhill Park Upgrade Replace Playground Equipment, done in October Fencing Bathrooms Engineering/Design/Bidding/Inspection Park Sign Iddtown Parks Engineering & Design re Chief Park Engineering & Design	75,000 100,000 150,000 6,000 150,000 6,000 5,000 10,000 10,000 4,330,280	2022-2026 2021 2021 2023 2023 2023 2023	20,000	150,000 6,000 5,000 10,000	10,000		<b>460,000</b> Appro		10,000 10,000 4,330,280 uly 2021	6,000



						i			
		1				1			
		4				- 1			
						- 1			
					- 1	- 1			
						- 1			
		1			1	- 1			
		1				1			
		1				- 1			
						1			
		- 1							
		- 1							
rol. Courts.	IT								
onsideration	ons								
Estimated Cost \$	Schedule	2022	2023	2024	2025	2026	Subtotal	Totals	Misc.
80,000		80000							
??	Undetermined								
5,000,000	Undetermined								ļ
100,000		100000							
	Schedule	2022	2023	2024	2025		Subtotal	Totals	Misc.
						3,000,000			
760,000				X					
			900,000						-
			900,000						
		F0.000	900,000						
50,000		50,000	900,000						
50,000 24,000		50,000 24,000	900,000						
24,000		24,000	900,000						
			900,000						
24,000 40,000		24,000	900,000						
24,000 40,000	ons	24,000	900,000						
24,000 40,000 consideration	ons Schodula	24,000 40,000		2024	2025	2026	Subtotal	Totals	Misc.
24,000 40,000 consideration	DNS Schedule	24,000	900,000	2024	2025	2026	Subtotal	Totals	Misc.
24,000 40,000 consideratio Estimated Cost \$	Schedule	24,000 40,000 2022 450,000		2024	2025	2026	Subtotal	Totals	Misc.
24,000 40,000 Consideratio Estimated Cost \$ 450,000 10,000	Schedule	24,000		2024	2025	2026	Subtotal	Totals	Misc.
24,000 40,000 consideratio Estimated Cost \$ 450,000 100,000	Schedule	24,000 40,000 2022 450,000 10,000		2024	2025	2026	Subtotal	Totals	Misc.
24,000 40,000 Consideratio Estimated Cost \$ 450,000 10,000	Schedule	24,000 40,000 2022 450,000 10,000		2024	2025	2026	Subtotal	Totals	Misc.
24,000 40,000 consideratio Estimated Cost \$ 450,000 100,000	Schedule	24,000 40,000 2022 450,000 10,000		2024	2025	2026	Subtotal	Totals	Misc.
	Estimated Cost \$ 80,000 ?? 5,000,000	80,000  ?? Undetermined  5,000,000 Undetermined  100,000  Considerations  Estimated Cost \$ Schedule 3,000,000	Estimated Cost \$   Schedule   2022   80,000   20000   20000   20000   20000   20000   20000   20000   20000   20000   2000000   2000000   2000000   2000000   2000000   2000000   20000000   200000000	Estimated Cost \$ Schedule   2022   2023   80,000   80000	Estimated Cost \$   Schedule   2022   2023   2024   80,000	Strimated Cost \$   Schedule   2022   2023   2024   2025	Estimated Cost \$   Schedule   2022   2023   2024   2025   2026	Estimated Cost \$   Schedule   2022   2023   2024   2025   2026   Subtotal	Estimated Cost \$   Schedule   2022   2023   2024   2025   2026   Subtotal   Totals

Three of the largest capital projects on the horizon in the next decade are a New or Significantly Improved City Hall, a new Fire Station up North and a New Animal Control Facility. It is likely the three of these items together will total over \$10million and will necessitate the issuance of Bonds to pay for them. Starting December 1, 2026 is the first time the Sales and Use Bond from 2016 can be called and/or considered for refinancing. It is possible we could go to a vote of the people at that time for refinancing this debt and pull out money and extend the Sales Tax to pay for these large improvements. This is something Council should be considering at this time.

Also keep in mind that if the \$1,870,000 listed here for General Fund Capital needs are approved in January by Council it will drop our Days Available of Cash to 167.



			Total Expenses Difference	\$22,197,753.00 (\$358,622.80)	\$19,826,451.32 (\$1,090,270.12)	\$18,524,203.96 \$1,107,379.17
		11/11/2019	Total Revenues	\$21,839,130.20	\$18,736,181.20	\$19,631,583.13
114	0 <b>800</b>	5850 Interest Expense 5900 Construction Projects	Paid by Regions Trustee amt off budget book debt schedule  Bryant Parkway 2016 Sales and Use Bond Project	\$778,975.00 \$2,000,000.00	\$2,000,000.00	\$762,309.00 \$1,290,336.64
515	140	5816 Fixed Assets - Infrastructure	50% ST Projects. Northlake, Dogwood/WhiteBlossom, Augusta Cove	\$684,000.00	\$1,047,529.15	\$390,620.32
185	800	5750 Interest Expense	First Security Bond Schedule in budget book	\$278,493.76	\$312,000.00	\$293,719.00
604	0	5724 Bond Fees 5724 Bond Fees	\$166.67 each month to First Security	\$1,008.00	\$2,000.04	\$999.96
114 185	800	5724 Bond Fees 5724 Bond Fees	\$950 to Friday, Eldrige and Clark First Security	\$950.00 \$1,008.00	\$0.00	\$3,100.00 \$999.96
185	800	5722 Bond Principal Pmt	First Security Bond Schedule in budget book	\$360,000.00	\$336,000.00	\$345,999.76
114	0	5722 Bond Principle Pmt	Paid by Regions Trustee amt off budget book debt schedule	\$700,000.00	\$1,480,338.00	\$1,025,359.76
114	400	5626 Xfer to other fund 5626 Xfer to Other		\$375,000.00 \$575,000.00	\$375,500.00 \$575,000.00	\$334,819.00 \$575,000.00
5	800	5622 Xfer to Street	.05% increase based Sept 2021 Sales Tax YTD	\$1,781,501.00	\$1,440,000.00	\$1,440,000.00
3	800	5622 Xfer to Fund 185	Debt Payments to First Security Trust for Street Debt	\$649,000.20	\$649,000.20	\$615,967.43
45 <b>55</b>	400 <b>500</b>	5620 Xfer to General 5620 Xfer to General	.05% increase based Sept 2021 Sales Tax YTD .05% increase based Sept 2021 Sales Tax YTD	\$742,292.00 \$2,226,876.00	\$600,000.00 \$1,800,000.00	\$600,000.00 \$1,800,000.00
5	600	5620 Xfer to General - Police	.05% increase based Sept 2021 Sales Tax YTD	\$1,484,584.00	\$1,250,004.00	\$1,200,000.00
5	500	5620 Xfer to General - Fire	.05% increase based Sept 2021 Sales Tax YTD	\$1,484,584.00	\$1,250,004.00	\$1,200,000.00
5	400	5620 Xfer to General - AC 5620 Xfer to General - Park	.05% increase based Sept 2021 Sales Tax YTD .05% increase based Sept 2021 Sales Tax YTD	\$593,834.00 \$593,834.00	\$500,004.00	\$480,000.00 \$480,000.00
3 5	100	5620 Xfer to General 5620 Xfer to General - AC	05% increase based Sept 2021 Sales Tax YTD	\$175,000.00	\$175,000.00 \$500,004.00	\$175,000.00
2	100	5620 Xfer to General	Transfering entire years budget during the year	\$5,938,336.00	\$4,824,000.00	\$4,800,000.00
31	300	5608 Software - New & Renewals	The state of the s	\$40,000.00	\$40,000.00	\$32,332.99
68 700	600 150	5600 Miscellaneous Expense 5600 Miscellaneous Expense	State Drug Account  Old AP Money carried over waiting on Alcoa 40 Pav/Restrooms	\$2,505.00 \$232,000.00	\$2,505.00 \$217,194.93	\$0.00 \$276,073.99
61	600	5600 Miscellaneous Expense	State Days Account	\$15,010.00	\$15,010.00	\$6,373.21
20	200	5580 AC Donation Expense	Used Primarily for Out of State Transport Costs	\$5,000.00	\$5,000.00	\$1,529.84
30	300	5495 Act 1256 Intoximeter Expense		\$26,000.00	\$26,000.00	\$23,599.20
30 30	300	5440 Act 1256 DFA (State) 5445 Act 1256 Ordinance 89-15		\$167,250.00 \$26,000.00	\$167,250.00 \$26,000.00	\$164,425.05 \$23,599.20
30	300	5435 Act 1256 City Attorney		\$28,500.00	\$28,500.00	\$26,288.16
30	300	5430 Act 1256 Court Costs		\$15,250.00	\$15,250.00	\$14,172.48
62 30	300	5420 Act 988 Expense 5425 Act 1256 Co Admin of Justice	Maybe a camera or two	\$12,000.00 \$140,500.00	\$12,000.00 \$140,500.00	\$3,774.18 \$128,899.20
30	300	5415 Act 918 of 1983 Expense	Marks a compan or has	\$17,500.00	\$17,500.00	\$16,111.68
51	500	5410 Act 833 Expense	17 of 49 sets of turnout gear needed 1/3 from Springhill and Des Tax later	\$63,620.00	\$15,000.00	\$11,631.91
30	300	5400 Act 316 of 1991 Expense		\$5,200.00	\$250.00	\$4,738.08
114	300	4850 Interest Revenue 5072 Act 1256 Judge Retirement		\$0.00 \$5,200.00	\$0.00 \$5,200.00	\$2,214.28 \$4,738.08
68	600	4850 Interest Revenue		\$5.00	\$5.00	\$8.44
62	600	4850 Interest Revenue		\$10.00	\$10.00	\$10.77
61	600	4850 Interest Revenue		\$100.00	\$10.00	\$9.21
51 55	500	4850 Interest Revenue 4850 Interest Revenue		\$15.00 \$100.00	\$15.00 \$100.00	\$24.22 \$71.34
50	500	4850 Interest Revenue		\$0.00	\$0.00	\$0.00
45	400	4850 Interest Revenue		\$30.00	\$30.00	\$61.78
31	300	4850 Interest Revenue		\$5.00	\$20.00	\$31.11
5 20	100	4850 Interest Revenue 4850 Interest Revenue		\$700.00 \$5.00	\$700.00 \$5.00	\$410.03 \$17.60
3	100	4850 Interest Revenue		\$300.00	\$300.00	\$853.41
2	100	4850 Interest Revenue		\$250.00	\$250.00	\$704.19
185 20	200	4627 Xfer from Other 4680 Donation Revenue Ord 2011-24	From Franchise Fee Fund 003	\$649,000.20 \$2,500.00	\$649,000.20 \$2,500.00	\$618,171.51 \$8,013.69
555	950	4625 Xfer from Water Ord 1997-03	Sewer Impact Fees	\$50,000.00	\$50,000.00	\$50,000.00
550	900	4625 Xfer frWaterOrd1997-3, 2010-18	equals customer service xfer from fund 500 above Water Impact	\$35,000.00	\$35,000.00	\$35,000.00
525	950	4625 Xfer from Water 4625 Xfer from Water	Dep \$20K a Month from Angela 2019 avg of Depreciation Transfer	\$217,000.00	\$294,500.00 \$217,000.00	\$291,246.45 \$217,000.00
604 515	140	4623 Xfer from Other Fund 4625 Xfer from Water Revenue Fund	Total of three Res, Comm and Fees from Billing Transfers	\$575,000.00 \$308,000.00	\$575,000.00 \$294.500.00	\$575,000.00 \$291,246.45
110	100	4623 Xfer from Other Fund	based on budget thru Aug of 2021 bond transfers needed	\$375,000.00	\$375,500.00	\$338,395.85
114	100	4610 Loan Proceeds from Sales Tax	Sales Tax from State 4/8 .05% increase based Sept 2021 Sales Tax YTD	\$2,969,168.00	\$2,500,044.00	\$2,561,947.24
3	100	4528 First Electric Franchise Fee 4564 Windstream Franchise Fee		\$275,000.00 \$15,000.00	\$275,000.00 \$15,000.00	\$325,547.35 \$13,721.45
3	100	4526 Entergy Franchise Fee		\$600,000.00	\$600,000.00	\$600,357.74
3	100	4508 Fidelity Franchise Fee 4510 Comcast Cable Franchise Fee		\$15,000.00 \$75,000.00	\$15,000.00 \$75,000.00	\$20,587.78 \$73,261.35
3	100	4506 Centerpoint Energy Franchise Fee		\$200,000.00	\$200,000.00	\$191,331.25
3	100	4502 AT&T / SW Bell Franchise Fee		\$150,000.00	\$150,000.00	\$79,736.19
68	600	4410 Admin of Justice Revenue 4418 Drug Seizure Revenue		\$15,000.00 \$2,500.00	\$15,000.00 \$2,500.00	\$16,111.68 \$7,010.92
31 61	300 600	4408 Act 1809 of 2001 Revenue 4410 Admin of Justice Revenue		\$29,426.00 \$15,000.00	\$29,426.00 \$15,000.00	\$33,847.00 \$16,111,68
30	300	4406 Act 1256 District Court Rev		\$330,000.00	\$330,000.00	\$328,193.52
30	300	4404 Act 1256 Civil Division		\$71,250.00	\$71,250.00	\$48,840.00
51 62	500 600	4150 State Turmback 4402 Act 988 of 1991 Revenue	funds received from Act 833 program	\$20,000.00 \$12,000.00	\$20,000.00 \$12,000.00	\$25,185.96 \$8,922.75
55	500	4120 Fire 3/8 Sales Tax 4150 State Tumback	.05% increase based Sept 2021 Sales Tax YTD	\$2,226,876.00	\$1,800,000.00	\$1,921,460.39
45	400	4110 Park 1/8 Sales Tax	.05% increase based Sept 2021 Sales Tax YTD	\$742,292.00	\$600,000.00	\$640,486.82
5		4100 Designated Tax - Street 4105 One Cent Sales Tax	.05% increase based Sept 2021 Sales Tax YTD .05% increase off Sept 2021 sales Tax	\$1,781,501.00 \$5,938,336.00	\$1,500,000.00 \$4,824,000.00	\$1,537,168.28 \$5,123,894.46
5		4100 Designated Tax - Police	.05% increase based Sept 2021 Sales Tax YTD	\$1,484,584.00	\$1,250,004.00	\$1,280,973.65
5	500	4100 Designated Tax - Fire	.05% increase based Sept 2021 Sales Tax YTD	\$1,484,584.00	\$1,250,004.00	\$1,280,973.65
	400	4100 Designated Tax - Park	.05% increase based Sept 2021 Sales Tax YTD	\$593,834.00	\$500,004.00	\$512,389.44
5 5	200	4100 Designated Tax - AC	.05% increase based Sept 2021 Sales Tax YTD	\$593,834.00	\$500,004.00	\$512,389.44



# Glossary:

ACIC stands for 'Arkansas Crime Information Center' and is used by the Police Department.

Accrual - revenue and expenses are recorded when they are incurred.

Act 474 Sur Charge is paid by the Code Department to the State.

ADFA stands for the Arkansas Department of Finance and Administration.

Ad Valorem - a basis for levy of taxes upon property based on value.

Agency Fund - a fund consisting of resources received and held by the governmental unit as an agent for others.

ANRC - Arkansas Natural Resource Commission

APERS stands for the Arkansas Public Employees Retirement System.

Arbitrage - the simultaneous buying and selling of securities, currency, or commodities in different markets or in derivative forms in order to take advantage of differing prices for the same asset.

Audit - an official inspection of an individual's or organization's accounts, typically by an independent body.

AWWA stands for the American Water Works Association.

Balanced Budget - a budget balanced by fund, means the total anticipated revenues are equal to or exceed the budgeted expenditures for that fund.

B&G stands for Building and Grounds.

BAC stands for Blood Alchol Content.

BOND: (Debt Instrument): A written promise to pay a specified sum of money (called the principal amount or face value) at a specified future due date (called the maturity date) along with periodic interest paid at a specified percentage of the principal (called the interest rate). Bonds are typically used for long-term debt to pay for specific capital expenditures. The difference between a note and a bond is that the latter is issued for a longer period (over 10 years) and requires greater legal formality.

Budget - an annual or other regular estimate of revenues and expenditures put forward by the government, often including details of changes in taxation or other revenue sources.

Capital Expenditures - as also described for this particular Entity/City on page 13 are reviewed starting at \$5000 with a life of two or more years and the common definition is money spent by a business or organization on acquiring or maintaining fixed assets, such as land, buildings, and equipment.

Capital Projects Fund - A fund created to account for all resources to be used for the acquisition or construction of designated fixed assets.

CAPPD stans for Central Arkansas Planning Development District. This District works with the City of Bryant to acquire grants.

CAW stands for Central Arkansas Water Authority. The City of Bryant currently receives their Water via a Contract with CAW.

CIP - Capital Improvement Plan or Program.

COE stands for the Corp of Engineers. The City of Bryant has a contract with the COE for future water access from Lake DeGray.



Debt Service Fund - A governmental type fund used to account for accumulations of resources that are restricted, committed, or assigned to expenditures for principal and interest.

Depreciation - a reduction in the value of an asset with the passage of time, due in particular to wear and tear.

A Dewatering Facility is a Wastewater Treatment Plant option. The City of Bryant implemented this option in 2018.

**EMT - Emergency Medical Technician** 

Enterprise Fund - A Fund established to finance and account for the acquisition, operations, and maintenance of governmental facilities and services which are entirely or predominantly self - supporting by user charges.

The Federal Drinking Water Loan Program is operated by the Arkansas Natural Resources Commission.

FICA is a payroll cost and stands for the Federal Insurance Contributions Act.

Franchise Fee - a fee paid by public service businesses for use of city streets, alleys, and property in providing their services to the citizens of a community, included but not limited to electricity, telephone, natural gas and cable television.

Full - Time Equivalent Position (FTE) - A part time position converted to the decimal equivalent of a full time position based on 2080 per year. For example, a summer lifeguard working for four months, or 690 hours, would be equivalent to .33 of a full time position.

FUND: An accounting entity with a self-balancing set of accounts containing its own assets, liabilities and fund balance. A fund is established for the purpose of carrying on specific activities or attaining certain objectives in accordance with special regulations, restrictions or limitations.

Fund Balance - is when liabilities are subtracted from assets, there is a fund balance. A positive fund balance means there are more assets than liabilities; a negative fund balance means just the opposite. Fund balance can be complicated by the fact that part of the fund balance is reserved and part unreserved.

GAAP - Generally Accepted Accounting Principles

GASB - Government Accounting Standards Board

Governmental Fund - A generic classification of funds used to account for activities primarily supported by taxes, grants, and similar revenues sources.

GFOA stands for the Governmental Finance Officers Association.

GIS stands for the geographic information system and is a system designed to capture, store, manipulate, analyze, manage, and present all types of spatial or geographical data.

GO Bond or Debt - General Obligation Bond or Debt.

1&I stands for Inflow and Infiltration. Inflow is storm water that enters into the sanitary sewer system. Infiltration is groundwater that enters into the sanitary sewer system.

JESAP - Job Evaluation and Salary Administration Program for evaluating wages in relation to the nation and the surrounding areas.

LOPFI - Local Fire and Police Retirement System administered by the State of Arkansas.

Major Funds are defined as those funds whose revenues, expenditures/expenses, assets or liabilities are at least 10 percent of the total for their fund category (governmental or enterprise) and 5 percent of the aggregate of all governmental and enterprise funds in total and Non Major Funds are all others.

MSI/Virtual Justice is computer software used by the Courts system.



M&R stands for Maintenance and Repair.

NOC - Network Operations Center used by the Construction/Project Management division of the Public Works Department.

OCL

PRAC stands for the Parks and Recreation Alliance Council and was established during the 2017 by the Parks Profit Star is computer software used for the Water, Wastewater and Stormwater bills.

RFP or RFQ - Request for Proposal or Request for Quotes, regarding purchasing.

ROCIC is a government company used by Police Department for intelligence gathering and equipment loans.

SCADA stands for the supervisory control and data acquisition and is a system that operates with coded signals over communication channels so as to provide control of remote equipment (using typically one communication channel per remote station).

Special Revenue Fund - A fund established to account for revenues from specific taxes or other earmarked SRO - School Resource Officer

Trust Fund - a fund consisting of assets belonging to a trust, held by the trustees for the beneficiaries.

Watchguard is the Police Department's software for the in car video.

WEA stands for the Water Environmental Association.

WEFTEC stands for the Water Environment Federation Technical Conference.

