

#### **Bryant City Council**

Boswell Municipal Complex - City Hall Court Room

210 SW 3rd Street

YouTube: https://www.youtube.com/c/bryantarkansas

Date: December 13, 2022 - Time: 6:30 PM

Invocation

**Pledge of Allegiance** 

#### **Call to Order**

#### **Approval of Minutes**

**1. Approval of November Minutes** - Approval of Bryant City Council November 15, 2022 Minutes • UNAPPROVED Bryant City Council REGULAR City Council Meeting (1).pdf

#### **Presentations and Announcements**

#### **Director's Report**

#### **Public Comments**

#### **Old Business**

#### **New Business**

#### Finance

#### 2. Regular Monthly Finance Report - Financial Report ending November 30, 2022

Approval of the regular monthly financial report, period ending November 30, 2022, see attachment.

• 12.8.22 Financial Report for ending Nov 30 to Council in Dec.pdf

#### 3. Budget Adjustments - Resolution to Amend City 2022 Budget

- Resolution to amend the 2022 City Budget, see attachment.
  - 12.8.22 Budget Adjustments for Dec Council.pdf

#### 4. 2023 Budget Book - Resolution to Accept the 2023 City Budget

Resolution to accept the 2023 City Budget, see attachment.

• 12.13.22 2023 Budget Book to Adopt.pdf

#### **Community Development**

**5. Resolution for Property Clean Up - 840-05044-000** - Resolution Approving Expenses Associated with Property Clean Up Under Ordinance No. 2012-30

Open Public Hearing - Public Comment - Close Public Hearing - Action on Resolution

• 2022 ResolutionforLienPurposes - 840-05044-000.pdf

#### 6. Contingent On Planning Commission Recommendation - Update to Bryant Sign Code - An Ordinance

Amending the Sign Code Ordinance 2012-29 of the City of Bryant.

<u>Sign Code.pdf</u>

#### **Engineering/Construction**

#### 7. Ordinance to Waive Competitive Bidding - Cambridge

An ordinance to waive competitive bidding for Cambridge Place Drainage Improvements.

- Exhibit 1.pdf
- Exhibit 2.pdf
- ord waive comp bid for drainage project Cambridge.pdf

#### **Parks and Recreation**

#### 8. Boys and Girls Club Ordinance

• Boys and Girls Club Exhibit A to Ordinance 2023.pdf

#### 9. Boys and Girls Club Resolution

• Boys and Girls Club Exhibit A to Resolution 2023.pdf

#### 10. Bryant Historical Society Agreement

Bryant Historic Society Agreement.pdf

#### 11. SR Activity Center Resolution

- Senior Adult Center Resolution 2023.pdf
- Senior Center Program Agreement 2023.pdf

#### 12. SR Activity Center Ordinance

- Senior Center Agreement 2023.pdf
- Senior Center Ordinance 2023.pdf

#### **13. Naming of Courts at Mills Park** - Resolution to Name Courts at Wilbur D. Mills Park the Joyce Boswell Courts

<u>Resolution to name courts after Joyce Boswell.pdf</u>

#### **Council Comments**

#### **Mayor Comments**

Adjournments

#### Bryant City Council REGULAR City Council Meeting November 15, 2022 - 6:30 PM Boswell Municipal Complex - City Hall Court Room 210 SW 3rd Street Bryant, Arkansas

YouTube: https://www.youtube.com/c/bryantarkansas

#### **UNAPPROVED MINUTES**

Prior to the Council Meeting, a prayer was given by Council Member Roedel. The prayer was followed by the Pledge of Allegiance to the Flag led by Council Member Roedel.

#### POINT OF PERSONAL PRIVILEGE

[YT 1:40]

Rhonda Sanders congratulated the Mayor on being re-elected. She said she valued our political process had she hopes there is no bitterness, malice or retaliation by either side. She said she would continue to support the City.

Call to Order - Mayor Scott at 6:30 pm

**Roll Call** – Council Members Present: RJ Hawk, Star Henson, Butch Higginbotham, Lisa Meyer, Jack Moseley, Wade Permenter, Rob Roedel, Rhonda Sanders. City Attorney Clancy Ashley and City Clerk Mark Smith were also present. Quorum Present.

#### **APPROVAL OF MINUTES**

1. Approval of the October 25, 2022 Regular Council Meeting Minutes [YT 3:50] Motion to approve by Council Member Higginbotham, Second by Council Member Hawk. Voice Vote. Motion Passed 8-0.

#### PRESENTATIONS AND ANNOUNCEMENTS

2.	<b>Small Business Saturday Proclamation</b> Proclaiming November 2022 as Small Business Month See Small Business Saturday 2022 Proclamation for more detail.	[YT 4:25]
3.	<b>Proclamation Recognizing Retiring K9 Mya</b> See Proclamation for more detail.	[YT 7:50]
PUBL	<b>IC COMMENTS</b> Mark Simpson asked for an adjustment on his Sewer bill.	[YT 11:25]
	Dee Fiser spoke in favor of Mr. Simpson's adjustment.	[YT 20:20]
NEW	BUSINESS	
Finan	ce – presented by Joy Black, Director of Finance	
4.	September Ending Financials	[YT 21:30]

September ending financials brought a second time, all bank acts reconciled.

2

Approval and acceptance of September ending monthly financial statements after all bank accounts reconciled after conversion from old to new general ledger software. See attachment Motion to approve by Council Member Higginbotham, Second by Council Member Hawk. Voice Vote. Motion Passed 8-0.

#### 5. October Month Ending Financials

Approval and acceptance of October ending monthly financial statements. See attachment Motion to approve by Council Member Hawk, Second by Council Sanders. Voice Vote. Motion Passed 8-0.

#### 6. Resolution To Amend the City Budget for 2022

Resolution to amend the City Budget for 2022. See attachment. Motion to approve by Council Member Roedel, Second by Council Higginbotham. Voice Vote. Motion Passed 8-0.

➢ RESOLUTION 2022-33

#### 7. 2023 Proposed Budget Book

Presentation fulfilling 14-58-201. Mayor to present budget to Council by December 1. Any revisions after this point but before the planned adoption on December 13, 22022 will be highlighted and discussed on the auditory record, attachment pending. Note: further General Fund Capital will be brought back for adoption no earlier than January, 2023. Short Discussion

#### Community Development - presented by Colton Leonard, City Planner

8. Request To Add- Benjamin Grove Phase 4- Annexation

City Planner Leonard explained the need for the annexation.

Motion to add to the Agenda by Council Member Hawk, Second by Council Member Roedel. Voice Vote. Motion Passed 8-0.

City Planner Leonard explained the Ordinance to Annex Certain Lands into the Municipal Boundaries of the City of Bryant.

Short Discussion

Motion to suspend the rules and read 1<sup>st</sup>, 2<sup>nd</sup>, and 3<sup>rd</sup> reading by title only by Council Member Higginbotham, Second by Council Member Hawk.

Voice vote. Motion Passed 8-0.

Ordinance title read by Mayor Scott.

Motion to adopt by Council Member Roedel, Second by Council Member Hawk.

Roll Call Vote. YES: Meyer, Higginbotham, Henson, Hawk, Sanders, Roedel, Permenter, Moseley. Motion Passed 8-0.

Motion to approve Emergency Clause by Council Member Roedel, Second by Council Member Hawk.

Roll Call Vote. YES: Henson, Higginbotham, Meyer, Moseley, Sanders, Roedel, Permenter, Hawk. Motion Passed 8-0.

#### > ORDINANCE 2022-30

Police Department – presented by Chief Carl Minden

**9.** An Ordinance To Amend Ordinance 2011-21 SRO Compensatory Time Accrual[YT 30:50] Chief Minden explained the need to Amend Ordinance 2011-21 Section 2: School Resource Officers shall receive compensatory time, in the lieu of overtime, accrued to a maximum of 200

[YT 25:25]

[YT 26:50]

[YT 24:20]

[YT 22:40]

hours of compensatory time from a 12-month period beginning August 1 and ending July 31, all of which must be used prior to the end of the same 12- month period.

Motion to suspend the rules and read 1<sup>st</sup>, 2<sup>nd</sup>, and 3<sup>rd</sup> reading by title only by Council Member Higginbotham, Second by Council Member Hawk.

Voice vote. Motion Passed 8-0.

Ordinance title read by Mayor Scott.

Motion to adopt by Council Member Roedel, Second by Council Member Meyer.

Roll Call Vote. YES: Moseley, Permenter, Henson, Hawk, Meyer, Sanders, Roedel, Higginbotham. Motion Passed 8-0.

Motion to approve Emergency Clause by Council Member Moseley, Second by Council Member Hawk.

Roll Call Vote. YES: Hawk, Henson, Higginbotham, Meyer, Sanders, Roedel, Permenter, Moseley. Motion Passed 8-0.

#### > ORDINANCE 2022-31

Short Discussion

#### 10. An Ordinance To Waive Competitive bidding for In Car And Body Worn Camera system for the Police Department [YT 34:40]

Chief Minden explained that the Police Department's current In Car and Body Worn Camera system (WatchGuard) is in dire need for an upgrade/replacement. The PD has been experiencing problems with equipment failure and a lack of product replacement for the last year. The PD had previously put in a capital request in 2022 to replace aging In Car DVRs. The current provider is not able to meet our current needs. The PD has been field testing a new system for over three months. Quotes from the current provider and the new system have been obtained. The new system is the lower of the two quotes and also the preferred selection. The PD requests permission to purchase the new system and waive competitive bidding due to GSA pricing. Payment would not be due until the system is delivered and installed in 2023.

Short Discussion

Motion to suspend the rules and read 1<sup>st</sup>, 2<sup>nd</sup>, and 3<sup>rd</sup> reading by title only by Council Member Higginbotham, Second by Council Member Hawk.

Short Discussion

Voice vote. Motion Passed 8-0.

Ordinance title read by Mayor Scott.

Chief Minden indicated payment would come due in the March/April, 2023 time period.

Motion to adopt by Council Member Roedel, Second by Council Member Hawk.

Roll Call Vote. YES: Moseley, Permenter, Higginbotham, Hawk, Sanders, Meyer, Roedel, Henson. Motion Passed 8-0.

Motion to approve Emergency Clause by Council Member Sanders, Second by Council Member Henson.

Roll Call Vote. YES: Permenter, Moseley, Henson, Higginbotham, Roedel, Meyer, Sanders, Hawk. Motion Passed 8-0.

#### **ORDINANCE 2022-32**

**Public Works** – presented by Tim Fournier, Director of Public Works

#### 11.Permission To Use ARPA Funds For Metering System

[YT 39:55]

Director Fournier explained the cost of the project is \$469,160.00 for installation by the Arkansas Rural Water Association and \$3,079,650.00 to Metron Farnier for Metron meters for

a total of \$3,548,810.00. There are two possible funding sources: a Natural Resources Grant and Amendment 78 funds. The City has received Health Department approval for the project. Council Member Meyer asked about the failure rate. The Metron meter that will be used is a new generation meter that has a failure rate of 0.22%. The City already has 247 of these meters and they are all performing well. The meters can be shipped quicker than they can be installed- there will not be an issue with supply. Council Member Permenter asked if another trial period would be helpful. Director Fournier stated that further testing would likely yield the same results as the first pilot program. The Metron warranty is twenty year: ten years on the register and then prorated ten years. Any meters returned to Metron for service should be returned to Bryant within two weeks.

Motion to approve by Council Member Higginbotham, Second by Council Member Permenter.

Voice Vote. Motion Passed 8-0.

#### RESOLUTION 2022-33

Clerk Note: Item 12, Amendment 78 Letter Of Intent was stricken from the Agenda.

#### **Council Comments**

Council Member Hawk thanked Director of Public Works, Tim Fournier for working through meter issues.

#### **Mayor Comments**

City Offices will be closed for Thanksgiving on Thursday, November 23 and Friday, November 24, 2022.

Encouraged citizens to shop local on Small Business Saturday, November 26, 2022.

Coffee with the Mayor will be on Saturday, December 3 at a location to be announced.

A Reception will be held for the four out-going Council Members on Tuesday, December 13 at 5:30 PM prior to the Council Meeting. Family and friends are invited.

An Orientation will be held for the new Council Members at a time to be announced.

#### Adjournment

Motion to Adjourn by Council Member Hawk, second by Council Member Meyer. Adjourned time: 7:28 PM. [YT 55:30]

[YT 56:15]

4



Financial Statements November 2022

2
C
e
ε.
ē
#
10
S
-
ž
a
Ċ.
i.
-
<u> </u>
G.
<i>C</i>
α
-
0
>
1
U



## General - Executive Summary Revenue & Expenditures November 2022

	e) Annual Budget Remaining		54 664,678	46 437,565	35) 59,702	86 50,559	55) 80,307	93) 336,278	94 296,757	11 (596,489)	664,678	3.015.495	24 308,433	46 157,719	230,374	34,881	46) 286,118	42 971,983	1,025,987	92 3,015,495	
Favorable	(Unfavorable) Variance		768,454	144,746	(10,535)	1,886	(18,355)	(138,393)	18,694	770,411	768,454	1,352,792	178,324	95,546	158,508	(2,605)	(13,446)	561,242	380,223	1,352,792	
	Actual YTD Total		16,532,907	6,550,171	530,298	578,775	663,113	2,038,343	3,488,653	2,683,553	16,532,907	16.936.938	1,252,883	588,354	632,022	474,946	3,308,645	3,956,914	6,723,176	16,936,938	(404,031)
	December		0																		
	November		1,476,819	710,868	37,636	53,775	46,749	176,741	320,528	130,523	1,476,819	1.326.065	(86,676)	53,613	63,861	39,966	315,855	380,305	559,140	1,326,065	150,755
	October		1,390,142	574,175	47,926	52,972	34,558	218,967	315,483	146,061	1,390,142	1.587.687	376,966	55,172	94,742	36,596	282,761	220,827	520,622	1,587,687	(197,545)
2	September		2,196,532	555,086	16,817	53,840	46,354	151,178	308,755	1,064,503	2,196,532	2 148 964	198,700	69,378	57,755	84,894	258,775	467,324	1,012,139	2,148,964	47,568
November 2022	August		1,305,953	546,022	49,182	52,682	38,059	171,132	311,606	137,269	1,305,953	1 712 981	144,992	53,718	53,706	34,584	327,892	304,665	793,423	1,712,981	(407,029)
2	July		1,460,435	596,543	84,026	51,457	111,738	178,766	314,122	123,782	1,460,435	1 565 623	109,045	52,295	52,574	34,910	526,244	309,480	481,075	1,565,623	(105,188)
	June		1,508,984	548,574	49,222	53,871	52,659	239,741	338,917	225,998	1,508,984	1 331 852	58.735	43,643	50,957	41,074	327,421	345,733	464,290	1,331,852	177,131
	May		1,724,896	760,616	42,406	53,969	45,344	210,839	334,597	277,126	1,724,896	1 322 962	63.330	44,457	53,894	38,013	321,966	344,191	457,110	1,322,962	401,934
	April		1,441,465	569,079	41,131	51,940	109,317	224,479	314,236	131,282	1,441,465	1 744 789	127.464	62,178	70,929	53,123	265,922	495,636	669,538	1,744,789	(303,324)
SIS	March		1,428,868	551,446	40,981	51,251	102,573	174,038	311,217	197,362	1,428,868	1319114	81.308	40,531	47,392	37,008	284,744	334,657	493,473	1,319,114	109,754
TRANSIS	February		1,266,447	540,525	49,843	51,421	47,909	140,980	309,903	125,865	1,266,447	1 232 23R	109.732	45,956	45,631	36,078	205,223	345,945	443,673	1,232,238	34,209
	January		1,332,368	597,236	71,128	51,599	27,852	151,482	309,288	123,782	1,332,368	1 644 663	69.286	67,412	40,580	38,699	191,841	408,151	828,693	1,644,663	(312.295)
	YTD Budget		15,764,453	6,405,425	540,833	576,890	681,468	2,176,736	3,469,959	1,913,142	15,764,453	18 289 730	1 431 206	683,900	790,529	467,341	3,295,199	4,518,156	7,103,399	18,289,730	(2.525.277)
	Annual Budget YT		17,197,585	6,987,736	590,000	629,334	743,420	2,374,621	3,785,410	2,087,064	17,197,585	10 057 433	1 561 316	746,073	862,396	509,826	3,594,763	4,928,897	7,749,163	19,952,433	(2.754.848)
		Revenues:	General	Administration	Community Development	Animal Control	Court	Parks	Fire	Police	Total Revenues	Control	Administration	Community Development	Animal Control	Court	Parks	Fire	Police	Total Expenditures	Excess (Deficit) of Revenues over Expenditures

## Street - Executive Summary Revenue & Expenditures

																Favorable	
	Annual Budget	YTD Budget	January February	February	March	April	May	June	July	August	September	October	November	December	Actual YTD Total	(Unfavorable) Variance	(Unfavorable) Annual Budget Variance Remaining
Revenues: Street	4,441,143	4,071,048	335,709	387,722	283,685	325,526	476,970	606,300	173,193	321,899	317,088	350,602	445,154		4,023,849	(47.199)	417,294
Total Revenues	4,441,143	4,071,048	335,709	387,722	283,685	325,526	476,970	606,300	173,193	321,899	317,088	350,602	445,154		4,023,849	(47,199)	417,294
Expenditures:																	
Street	6,729,965	6,169,135	352,954	341,029	307,124	317,437	371,691	522,598	246,814	223,834	264,216	558,703	400,062		3,906,461	2,262,673	2,823,503
Total Expenditures	6,729,965	6,169,135	352,954	341,029	307,124	317,437	371,691	522,598	246,814	223,834	264,216	558,703	400,062		3,906,461	2,262,673	2,823,503
Excess (Deficit) of Revenues over Expenditures	(2,288,822)	(2,288,822) (2,098,087)	(17,245)	46,693	(23,439)	8,090	105,279	83,702	(73,621)	98,065	52,872	(208,102)	45,092		117,388		



# Water/Wastewater - Executive Summary

Revenue & Expenditures

ATD

Annual	Remaining	2,570,825	(3,393,688)	1,180,768	(4,568)	353,338		756,813	10 522	26.102	717,446	209,628	29,290	116,569	1,056,395	19,951	5,259,475	243 996	8,446,189													
Favorable		(1,652,906)	3,401,579 (	(410,018)	17,068	1,355,724		511,557	(52 895)	2.247	503,497	149,169	12,797	94,932	327,312	10,118	4,692,991	210.040	6,461,766													2,127,164
	Actual YTD Total	8,444,210	3,488,388	8,068,232	154,568	20,155,397		2,186,257	750 487	260,163	1,849,937	515,888	168,617	143,076	7,692,605	98,049	1,538,331	163.477	15,366,884	4 788 513	C10001*	6,326,844 31%			375,628		110,749 4.196.829	5,685,866	2,922,915	3,633,012	8,620,000	20,653,337 42,189,697
	December Act					0													0	c		0			0					0		
	November	(43,973)	3,165,862	51,502	2,230	3,175,621		231,097	208 106	53,293	174,511	83,536	(28,373)	(185,301)	122,628	8,684	305,737	14,565	988,484	2 187 138	00110015	2,492,874 <b>79%</b>			(71.126)		27,289	35,281	116.24	100,180,2	30,000	<b>3</b> 0,333
	October	904,512	3,625	90,207	0	998,344		173,506	64 947	26,536	176,211	24,710	58,708	167,964	57,833	8,663	77,290	14,799	851,166	147.178		224,468 22%			32,374		27,171	35,129	116,24	41,901	30,000	00,000
	September	1,113,912	199,303	538,682	875	1,852,773		263,714	42 277	24,837	230,442	53,955	49,972	13,593	485,822	8,830	118,261	14,799	1,306,502	546.271		664,532 <b>36%</b>			52,860		27,171	35,129	42,917	441,054	30,000	20,233
	August	854,540	10,257	959,398	631	1,824,827		202,479	45.350	16,784	189,741	75,869	17,079	10,258	907,889	8,830	78,342	14,799	1,567,419	257.409		335,750 <b>18%</b>	unds 500/510		51,510		27,171	35,129	116,24	761 701	30,000	00,000
	July	894,396	7,700	956,853	150,411	2,009,360		188,036	62.760	14,956	166,471	43,390	383	18,666	905,343	8,830	196,028	14,799	1,619,662	389,698		585,726 29%	l shown only fi		51,510		27,171	35,129	116'74	004'+07	30,000	00,000
	June	826,177	49,284	955,874	203	1,831,539		185,339	63.239	22,959	174,659	40,812	10,934	54,086	954,923	8,830	298,050	14,799	1,828,628	2.911		300,961 16%	eviously it hac		952		27,171	35,129	116,24	(0000'201)	30,000	00000
	May	842,063	5,948	952,388	103	1,800,501		183,860	45.231	16,877	158,826	44,733	10,388	8,591	900,878	8,830	292,458	14,799	1,685,470	115.031		407,489 <b>22.63%</b>	o this page pr		51,510		27,171	35,129	116'74	2017	30,000	000'00
	April	745,937	5,259	969,150	60	1,720,406		244,360	57,533	30,980	134,491	29,620	10,406	13,815	917,641	9,138	61,206	15,030	1,524,221	196,186		257,392 <b>15%</b>	* Starting in January of 2021 all Enterprise related funds 500-606 were added to this page previously it had shown only funds 500/510		51,510		26,936	34,825	04 600	000'16	30,000	000,00
	March	799,565	20,911	527,677	27	1,348,179		157,870	51,668	15,666	150,424	40,822	32,113	11,832	476,168	9,138	54,413	15,030	1,015,144	333,035		387,448 <b>29%</b>	ed funds 500-6		51,510		26,936	34,825	116,34	100'077	30,000	000
	February	789,375	3,200	1,116,956	13	1,909,544		158,305	62,511	13,020	149,426	34,746	6,658	20,605	1,065,447	9,138	43,084	15,030	1,577,971	331,574		374,658 <b>20%</b>	nterprise relat		51,510		26,936	34,825	200 200	000'077	30,000	000
	January	717.704	17,039	949,544	16	1,684,302		197,690	46,864	24,255	144,733	43,694	350	8,967	898,034	9,138	13,462	15,030	1,402,219	282,084		295,546 <b>18%</b>	ary of 2021 all E		51,510		26,936	34,825	116.24	00+111	30,000	000
1.0	YTD Budget	10,097,115	86,808	8,478,250	137,500	18,799,674		2,697,814	697,592	262,410	2,353,434	665,056	181,414	238,008	8,019,917	108,167	6,231,322	373,517	21,828,650	(3,028,976)		3,202,346	starting in Janu			012 011	4,494,889	6,071,222 3 305 000	1 Hilitiae	Commo	8,950,000	44,316,860
	Annual Budget Y	11,015,035	94,700	9,249,000	150,000	20,508,735		2,943,070	761,009	286,265	2,567,383	725,516	197,906	259,645	8,749,000	118,000	6,797,806	407,473	23,813,073	(3,304,338)		3,493,468 17%	•				er	0.0000	Cavine in Total	advings in Lordi,	Franchise/Street	
	Revenues: An	Sales of Services	Misc Rev	Intergovernmental	Interest Rev/Reimb	Total Revenues	Expenditures:	Personnel Cost	Building & Ground Exp	Vehicle Expense	Supply Expense	Operations Expense	Professional Services	Miscellaneous	Intergovernmental	Bond Expense	Fixed Assets	Interest Expense	Total Expenditures	Excess (Deficit) of Revenues over Expenditures	Rev over Exp w/out	Fixed Assets %	ACA 11 103 506	(2019)	Bond Liabilities	Enterprise Water/WW	2011 500-0900-2907/2906 Water	2012 510-0000-2908/2909 WW	Added to or taken out of Counce in Total I Hilitiae	Governmental	ate	
		R50	R60	R62	20			E01	E10	E20	E30	E40	E55	E60	E62	E72	E80	E85									201	2012	107		2016	

			6.77%	%87.7	% C7.0	8.31%	0.58%	3.68%	3.11%	4.91%	7.85%	13.00%																											
	YTD Total	10,403,526	11,159,382	11,420,192	11,448,465	12,485,468	12,571,031	13,050,995	13,469,452	14,164,513	15,371,683	17,668,967		(17,668,967)	-100.00%		5,701,930	712,741	2.138.224	2.850.965	570.193	570 193	1 475 487	1 475 487	1 710 670	6/C'NT/'T	1/,101,/1	5,701,930	5,938,332	(236,402)									
	December	846,277	884,848	888,383	954,234	1,012,371	1,035,963	1,018,661	1,093,013	1,157,926	1,387,558	1,472,039		(1,472,039)	-100.00%		0	0	c					• <b>•</b>	<b>,</b>		-	0	494,861	(494,861) <u>=</u>		5,417							
	November	884,298	927,061	927,035	976,553	1,074,631	1,089,853	1,088,240	1,099,036	1,155,335	1,460,079	1,461,326	1,624,905	163,579	11.19%		541.635	67.704	203 113	270.817	CA 162	54163	125 400	125,403	107,000	162,490	1,624,905	541,635	494,861	46,774		5,417							
	October	888,881	943,937	958,546	971,548	1,120,300	1,084,466	1,111,557	1,056,462	1,243,134	1,330,458	1,442,486	1,546,075	103,589	7.18%		515.358	64.420	193 259	757 679	10110	51 526		120,040	120,040	154,608	1,546,075	515,358	494,861	20,497		5,417							
ax)	September	874,371	881,285	898,138	950,648	1,075,314	1,097,107	1,088,135	1,179,113	1,140,531	1,373,873	1,457,964	1,643,537	185,572	12.73%		547 846	68.481	205 442	200,570	10202	04'/00		130,961	106,051	164,354	1,643,537	547,846	494,861	52,985		5,417							
Use Tax (Three Cent Sales Tax)	August	882,602	970,081	985,949	963,548	1,118,196	1,068,443	1,105,701	1,240,049	1,257,197	1,434,834	1,567,875	1,659,393	91,518	5.84%		553 131	141 69		575, 102		515,00		138,283	138,283	165,939	1,659,393	553,131	494,861	58,270		5,417							
Three Cer	July	876,781	967,355	983,742	1,006,970	1,098,929	1,072,236	1,166,069	1,195,341	1,258,250	1,356,933	1,526,745	1,593,433	66,688	4.37%		531 144	66 303	1001	755,177	710,002	53,114 5318	4TT/CC	132,/86	132,/80	159,343	1,593,433	531,144	494,861	36,283		5,417							
Use Tax ( <sup>-</sup>	June	852,639	927,500	964,906	894,179	1,043,758	920,742	1,051,411	1,093,015	1,190,014	1.254.769	1.570,489	1,536,274	(34,215)	-2.18%		513 001	54.011		194,034	040'007	507,12	607'TC	128,023	128,023	153,627	1,536,274	512,091	494,861	17,230		5,417							
City Sales & I	May	882,126	1,029,730	1,006,764	1,033,766	1,103,469	1,135,189	1,129,225	1,245,252	1.205,192	1.259.760	1 663 928	1,607,146	(56,782)	-3.41%		C3E 71 C	EE GEA		200,095	000'/07	2/2/25 222	7/0/50	133,929	133,929	160,715	1,607,146	535,715	494,861	40,854		5,417							
City	April	789,903	893,549	922,534	903,239	956,557	976,896	987,020	939,761	1.027.608	1 086.993	1 149 770	1,298,432	148,662	12.93%		110 LCV	110'7C4	101.40	162,304	c04/917	43,281	43,281	108,203	108,203	129,843	1,298,432	432,811	494,861	(62,050)		5,417							
	March	750,597	805,450	866,467	808,370	817,653	885,470	966,327	969.264	1.043.677	1 085 494	1 323 761	1.351.358	27,597	2.08%	ic allocated for '		400,400	105,00	168,92U	977'577	45,045	45,045	112,613	112,613	135,136	1,351,358	450.453	494,861	(44,408)	vided by 12	5,417							
	February	1.036.222	1,067,401	1,087,258	1,021,873	1,162,729	1,202,594	1,291,007	1.295,841	1 323 467	1 157 716	1 648 783	1.718.945	70,662	4.29%	wede vet soles ve	במס כבי	785'7/C	570'T/	214,868	286,491	57,298	57,298	143,245	143,245	171,895	1,718,945	572,982	494.861	78,121	timate needed di	5,417							
	January	838.829	861,185	930,471	963,538	901,561	1,002,072	1.047,642	1 063 307	1 162 181	1 182 715		1 576 292	141,991	10.26%	2007 And Patricial Control of the second		508,/64	565,50	190,786	254,382	50,876	50,876	127,191	127,191	152,629	1,526,292	508 764	494.861	13,903	*below \$65000 estimate needed divided by 12	5,417							
		2011	2012	2013	2014	2015	2016	2017	2018	0102	0101	1202	2021	Difference			The chart below	1% GF	1/8 Parks	3/8 Fire	4/8 Band	Animal 10%	Parks 10%	Fire 25%	Police 25%	Street 30%	Total	Divided by 3	Rudeeted at	Diff.	*	Placeholder	for using	overage to	cover Animal	Control New	raciiity Desian SASK	over the year	

City of Bryant - Financial Statements

Page 4

S
F
ē
Ē
2
4
B
5
_
ð
5
C
pu
5
u.
÷
C
(Ja
5
B
4
0
>
5
Ū

November 2022



Updated 2/2/22

## **Governmental Funds Cash Reserves**

ANY							ACA 14-403-506
120 days cash = \$4.9M	M		Days			5	Liabilities/Donations
Funds: 001	Gen Operating Acct	5,998,110	147		Administration	0	1,808
002	Sales Tax Fund	3,236,547	79		Animal Control	332,899	41,015
005	Designated Tax	1,745,195	43	Designated Divided into Depts	Parks	216,920	0
		10,979,852	269	ſ	Fire	491,369	217
Springhill Fire Department (see details below)	details below)	(215,942)	-2	I	Police	704,007	31
Emergency Telephone Service (See details below)	ee details below)	(466,709)	-11		GF Totals	1,745,195	
Estimated to Exp with 2022 Approved Capital	proved Capital	(479,725)	-12				
Parks Projects left fr.2021 Open Air Canada and Master Plan \$50K	ida and Master Plan \$50K	(134,063)	ę				
Placeholder for General Ledger Software updated 6/20/22	updated 6/20/22	(186,975)	чγ				
		9,496,438	233	ĺ			

I

art March 19, 2018	\$ 182,562	Dogwood Augusta Cove Northlake Unfunded Cambridge Hilldale/Owen Crossing Loop Hanover Remington Rogers
371,629 243,518 148,438 New Position amount deducted manually, start March 19, 2018	466,709         Updated paid thru 8/21/2022         5284K owed on Consoles PO 2021004685         \$ 182,562	Budgeted Stormwater Projects include:       Dogwood         Augusta C       S646,424       Equipment - 5 major items       Northlake         \$567,387       Infrast- Storm and Regular       Northlake       Northlake         \$1,331,681,42       Projects (Multi Year)       1       1         \$740,170,45       Overlays       \$3,285,664       Total Capital
~ <b>~</b> ~	Ş	Budgeted \$646,424 Equipmer \$567,387 Infrast- St \$1,331,681.42 Projects ( \$740,170.45 Overlays \$3,285,664 Total Cap
le Service lanuary 1, 2022) 10-4650) \$10-5650)	eport ending date	267
Emergency Telephone Service Beginning Balance (as of January 1, 2022) 2022 Revenue (Act 001-0610-4650) 2022 Expenses (Act 001-0610-5650)	Current Balance as of this report ending date	3,099,619 607,089 3,706,708 3,285,664 866,368 1,093,446 (227,078)
\$ 185,216 \$ 48,296 \$ 17,570	\$ 215,942	h = \$1.6M updated 2/2/22 Coperating Acct Designated Tax Capital Stormwater Cap Cash Rolled Pos and Encumbrances Difference
Springhill Fire Department Summary Beginning Balance (as of January 1, 2022) 2022 Revenue (Act 001-0510-4152) 2022 Expenses (Act 001-0510-5XXX all)	Current Balance as of this report ending date	120 days cash = \$1.6M updated 2/2/22 080 Operating Ac 005 Designated T Capital 515 Stormwater Co Rolled Pos and Encumbra
nghill Fire ning Balance Revenue (Ac Expenses (A	: Balance as	Street Funds:

	Utility Cash Rese	Reserves	November 2022	2022
Updated 2/2/22 120 days cash = \$6.1M Funds: 500	Water Fund	8,284,337 *	Manually r	8,284,337 <mark>* Manually minus \$2mil transfer for Meters</mark>
	Wastewater Fund	(7,020,523)		
Added 11/2020 525 (Minimum Balance of \$996K)	Depreciation Fund	1,527,097 *	\$996K is o	1,527,097 * \$996K is one year's worth of ANRC Debt Payments
535/550/555	Impact Fee Funds	556,265		
		3,347,176	99	Water Infrastructure
				interconnection with Benton, removed \$8
Reserved - Fixed Assets Infrastructure 500-0900-5816	500-0900-5816	500,000	10	Main Cross Springhill Rd., removed \$800K
Reserved - Fixed Assets Equipment	500-0900-5821	120,000	2	440 \$40K Meters, plus tank mixers and valves
Reserved - Fixed Assets DeGray Agreen 500-0900-5822	1 500-0900-5822	117,000	2	60 rolled Pos
Reserved - Fixed Assets Equipment	510-0950-5810	733,000	14	500 Original Budget +rolled Pos
Reserved - Fixed Assets Infrastructure 510-0950-5816	510-0950-5816	2,762,281	54	Wastewater Infrastructure
		4,232,281	149	Northlake Forcemain, removed \$2498K
				600 Lift Stations
		Difference	-84	80 Areators at the WWTP
				431 CAO SSO's Ref 4, 8, 9
				443 CAO Eng. Ref 15, 16
				689 CAO SSES Ref 6
				520 PO carry overs
				2763 Original Budget + rolled Pos

City of Bryant - Financial Statements

10
ũ,
5
d)
ē
5
Ð
H
10
S
b.
Ci
5
B
č
17
4
5
G
>
5
LLL
f
0
>
÷

	General Fund	Sales Tax Fund Franchise Fees	ranchise Fees	Designated Tax Fund	ARPA Investments	Electronic Fund	Animal Control Donation	Act 1256 of Act 1809 of 1995 2001	Act 1809 of 2001	Park 1/8 Sales Tax	Act 833 0f 1991	Fire 3/8 Sales Tax
REVENUE Taxes - Sales Taxes - Sales Taxes - Property Licenses Permits & Fees Membership Fees Rental Fees Park Program Fees Park Program Fees Park Program Fees Fines & Forfeitures Sales of Services Miscellaneous Rev Intergovernmental Reimbursement Sale of Equipment Sale of Equipment Grant Revenue Grant Revenue Sponsorships Interest Revenue	Page One Balance Sheets General Govt Page Two Balance Sheet Public Safety Related Page Three Courts Related Page Four Street Related Page Five Govt Fixed Assets and Debt Page Six Enterprise Water and Wastewater Page Seven Enterprise Debt Page Eight Pooled Cash	ce Sheets Gener ce Sheet Public S rts Related Txed Assets and Txed Assets and M rise Water and M reprise Debt ed Cash	al Govt Safety Related I Debt Vastewater									
Total Revenue	0 Fund 001	0 Fund 002	0 Fund 003	0 Fund 005	0 Fund 007	0 Fund 010	0 Fund 020	0 Fund 030	0 Fund 031	0 Fund 045	0 Fund 051	0 Fund 055
<b>Expense</b> Personnel Cost Building & Ground Exp Vehicle Expense Supply Expense Pond Expense Fixed Assets Interest Expense Construction Projects	c	c	c	c	c	c	c	c	c	c	e	c
Total Expense			D	D	Э	D	0	0	0	0	0	0
Diff, pool vs. bank	14,537,103	(3,236,547)	(3,788,729)	(2,352,284)	2,116,758	369,418	(60,568)	3,092 2	(72,112)	(337,709)	(93,115)	(727,660)
999 pooled cash Diff br GL and BS	5,997,210 14 536 203	3,236,547	3,788,729 (3 788 729)	2,352,284	э с	324 994	60,568 (60 568)	0 0	72,112	337,709 /337,709)	93,115 /93 115/	727,660
Bank Recon GL Cash Balance	20,534,313	0	0	0	2,116,758	369,418	0	3,092	0	0	0	0
Balance sheet cash =	5,998,110	3,236,547	3,788,729	2,352,284	2,116,758	44,424	60,568	3,092	72,112	337,709	93,115	727,660
End Bank Stmt Bal	20.534.313	0	0	0	2.116.758	369 418	C	3 092	C	C	C	c
Out Stand Checks/drafts	356.944	0	0	0	C	324 994				о с		
Dep in Transit	(140,228)	0	0	0	0 0	0	00	0	0 0			0 0
GL on Bank Activity Rpt	20,317,597	0	0	0	2,116,758	44,424	0	3,092	0	00	0 0	0 0
Formula	14,319,487	(3,236,547)	(3,788,729)	(2,352,284)	0	0	(60,568)	0	(72,112)	(337,709)	(93,115)	(727,660)

00000 0 00	0 9,619 9,619 1,967 1,967 1,085 0 0	0     0     0     0       29,255     23,126     292,347       0     0     3,099,619       0     0     292,347       29,255     23,126     3,391,967       29,255     23,126     3,391,967       29,255     23,126     3,391,967       29,255     23,126     3,099,619       29,255     23,126     3,099,619       29,255     23,126     3,099,619       29,255     23,126     3,099,619       29,255     23,126     3,099,619       29,255     23,126     3,099,619

City of Bryant - Financial Statements

Page 8

S
ent
Ĕ
Ite
Sta
Cial
DUG
in
u.
jt.
yaı
B
of
lity
0

	Street Bond 2016 DSR FS	Stre Const Fund	Revenue Water	Water Operating	Stormwater Utility	Depreciation WW	Sub-Div Impact	Water Impact Impact WW	Impact WW St	Salem Royalty	W/WW Ref Rev Bds 2017 F Bd Fd FS	W/WW Ref Rev Bds 2017 DSR FS
REVENUE Taxes - Sales Taxes - Property Licenses Permits & Fees Membership Fees Rental Fees Park Program Fees Fines & Forfeitures Sales of Services Miscellaneous Rev Intergovernmental Reimbursement Sale of Equipment Donation Revenue Grant Revenue Sponsorships Interest Revenue												
Total Revenue Expense Personnel Cost Building & Ground Exp Vehicle Expense Supply Expense Bond Expense Fixed Assets Interest Expense Construction Projects	Fund 186	0 Fund 187	Eund Soo	5 0 0	Eund 515	0 Fund 525	0 Fund 535	Eund 550	Fund 555	Eund 560	Fund 604	5 Fund 606
Total Expense	0	0	0	0	0	0	0	0	0	0	0	0
Diff, pool vs. bank 999 pooled cash	327,388 0	3,986,656 0	(8,474,704) 10,284,337	7,095,387 (7,021,133)	(216,195) 866,368	(1,527,097) 1,527,097	(23,548) 23,548	(250,209) 250,209	(282,508) 282,508	00	569,370 0	264,350 0
Diff, br GL and BS	0 377 388	0 3 986 656	(8,474,704) 1 809 634	7,094,777	(216,195)	(1,527,097) 0	(23,548) 0	(250,209) 0	(282,508) 0	00	0	0 264 350
Balance sheet cash	327,388	3,986,656	10,284,337	(7,020,523)	866,368	1,527,097	23,548	250,209	282,508		569,370	264,350
End Bank Stmt Bal	327,388	3,986,656	1,603,633	74,254	650,172	0	0	0	0	0	569,370	264,350
Out Stand Checks/drafts	0	0	13,814	11,242	0	0	0	0	0	0	0	0
Dep in Transit GL on Bank Activity Rnt	327 388	0 3 986 656	(55,739) 1 645 558	0 63 012	0 650 172	0 0		0 0		0 0	0 569 370	0 264 350
Formula	0	0000	(8,638,780)	7,083,535	(216,195)	(1,527,097)	(23,548)	(250,209)	(282,508)	) 0	0	0

Fees venue cts e Exp		Totals	
Diff, pool vs. bank 999 pooled cash Diff, br GL and BS Bank Recon GL Cash Balance	233,511 0 233,511	12,508,271 26,067,199 716,624 38,575,470	
Balance sheet cash End Bank Stmt Bal Out Stand Checks/drafts Dep in Transit GL on Bank Activity Rpt Formula	233,511 233,511 233,511 233,511 233,511	0 37,858,846 38,369,469 708,079 (195,967) 37,857,357 (1,489)	

Bryant, AR							Balance Sheet Account Summary As of 11/30/2022	Balance Sheet ccount Summary As Of 11/30/2022
Category	001 - General Fund	002 - Sales Tax Fund	003 - Franchise Fees Fund	005 - Designated Tax Fund	007 - Investment Account	010 - Electronic Tax	045 - Park 1/8 SalesTax O & M	Total
Asset A01 Cach & Emilyalants	5 998 110 03	C8 212 26C C	C7 OCL 00L C					
A10 - Receivables	4,766.52	0.00	0.00	0.00	66./C/OTT/2	44,424.43	337,108.13 0.00	1/,8/4,561.10 4.766.52
A50 - Other Assets	0.00	0.00	0.00	0.00	0.00	-6,707.83	0.00	-6,707.83
Total Asset:	t: 6,002,876.55	3,236,546.82	3,788,728.63	2,352,284.47	2,116,757.99	37,716.60	337,708.73	17,872,619.79
Liability 101 - Current Liabilities	CU 408 CPC					03 315 50		
Total Liability:		0.00	0.00	0.00	0.00	37,716,60	000	330,620.62
Equity Q30 - Equity	6,114,002.67	2,977,861.69	3,072,294.67	2,095,185.15	2.162.388.00	00.0	305 382.22	16 777 114 40
Total Total Beginning Equity:	y: 6,114,002.67	2,977,861.69	3,072,294.67	2,095,185.15	2,162,388.00	0.00	305,382.22	16,727,114.40
Total Revenue	16,532,907.45	5,702,156.13	1,468,253.44	5,700,559.32	-116.51	0.00	712,764.51	30,116,524.34
Total Expense	16,936,937.59	5,443,471.00	751,819.48	5,443,460.00	45,513.50	0.00	680,438.00	29,301,639.57
Revenues Over/Under Expenses	-404,030.14	258,685.13	716,433.96	257,099.32	-45,630.01	0.00	32,326.51	814,884.77
Total Equity and Current Surplus (Deficit):	t): 5,709,972.53	3,236,546.82	3,788,728.63	2,352,284.47	2,116,757.99	0.00	337,708.73	17,541,999.17
Total Liabilities, Equity and Current Surplus (Deficit):	t): 6,002,876.55	3,236,546.82	3,788,728.63	2,352,284.47	2,116,757.99	37,716.60	337,708.73	17,872,619.79

12/3/2022 9:37:29 AM

Page 1 of 1

## Balance Sheet Account Summary As of 11/30/2022

NT	
	19
e C	
CILIE	

Bryant, AR

ACAM MALE								
Category	020 - Animal Control Donatio	051 - Act 833 of 1991 Fire	055 - Fire 3/8 SalesTax	061 - Act 918 of 1983 Police	062 - Act 988 of 1991 Emerg Veh	066 - Federal Drug Control	068 - State Drug Control	Total
Asset ADT - Cash & Fruitvalents	60,567.73	93,114.82	727,660.24	49,909.40	38,803.39	29,254.73	23,125.74	1,022,436.05
Total Asset:	60,567.73	93,114.82	727,660.24	49,909.40	38,803.39	29,254.73	23,125.74	1,022,436.05
Liability 101 - Current Liabilities	39,922.10	0.00	0.00	0.00	00.0	0.00	0.00	39,922.10
Total Liability:		0.00	0.00	0.00	0.00	0.00	00.0	39,922.10
Equity 030 - Equity	14,737.61	84,643.22	630,691.04	42,278.52	38,580.95	29,252.06	23,123.62	863,307.02
Total Total Beginning Equity:	14,737.61	84,643.22	630,691.04	42,278.52	38,580.95	29,252.06	23,123.62	863,307.02
Total Revenue	7,591.24	28,915.24	2,138,272.20	14,772.65	5,127.23	2.67	2.12	2,194,683.35
Total Expense	1,683.22	20,443.64	2,041,303.00	7,141.77	4,904.79	0.00	0.00	2,075,476.42
Revenues Over/Under Expenses	5,908.02	8,471.60	96,969.20	7,630.88	222.44	2.67	2.12	119,206.93
Total Equity and Current Surplus (Deficit):	20,645.63	93,114.82	727,660.24	49,909.40	38,803.39	29,254.73	23,125.74	982,513.95
Total Liabilities, Equity and Current Surplus (Deficit):	60,567.73	93,114.82	727,660.24	49,909.40	38,803.39	29,254.73	23,125.74	1,022,436.05



Balance Sheet Account Summary As of 11/30/2022

ARANS 12			
Category	030 - Act 1256 of 1995 Court	031 - Act 1809 of 2001 Court Auto	Total
Asset A01 - Cash & Equivalents Total Asset:	3,092.07 <b>3,092.07</b>	72,111.54 72,111.54	75,203.61 75,203.61
Equity Q30 - Equity	1.08	62,321.74	62.322.82
Total Total Beginning Equity:	1.08	62,321.74	62,322.82
Total Revenue Tatal Evonace	267,189.17 264 098 18	31,728.97 21 939 17	298,918.14
Revenues Over/Under Expenses	3,090.99	9,789.80	265/157.35 269,0157.35 125,880.79
Total Equity and Current Surplus (Deficit):	3,092.07	72,111.54	75,203.61
Total Liabilities, Equity and Current Surplus (Deficit):	3,092.07	72,111.54	75,203.61

## Account Summary As of 11/30/2022 **Balance Sheet**

Bryant, AR

Category		080 - Street Fun	186 - Street Bond 2016 DSR	185 - Street Bond 2016 DS	187 - 2016 Street Construction Fu	Total
Asset A01 - Cash & Equivalents	1	3,099,619.46	327,388.44	401,337.82	3,986,656.24	7,815,001.96
	Total Asset:	3,099,619.46	327,388.44	401,337.82	3,986,656.24	96:100,618,1
Liability 101 - Current Liabilities		-751.59	0.00	0.00	0.00	-751.59
	Total Liability:	-751.59	0.00	0.00	00.0	-751.59
Equity 030 - Equity		2,982,982.92	324,793.75	448,083.07	6,663,503.47	10,419,363.21
	Total Total Beginning Equity:	2,982,982.92	324,793.75	448,083.07	6,663,503.47	10,419,363.21

Loot - Current Liabilities	-751.59	0.00	00.00	0.00	-751.59
Total Liability:	-751.59	00.0	0.00	0.00	-751.59
Equity 030 - Equity	2,982,982.92	324,793.75	448,083.07	6,663,503.47	10,419,363.21
Total Total Beginning Equity:	2,982,982.92	324,793.75	448,083.07	6,663,503.47	10,419,363.21
Total Revenue	4,023,849.84	2,600.43	592,665.14	50,808.95	4,669,924.36
Total Expense	3,906,461.71	5.74	639,410.39	2,727,656.18	7,273,534.02
Revenues Over/Under Expenses	117,388.13	2,594.69	-46,745.25	-2,676,847.23	-2,603,609.66
Total Equity and Current Surplus (Deficit):	3,100,371.05	327,388.44	401,337.82	3,986,656.24	7,815,753.55
Total Liabilities, Equity and Current Surplus (Deficit):	3,099,619.46	327,388.44	401,337.82	3,986,656.24	7,815,001.96

Bryant, AR								Balance Sheet Account Summary As of 11/30/2022	nce Sheet it Summary As of 11/30/2022
Category	090 - Long Term Governmental Capital Asset Fund		110 - Special Redemp - 2016 S Bond	113 - Debt Service Reserve Fund	114 - 2016 Bond Fund	165 - Long Term Governmental Debt Fund	167 - 2022 Amend 78	700 - A/P Tax Commission	Total
Asset A01 - Cash & Equivalents A30 - Fixed Assets	0.00 37,106,690.04		8,023.33 0.00 0.00	742,409.38 0.00	2,638,758.65 0.00	00.0 00.0 0.00 2.170 816 64	401,677.62 0.00	233,510.70 0.00	4,024,379.68 37,106,690.04
Abu - Utiner Assets Total /	Total Asset: 37,106,690.04		8,023.33	742,409.38	2,638,758.65	3,179,816.64	401,677.62	233,510.70	44,310,886.36
Liability L01 - Current Liabilities L80 - Long Term Liabilities Total Liability:		0.00 0.00 <b>0.00</b>	0.00 0.00 <b>0.00</b>	0.00 0.00 <b>0.00</b>	59,153.00 0.00 <b>59,153.00</b>	0.00 49,416,841.60 <b>49,416,841.60</b>	0.00 0.00 0.00	0.00 0.00	59,153.00 49,416,841.60 <b>49,475,994,60</b>
Equity Q30 - Equity Total Total Beginning Equity:	36,605,011.26 36,605,011.26 36,605,011.26	1.26 1. <b>26</b>	293.30 <b>293.30</b>	742,409.38 742,409.38	1,060,019.53 <b>1,060,019.53</b>	-46,237,024.96 -46,237,024.96	0.00 <b>0.00</b>	232,440.21 <b>232,440.21</b>	-7,596,851.28 -7,596,851.28
Total Revenue Total Expense Revenues Over/Under Expenses	0.00 -501,678.78 <b>501,678.78</b>	н́ н́	,707,730.03 ,700,000.00 <b>7,730.03</b>	6,821.96 6,821.96 0.00	4,557,944.27 3,038,358.15 <b>1,519,586.12</b>	0.00 0.00 0.00	401,677.62 0.00 <b>401,677.62</b>	1,070.49 0.00 <b>1,070.49</b>	6,675,244.37 4,243,501.33 <b>2,431,743.04</b>
Total Equity and Current Surplus (Deficit): Total Liabilities, Equity and Current Surplus (Deficit):	eficit): 37,106,690.04 eficit): 37,106,690.04		8,023.33 8,023.33	742,409.38 742,409.38	2,579,605.65 2,638,758.65	-46,237,024.96 3,179,816.64	401,677.62 401,677.62	233,510.70 233,510.70	-5,165,108.24 44,310,886.36

12/8/2022 9:39:38 AM

Page 1 of 1

NT	
	2
C.	
CIT	

Bryant, AR

A REALINE D									
		500 - Water Fun	510 -	515 -	525 -	535 - Sub-Div	550 - Impact -	555 - Impact -	
Category			Wastewater Fun	Stormwater Utili	Depreciation - WW	Impact WW	Water	MM	Total
Asset									
A01 - Cash & Equivalents		10,284,337.33	-7,020,522.75	866,367.62	1,527,097.14	23,547.94	250,209.06	282,507.74	6,213,544.08
A10 - Receivables		590,342.54	125,544.48	00.00	0.00	0.00	0.00	0.00	715,887.02
A30 - Fixed Assets		14,584,327.62	18,470,916.56	1,274,336.73	0.00	0.00	0.00	0.00	34,329,580.91
A50 - Other Assets		0.00	120,946.09	00.00	0.00	0.00	0.00	0.00	120,946.09
	Total Asset:	25,459,007.49	11,696,884.38	2,140,704.35	1,527,097.14	23,547.94	250,209.06	282,507.74	41,379,958.10
Liability									
L01 - Current Liabilities		740,345.98	1,079,278.04	0.00	0.00	0.00	0.00	0.00	1,819,624.02
L80 - Long Term Liabilities		4,202,660.54	8,555,228.71	00.0	0.00	0.00	0.00	0.00	12,757,889.25
	Total Liability:	4,943,006.52	9,634,506.75	0.00	00.00	0.00	0.00	00.0	14,577,513.27
Equity		17.618.740.35	1.224.372.85	1.887.835.81	1.271.455.34	23,546.18	192.851.40	230,689.10	22,449,491.03
	Total Total Beginning Equity:	17,618,740.35	1,224,372.85	1,887,835.81	1,271,455.34	23,546.18	192,851.40	230,689.10	22,449,491.03
Total Revenue		14,059,398.04	4,593,837.14	606,237.85	255,641.80	1.76	57,357.66	51,818.64	19,624,292.89
Total Expense		11,162,137.42	3,755,832.36	353,369.31	0.00	0.00	0.00	0.00	15,271,339.09
Revenues Over/Under Expenses		2,897,260.62	838,004.78	252,868.54	255,641.80	1.76	57,357.66	51,818.64	4,352,953.80
Total Equiv	Total Equity and Current Surplus (Deficit):	20,516,000.97	2,062,377.63	2,140,704.35	1,527,097.14	23,547.94	250,209.06	282,507.74	26,802,444.83
Total Liabilities, Equit	Total Liabilities, Equity and Current Surplus (Deficit):	25,459,007.49	11,696,884.38	2,140,704.35	1,527,097.14	23,547.94	250,209.06	282,507.74	41,379,958.10



Bryant, AR

Balance Sheet Account Summary As of 11/30/2022

Category		604 - W/WW Ref Rev 2017 Bd Fr	606 - W/WW Ref Rev Bonds 2017 DSR	560 - Salem Royalty	Total
Asset A01 - Cash & Equivalents	Total Asset:	569,369.72 569,369.72	264,349.73 <b>264,349.73</b>	0.00 0.00	833,719.45 833,719.45
Equity Q30 - Equity		92,758.55	262,250.00	43,153.51	398,162.06
	Total Total Beginning Equity:	92,758.55	262,250.00	43,153.51	398,162.06
Total Revenue		529,002.67	2,099.73	1.79	531,104.19
Total Expense		52,391.50	0.00	43,155.30	95,546.80
Revenues Over/Under Expenses		476,611.17	2,099.73	-43,153.51	435,557.39
Total Equity ar	Total Equity and Current Surplus (Deficit):	569,369.72	264,349.73	0.00	833,719.45
Total Liabilities, Equity ar	Total Liabilities, Equity and Current Surplus (Deficit):	569,369.72	264,349.73	0.00	833,719.45

Bry

3ryant, AR

### Balance Sheet Account Summary As of 11/30/2022

999 - Pooled Cash 26,067,199.34 536.55 26,067,735.89 26,067,735.89	Total	26,067,199.34 536.55	26,067,735.89	26,067,735.89 26,067,735.89
otal Asset: al Liability:	999 - Pooled Cash	26,067,199.34 536.55	Total Asset: 26,067,735.89	26,067,735.89           Total Liability:         26,067,735.89

A01 - Cash & Equivalents A50 - Other Assets

Category

Asset

Liability L01 - Current Liabilities

	Bryant, AR				For Fis	Budget Report Account Summary For Fiscal: 2022 Period Ending: 11/30/2022	Budget Report Account Summary Period Ending: 11/30/2022	: <b>port</b> mary <sup>30/2022</sup>
TREASES		Original	Current	Period	Fiscal		Variance Favorable	Percent
Fund: 001 - General Fund Department: 0100 - Administration	nistration	lotal Budget	lotal Budget	Activity	Activity	Encumbrances	(Unfavorable) Remaining	Remaining
кеvепие Category: R15 - Taxes - Property 001-0100-4150 001-0100-4151 Saline Saline	- <b>Property</b> State Turnback Saline County Treasurer	308,400.00	308,400.00	19,920.03	288,336.54	0.0	-20,063.46	6.51 %
	Category: R15 - Taxes - Property Total:	872,400.00	872,400.00	186,840.28	938,827.21	0.00	66,427.21	7.61%
Category: R60 - Miscellaneous Revenue 001-0100-4600 Miscellaneous	ilaneous Revenue Miscellaneous Revenue	1,000.00	1,000.00	0.00	7.456.28	00.0	6.456.28	745.63 %
	Category: R60 - Miscellaneous Revenue Total:	1,000.00	1,000.00	0.00	7,456.28	0.00	6,456.28	645.63%
Category: R62 - Intergovernmental Tsfrs 001-0100-4627 Xfer from Sales	governmental Tsfrs Xfer from Sales Tax	5,938,336.00	5,938,336.00	494,861.00	5,443,471.00	0.00	-494,865.00	8.33 %
6794-00T0-T00	Xter Franchise Lax	175,000.00	175,000.00	29,166.68	160,416.66	0.00	-14,583.34	8.33 %
- 100	Category: R62 - Intergovernmental Tsfrs Total:	6,113,336.00	6,113,336.00	524,027.68	5,603,887.66	0.00	-509,448.34	8.33%
Category: K85 - Interest Kevenue 001-0100-4850	ist kevenue Interest Revenue	1,000.00	1,000.00	00.0	0.00	0.00	-1,000.00	100.00 %
	Category: R85 - Interest Revenue Total:	1,000.00	1,000.00	0.00	0.00	0.00	-1,000.00	100.00%
	Revenue Total:	6,987,736.00	6,987,736.00	710,867.96	6,550,171.15	00.0	-437,564.85	6.26%
Expense Category: E01 - Personnel Expense	nnel Expense							
001-0100-5000	Salary Expense	1,024,376.92	1,012,376.92	72,532.17	922,826.05	0.00	89,550.87	8.85 %
001-0100-5001	Elected Off. 2009-24,2011-27	339,956.00	339,956.00	26,986.80	237,286.48	0.00	102,669.52	30.20 %
001-0100-5005	SWB Reimbursement	-1,156,165.00	-1,156,165.00	-246,648.21	-1,059,817.02	0.00	-96,347.98	8.33 %
0105-0010-100	Overtime Expense	5,000.00	5,000.00	300.97	5,954.52	0.00	-954.52	-19.09 %
001-0100-2020	LICA EXPENSE LINemployment Expense	1 080 00	1 080 00	1,492.37	88,004.36 AAA 20	0.00	16,333.76	15.65 %
001-0100-5025	Worker's Comp Expense	1.600.00	1,600.00		90 050	0.0	10.000	04.22.%
001-0100-5030	APERS Expense	200,358.15	200,358.15	14,916.52	173,390.07	0.00	26,968.08	13.46 %
001-0100-5040	Health Insurance Expense	134,543.36	134,543.36	10,535.28	104,913.71	0.00	29,629.65	22.02 %
001-0100-5042	Employee Assistance Program	4,500.00	4,500.00	985.88	3,943.52	985.88	-429.40	-9.54 %
001-0100-5050	Physical & Drug Screen Exp	800.00	800.00	0.00	251.34	0.00	548.66	68.58 %
001-0100-5054	Bring Your Own Device - Phone	0.00	300.00	0.00	125.00	0.00	175.00	58.33 %
001-0100-5055	Uniform Expense	400.00	400.00	0.00	00.00	0.00	400.00	100.00 %
001-0100-505/	Vehicle Allowance	6,000.00	6,000.00	0.00	5,076.72	0.00	923.28	15.39 %

Page 1 of 72

Budget Report					Ŧ	For Fiscal: 2022 Period Ending: 11/30/2022	riod Ending: 11	/30/2022
		Original Total Budget	Current Total Budget	Period Activity	Fiscal Activity	Encumbrances	Variance Favorable (Unfavorable)	Percent Remaining
		21 350 00	21 350 00	603.01	15.674.93	0.00	5,675.07	26.58 %
	Iraver & Iraninis coperioe Training Aids	500.00	500.00	0.00	0.00	0.00	500.00	100.00 %
	Travel & Training - Mavor	9.706.00	9,706.00	0.00	669.93	0.00	9,036.07	93.10 %
001-0100-5063	Travel & Training - City Clerk	1.000.00	1,000.00	0.00	335.00	0.00	665.00	66.50 %
001-0100-5065	First Aid Expense	100.00	100.00	0.00	00.00	0.00	100.00	100.00 %
	Category: E01 - Personnel Expense Total:	699,443.55	687,743.55	-112,283.67	499,563.46	985.88	187,194.21	27.22%
Category: E10 - Building & Grounds Exp	& Grounds Exp							
001-0100-5102	Repairs & Maint - Building	5,000.00	13,232.65	1,243.86	5,458.67	1,170.00	6,603.98	49.91 %
001-0100-5104	Repairs & Maint - Grounds	5,500.00	5,500.00	982.78	9,661.66	700.00	-4,861.66	-88.39 %
001-0100-5110	Utilities - Electric	8,400.00	8,400.00	466.31	5,256.97	0.00	3,143.03	37.42 %
001-0100-5111	Utilities - Gas	1,000.00	1,000.00	18.44	913.41	0.00	86.59	8.66 %
001-0100-5112	Utilities - Water	750.00	750.00	69.32	811.65	0.00	-61.65	-8.22 %
001-0100-5115	Com Exp - Tel Landline.Interne	8,640.24	8,640.24	403.96	7,943.39	330.00	366.85	4.25 %
001-0100-5116	Communication Exp - Cellular	7,440.00	7,440.00	765.25	6,945.32	0.00	494.68	6.65 %
001-0100-5120	Insurance - Property	4,136.00	4,136.00	5,341.63	5,341.63	0.00	-1,205.63	-29.15 %
001-0100-5130	Sanitation	1,080.00	1,080.00	0.00	873.34	86.25	120.41	11.15 %
001-0100-5142	Janitorial Supplies and Main	4,500.00	4,500.00	607.46	6,386.84	1,290.00	-3,176.84	-70.60 %
001-0100-5145	Tools	1,000.00	1,000.00	0.00	00.00	0.00	1,000.00	100.00 %
	Category: E10 - Building & Grounds Exp Total:	47,446.24	55,678.89	9,899.01	49,592.88	3,576.25	2,509.76	4.51%
Category: E20 - Vehicle Expense	cxpense							
001-0100-5200	Fuel Expense	1,500.00	1,500.00	0.00	617.67	330.00	552.33	36.82 %
001-0100-5212	Service & Repair - Equipment	1,000.00	1,000.00	0.00	318.41	0.00	681.59	68.16 %
001-0100-5225	Insurance Expense - Vehicle	1,500.00	1,500.00	0.00	171.50	00.0	1,328.50	88.57 %
	Category: E20 - Vehicle Expense Total:	4,000.00	4,000.00	0.00	1,107.58	330.00	2,562.42	64.06%
Category: E30 - Supply Expense	xpense							10.00.00
001-0100-5300	Supplies - Office	4,500.00	6,500.00	37.69	8,405.74	165.00	-2,070.74	-31.86 %
001-0100-5334	Supplies - Volunteer	2,000.00	2,000.00	00.0	1,443.60	0.00	556.40	27.82 %
001-0100-5350	Postage Expense	3,000.00	1,300.00	0.00	1,573.05	208.77	-481.82	-37.06 %
	Category: E30 - Supply Expense Total:	9,500.00	9,800.00	37.69	11,422.39	373.77	-1,996.16	-20.37%
Category: E40 - Operations Expense	ons Expense							
001-0100-5480	Dues & Subscriptions	58,800.00	63,800.00	0.00	71,397.02	00.00	-7,597.02	-11.91 %
001-0100-5505	Mayor's Expense	13,500.00	13,500.00	66.54	7,912.84	78.95	5,508.21	
001-0100-5506	City Clerk Expense	7,100.00	7,100.00	544.58	3,218.08	3,044.43	837.49	
001-0100-5510	Meeting Expense	500.00	500.00	00.00	11.02	00.00	488.98	
001-0100-5535	Sales Tax Expense	2,500.00	2,500.00	493.68	2,851.63	0.00	-351.63	-14.07 %
	Category: E40 - Operations Expense Total:	82,400.00	87,400.00	1,104.80	85,390.59	3,123.38	-1,113.97	-1.27%
Category: E55 - Professional Services	onal Services						000	
001-0100-5550	Prof Services - Acctg & Audit	12,750.00	12,750.00	00.0	12,750.00	0.00		
001-0100-5553	Prof Services - Advertising	7,500.00	7,500.00	0.00	4,487.53	0.00	3,012.47	40.17 %
001-0100-5583	Prof Services - Legal	10,400.00	20,400.00	468.28	14,038.22	3,000.00	3,361./8	10.48 %

Page 2 of 72

Budget Report					ш	For Fiscal: 2022 Period Ending: 11/30/2022	eriod Ending: 11	/30/2022
		Original Total Budget	Current Total Budget	Period Activity	Fiscal Activity	Encumbrances	Variance Favorable (Unfavorable)	Percent Remaining
001-0100-5586	Prof Services - Other	16,440.00	83,440.00	1,359.31	44,766.24	11,375.00	27,298.76	32.72 %
001-0100-5588	Prof Services - Legal Notices	2,500.00	2,500.00	0.00	0.00	0.00	2,500.00	100.00 %
001-0100-5589	Prof Services - Printing	100.00	100.00	0.00	296.66	0.00	-196.66	-196.66 %
	Category: E55 - Professional Services Total:	49,690.00	126,690.00	1,827.59	76,338.65	14,375.00	35,976.35	28.40%
Category: E60 - Miscellaneous Expense	aneous Expense							
001-0100-5600	Miscellaneous Expense	100.00	12,999.19	22.25	14,324.81	0.00	-1,325.62	-10.20 %
001-0100-5608	Software - New & Renewals	13,520.00	13,520.00	1,995.00	3,874.31	0.00	9,645.69	71.34 %
	Category: E60 - Miscellaneous Expense Total:	13,620.00	26,519.19	2,017.25	18,199.12	0.00	8,320.07	31.37%
Category: E68 - Donation Expense	on Expense							
001-0100-5680	Boys and Girls Club Contract	50,000.00	50,000.00	0.00	50,000.00	0.00	0.00	0.00 %
001-0100-5681	Sr. Adults Contract	30,000.00	30,000.00	-3,771.53	30,000.00	0.00	0.00	0.00 %
001-0100-5682	Historic Society Contract	10,000.00	10,000.00	0.00	10,000.00	0.00	0.00	0.00 %
	Category: E68 - Donation Expense Total:	90,000,06	90,000.00	-3,771.53	90,000,00	0.00	0.00	0.00%
Category: E80 - Fixed Assets	ssets							
001-0100-5806	Fixed Assets - Buildings	0.00	13,500.00	0.00	13,500.00	0.00	0.00	0.00 %
	Category: E80 - Fixed Assets Total:	0.00	13,500.00	0.00	13,500.00	0.00	0.00	0.00%
Category: E85 - Interest Expense	t Expense							
001-0100-5850	Interest Expense	0.00	1,400.00	0.00	00.00	0.00	1,400.00	100.00 %
	Category: E85 - Interest Expense Total:	0.00	1,400.00	0.00	00.00	0.00	1,400.00	100.00%
	Expense Total:	996,099.79	1,102,731.63	-101,168.86	845,114.67	22,764.28	234,852.68	21.30%
	Department: 0100 - Administration Surplus (Deficit):	5,991,636.21	5,885,004.37	812,036.82	5,705,056.48	-22,764.28	-202,712.17	3.44%
Department: 0110 - Information Technology	ation Technology							
Expense								
Category: E01 - Personnel Expense	nel Expense							
001-0110-5060	Travel & Training Expense	6,000.00	6,000.00	0.00	3,960.00	0.00	2,040.00	34.00 %
	Category: E01 - Personnel Expense Total:	6,000.00	6,000.00	0.00	3,960.00	0.00	2,040.00	34.00%
Category: E60 - Miscellaneous Expense	aneous Expense							
001-0110-5604	Hardware - New & Renewals	36,500.00	56,500.00	692.13	51,123.61	1,965.78	3,410.61	6.04 %
001-0110-5606	IT Projects & Labor	20,000.00	26,000.00	0.00	25,801.34	0.00	198.66	0.76 %
001-0110-5608	Software - New & Renewals	53,075.00	53,075.00	8,003.13	114,784.94	00.0	-61,709.94	-116.27 %
001-0110-5610	Website	8,000.00	39,275.00	0.00	39,378.73	00.0	-103.73	-0.26 %
001-0110-5612	IT Tools & Supplies	1,000.00	1,000.00	0.00	479.64	00.0	520.36	52.04 %
001-0110-5614	Copiers & Maintenance	22,800.00	24,800.00	2,461.87	20,186.95	2,400.00	2,213.05	8.92 %
	Category: E60 - Miscellaneous Expense Total:	141,375.00	200,650.00	11,157.13	251,755.21	4,365.78	-55,470.99	-27.65%

Page 3 of 72

Construction         Construction<	Budset Report				Ľ	For Fiscal: 2022 Period Ending: 11/30/2022	sriod Ending: 11/	30/2022
Total budget		Original	Current	Period	Fiscal		Variance Favorable	Percent
CB0         Total Access         C00         200,0000         0.00         107,344.66         5,705.51         5,795.31           First First Access         Company (Bit - Lightimit)         Company (Bit - Lightimit) <thcompan< th=""><th></th><th>Total Budget</th><th>Total Budget</th><th>Activity</th><th>Activity</th><th>Encumbrances</th><th>(Untavorable)</th><th>emaining</th></thcompan<>		Total Budget	Total Budget	Activity	Activity	Encumbrances	(Untavorable)	emaining
Current Summary Control         Current Sum	r: E80 - Fixed Asse	0.00	200,000.00	0.00	107,394.86	87,025.61	5,579.53	2.79 %
Dependent tende         Expense forait         17,35,30         406,650,00         11,37,13         56,110,07         91,391,39         47,851,46           Department 0110-Information Technology Totai:         347,355,00         406,650,00         11,137,13         363,110,07         91,391,39         47,851,46           D30< Parameter 0110-Information Technology Totai:         347,355,00         366,000         11,137,13         363,110,07         91,391,39         47,851,46           C100< Expense Fornits & Fea:         Calcented         Calcented         369,000         9,490,03         9,490,03         91,301,39         47,851,46           C100< Expense Fornits & Fea:         Calcented         Calcented         0,00         8,000,00         50,001         10,000,00         1,900,33           C101         Expense Fornits & Fea:         0,00         8,000,00         53,000         0,000         2,900,33         10,000         1,900,31         10,000         1,900,31         10,000         1,900,31         10,000         1,900,31         10,000         1,900,31         10,000         1,900,31         10,000         1,900,31         1,900,31         1,900,31         1,900,31         1,900,31         1,900,31         1,900,31         1,900,31         1,900,31         1,900,31         1,900,31	בואבת אסטכנט - בקמולוויכויר	0.00	200,000.00	00.0	107,394.86	87,025.61	5,579.53	2.79%
Depertment         Depertment         17,37,50         406,60.00         1,157,13         36,110.07         91,391.39         -1730.35         1730.35         1730.35         1730.35         1730.35         1730.35         1730.35         1730.35         1730.35         1353.10         1,353.10         1,353.10         1,353.10         1,353.10         1,353.10         1,353.10         1,353.10         1,353.10         1,353.10         1,353.10         1,353.10         1,353.10         1,373.10         1,333.10         1,333.10         1,333.10         1,333.10         1,333.10         1,333.10         1,333.10         1,333.10         1,333.10         1,333.13         1,333.13         1,333.13         <	Expense Total:	147,375.00	406,650.00	11,157.13	363,110.07	91,391.39	-47,851.46	-11.77%
0120 - Planning & Devolopment       010       640000       9,69013       10,5700.25       010       41,700.25         1120 - Takes - Salet       Accolo Sissi Tax Collected       0.00       64,00000       9,69013       10,5700.25       010       41,700.25         1120 - Liteness Permits & Fee       Consport R10 - Takes - Salet       0.00       64,00000       5,900.03       10,5700.25       0.00       41,700.25         1120 - Liteness Permits & Fee       0.00       8,000.00       5,900.00       10,000.00       0.00       41,700.35       0.00       41,700.3	Department: 0110 - Information Technology Total:	147,375.00	406,650.00	11,157.13	363,110.07	91,391.39	-47,851.46	-11.77%
• R10 - Taxes - Salet         0.0         64,000.00         9,90.03         165,700.25         0.00         4,700.25           Areiord Salet Tax Collected         Category R10 - Taxes - salet Total         0.00         64,000.00         9,90.03         105,700.25         0.00         4,700.25           R200 Literase Permits & Fees         Category R10 - Taxes - salet Total         0.00         8,000.00         52,00         10,500.25         0.00         4,770.25           R200 Literase Permits & Fees         0.00         15,000.00         55,000         10,500.00         25,000         10,600.00         4,500.00 <t< td=""><td>Department: 0120 - Planning &amp; Development</td><td></td><td></td><td></td><td></td><td></td><td></td><td></td></t<>	Department: 0120 - Planning & Development							
Alconel State Tax Collected         0.00         64,000.00         9,490.03         105,700.25         0.00         4,470.035         105,700.25         0.00         4,470.035         105,700.25         0.00         4,400.03         105,700.25         0.00         4,400.03         105,700.25         0.00         4,400.03         105,700.25         0.00         4,400.03         105,700.25         0.00         4,400.03         105,700.25         0.00         4,400.03         105,700.25         0.00         4,400.03         105,700.25         0.00         4,400.03         105,700.25         0.00         4,400.03         105,700.25         0.00         4,400.03         105,700.25         0.00         4,400.03         105,700.25         0.00         4,400.03         105,700.25         0.00         4,400.03         105,700.25         0.00         4,500.03         105,700.25         0.00         4,500.03         105,700.15         105,700.15         105,700.15         105,700.15         105,700.15         105,700.15         105,700.15         106,700.15         106,700.15         106,700.15         106,700.15         106,700.15         106,700.15         106,700.15         106,700.15         106,700.15         106,700.15         106,700.15         106,700.15         106,700.16         106,700.15         106,700.16	revenue Category: R10 - Taxes - Sales							
rR00-Licenses Permits & Fess       000       8,00000       620.91       10,506.53       0.00       2,506.53       1         Amew/Resoning Feess       0.00       2,500.00       72.59       69.065.55       0.00       -4,460.00         Amew/Resoning Feess       0.00       9,000.00       3,187.34       89.355.10       0.00       -4,460.00         Busineesi leternieell semilis       0.00       9,000.00       3,187.34       89.355.10       -26.06.3       1,460.00         Motile Horme Familis       0.00       9,000.00       3,187.34       89.355.10       -26.05.3       89.455.00       1,705.66         Motile Horme Familis       0.00       0.000       0,000.00       3,172.24       89.355.10       -26.05       1,705.66         New Commercal Familis       0.00       0.000       0,000.00       3,775.27       0.00       1,475.66       2,705.73       3       3,743.74       0.00       -1,450.00       2,745.74       3,716.44       7       7       1,455.00       2,745.74       3,716.44       7       7       1,455.00       2,745.74       0.00       -1,745.00       2,716.73       3,714.44       7       7       1,455.00       2,716.73       3,714.44       7       7       1,455.00       2,716.7	Alcohol Sales Tax Collecte	0.00	64,000.00 64,000.00	9,490.03 9,490.03	105,700.25 105,700.25	0.00	41,700.25 41,700.25	165.16 % 65.16%
$ \begin{array}{c c c c c c c c c c c c c c c c c c c $								
Amer/Reconnic free         000         2,500,000         7,52,50         9,085,25         0.00         9,166,00         9,165,55         0.00         9,166,15         2           Durines (Increases         0.00         1,000,000         7,22,50         9,085,25         0.00         -1,060,00         85,060         9,165,35         0.00         -1,050,66         1,060,00         7,25,30         9,085,35         0.00         -1,050,66         1,050,66	/: K2U - LICENSES P	0.00	8.000.00	620.91	10,508.53	0.00	2,508.53	131.36 %
$ \begin{array}{cccccccccccccccccccccccccccccccccccc$		0.00	2,500.00	250.00	1,040.00	0.00	-1,460.00	58.40 %
Commental Remuts         0.00         4,50.00         513.51.3         313.51.5         0.00         4,65.55         2         0.00         4,65.55         2		0.00	150,000.00	762.50	69,085.25	0.00	-80,914.75	53.94 %
Electrical Permits     0.00     90,000.00     31,37.34     88,244,94     0.00     1,705.05       HACR Permits     0.00     50,000.00     4,317.34     88,249,4     0.00     4,695.50       New Commercial Permits     0.00     50,000.00     4,572.37     0.00     4,555.00     1,056.20       New Commercial Permits     0.00     50,000.00     1,272.85     8,597.37     0.00     4,555.00       Permits     0.00     50,000.00     3,375.24     4,613.06     7000     2,726.53       Permits     0.00     4,000.00     1,020.00     3,726.57     0.00     2,726.53       Residential Building Permits     0.00     4,000.00     1,020.00     2,756.70     7,000     2,765.34       Residential Building Permits     0.00     1,000.00     1,020.00     1,020.00     2,755.70     0.00     7,74.55       Sintiation License     0.00     1,000.00     1,500.00     0.00     2,755.74     0.00     7,74.55       Sintiation License     0.00     3,500.00     1,500.00     3,37.63     0.00     1,74.55       Sintiation Permits     Storage Building Permits     0.00     3,500.00     1,000     1,74.55       Sintiation Permits     Storage Building Permits     0.00     3,500.00     1		0.00	4,500.00	850.00	9,163.95	0.00	4,663.95	203.64 %
HVACK Permits         0.00         S000000         14,112.80         555,110         286.58         8,065,50         0         4,555,00         4,556,00         4,550,00         4,550,00         4,550,00         4,550,00         4,550,00         4,550,00         4,550,00         4,550,00         4,550,00         4,550,00         4,550,00         4,550,00         4,5		0.00	00.000,00	3,187.84	88,294.94	0.00	-1,705.06	1.89 %
$ \begin{array}{cccccccccccccccccccccccccccccccccccc$		0.00	50,000.00	14,212.80	58,351.10	-286.58	8,064.52	116.13 %
New Commercial Permits         0.00         60,000.00         1,687.50         4,572.37         0.00         1,402.65         3           Pumbing/Gas Inspections         0.00         0.00         0.000         0.000         0.1402.76         0.00         1,402.65         0.00         1,402.65         0.00         2,726.62         0.00         2,726.62         0.00         2,726.62         0.00         2,726.62         0.00         2,726.62         0.00         2,726.62         0.00         2,726.62         0.00         2,726.62         0.00         2,726.62         0.00         2,726.62         0.00         2,726.63         0.00         2,726.53         0.00         0.00         2,726.53         0.00         0.00         2,726.53         0.00         0.00         2,726.53         0.00         0.00         2,726.53         0.00         0.00         2,746.56         0.00         0.00         2,746.56         0.00         0.00         2,746.56         0.00         0.00         2,746.56         0.00         0.00         2,746.56         0.00         0.00         2,746.59         0.00         0.00         2,746.59         0.00         0.00         2,746.59         0.00         0.00         2,746.59         0.00         0.00         2,746.79 <td></td> <td>0.00</td> <td>1,500.00</td> <td>50.00</td> <td>6,055.00</td> <td>0.00</td> <td>4,555.00</td> <td>403.67 %</td>		0.00	1,500.00	50.00	6,055.00	0.00	4,555.00	403.67 %
$ \begin{array}{cccccccccccccccccccccccccccccccccccc$		0.00	60,000.00	1,687.50	45,972.37	0.00	-14,027.63	23.38 %
Pumbing/Gas Inspections         0.00         5,000.00         3,375.24         4,613.06         -70.00         5,5654           Re-Inspections Fees         0.00         4,300.00         455.00         4,501.306         -70.00         -5,5654           Re-Inspections Fees         0.00         3,500.00         102.81         84,613.06         -70.00         -5,5650           Re-Inspections Fees         0.00         3,500.00         102.81         0.00         -70.00         -75.00         -70.00         -745.00         -775.00         -775.00         -775.00         -774.22           Sign Permits         Re-induction Permits         0.00         1,000.00         150.00         75.00         0.00         -775.00         0.00         -775.00         -775.00         0.00         -775.00         0.00         -775.00         0.00         -775.00         0.00         -775.00         0.00         -775.00         0.00         -775.00         0.00         -775.00         0.00         0.00         -775.00         0.00         0.00         -774.22         0.00         0.00         0.00         0.00         0.00         0.00         0.00         0.00         0.00         0.00         0.00         0.00         0.00         0.00         0.		0.00	1,000.00	1,020.00	3,720.62	0.00	2,720.62	372.06 %
Re-Inspections fees         0.00         4,300.00         4,55.00         4,100.00         -35.00         -37.50         -37.50         -37.50         -37.50         -37.50         -37.50         -37.50         -37.50         -37.50         -37.50         -37.50         -37.50         -37.50         -37.50         -37.50         -37.53         -37.63		00.00	50,000.00	3,376.24	44,613.06	-70.00	-5,456.94	10.91 %
Residential Building Permits         0.00         4,000.00         1,028.16         30,514.37         0.00         -9,456.33           Residential Remodel Permits         0.00         3,500.00         0.00         7,5500         0.00         -774.22           Sinitation License         0.00         5,500.00         0.00         7,195.00         0.00         -174.25           Sing Permits         0.00         5,000.00         1,500.00         0.00         1,550.00         0.00         -175.00           Sing Permits         0.00         5,000.00         15.00         0.00         7,195.00         0.00         -175.00           Sing Permits         0.00         1,000.00         15.00         0.00         1,500.00         0.00         -1,55.00         0.00         -1,55.00         0.00         -1,55.00         0.00         -1,55.00         0.00         -1,55.00         0.00         -1,55.00         0.00         -1,55.00         0.00         -1,55.00         0.00         -1,55.00         0.00         -1,55.00         0.00         -1,55.00         0.00         -1,55.00         0.00         -1,55.00         0.00         -1,55.00         0.00         -1,55.00         0.00         -1,55.00         0.00         -1,55.00         0.00 </td <td></td> <td>0.00</td> <td>4,300.00</td> <td>455.00</td> <td>4,130.00</td> <td>-35.00</td> <td>-205.00</td> <td>4.77 %</td>		0.00	4,300.00	455.00	4,130.00	-35.00	-205.00	4.77 %
Residential Remodel Permits         0.00         3,500.00         0.00         2,75.78         0.00         -774.20           Sign Permits         0.00         5,500.00         70.00         7,15.00         0.00         -175.00         0.00         -175.00         0.00         -175.00         0.00         -175.00         0.00         -175.00         0.00         -175.00         0.00         -175.00         0.00         -175.00         0.00         -175.00         0.00         -175.00         0.00         -175.00         0.00         -175.00         0.00         -175.00         0.00         -175.00         0.00         -55.00         0.00         -55.00         0.00         -175.00         0.00         -175.00         0.00         -175.00         0.00         -175.00         0.00         -175.00         0.00         -175.00         0.00         -175.00         0.00         -175.00         0.00         -175.00         0.00         -175.00         0.00         -175.00         0.00         -175.00         0.00         -175.00         0.00         -175.00         0.00         -175.00         0.00         -175.00         0.00         -175.00         0.00         -175.00         0.00         -175.00         0.00         0.00         0.0		0.00	40,000.00	1,028.16	30,514.37	0.00	-9,485.63	23.71 %
Sanitation License Sign Permits         Solicitation Permits         0.00         25.00.0         0.00         75.00         0.00         -175.00         0.00         -155.00         0.00         -155.00         0.00         -155.00         0.00         -155.00         0.00         -155.00         0.00         -155.00         0.00         -155.00         0.00         -155.00         0.00         -155.00         0.00         -155.00         0.00         -155.00         0.00         -155.00         0.00         -155.00         0.00         -155.00         0.00         -155.00         0.00         -155.00         0.00         -156.00         0.00         -156.00         0.00         -156.00         0.00         -156.00         0.00         -156.00         0.00         -156.00         0.00         -156.00         0.00         -156.00         0.00         -156.00         0.00         -156.00         0.00         -156.00         0.00         -156.00         0.00         -156.00         0.00         -156.00         0.00         -156.00         0.00         -156.00         0.00         -156.00         0.00         -156.00         0.00         -156.01         0.00         -156.01         0.00         -156.01         0.00         -156.01         0.00		0.00	3,500.00	0.00	2,725.78	0.00	-774.22	22.12 %
Sign Permits         0.00         5,500.00         7,195.00         0.00         1,695.00         1           Solicitation Permits         0.00         1,000.00         15.00         935.00         0.00         -65.00         5.500.00         5,216.37         0.00         -65.00         5.500.00         5,216.37         0.00         -1,263.00         5.214.44         66.00         3,214.44         66.00         -65.00         -65.00         3,214.44         66.00         -65.01         -65.00         -65.00		0.00	250.00	0.00	75.00	0.00	-175.00	70.00 %
$ \begin{array}{cccccccccccccccccccccccccccccccccccc$		0.00	5,500.00	70.00	7,195.00	0.00	1,695.00	130.82 %
Storage Building Permits       Storage Building Permits       3354.44       -40.00       3,214.44       6         Subdivision Plat & Filing Fees       0.00       4,500.00       78.00       3,237.00       0.00       -1,263.00         Burn Permit       0.00       3,000.00       150.00       5,276.37       0.00       -1,263.00         Burn Permit       0.00       3,000.00       150.00       0.00       3,270.00       0.00       3,276.37       0.00         Alcohol Permits - Revenue       0.00       3,000.00       155,150.00       0.00       3,276.37       0.00       3,276.37         Alcohol Permits - Revenue       0.00       35,000.00       0.00       25,522.74       0.00       -9,477.26         Alcohol Permits - Revenue       0.00       10,850.00       0.00       3,26.97       0.00       -5,723.03         Miscellaneous Revenue       0.00       10,850.00       0.00       3,26.97       0.00       -7,523.03         Miscellaneous Revenue       0.00       0.00       10,850.00       0.00       3,26.97       0.00       -7,523.03         Miscellaneous Revenue       0.00       0.00       10,850.00       0.00       3,26.97       0.00       -7,523.03         Miscellaneous Rev		0.00	1,000.00	15.00	935.00	0.00	-65.00	6.50 %
Subdivision Plat & Filing Fees       0.00       4,500.00       78.00       3,237.00       0.00       -1,263.00         Burn Permit       Burn Permit       0.00       3,000.00       150.00       6,276.37       0.00       3,277.26         Alcohol Permits - Revenue       0.00       35,000.00       150.00       6,276.37       0.00       9,477.26         Alcohol Permits - Revenue       0.00       515,150.00       0.00       25,522.74       0.00       9,477.26         Alcohol Permits - Revenue       0.00       515,150.00       28,145.95       421,270.52       431.58       -9,477.26         Miscellaneous Revenue       0.00       10,850.00       0.00       3,326.97       0.00       -7,523.03         Miscellaneous Revenue       0.00       0.00       10,850.00       0.00       0.00       -7,523.03         Salary Expense       0.00       0.00 <td< td=""><td></td><td>0.00</td><td>600.00</td><td>332.00</td><td>3,854.44</td><td>-40.00</td><td>3,214.44</td><td>635.74 %</td></td<>		0.00	600.00	332.00	3,854.44	-40.00	3,214.44	635.74 %
Burn Permit         0.00         3,000.00         150.00         6,276.37         0.00         3,276.37         0.00         3,276.37         0.00         3,276.37         0.00         3,276.37         0.00         3,276.37         0.00         3,276.37         0.00         3,276.37         0.00         9,477.26         9,471.26         9,477.26         9,471.26         9,471.26         9,477.26         9,477.26         9,477.26         9,477.26         9,477.26         9,477.26         9,431.06         9,477.26         9,431.06         9,477.26         9,431.06         9,477.26         9,431.06         9,431.06         9,431.06         9,421.26         9,431.06         9,431.06         9,431.06         9,431.06         9,431.06         9,431.06         9,431.06         9,431.06         9,431.06         9,431.06         9,431.06         9,421.26         9,421.26         9,421.26         9,421.26         9,421.26         9,421.26         9,421.26         9,42		00.00	4,500.00	78.00	3,237.00	0.00	-1,263.00	28.07 %
Alcohol Permits - Revenue       0.00       35,000.00       0.00       25,522.74       0.00       -9,477.26         Category: R20 - Licenses Permits & Fees Total:       0.00       515,150.00       28,145.95       421,270.52       -431.58       -94,311.06         : R60 - Miscellaneous Revenue       0.00       515,150.00       28,145.95       421,270.52       -431.58       -94,311.06         : R60 - Miscellaneous Revenue       0.01       0.00       10,850.00       0.00       3,326.97       0.00       -7,523.03         Miscellaneous Revenue       0.01       10,850.00       0.00       3,326.97       0.00       -7,523.03         Revenue Total:       0.00       10,850.00       0.00       3,326.97       0.00       -7,523.03         : Revenue Total:       0.00       590,000.00       37,635.98       530,297.74       -431.58       -60,133.84         : E01 - Personnel Expense       0.00       392,488.88       30,516.79       336,318.09       0.00       56,170.79		00.00	3,000.00	150.00	6,276.37	0.00	3,276.37	209.21 %
Category: R20 - Licenses Permits & Fees Total:       0.00       515,150.00       28,145.95       421,270.52       -431.58       -94,311.06         : R60 - Miscellaneous Revenue       0.00       10,850.00       0.00       3,326.97       0.00       -7,523.03         Miscellaneous Revenue       0.00       10,850.00       0.00       3,326.97       0.00       -7,523.03         Miscellaneous Revenue       0.00       10,850.00       0.00       3,326.97       0.00       -7,523.03         Revenue       0.00       10,850.00       0.00       3,326.97       0.00       -7,523.03         :       0.00       30,000.00       37,635.98       530,297.74       -431.58       -60,133.84         ::       E01 - Personnel Expense       0.00       392,488.88       30,516.79       336,318.09       0.00       56,170.79		00.00	35,000.00	00.0	25,522.74	0.00	-9,477.26	27.08 %
: R60 - Miscellaneous Revenue Miscellaneous Revenue Category: R60 - Miscellaneous Revenue Totagory: R60 - Miscellaneous Revenue Total:         0.00         10,850.00         0.00         3,326.97         0.00         -7,523.03           Miscellaneous Revenue Category: R60 - Miscellaneous Revenue Total:         0.00         10,850.00         0.00         3,326.97         0.00         -7,523.03           Revenue Total:         0.00         590,000.00         37,635.98         530,297.74         -431.58         -60,133.84           : E01 - Personnel Expense         0.00         392,488.88         30,516.79         336,318.09         0.00         56,170.79	Category: R20 - Licenses Permits & Fee	0.00	515,150.00	28,145.95	421,270.52	-431.58	-94,311.06	18.31%
Miscellaneous Revenue         0.00         10,850.00         0.00         5,26.97         0.00         7,523.03           Category: R60 - Miscellaneous Revenue Total:         0.00         10,850.00         0.00         3,326.97         0.00         7,523.03           Revenue Total:         0.00         590,000.00         37,635.98         530,297.74         -431.58         -60,133.84           F: E01 - Personnel Expense         0.00         392,488.88         30,516.79         336,318.09         0.00         56,170.79	Category: R60 - Miscellaneous Revenue						2 5 2 2 03	70 70 27 02
Category: R60 - Miscellaneous Revenue Total:         0.00         10,850.00         0.00         3,326.97         0.00         -7,523.03           Revenue Total:         0.00         590,000.00         37,635.98         530,297.74         -431.58         -60,133.84           For Personnel Expense         0.00         392,488.88         30,516.79         336,318.09         0.00         56,170.79		0.00	10,850.00	0.00	3,326.97	0.00	-1,525.03	02.54 %
Revenue Total:         0.00         590,000.00         37,635.98         530,297.74         -431.58         -60,133.84           /: E01 - Personnel Expense         0.00         392,488.88         30,516.79         336,318.09         0.00         56,170.79		0.00	10,850.00	0.00	3,326.97	0.00	-7,523.03	69.34%
/ <b>: E01 - Personnel Expense</b> Salary Expense 0.00 392,488.88 30,516.79 336,318.09 0.00 56,170.79	Revenue Total:	0.00	590,000.00	37,635.98	530,297.74	-431.58	-60,133.84	10.19%
Salary Expense 50,012,012,012,012,010 392,488.88 50,010,000 Salary Expense	/: E01 - Personnel				00 016 366		56 170 79	% 15 71
		0.00	392,488.88	EV.OTCOS	CO.OTC/DCC	0000	0.00	

Page 4 of 72

puaget keport					L	roi ristai. 2022 reliou ciluiig. 11/30/2022	נווחם בוומוווצ. דד	7707/0C/
		Original	Current	Period	Fiscal		Variance Favorable	Percent
		Total Budget	Total Budget	Activity	Activity	Encumbrances	(Unfavorable) Remaining	Remaining
001-0120-5010	Overtime Expense	00.0	1,500.00	553.93	1,138.20	0.00	361.80	24.12 %
001-0120-5020	FICA Expense	00.00	30,394.75	2,336.75	25,364.48	0.00	5,030.27	16.55 %
001-0120-5022	Unemployment Expense	00.00	360.00	0.00	209.97	0.00	150.03	41.68 %
001-0120-5025	Worker's Comp Expense	00.00	6,000.00	0.00	5,399.97	0.00	600.03	10.00 %
001-0120-5030	APERS Expense	00.00	58,993.58	4,603.01	49,751.57	0.00	9,242.01	15.67 %
001-0120-5040	Health Insurance Expense	00.00	60,136.92	5,011.46	52,248.50	0.00	7,888.42	13.12 %
001-0120-5050	Physical & Drug Screen Exp	00.00	150.00	0.00	0.00	0.00	150.00	100.00 %
001-0120-5055	Uniform Expense	00.00	1,500.00	985.89	1,290.13	0.00	209.87	13.99 %
001-0120-5060	Travel & Training Expense	00.00	11,400.00	2,156.55	10,065.58	0.00	1,334.42	11.71 %
	Category: E01 - Personnel Expense Total:	0.00	562,924.13	46,164.38	481,786.49	0.00	81,137.64	14.41%
Category: E10 - Building & Grounds Exp	g & Grounds Exp							
001-0120-5110	Utilities - Electric	00.00	1,320.00	116.58	1,314.26	0.00	5.74	0.43 %
001-0120-5111	Utilities - Gas	00.00	240.00	4.61	228.34	0.00	11.66	4.86 %
001-0120-5112	Utilities - Water	00.00	150.00	17.33	202.91	0.00	-52.91	-35.27 %
001-0120-5115	Com Exp - Tel Landline.Interne	00.00	1,140.00	0.00	1,307.00	110.00	-277.00	-24.30 %
001-0120-5116	Communication Exp - Cellular	00.00	5,160.00	318.67	3,528.80	0.00	1,631.20	31.61 %
001-0120-5120	Insurance - Property	00.00	300.00	0.00	0.00	0.00	300.00	100.00 %
001-0120-5130	Sanitation	00.00	264.00	0.00	215.60	21.56	26.84	10.17 %
	Category: E10 - Building & Grounds Exp Total:	0.00	8,574.00	457.19	6,796.91	131.56	1,645.53	19.19%
Category: E20 - Vehicle Expense	Expense							
001-0120-5200	Fuel Expense	0.00	8,500.00	607.13	8,547.93	0.00	-47.93	-0.56 %
001-0120-5210	Service & Repair - Vehicle	00.00	700.00	0.00	1,405.74	0.00	-705.74	-100.82 %
001-0120-5225	Insurance Expense - Vehicle	00.00	2,399.57	0.00	1,901.34	-258.89	757.12	31.55 %
	Category: E20 - Vehicle Expense Total:	0.00	11,599.57	607.13	11,855.01	-258.89	3.45	0.03%
Category: E30 - Supply Expense	Expense							
001-0120-5300	Supplies - Office	00.00	2,000.00	35.14	1,626.98	0.00	373.02	18.65 %
001-0120-5350	Postage Expense	00.00	2,000.00	0.00	787.24	208.77	1,003.99	50.20 %
	Category: E30 - Supply Expense Total:	0.00	4,000.00	35.14	2,414.22	208.77	1,377.01	34.43%
Category: E40 - Operations Expense	ons Expense							
001-0120-5405	Act 474 Surcharge	00.00	10,000.00	950.00	8,871.46	709.76	418.78	4.19 %
001-0120-5475	Credit Card Fees	00.00	12,300.00	467.75	10,258.45	0.00	2,041.55	16.60 %
001-0120-5480	Dues & Subscriptions	0.00	20,000.00	199.00	20,963.66	0.00	-963.66	-4.82 %
	Category: E40 - Operations Expense Total:	0.00	42,300.00	1,616.75	40,093.57	709.76	1,496.67	3.54%
Category: E55 - Professional Services	ional Services							
001-0120-5553	Prof Services - Advertising	00.00	2,000.00	147.50	147.50	0.00	1,852.50	92.63 %
001-0120-5560	Vacant Home Cleanup	00.00	10,000.00	0.00	730.00	0.00	9,270.00	92.70 %
001-0120-5568	Prof Services - Electrical Ins	0.00	17,000.00	2,220.00	21,930.00	3,332.00	-8,262.00	-48.60 %
001-0120-5571	Prof Services - Engineering	0.00	30,000.00	352.10	620.30	0.00	29,379.70	97.93 %
001-0120-5574	Prof Services - GIS	0.00	3,000.00	0.00	2,339.68	0.00	660.32	22.01 %

For Fiscal: 2022 Period Ending: 11/30/2022

Budget Report

Page 5 of 72

Budget Report					ш	For Fiscal: 2022 Period Ending: 11/30/2022	riod Ending: 11	/30/2022
		Original	Current	Period	Fiscal		Variance Favorable	Percent
		Total Budget	Total Budget	Activity	Activity	Encumbrances		Remaining
001-0120-5589	Prof Services - Printing	0.00	700.00	00.0	335.12	0.00	364.88	52.13 %
	Category: E55 - Professional Services Total:	0.00	62,700.00	2,719.60	26,102.60	3,332.00	33,265.40	53.05%
Category: E60 - Miscellaneous Expense	cellaneous Expense							2000
001-0120-5600	Miscellaneous Expense	0.00	0.00	0.00	-59.41	0.00	59.4T	0.00 %
001-0120-5604	Hardware - New & Renewals	0.00	1,000.00	0.00	2,413.14	00.00	-1,413.14	-141.31 %
001-0120-5608	Software - New & Renewals	0.00	40,025.00	800.00	5,553.01	00.00	34,471.99	86.13 %
	Category: E60 - Miscellaneous Expense Total:	0.00	41,025.00	800.00	7,906.74	0.00	33,118.26	80.73%
Category: E80 - Fixed Assets 001-0120-5808	d Assets Fixed Assets - Vehicles	0.00	12,650.00	1,181.33	11,398.34	0.00	1,251.66	9.89 %
	Category: E80 - Fixed Assets Total:	0.00	12,650.00	1,181.33	11,398.34	0.00	1,251.66	9.89%
Category: E85 - Interest Expense	rest Expense Interest Fynanse	00.0	300.00	0.00	0.00	0.00	300.00	100.00 %
	Category: E85 - Interest Expense Total:	0.00	300.00	0.00	0.00	0.00	300.00	100.00%
	Expense Total:	0.00	746,072.70	53,581.52	588,353.88	4,123.20	153,595.62	20.59%
	Department: 0120 - Planning & Development Surplus (Deficit):	0.00	-156,072.70	-15,945.54	-58,056.14	-4,554.78	93,461.78	59.88%
Department: 0160 - Engineering	ineering							
Expense Category: F01 - Personnel Expense	sonnel Expense							
001-0160-5025	Worker's Comp Expense	3,600.00	4,135.00	0.00	4,132.06	00.0	2.94	0.07 %
001-0160-5055	Uniform Expense	2,000.00	2,000.00	179.36	1,198.31	0.00	801.69	40.08 %
001-0160-5060	Travel & Training Expense	5,000.00	5,000.00	00.00	2,103.25	0.00	2,896.75	57.94 %
	Category: E01 - Personnel Expense Total:	10,600.00	11,135.00	179.36	7,433.62	0.00	3,701.38	33.24%
Category: E10 - Buil	Category: E10 - Building & Grounds Exp							
001-0160-5116	Communication Exp - Cellular	1,800.00	1,800.00	178.90	1,975.93	0.00	-175.93	-9.77 %
	Category: E10 - Building & Grounds Exp Total:	1,800.00	1,800.00	178.90	1,975.93	0.00	-175.93	-9.77%
Category: E20 - Vehicle Expense	iicle Expense							
001-0160-5200	Fuel Expense	5,400.00	10,400.00	1,168.82	10,577.85	0.00	-177.85	-1.71 %
001-0160-5210	Service & Repair - Vehicle	12,960.00	1,200.00	112.94	1,401.82	0.00	-201.82	-16.82 %
001-0160-5225	Insurance Expense - Vehicle	1,500.00	1,589.24	00.00	1,561.64	0.00	27.60	1.74 %
	Category: E20 - Vehicle Expense Total:	19,860.00	13,189.24	1,281.76	13,541.31	0.00	-352.07	-2.67%
Category: E30 - Supply Expense	ply Expense				Constant Management			
001-0160-5322	Supplies - Operating	5,000.00	6,900.00	116.48	6,868.47	0.00	31.53	0.46 %
	Category: E30 - Supply Expense Total:	5,000.00	6,900.00	116.48	6,868.47	0.00	31.53	0.46%
Category: E60 - Mis	Category: E60 - Miscellaneous Expense							
001-0160-5604	Hardware - New & Renewals	5,000.00	0.00	0.00	0.00	0.00	00.00	0.00 %
001-0160-5608	Software - New & Renewals	5,650.00	5,650.00	0.00	1,160.27	0.00	4,489.73	79.46 %
	Category: E60 - Miscellaneous Expense Total:	10,650.00	5,650.00	0.00	1,160.27	0.00	4,489.73	79.46%

Page 6 of 72

ť
bo
Re
et
dg
Bu

2
0
2
2
3
H
ě
1
č
ш
R
riod
Per
-
5
0
B
SC
ίΞ
1
R

							Variance	
		Uriginal Total Budget	Current Total Budget	Activity	PISCAI Activity	Encumbrances	Favorable Percent (Unfavorable) Remaining	Percent Remaining
Category: E80 - Fixed Assets	ssets		2					0
001-0160-5808	Fixed Assets - Vehicles	0.00	12,960.00	1,611.72	13,678.60	0.00	-718.60	-5.54 %
	Category: E80 - Fixed Assets Total:	0.00	12,960.00	1,611.72	13,678.60	0.00	-718.60	-5.54%
Category: E85 - Interest Expense 001-0160-5850 Interes	t Expense Interest Expense	0.00	300.00	0.00	0.00	0.00	300.00	100.00 %
	Category: E85 - Interest Expense Total:	0.00	300.00	0.00	0.00	0.00	300.00	100.00%
	Expense Total:	47,910.00	51,934.24	3,368.22	44,658.20	0.00	7,276.04	14.01%
	Department: 0160 - Engineering Total:	47,910.00	51,934.24	3,368.22	44,658.20	00.0	7,276.04	14.01%
Department: 0200 - Animal Control	l Control							
Category: R20 - Licenses Permits & Fees	ss Permits & Fees							
001-0200-4202	Adoption Revenue	5,500.00	5,500.00	360.00	3,940.00	0.00	-1,560.00	28.36 %
001-0200-4222	Misc Revenue - Animal Control	8,000.00	8,000.00	565.00	10,094.66	0.00	2,094.66	126.18 %
001-0200-4224	Dog License Fee	3,500.00	3,500.00	310.00	1,911.00	0.00	-1,589.00	45.40 %
001-0200-4246	Spay & Neuter Revenue	12,500.00	12,500.00	1,035.00	10,445.00	0.00	-2,055.00	16.44 %
	Category: R20 - Licenses Permits & Fees Total:	29,500.00	29,500.00	2,270.00	26,390.66	00.0	-3,109.34	10.54%
Category: R40 - Fines & Forfeitures	k Forfeitures							
001-0200-4420	Animal Control Fines	6,000.00	6,000.00	2,018.78	8,038.78	00.00	2,038.78	133.98 %
	Category: R40 - Fines & Forfeitures Total:	6,000.00	6,000.00	2,018.78	8,038.78	0.00	2,038.78	33.98%
Category: R62 - Intergovernmental Tsfrs	Vernmental Tsfrs	503 834 DD	503 834 00	00 200 00			00 000 00	2000
1201-0020-100	Arer Vesignateu Tax Catagoni: D63 - Intergouernmental Tefre Total:	502 824 00	502 024 00	10.000	00.040,0440		40,400,00	0.00.0
	Category: Noz - Intergovernmental Isirs Total:	00.450,555	00.450,555	49,480.00	244,346.00	00:0	-49,488.00	8.33%
	Revenue Total:	629,334.00	629,334.00	53,774.78	578,775.44	0.00	-50,558.56	8.03%
Expense								
Category: E01 - Personnel Expense	nel Expense							
001-0200-5000	Salary Expense	362,644.36	362,644.36	21,224.69	252,403.13	0.00	110,241.23	30.40 %
001-0200-5005	SWB Reimbursement	92,493.00	92,493.00	23,123.25	84,785.25	0.00	7,707.75	8.33 %
001-0200-5010	Overtime Expense	11,000.00	11,000.00	399.27	8,062.15	0.00	2,937.85	26.71 %
001-0200-5020	FICA Expense	28,401.10	28,401.10	1,597.25	19,286.37	0.00	9,114.73	32.09 %
001-0200-5022	Unemployment Expense	576.00	576.00	0.00	261.37	0.00	314.63	54.62 %
001-0200-5025	Worker's Comp Expense	1,900.00	1,900.00	0.00	1,848.57	0.00	51.43	2.71 %
001-0200-5030	APERS Expense	55,957.26	55,957.26	3,312.76	39,713.20	0.00	16,244.06	29.03 %
001-0200-5040	Health Insurance Expense	75,076.06	75,076.06	4,584.68	48,376.08	0.00	26,699.98	35.56 %
001-0200-5050	Physical & Drug Screen Exp	500.00	500.00	0.00	350.75	0.00	149.25	29.85 %
001-0200-5055	Uniform Expense	3,000.00	3,000.00	125.35	3,096.95	0.00	-96.95	-3.23 %
001-0200-5060	Travel & Training Expense	4,200.00	5,700.00	832.96	5,711.41	0.00	-11.41	-0.20 %
001-0200-5065	First Aid Expense	100.00	100.00	0.00	0.00	00.00	100.00	100.00 %
	Category: E01 - Personnel Expense Total:	635,847.78	637,347.78	55,200.21	463,895.23	0.00	173,452.55	27.21%

Page 7 of 72

Budget Report					ŭ	For Fiscal: 2022 Period Ending: 11/30/2022	riod Ending: 11/	30/2022
		Original Total Budget	Current Total Budget	Period Activity	Fiscal Activity	Encumbrances	Variance Favorable Percent (Unfavorable) Remaining	Percent temaining
Category: E10 - Building & Grounds Exp	& Grounds Exp							
001-0200-5102	Repairs & Maint - Building	23,000.00	23,000.00	256.99	5,027.71	43.13	17,929.16	77.95 %
001-0200-5104	Repairs & Maint - Grounds	7,300.00	7,300.00	0.00	2,541.95	242.77	4,515.28	61.85 %
001-0200-5110	Utilities - Electric	10,000.00	10,000.00	616.67	8,623.40	0.00	1,376.60	13.77 %
001-0000-5111	Ittilities - Gas	480.00	480.00	15.36	280.18	0.00	199.82	41.63 %
	Utilities - Water	500.00	500.00	45.26	580.40	0.00	-80.40	-16.08 %
001-0200-2115 001-0200-5115	Com Evo - Tel l'andline Interne	9.500.00	9,500.00	427.65	10,103.75	200.00	-803.75	-8.46 %
001-0200-2116 001-0200-5116	Communication Exp Cellular	4,440.00	4,920.00	336.86	3,607.80	0.00	1,312.20	26.67 %
001-0200-5120	Insurance - Property	956.00	956.00	1,389.60	1,389.60	0.00	-433.60	-45.36 %
001-0200-5130	Sanitation	1,500.00	1,500.00	0.00	1,254.96	125.41	119.63	7.98 %
001-0200-5140	Supplies - B&G	500.00	500.00	0.00	428.02	0.00	71.98	14.40 %
001-0200-5141	Dest/Chem/Seed/Fert	1,020.00	1,020.00	82.13	1,074.62	0.00	-54.62	-5.35 %
001-0200-5142	Innitorial Supplies and Main	4,000.00	4,000.00	504.46	3,929.29	605.42	-534.71	-13.37 %
001-0200-5145	Tools	1,500.00	1,500.00	68.69	1,506.04	148.09	-154.13	-10.28 %
	Category: E10 - Building & Grounds Exp Total:	64,696.00	65,176.00	3,743.67	40,347.72	1,364.82	23,463.46	36.00%
Category: F20 - Vehicle Expense	Expense							
001-0200-5200	Filel Expense	4,500.00	4,500.00	501.72	6,975.27	0.00	-2,475.27	-55.01 %
001-0200-5210	Service & Repair - Vehicle	8,700.00	8,700.00	18.56	2,338.04	9.88	6,352.08	73.01 %
001-0200-5225	Insurance Expense - Vehicle	1,205.90	1,376.93	0.00	1,076.24	00.00	300.69	21.84 %
	Category: E20 - Vehicle Expense Total:	14,405.90	14,576.93	520.28	10,389.55	9.88	4,177.50	28.66%
Category: E30 - Supply Expense	zxpense							
001-0200-5300	Supplies - Office	1,200.00	1,250.00	17.27	2,085.33	87.75	-923.08	-73.85 %
001-0200-5302	Supplies - Kitchen	350.00	350.00	23.86	283.27	13.60	53.13	15.18 %
001-0200-5306	Supplies - Food Allowance	1,000.00	1,000.00	00.00	130.21	85.83	783.96	78.40 %
001-0200-5322	Supplies - Operating	9,300.00	7,700.00	46.90	1,070.09	34.77	6,595.14	85.65 %
001-0200-5350	Postage Expense	100.00	600.00	00.00	338.99	208.77	52.24	8.71 %
001-0200-5370	Medicine Expense	9,000.00	9,000.00	601.85	10,262.45	1,832.60	-3,095.05	-34.39 %
001-0200-5371	Spav & Neuter Vouchers	1,000.00	1,000.00	00.0	270.00	00.00	730.00	73.00 %
	Category: E30 - Supply Expense Total:	21,950.00	20,900.00	689.88	14,440.34	2,263.32	4,196.34	20.08%
Category: E40 - Operations Expense	ons Expense							
001-0200-5475	Credit Card Fees	3,120.00	3,120.00	81.55	1,038.91	00.00	2,081.09	66.70 %
001-0200-5480	Dues & Subscriptions	12,825.00	12,825.00	350.00	438.72	00.00	12,386.28	96.58 %
	Category: E40 - Operations Expense Total:	15,945.00	15,945.00	431.55	1,477.63	0.00	14,467.37	90.73%
Category: E55 - Professional Services	ional Services							
001-0200-5577	Prof Services - Incineration & Disp	4,000.00	4,000.00	480.00	3,551.00	0.00	449.00	11.23 %
001-0200-5589	Prof Services - Printing	1,000.00	1,000.00	0.00	717.33	164.66	118.01	11.80 %
001-0200-5592	Prof Services - Veterinarian	25,000.00	25,000.00	1,297.40	20,634.49	2,727.31	1,638.20	6.55 %
001-0200-5593	Animal Care Charges	5,000.00	5,000.00	239.31	2,766.16	133.43	2,100.41	42.01 %
	Category: E55 - Professional Services Total:	35,000.00	35,000.00	2,016.71	27,668.98	3,025.40	4,305.62	12.30%

Page 8 of 72

ť
t Repo
Budge

2022
1/30/
Ending: 1
Period I
: 2022
or Fiscal
Ľ.

		Original Total Budget	Current Total Budget	Period Activity	Fiscal Activity	Encumbrances	Variance Favorable (Unfavorable)	Percent Remaining
Category: E60 - Miscellaneous Expense	llaneous Expense							)
001-0200-5600	Miscellaneous Expense	1,000.00	1,000.00	20.00	505.00	0.00	495.00	49.50 %
001-0200-5604	Hardware - New & Renewals	1,500.00	2,000.00	00.00	7,870.38	0.00	-5,870.38	-293.52 %
001-0200-5606	IT Projects & Labor	0.00	9,150.00	0.00	3,516.00	00.00	5,634.00	61.57 %
001-0200-5608	Software - New & Renewals	1,500.00	1,500.00	00.0	1,699.42	0.00	-199.42	-13.29 %
	Category: E60 - Miscellaneous Expense Total:	4,000.00	13,650.00	20.00	13,590.80	0.00	59.20	0.43%
Category: E72 - Bond Expense	Expense			00 173	10110		100	
	Category: F72 - Rond Expense Total:	00.0	4 800 00	641 98	5 105 10	000	-205 10	-0.30 %
Category: E80 - Fixed Assets								
001-0200-5808	Fixed Assets - Vehicles	0.00	54,500.00	535.61	54,586.41	60,000.00	-60,086.41	-110.25 %
	Category: E80 - Fixed Assets Total:	0.00	54,500.00	535.61	54,586.41	60,000.00	-60,086.41	-110.25%
Category: E85 - Interest Expense 001-0200-5850 Interes	ist Expense Interest Expense	0.00	500.00	61.10	519.46	00.0	-19.46	% 68 E-
	Category: E85 - Interest Expense Total:	0.00	500.00	61.10	519.46	00.00	-19.46	-3.89%
	Expense Total:	791,844.68	862,395.71	63,860.99	632,021.31	66,663.42	163,710.98	18.98%
	Department: 0200 - Animal Control Surplus (Deficit):	-162,510.68	-233,061.71	-10,086.21	-53,245.87	-66,663.42	113,152.42	48.55%
Department: 0300 - Court								
Revenue								
Category: R40 - Fines & Forfeitures	& Forfeitures							
001-0300-4400	Act 316 of 1991 Revenue	200.00	200.00	18.12	199.32	0.00	-0.68	0.34 %
001-0300-4412	City Attorney Reim	26,000.00	26,000.00	2,190.68	24,097.48	0.00	-1,902.52	7.32 %
001-0300-4414	Court Fines	400,000.00	400,000.00	30,621.21	338,593.29	0.00	-61,406.71	15.35 %
001-0300-4416	District Court Reim	14,000.00	14,000.00	1,181.04	12,991.44	0.00	-1,008.56	7.20 %
001-0300-4424	Judge Retirement Reim	4,700.00	4,700.00	394.84	4,343.24	0.00	-356.76	7.59 %
001-0300-4426	Ordinance 89-15 Revenue	23,000.00	23,000.00	1,966.60	21,632.60	0.00	-1,367.40	5.95 %
001-0300-4428	Warrant Fees	65,000.00	65,000.00	2,822.50	39,025.05	0.00	-25,974.95	39.96 %
	Category: R40 - Fines & Forfeitures Total:	532,900.00	532,900.00	39,194.99	440,882.42	00.00	-92,017.58	17.27%
Category: R60 - Miscellaneous Revenue	llaneous Revenue							
001-0300-4600	Miscellaneous Revenue	50,520.00	50,520.00	7,553.69	49,100.07	0.00	-1,419.93	2.81 %
	Category: R60 - Miscellaneous Revenue Total:	50,520.00	50,520.00	7,553.69	49,100.07	0.00	-1,419.93	2.81%
Category: R64 - Reimbursement	oursement							
001-0300-4640	Reimbursement RevSaline County	160,000.00	160,000.00	0.00	173,130.76	00.0	13,130.76	108.21 %
	Category: R64 - Reimbursement Total:	160,000.00	160,000.00	0.00	173,130.76	0.00	13,130.76	8.21%
	Revenue Total:	743,420.00	743,420.00	46,748.68	663,113.25	0.00	-80,306.75	10.80%
Expense								
Category: E01 - Personnel Expense	nnel Expense		1000 J00					
0006-0060-100	Salary Expense	11.068,662	11.068,662	23,640.96	2/0,66/.12	0.00	25,223.59	8.52 %

Page 9 of 72

Budget Report					ũ	For Fiscal: 2022 Period Ending: 11/30/2022	riod Ending: 11,	/30/2022
		Original Total Budget	Current Total Budget	Period Activity	Fiscal Activity	Encumbrances	Variance Favorable (Unfavorable)	Percent Remaining
001-0300-2010	Overtime Expense	500.00	500.00	0.00	0.00	0.00	500.00	100.00 %
001-0300-5020	FICA Expense	22,674.14	22,674.14	1,744.64	19,983.86	0.00	2,690.28	11.86 %
001-0300-5022	Unemployment Expense	420.00	420.00	6.72	233./3	0.00	12021	44.35 %
001-0300-5025	Worker's Comp Expense	1,300.00	1,300.00	0.00	2,111.14	0.00	-811.14	-62.40 %
001-0300-5030	APERS Expense	45,407.06	45,407.06	3,621.78	41,404.02	0.00	4,003.04	8.82 %
001-0300-5038	Pension Expense-Judge Rtmnt	10,000.00	10,000.00	2,587.72	38,819.87	0.00	-28,819.87	-288.20 %
001-0300-5040	Health Insurance Expense	44,748.24	44,748.24	4,157.90	43,681.50	0.00	1,066.74	2.38 %
001-0300-5050	Physical & Drug Screen Exp	300.00	300.00	15.60	15.60	0.00	284.40	94.80 %
001-0300-5055	Uniform Expense	500.00	500.00	0.00	00.00	0.00	500.00	100.00 %
001-0300-5060	Travel & Training Expense	10,500.00	10,500.00	0.00	4,418.58	0.00	6,081.42	57.92 %
001-0300-5070	lude - Share to State	30,000.00	30,000.00	2,405.18	26,456.98	0.00	3,543.02	11.81 %
	Category: E01 - Personnel Expense Total:	462,240.15	462,240.15	38,180.50	447,792.40	0.00	14,447.75	3.13%
Category: E10 - Building & Grounds Exp	g & Grounds Exp							
001-0300-5102	Repairs & Maint - Building	11,000.00	11,000.00	0.00	54.60	0.00	10,945.40	99.50 %
001-0300-5110	Utilities - Electric	6,000.00	6,000.00	466.30	5,256.96	0.00	743.04	12.38 %
001-0300-5111	Utilities - Gas	1,200.00	1,200.00	18.44	913.41	00.00	286.59	23.88 %
001-0300-5112	Utilities - Water	650.00	650.00	69.33	811.64	00.00	-161.64	-24.87 %
001-0300-5115	Com Exp - Tel Landline.Interne	3,216.00	3,216.00	91.87	3,462.92	200.00	-446.92	-13.90 %
001-0300-5130	Sanitation	1,080.00	1,080.00	0.00	862.50	86.25	131.25	12.15 %
001-0300-5142	Janitorial Supplies and Main	500.00	500.00	143.00	840.15	25.00	-365.15	-73.03 %
	Category: E10 - Building & Grounds Exp Total:	23,646.00	23,646.00	788.94	12,202.18	311.25	11,132.57	47.08%
Category: E30 - Supply Expense	Expense							
001-0300-5300	Supplies - Office	9,000.00	9,000.00	732.74	5,975.66	00.00	3,024.34	33.60 %
001-0300-5350	Postage Expense	2,000.00	2,000.00	0.00	1,196.24	208.77	594.99	29.75 %
	Category: E30 - Supply Expense Total:	11,000.00	11,000.00	732.74	7,171.90	208.77	3,619.33	32.90%
Category: E40 - Operations Expense	ions Expense							
001-0300-5480	Dues & Subscriptions	3,000.00	3,000.00	0.00	1,608.08	0.00	1,391.92	46.40 %
	Category: E40 - Operations Expense Total:	3,000.00	3,000.00	0.00	1,608.08	0.00	1,391.92	46.40%
Category: E55 - Professional Services	sional Services						00 001	/0 00 00 F
001-0300-5553	Prof Services - Advertising	500.00	500.00	0.00	0.00	0.00	200.00	% 00.001
001-0300-5589	Prof Services - Printing	5,000.00	5,000.00	0.00	3,651.16	00.00	1,348.84	26.98 %
	Category: E55 - Professional Services Total:	5,500.00	5,500.00	0.00	3,651.16	0.00	1,848.84	33.62%
Category: E60 - Miscellaneous Expense	laneous Expense							
001-0300-5608	Software - New & Renewals	1,272.00	1,272.00	0.00	0.00	00.00	1,272.00	100.00 %
001-0300-5614	Copiers & Maintenance	3,168.00	3,168.00	263.24	2,519.49	265.00	383.51	12.11 %
	Category: E60 - Miscellaneous Expense Total:	4,440.00	4,440.00	263.24	2,519.49	265.00	1,655.51	37.29%
	Expense Total:	509,826.15	509,826.15	39,965.42	474,945.21	785.02	34,095.92	6.69%
	Department: 0300 - Court Surplus (Deficit):	233,593.85	233,593.85	6,783.26	188,168.04	-785.02	-46,210.83	19.78%

Page 10 of 72

Budget Report					ŭ	For Fiscal: 2022 Period Ending: 11/30/2022	eriod Ending: 11	/30/2022
		Original Total Budget	Current Total Budget	Period Activity	Fiscal Activity	Encumbrances	Variance Favorable Percent (Unfavorable) Remaining	Percent Remaining
Department: 0400 - Parks Revenue Category: R60 - Miscellaneous Revenue 001-0400-4600 Miscellaneous	ianeous Revenue Miscellaneous Revenue	00.0	00.0	00.0	7 333 67		7 333 67	
	Category: R60 - Miscellaneous Revenue Total:	0.00	0.00	0.00	2,333.67	0.00	2,333.67	0.00%
Category: R62 - Intergovernmental Tsfrs	vernmental Tsfrs							
001-0400-4629	Xfer Park 1/8 0 & M	742,292.00	742,292.00	49,480.00 61,858.00	544,346.00 680,438.00	0.00	-49,488.00 -61.854.00	8.33 %
	Category: R62 - Intergovernmental Tsfrs Total:	1,336,126.00	1,336,126.00	111,344.00	1,224,784.00	0.00	-111,342.00	8.33%
Category: R66 - Sale of Equipment 001-0400-4900 Sale of F	Equipment Sale of Fixed Assets	0.00	0.00	0.00	2,120.02	0.00	2,120.02	0.00 %
	Category: R66 - Sale of Equipment Total:	0.00	0.00	0.00	2,120.02	00.0	2,120.02	0.00%
	Revenue Total:	1,336,126.00	1,336,126.00	111,344.00	1,229,237.69	0.00	-106,888.31	8.00%
Expense								
001-0400-5000	salary Expense	409,938.00	409,938.00	31,775.12	364,273.75	0.00	45,664.25	11.14 %
001-0400-5001	Part Time Labor	30,000.00	30,000.00	00.00	6,633.61	0.00	23,366.39	77.89 %
001-0400-5005	SWB Reimbursement	184,986.00	184,986.00	46,246.50	169,570.50	0.00	15,415.50	8.33 %
001-0400-5010	Overtime Expense	7,000.00	7,000.00	00.0	8,113.74	0.00	-1,113.74	-15.91 %
001-0400-5020	FICA Expense	34,648.61	34,648.61	2,368.86	28,776.62	0.00	5,871.99	16.95 %
001-0400-5022	Unemployment Expense	00.006	00.006	00.00	331.46	0.00	568.54	63.17 %
001-0400-5025	Worker's Comp Expense	11,000.00	11,000.00	00.0	12,224.00	0.00	-1,224.00	-11.13 %
001-0400-5030	APERS Expense	63,555.99	63,555.99	4,832.60	57,009.33	0.00	6,546.66	10.30 %
001-0400-5040	Health Insurance Expense	83,322.78	83,322.78	6,884.89	69,687.52	0.00	13,635.26	16.36 %
001-0400-5050	Physical & Drug Screen Exp	1,050.00	1,050.00	0.00	419.75	0.00	630.25	60.02 %
001-0400-5055	Uniform Expense	500.00	500.00	1,200.60	1,718.66	0.00	-1,218.66	-243.73 %
001-0400-5057	Vehicle Allowance	6,000.00	6,000.00	0.00	5,076.94	0.00	923.06	15.38 %
001-0400-5060	Travel & Training Expense	10,400.00	10,400.00	225.00	6,833.63	1,500.00	2,066.37	19.87 %
	Category: E01 - Personnel Expense Total:	843,301.38	843,301.38	93,533.57	730,669.51	1,500.00	111,131.87	13.18%
Category: E10 - Building & Grounds Exp	g & Grounds Exp							
001-0400-5120	Insurance - Property	1,526.00	1,526.00	3,168.59	3,168.59	0.00	-1,642.59	-107.64 %
001-0400-5145	Tools	2,000.00	2,000.00	0.00	2,054.81	0.00	-54.81	-2.74 %
	Category: E10 - Building & Grounds Exp Total:	3,526.00	3,526.00	3,168.59	5,223.40	0.00	-1,697.40	-48.14%
Category: E20 - Vehicle Expense	Expense							
001-0400-5200	Fuel Expense	15,000.00	15,000.00	1,835.21	21,851.23	0.00	-6,851.23	-45.67 %
001-0400-5210	Service & Repair - Vehicle	10,000.00	4,500.00	0.00	0.00	0.00	4,500.00	100.00 %
001-0400-5225	Insurance Expense - Vehicle	5,000.00	5,133.39	00.0	5,187.58	-102.70	48.51	0.94 %
	Category: E20 - Vehicle Expense Total:	30,000.00	24,633.39	1,835.21	27,038.81	-102.70	-2,302.72	-9.35%

Page 11 of 72

Budget Report					F	For Fiscal: 2022 Period Ending: 11/30/2022	riod Ending: 11/	30/2022
		Original Total Budget	Current Total Budget	Period Activity	Fiscal Activity	Encumbrances	Variance Favorable Percent (Unfavorable) Remaining	Percent emaining
Category: E30 - Supply Expense	iense Doctade Evnence	100.00	600.00	0.00	266.69	333.77	-0.46	-0.08 %
	Lage LAPERING Category: E30 - Supply Expense Total:	100.00	600.00	00.0	266.69	333.77	-0.46	-0.08%
: E40 - Operation	s Expense calor Tay Evones	1.000.00	2.000.00	0.00	1,737.68	0.00	262.32	13.12 %
	Category: E40 - Operations Expense Total:	1,000.00	2,000.00	00.0	1,737.68	0.00	262.32	13.12%
Category: E55 - Professional Services	al Services Prof Services - Accte & Audit	5,000.00	5,000.00	0.00	4,000.00	0.00	1,000.00	20.00 %
	Prof Services - Other	30,000.00	30,550.00	3,020.00	30,635.00	3,020.00	-3,105.00	-10.16 %
	Category: E55 - Professional Services Total:	35,000.00	35,550.00	3,020.00	34,635.00	3,020.00	-2,105.00	-5.92%
Category: E60 - Miscellaneous Expense	ious Expense Miccellaneuris Exnense	0.00	0.00	0.00	77.73	0.00	-77.73	0.00 %
	Hardware - New & Renewals	2,500.00	2,500.00	909.47	1,917.02	00.00	582.98	23.32 %
	Software - New & Renewals	15,605.00	15,605.00	0.00	14,174.42	0.00	1,430.58	9.17 %
	Category: E60 - Miscellaneous Expense Total:	18,105.00	18,105.00	909.47	16,169.17	0.00	1,935.83	10.69%
Category: E72 - Bond Expense 001-0400-5840	inse Principal for Loans	65,993.08	93,993.08	10,353.27	104,198.79	0.00	-10,205.71	-10.86 %
	Category: E72 - Bond Expense Total:	65,993.08	93,993.08	10,353.27	104,198.79	0.00	-10,205.71	-10.86%
: E80 - Fixed Asse	ts rund Anner Vabielon	00.0	8 000.00	1.082.30	10.421.56	0.00	-2,421.56	-30.27 %
	Fixed Assets - Venicies	0.00	15,000.00	0.00	14,572.22	0.00	427.78	2.85 %
	Category: E80 - Fixed Assets Total:	0.00	23,000.00	1,082.30	24,993.78	0.00	-1,993.78	-8.67%
: E85 - Interest Ex	nse	1 038 88	4 538 88	498 54	4.898.67	0.00	-359.79	-7.93 %
0022-0040-T00	Interest Expense Category: E85 - Interest Expense Total:	1,038.88	4,538.88	498.54	4,898.67	0.00	-359.79	-7.93%
	Expense Total:	998,064.34	1,049,247.73	114,400.95	949,831.50	4,751.07	94,665.16	9.02%
	Department: 0400 - Parks Surplus (Deficit):	338,061.66	286,878.27	-3,056.95	279,406.19	-4,751.07	-12,223.15	4.26%
Department: 0410 - Parks - Mills Park & Pool Revenue	ark & Pool							
Category: R50 - Sale of Services	es							2000 10
	Mills Pool-Admin/Concessions	6,000.00	6,000.00	0.00	168.00	0.00	-5,832.00	97.20 %
001-0410-4532 Adr	Admissions	59,000.00 6 000 00	59,000.00 6.000.00	0.00	68,344.50 11.300.00	0.00	5,300.00	113.04 %
	Category: R50 - Sale of Services Total:	71,000.00	71,000.00	110.00	79,812.50	0.00	8,812.50	12.41%
	Revenue Total:	71,000.00	71,000.00	110.00	79,812.50	0.00	8,812.50	12.41%
Expense Category: E01 - Personnel Expense 001-0410-5001 Part Time	Expense Part Time Labor	23,000.00	31,300.00	60.98	30,769.87	0.00	530.13	1.69 %

Page 12 of 72

Current Line         Current Line<	Budget Report					ц	For Fiscal: 2022 Period Ending: 11/30/2022	eriod Ending: 11	/30/2022
F(A, bannet         F(A, bannet         F(A, bannet         L/35,50         L/35,50         L/35,30         G/67         L/33,33         D/00         S/34,33         D/00         D/00         D/00         D/00         D/00         D/00         D/00         D/00			Original Total Budget	Current Total Budget	Period Activity	Fiscal Activity	Encumbrances	Variance Favorable (Unfavorable)	Percent Remaining
Creating from the procession         Constraint of the processin         Constraint of the procession <thc< th=""><th>1-0410-5020</th><th>FICA Expense</th><th>1,759.50</th><th>1,759.50</th><th>4.67</th><th>2,353.93</th><th>0.00</th><th>-594.43</th><th>-33.78 %</th></thc<>	1-0410-5020	FICA Expense	1,759.50	1,759.50	4.67	2,353.93	0.00	-594.43	-33.78 %
rE10 - Building & Grounds Epe Rearies & Mant - Building Rearies & Mant - Building Rearing Rearing Rearies & Mant - Rearies & Mant - Rearies & Mant - Re	7700-0710-1	Onemproynent Expense Category: E01 - Personnel Expense Total:	24,759.50	33,059.50	0.10 65.83	33,123.98	0.00	-0.10	-0.20%
$ \begin{array}{cccccccccccccccccccccccccccccccccccc$	Category: E10 - Bu	uilding & Grounds Exp							
Repairs & Maint- Forunds         130000         1000         113763         413153         713353         713353           Repairs & Maint- Forunds         10000         50000         50000         50000         50000         11373         113733         713253         713063         713056         7130563         71305	1-0410-5102	Repairs & Maint - Building	2,000.00	2,000.00	0.00	0.00	0.00	2,000.00	100.00 %
Unline:         MaintPool         5,0000         5,0000         6,000         1,163,54         955,95         7,113,54         955,95         7,113,54         955,95         7,113,54         955,95         7,113,54         955,95         7,113,54         955,95         1,13,75         1,11,12         1,11,12         1,11,12         1,11,12         1,11,12         1,11,12         1,11,12         1,11,12         1,11,12         1,11,12         1,11,12         1,11,12         1,11,12         1,11,12         1,11,12         1,11,12         1,11,12         1,11,12 <t< td=""><td>1-0410-5104</td><td>Repairs &amp; Maint - Grounds</td><td>13,000.00</td><td>13,000.00</td><td>0.00</td><td>1,376.93</td><td>4,285.13</td><td>7,337.94</td><td>56.45 %</td></t<>	1-0410-5104	Repairs & Maint - Grounds	13,000.00	13,000.00	0.00	1,376.93	4,285.13	7,337.94	56.45 %
$ \begin{array}{c c c c c c c c c c c c c c c c c c c $	1-0410-5105	Repairs & Maint - Pool	5,000.00	5,000.00	0.00	11,163.54	965.99	-7,129.53	-142.59 %
$ \begin{array}{ccccc} \mbox{linker-cas} & linker-c$	1-0410-5110	Utilities - Electric	7,000.00	7,000.00	647.12	8,926.28	0.00	-1,926.28	-27.52 %
	1-0410-5111	Utilities - Gas	150.00	150.00	11.37	136.28	0.00	13.72	9.15 %
$ \begin{array}{cccccccccccccccccccccccccccccccccccc$	1-0410-5112	Utilities - Water	1,500.00	1,500.00	325.29	5,685.41	0.00	-4,185.41	-279.03 %
$ \  \  \  \  \  \  \  \  \  \  \  \  \ $	1-0410-5115	Com Exp - Tel Landline.Interne	0.00	1,620.00	179.52	1,673.20	0.00	-53.20	-3.28 %
Category: E10 - Building & Grounds Exp Total:       29,150.00       3,070.00       1,730.56       29,528.90       5,551.12       4,010.02         16:10 - Supply Expense       Supplies - Concession       3,500.00       3,500.00       3,050.00       0.00       1,075.65       0.00       3,433.41         10:10:15 - Folds       Supplies - Concession       3,500.00       3,500.00       0.00       1,6175.55       0.00       2,407.56         10:10:15 - Folds       Category: E30 - Supply Expense       12,000.00       12,500.00       30.75       13,075.65       0.00       2,407.56         10:10:15 - Fixed Assets       Category: E30 - Fixed Assets       0.00       375,000.00       0.00       15,175.25       37,699.00       31,127.57         10:10:15 - Fixed Assets       Category: E30 - Fixed Assets       0.00       375,000.00       0.00       16,178.25       37,699.00       31,127.57         10:10:10 - Parks - Mills Park & Pool Surplus (Deficit)       1,590.50       1,827.14       1,217.14       12,110.87       4,2950.12       319,456.01         10:10:10 - Parks - Mills Park & Pool Surplus (Deficit)       1,590.50       1,827.14       1,217.14       12,110.87       4,2950.12       319,456.01         10:10 - Surdicity       Liser Agree Feee/Sponsorsin Surdicity       1,590.50	1-0410-5120	Insurance - Property	500.00	500.00	567.26	567.26	0.00	-67.26	-13.45 %
I:: E:: Cup by Expense         I:: Solution         So		Category: E10 - Building & Grounds Exp Total:	29,150.00	30,770.00	1,730.56	29,528.90	5,251.12	-4,010.02	-13.03%
	Category: E30 - Su	pply Expense							
$\label{eq:relation} \mbox{Suplies - Pools} \mbox{Suplies - Supply Expense Total:} \mbox{Supply Expense Total:} Su$	1-0410-5308	Supplies - Concession	3,500.00	3,500.00	00.0	16.59	0.00	3,483.41	99.53 %
Category: E30 - Supply Expense Total:       15,500,00       30.75       13,092.24       0.00       2,407.76         Category: E30 - Supply Expense Total:         Fixed Assets:         Fixed Assets:         Category: E30 - Fixed Assets:         Category: E80 - Fixed Assets:         Category: F80 - Spanse Optical:         Category: F80 - Spanse Optical:         Category: F80 - Spanse Optical:									

Page 13 of 72

Budget Report					ι <b>τ</b>	For Fiscal: 2022 Period Ending: 11/30/2022	riod Ending: 11/	30/2022
		Original Total Budget	Current Total Budget	Period Activity	Fiscal Activity	Encumbrances	Variance Favorable (Unfavorable) R	Percent Remaining
Category: E80 - Fixed Assets	sets Fived Accets - Infractructure	0.00	344,500.00	0.00	351,746.25	0.00	-7,246.25	-2.10 %
0100-07to-100	Category: E80 - Fixed Assets Total:	0.00	344,500.00	0.00	351,746.25	00.0	-7,246.25	-2.10%
	Expense Total:	49,124.00	393,624.00	4,460.06	396,178.56	00.0	-2,554.56	-0.65%
	Department: 0420 - Parks - Midland Surplus (Deficit):	-25,124.00	-319,624.00	-4,460.06	-314,853.56	0.00	4,770.44	1.49%
Department: 0430 - Parks - Bishop	3ishop							
Revenue								
Category: R30 - Membership Fees 001-0430-4300 Member	rship Fees Membership Family Manabarship Gilvar Sanabare	335,000.00 35,000.00	335,000.00 35,000.00	12,968.50 3.633.10	154,681.55 44.539.10	0.00	-180,318.45 9,539.10	53.83 % 127.25 %
HUL-0430-4304	Category: R30 - Membership Fees Total:	370,000.00	370,000.00	16,601.60	199,220.65	0.00	-170,779.35	46.16%
Category: R33 - Rental Fees	iees			2 065 00			-9 815 00	22.03 %
001-0430-4332	Equipment Kental	00.040,00	15 000 00	00.000/0	00.021.71	0.00	2.170.00	114.47 %
0127-0120-000		26 AED DD	26 450 00	7 875 00	32 295.00	0.00	5.845.00	122.10 %
001-0430-4350	Use Agreement rees Tournaments	65.000.00	65,000.00	2,400.00	45,234.00	0.00	-19,766.00	30.41 %
	Category: R33 - Rental Fees Total:	186,995.00	150,995.00	13,490.00	129,429.00	0.00	-21,566.00	14.28%
Category: R36 - Park Program Fees	sgram Fees			00 6 00 0 0	00 66 55		3 683 00	105 85 %
001-0430-4364	Basketball	00.000.00	00,000,00	00.710,01	10,056,00	0000	2,003.60	47 46 %
001-0430-4366	BASS Swim Program	38,000.00		00.578 C	60 312 00	00.0	5 312.00	109.66 %
001-0430-4382	Pool Swim Lessons	00.000,66	00.000,66	2,011.00	00.210,00	0000	00.210,0	E 70%
	Category: R36 - Park Program Fees Total:	156,000.00	156,000.00	13,564.00	146,961.40	0.00	-9,038.60	%67.6
Category: R50 - Sale of Services	Services						10 000	10 00 001
001-0430-4500	Concessions - Bishop	75,000.00	45,000.00	2,156.00	45,133.05	0.00	133.05	100.30 %
001-0430-4514	Daily Admissions Adults	35,000.00	35,000.00	2,040.00	37,564.20	0.00	2,564.20	10/.33 %
001-0430-4530	Merchandise Sales	10,000.00	10,000.00	5.00	638.00	0.00	-9,362.00	93.62 %
001-0430-4534	Red Cross Programs	12,000.00	12,000.00	300.00	9,245.00	0.00	00.001/2-	% 0£.77
	Category: R50 - Sale of Services Total:	132,000.00	102,000.00	4,501.00	92,580.25	0.00	c/.614/6-	9.24%
Category: R60 - Miscellaneous Revenue 001-0430-4600	aneous Revenue Miscellaneous Revenue	5,000.00	5,000.00	-20.00	7,194.66	0.00	2,194.66	143.89 %
	Category: R60 - Miscellaneous Revenue Total:	5,000.00	5,000.00	-20.00	7,194.66	0.00	2,194.66	43.89%
Category: R74 - Sponsorships	rships Tear Arre Feed/Shoncors	98.500.00	98,500.00	17,000.00	64,777.21	0.00	-33,722.79	34.24 %
	Category: R74 - Sponsorships Total:	98,500.00	98,500.00	17,000.00	64,777.21	0.00	-33,722.79	34.24%
	Revenue Total:	948,495.00	882,495.00	65,136.60	640,163.17	0.00	-242,331.83	27.46%
Expense Category: E01 - Personnel Expense 001-0430-5000 Salary Ex	<b>rel Expense</b> Salary Expense	380,569.00	380,569.00	29,667.96	340,253.01	393.81	39,922.18	10.49 %

Page 14 of 72

pudget keport					-	rui ristai. 2022 reilou Elluilig. 11/ 30/ 2022	כווסת בוומוווצי דד	7707 loc 1
		Original	Current	Period	Fiscal		Variance Favorable	Percent
		Total Budget	Total Budget	Activity	Activity	Encumbrances		Remaining
001-0430-5001	Part Time Labor	185,000.00	185,000.00	18,627.09	243,538.20	00.00	-58,538.20	-31.64 %
001-0430-5010	Overtime Expense	5,000.00	5,000.00	762.79	7,482.74	0.00	-2,482.74	-49.65 %
001-0430-5020	FICA Expense	43,647.95	43,647.95	3,836.70	46,912.15	0.00	-3,264.20	-7.48 %
001-0430-5022	Unemployment Expense	1,540.00	1,540.00	57.65	1,220.18	0.00	319.82	20.77 %
001-0430-5025	Worker's Comp Expense	4,200.00	4,200.00	0.00	4,667.46	0.00	-467.46	-11.13 %
001-0430-5030	APERS Expense	58,750.17	58,750.17	4,626.62	53,061.12	0.00	5,689.05	9.68 %
001-0430-5040	Health Insurance Expense	52,971.96	52,971.96	4,782.35	44,756.78	0.00	8,215.18	15.51 %
001-0430-5050	Physical & Drug Screen Exp	1,200.00	1,200.00	222.60	1,536.35	0.00	-336.35	-28.03 %
001-0430-5055	Uniform Expense	4,000.00	4,000.00	0.00	1,979.58	54.69	1,965.73	49.14 %
	Category: E01 - Personnel Expense Total:	736,879.08	736,879.08	62,583.76	745,407.57	448.50	-8,976.99	-1.22%
Category: E10 - Building & Grounds Exp	ig & Grounds Exp							
001-0430-5102	Repairs & Maint - Building	55,400.00	55,400.00	1,288.56	38,272.14	13,724.89	3,402.97	6.14 %
001-0430-5104	Repairs & Maint - Grounds	78,000.00	78,000.00	3,869.08	63,352.75	0.00	14,647.25	18.78 %
001-0430-5105	Repairs & Maint - Pool	55,000.00	55,000.00	22,430.62	144,132.09	11,287.97	-100,420.06	-182.58 %
001-0430-5106	Repairs & Maint - Splash Pad	7,000.00	7,000.00	00.00	107.46	0.00	6,892.54	98.46 %
001-0430-5110	Utilities - Electric	220,000.00	245,000.00	24,593.66	263,660.79	0.00	-18,660.79	-7.62 %
001-0430-5111	Utilities - Gas	38,000.00	38,000.00	3,819.90	53,036.52	0.00	-15,036.52	-39.57 %
001-0430-5112	Utilities - Water	8,984.00	8,984.00	383.34	6,464.28	0.00	2,519.72	28.05 %
001-0430-5115	Com Exp - Tel Landline.Interne	21,804.00	21,804.00	5,159.12	24,076.97	400.00	-2,672.97	-12.26 %
001-0430-5116	Communication Exp - Cellular	6,240.00	6,240.00	517.56	5,702.62	0.00	537.38	8.61 %
001-0430-5120	Insurance - Property	38,230.00	38,230.00	49,199.12	49,199.12	0.00	-10,969.12	-28.69 %
001-0430-5130	Sanitation	34,500.00	34,500.00	4,765.80	39,014.07	3,000.00	-7,514.07	-21.78 %
001-0430-5140	Supplies - B&G	2,000.00	2,000.00	37.09	876.52	0.00	1,123.48	56.17 %
001-0430-5142	Janitorial Supplies and Main	25,000.00	25,000.00	0.00	25,348.59	0.00	-348.59	-1.39 %
	Category: E10 - Building & Grounds Exp Total:	590,158.00	615,158.00	116,063.85	713,243.92	28,412.86	-126,498.78	-20.56%
Category: E20 - Vehicle Expense	e Expense							
001-0430-5212	Service & Repair - Equipment	35,000.00	20,000.00	3,701.68	16,009.59	1,557.56	2,432.85	12.16 %
	Category: E20 - Vehicle Expense Total:	35,000.00	20,000.00	3,701.68	16,009.59	1,557.56	2,432.85	12.16%
Category: E30 - Supply Expense	Expense							
001-0430-5300	Supplies - Office	2,500.00	2,500.00	204.96	3,425.18	0.00	-925.18	-37.01 %
001-0430-5308	Supplies - Concession	60,000.00	42,000.00	8.74	42,166.32	0.00	-166.32	-0.40 %
001-0430-5330	Supplies - Park Programs	14,000.00	14,000.00	387.20	16,327.26	0.00	-2,327.26	-16.62 %
001-0430-5332	Supplies - Resale Merchandise	6,000.00	6,000.00	1.58	963.32	0.00	5,036.68	83.94 %
	Category: E30 - Supply Expense Total:	82,500.00	64,500.00	602.48	62,882.08	0.00	1,617.92	2.51%
Category: E40 - Operations Expense	tions Expense							
001-0430-5460	BASS Program Expense	12,000.00	12,000.00	1,318.65	8,222.19	0.00	3,777.81	31.48 %
001-0430-5461	Aquatic Program Expense	6,000.00	6,000.00	0.00	6,854.62	80.00	-934.62	-15.58 %
001-0430-5475	Credit Card Fees	9,780.00	9,780.00	1,215.28	9,366.66	0.00	413.34	4.23 %
001-0430-5480	Dues & Subscriptions	1,843.40	1,843.40	0.00	2,201.88	0.00	-358.48	-19.45 %

## For Fiscal: 2022 Period Ending: 11/30/2022

Budget Report

12/8/2022 9:35:32 AP

Page 15 of 72

Budget Report					Ľ	For Fiscal: 2022 Period Ending: 11/30/2022	eriod Ending: 11	/30/2022
		Original	Current	Period	Fiscal		Variance Favorable	Percent
		Total Budget	Total Budget	ACTIVITY	ACTIVITY	Encumprances	Uniavorable)	Summer
001-0430-5485	Inspections & Monitoring	3,900.00	4,900.00	0.00	423.25	3,938.00	538.75	10.99 %
	Category: E40 - Operations Expense Total:	33,523.40	34,523.40	2,533.93	27,068.60	4,018.00	3,436.80	9.95%
Category: E55 - Pi	Category: E55 - Professional Services				000	10 000	27 97C C	65 10 %
001-0430-5553	Prof Services - Advertising	3,500.00	3,500.00	0.00	020.020	10.055	2,210.00	07.CO
001-0430-5585	Prof Services - Basketball	38,000.00	38,000.00	00.00	27,151.39	10,518.47	330.14	0.87 %
001-0430-5586	Prof Services - Other	87,000.00	57,000.00	4,080.81	62,158.88	4,271.00	-9,429.88	-16.54 %
001-0430-5587	Prof Services - Aerobic Instr	62,220.00	26,220.00	1,500.00	20,830.00	2,100.00	3,290.00	12.55 %
001-0430-5589	Prof Services - Printing	5,000.00	5,000.00	0.00	1,161.67	171.41	3,666.92	73.34 %
	Category: E55 - Professional Services Total:	195,720.00	129,720.00	5,580.81	112,132.47	17,451.69	135.84	0.10%
Category: E80 - Fixed Assets	ixed Assets							2000
001-0430-5810	Fixed Assets - Equipment	0.00	0.00	00.002,6	00.002,2 26 036 38	8 000 000	-27 811 38	% 00.0 -42 00 %
9T92-0540-T00	Fixed Assets - Initastructure Category: E80 - Fixed Assets Total:	0.00	66,225.00	3,200.00	89,236.38	8,000.00	-31,011.38	-46.83%
	Expense Total:	1,673,780.48	1,667,005.48	194,266.51	1,765,980.61	59,888.61	-158,863.74	-9.53%
	Department: 0430 - Parks - Bishop Surplus (Deficit):	-725,285.48	-784,510.48	-129,129.91	-1,125,817.44	-59,888.61	-401,195.57	-51.14%
Department: 0440 - Parks - Alcoa	arks - Alcoa							
Revenue								
Category: R36 - P	Category: R36 - Park Program Fees					00 0	100.00	10.00.01
001-0440-4260	Parks Rental	1,000.00	1,000.00	0.00	840.00	0.00	00.001-	16.00%
	Category: R36 - Park Program Fees Total:	1,000.00	1,000.00	0.00	840.00	0.00	-160.00	16.00%
Category: R74 - Sponsorships	iponsorships							100000
001-0440-4740	User Agre Fees/Sponsors	5,000.00	5,000.00	0.00	00.006	0.00	-4,100.00	82.00 %
	Category: R74 - Sponsorships Total:	5,000.00	5,000.00	0.00	900.00	0.00	-4,100.00	82.00%
	Revenue Total:	6,000.00	6,000.00	0.00	1,740.00	0.00	-4,260.00	71.00%
Expense								
Category: E10 - B	Category: E10 - Building & Grounds Exp					000		FC 10 0/
001-0440-5104	Repairs & Maint - Grounds	15,000.00	15,000.00	210.93	10.05/,0	00.0	CC.407/0	% OT.CC
001-0440-5110	Utilities - Electric	3,500.00	3,500.00	616.23	8,517.27	0.00	-5,017.27	-143.35 %
001-0440-5112	Utilities - Water	1,056.00	1,056.00	73.33	835.01	0.00	220.99	20.93 %
	Category: E10 - Building & Grounds Exp Total:	19,556.00	19,556.00	900.49	16,087.29	0.00	3,468.71	17.74%
Category: E80 - Fixed Assets	ixed Assets				00 COV E0	00 033 63	NO CA1 141	% UU U
001-0440-5816	Fixed Assets - Infrastructure	0.00	0.00	0.00	81,483.04	00.009	-141,143.04	0.00 %
	Category: E80 - Fixed Assets Total:	0.00	0.00	0.00	87,483.04	53,660.00	-141,143.04	0.00%
	Expense Total:	19,556.00	19,556.00	900.49	103,570.33	53,660.00	-137,674.33	-704.00%
	Department: 0440 - Parks - Alcoa Surplus (Deficit):	-13,556.00	-13,556.00	-900.49	-101,830.33	-53,660.00	-141,934.33 -1,047.02%	-1,047.02%

Page 16 of 72

Budget Report					ш	For Fiscal: 2022 Period Ending: 11/30/2022	eriod Ending: 11	/30/2022
		Original Total Budget	Current Total Budget	Period Activity	Fiscal Activity	Encumbrances	Variance Favorable Percent (Unfavorable) Remaining	Percent Remaining
Department: 0450 - Parks - Ashley Revenue	- Ashley							
Category: R36 - Park Program Fees 001-0450-4260	rogram Fees Parks Rental	5,000.00	5,000.00	150.00	6,065.00	0.00	1,065.00	121.30 %
	Category: R36 - Park Program Fees Total:	5,000.00	5,000.00	150.00	6,065.00	0.00	1,065.00	21.30%
	Revenue Total:	5,000.00	5,000.00	150.00	6,065.00	0.00	1,065.00	21.30%
Expense Category: E10 - Building & Grounds Exp 001-0450-5104 Repairs & Mai	ig & Grounds Exp Rebairs & Maint - Grounds	7.000.00	7.000.00	00.0	1.160.14	0.0	5.839.86	83.43 %
001-0450-5110		4,000.00	4,000.00	0.00	00.0	0.00	4,000.00	100.00 %
	Category: E10 - Building & Grounds Exp Total:	11,000.00	11,000.00	0.00	1,160.14	00.00	9,839.86	89.45%
	Expense Total:	11,000.00	11,000.00	0.00	1,160.14	0.00	9,839.86	89.45%
	Department: 0450 - Parks - Ashley Surplus (Deficit):	-6,000.00	-6,000.00	150.00	4,904.86	0.00	10,904.86	181.75%
Department: 0500 - Fire Revenue Category: R15 - Taxes - Property 001-0500-4156 Fire Re	- Property Fire Rescue Funds	700.00	700.00	0.00	0.00	0.00	-700.00	100.00 %
	Category: R15 - Taxes - Property Total:	700.00	700.00	0.00	00.00	00.00	-700.00	100.00%
Category: R33 - Rental Fees 001-0500-4350	se Agreement Fees	0.00	18,000.00	1,540.00	12,320.00	0.00	-5,680.00	31.56 %
	Category: R33 - Rental Fees Total:	0.00	18,000.00	1,540.00	12,320.00	0.00	-5,680.00	31.56%
Category: R60 - Miscellaneous Revenue 001-0500-4600 Miscellaneous	laneous Revenue Miscellaneous Revenue	250.00	250.00	0.00	3,969.48	0.00	3,719.48	3,719.48 1,587.79 %
	Category: R60 - Miscellaneous Revenue Total:	250.00	250.00	0.00	3,969.48	00.00	3,719.48	3,719.48 1,487.79%
Category: R62 - Intergovernmental Tsfrs 001-0500-4627 001-0500-4620 Vfor Eiros Sonori	overnmental Tsfrs Xfer Designated Tax Vfor Eiros Sonorial Tax	1,484,584.00	1,484,584.00 2 276 876 00	123,715.00 185 573 00	1,360,865.00	0.00	-123,719.00	8.33 %
C704-0000-T00	Category: R62 - Intergovernmental Tsfrs Total:	3,711,460.00	3,711,460.00	309,288.00	3,402,168.00	00:0	-309,292.00	8.33%
Category: R66 - Sale of Equipment 001-0500-4900 Sale of F	f Equipment Sale of Fixed Assets	0.00	0.00	0.00	21.900.00	00.0	21.900.00	% 00.0
	Category: R66 - Sale of Equipment Total:	0.00	0.00	00.0	21,900.00	0.00	21,900.00	0.00%
	Revenue Total:	3,712,410.00	3,730,410.00	310,828.00	3,440,357.48	0.00	-290,052.52	7.78%
Expense Category: E01 - Personnel Expense	inel Expense	07 505 601 A	00 EQE 601 44	100 205 00	CV CV0 901 C			2004
001-0500-5005	SWB Reimbursement	184.986.00	184.986.00	46.246.50	169.570.50	00.0	15 415 50	8 33 %
001-0500-5010	Overtime Expense	234,514.55	234,514.55	19,759.23	260,382.10	0.00	-25,867.55	-11.03 %
001-0500-5020	FICA Expense	43,915.17	43,915.17	3,069.73	36,507.36	0.00	7,407.81	16.87 %

Page 17 of 72

Budget Report					ũ	For Fiscal: 2022 Period Ending: 11/30/2022	riod Ending: 11/	30/2022
		Original Total Budget	Current Total Budget	Period Activity	Fiscal Activity	Encumbrances	Variance Favorable (Unfavorable)	Percent Remaining
001-0500-5022	Unemployment Expense	3,000.00	3,000.00	0.00	1,616.19	0.00	1,383.81	46.13 %
001-0500-5025	Worker's Comp Expense	62,000.00	62,000.00	0.00	57,497.42	0.00	4,502.58	7.26 %
001-0500-5030	APERS Expense	7,467.72	7,467.72	568.18	5,921.28	0.00	1,546.44	20.71 %
001-0500-5035	LOPFI Expense	651,293.37	651,293.37	46,450.70	556,135.40	0.00	95,157.97	14.61 %
001-0500-5036	LOPFI Perm Advance	-170,000.00	-170,000.00	-33,295.30	-239,519.24	0.00	69,519.24	-40.89 %
001-0500-5040	Health Insurance Expense	440,880.12	440,880.12	35,072.37	370,691.04	0.00	70,189.08	15.92 %
001-0500-5050	Physical & Drug Screen Exp	7,000.00	7,000.00	471.00	1,583.65	0.00	5,416.35	77.38 %
001-0500-5055	Uniform Expense	20,000.00	20,000.00	2,315.89	14,703.57	2,510.70	2,785.73	13.93 %
001-0500-5060	Travel & Training Expense	23,000.00	23,000.00	100.00	24,406.22	0.00	-1,406.22	-6.11 %
001-0500-5061	Training Aids	12,500.00	12,500.00	109.64	2,805.18	127.41	9,567.41	76.54 %
	Category: E01 - Personnel Expense Total:	4,106,248.37	4,106,248.37	301,173.84	3,399,144.09	2,638.11	704,466.17	17.16%
Category: E10 - Building & Grounds Exp	& Grounds Exp							
001-0500-5102	Repairs & Maint - Building	35,000.00	59,133.18	6,014.95	31,475.92	2,471.93	25,185.33	42.59 %
001-0500-5110	Utilities - Electric	39,900.00	39,900.00	4,476.32	51,477.09	0.00	-11,577.09	-29.02 %
001-0500-5111	Utilities - Gas	5,500.00	5,500.00	333.33	6,726.51	0.00	-1,226.51	-22.30 %
001-0500-5112	Utilities - Water	7,000.00	7,000.00	492.61	5,617.22	0.00	1,382.78	19.75 %
001-0500-5115	Com Exp - Tel Landline.Interne	27,927.96	27,927.96	1,563.47	23,746.88	600.00	3,581.08	12.82 %
001-0500-5116	Communication Exp - Cellular	9,780.00	9,780.00	780.45	8,595.48	0.00	1,184.52	12.11 %
001-0500-5120	Insurance - Property	29,076.00	29,076.00	22,999.06	22,999.06	0.00	6,076.94	20.90 %
001-0500-5130	Sanitation	2,900.00	2,900.00	112.38	2,816.46	0.00	83.54	2.88 %
001-0500-5141	Pest/Chem/Seed/Fert	2,000.00	2,000.00	0.00	1,173.22	284.52	542.26	27.11 %
001-0500-5142	Janitorial Supplies and Main	13,500.00	13,500.00	1,206.57	12,730.98	1,483.36	-714.34	-5.29 %
001-0500-5145	Tools	2,200.00	2,200.00	198.57	2,360.56	48.32	-208.88	-9.49 %
	Category: E10 - Building & Grounds Exp Total:	174,783.96	198,917.14	38,177.71	169,719.38	4,888.13	24,309.63	12.22%
Category: E20 - Vehicle Expense	Expense							
001-0500-5200	Fuel Expense	33,000.00	36,000.00	5,655.37	52,043.43	35.78	-16,079.21	-44.66 %
001-0500-5210	Service & Repair - Vehicle	9,700.00	9,700.00	650.15	2,302.71	1,021.36	6,375.93	65.73 %
001-0500-5212	Service & Repair - Equipment	3,000.00	3,000.00	2,143.87	4,018.21	379.14	-1,397.35	-46.58 %
001-0500-5216	Service & Repair - Apparatus	42,000.00	42,000.00	6,734.75	35,155.42	4,534.52	2,310.06	5.50 %
001-0500-5218	Tire Expense	7,000.00	14,348.60	776.27	14,646.64	0.00	-298.04	-2.08 %
001-0500-5225	Insurance Expense - Vehicle	23,000.00	22,998.46	0.00	19,446.15	-1,189.03	4,741.34	20.62 %
001-0500-5230	Radios	5,500.00	5,500.00	878.90	2,518.71	950.00	2,031.29	36.93 %
	Category: E20 - Vehicle Expense Total:	123,200.00	133,547.06	16,839.31	130,131.27	5,731.77	-2,315.98	-1.73%
Category: E30 - Supply Expense	xpense							
001-0500-5300	Supplies - Office	3,250.00	3,250.00	115.20	1,398.58	861.52	989.90	30.46 %
001-0500-5302	Supplies - Kitchen	1,200.00	1,200.00	233.41	1,029.55	257.34	-86.89	-7.24 %
001-0500-5306	Supplies - Food Allowance	43,800.00	43,800.00	3,267.73	34,691.67	6,890.75	2,217.58	5.06 %
001-0500-5318	Supplies - Foam	1,500.00	1,500.00	0.00	1,461.34	00.00	38.66	2.58 %
001-0500-5320	Supplies - Hazardous Mat'l	2,000.00	2,000.00	23.81	2,173.45	00.00	-173.45	-8.67 %
001-0500-5323	Material and Maint	50,420.00	149,040.00	39.98	826.46	98,620.00	49,593.54	33.28 %
001-0500-5350	Postage Expense	150.00	650.00	0.00	359.21	270.61	20.18	3.10 %

Page 18 of 72

Budget Report					ц	For Fiscal: 2022 Period Ending: 11/30/2022	eriod Ending: 11	/30/2022
		Original Total Budget	Current Total Budget	Period Activity	Fiscal Activity	Encumbrances	Variance Favorable (Unfavorable)	Percent Remaining
	Category: E30 - Supply Expense Total:	102,320.00	201,440.00	3,680.13	41,940.26	106,900.22	52,599.52	26.11%
Category: E40 - C	Category: E40 - Operations Expense							
001-0500-5480	Dues & Subscriptions	1,000.00	1,000.00	0.00	266.00	0.00	734.00	73.40 %
001-0500-5530	Safety Program	13,000.00	13,000.00	4,634.91	10,315.01	00.00	2,684.99	20.65 %
	Category: E40 - Operations Expense Total:	14,000.00	14,000.00	4,634.91	10,581.01	00.00	3,418.99	24.42%
Category: E55 - P	Category: E55 - Professional Services							
001-0500-5553	Prof Services - Advertising	1,000.00	1,000.00	0.00	319.80	00.00	680.20	68.02 %
001-0500-5574	Prof Services - GIS	600.00	600.00	00.0	1,559.79	00.00	-959.79	-159.97 %
001-0500-5589	Prof Services - Printing	500.00	500.00	0.00	0.00	00.0	500.00	100.00 %
	Category: E55 - Professional Services Total:	2,100.00	2,100.00	0.00	1,879.59	00.0	220.41	10.50%
Category: E60 - N	Category: E60 - Miscellaneous Expense							
001-0500-5604	Hardware - New & Renewals	11,100.00	11,100.00	0.00	136.38	0.00	10,963.62	98.77 %
001-0500-5608	Software - New & Renewals	2,425.00	2,425.00	0.00	2,823.26	0.00	-398.26	-16.42 %
	Category: E60 - Miscellaneous Expense Total:	13,525.00	13,525.00	0.00	2,959.64	00.0	10,565.36	78.12%
Category: E72 - Bond Expense	ond Expense							
001-0500-5840	Principal for Loans	169,696.51	169,696.51	14,258.66	155,411.58	0.00	14,284.93	8.42 %
	Category: E72 - Bond Expense Total:	169,696.51	169,696.51	14,258.66	155,411.58	00.00	14,284.93	8.42%
Category: E80 - Fixed Assets	ixed Assets							
001-0500-5808	Fixed Assets - Vehicles	00.00	3,125.00	714.36	5,207.80	0.00	-2,082.80	-66.65 %
001-0500-5816	Fixed Assets - Infrastructure	0.00	24,000.00	0.00	19,777.57	4,440.20	-217.77	-0.91 %
	Category: E80 - Fixed Assets Total:	0.00	27,125.00	714.36	24,985.37	4,440.20	-2,300.57	-8.48%
Category: E85 - Interest Expense	nterest Expense							
001-0500-5850	Interest Expense	2,671.40	2,671.40	105.33	2,592.34	0.00	79.06	2.96 %
	Category: E85 - Interest Expense Total:	2,671.40	2,671.40	105.33	2,592.34	00.00	79.06	2.96%
	Expense Total:	4,708,545.24	4,869,270.48	379,584.25	3,939,344.53	124,598.43	805,327.52	16.54%
	Department: 0500 - Fire Surplus (Deficit):	-996,135.24	-1,138,860.48	-68,756.25	-498,987.05	-124,598.43	515,275.00	45.24%
epartment: 0510 - F Revenue	Department: 0510 - Fire - Springhill Vol Revenue							
Category: R15 - Taxes - Property	axes - Property							
001-0510-4153	Springhill VFD Assessment	0.00	55,000.00	9,700.48	48,295.77	0.00	-6,704.23	12.19 %
	Category: R15 - Taxes - Property Total:	0.00	55,000.00	9,700.48	48,295.77	00.00	-6,704.23	12.19%
	Revenue Total:	0.00	55,000.00	9,700.48	48,295.77	00.0	-6,704.23	12.19%

Budget Report					Ľ	For Fiscal: 2022 Period Ending: 11/30/2022	riod Ending: 11	/30/2022
0		Original Total Budget	Current Total Budget	Period Activity	Fiscal Activity	Encumbrances	Variance Favorable Percent (Unfavorable) Remaining	Percent Remaining
Expense Category: E30 - Supply Expense 001-0510-5323 Mater	<b>xpense</b> Material and Maint	63,620.00	59,626.71	720.37	17,569.58	0.00	42,057.13	70.53 %
	Category: E30 - Supply Expense Total:	63,620.00	59,626.71	720.37	17,569.58	0.00	42,057.13	70.53%
	Expense Total:	63,620.00	59,626.71	720.37	17,569.58	0.00	42,057.13	70.53%
	Department: 0510 - Fire - Springhill Vol Surplus (Deficit):	-63,620.00	-4,626.71	8,980.11	30,726.19	0.00	35,352.90	764.10%
Department: 0600 - Police Revenue Category: R40 - Fines & Forfeitures 001-0600-4422 Intoximet	Forfeitures Intoximeter Revenue	780.00	780.00	67.14	738.54	0.00	-41.46	5.32 %
	Category: R40 - Fines & Forfeitures Total:	780.00	780.00	67.14	738.54	0.00	-41.46	5.32%
Category: R60 - Miscellaneous Revenue 001-0600-4600 Miscellaneous	ineous Revenue Miscellaneous Revenue	12,000.00	12,000.00	3,820.00	750,993.70	0.00	738,993.70 6,258.28 %	6,258.28 %
	Category: R60 - Miscellaneous Revenue Total:	12,000.00	12,000.00	3,820.00	750,993.70	0.00	738,993.70 6,158.28%	6,158.28%
Category: R62 - Intergovernmental Tsfrs 001-0600-4627 Xfer Designate	d Tax	1,484,584.00	1,484,584.00	123,715.00	1,360,865.00	0.00	-123,719.00	8.33 %
	Category: R62 - Intergovernmental Tsfrs Total:	1,484,584.00	1,484,584.00	123,715.00	1,360,865.00	0.00	-123,719.00	8.33%
Category: R66 - Sale of Equipment 001-0600-4900 Sale of Fi	iquipment Sale of Fixed Assets	25,000.00	25,000.00	0.00	0.00	0.00	-25,000.00	100.00 %
	Category: R66 - Sale of Equipment Total:	25,000.00	25,000.00	00.00	0.00	0.00	-25,000.00	100.00%
Category: R68 - Donation Revenue 001-0600-4680 Donation	n Revenue Donation Revenue	0.00	0.00	0.00	8,800.00	0.00	8,800.00	0.00 %
	Category: R68 - Donation Revenue Total:	0.00	0.00	0.00	8,800.00	0.00	8,800.00	0.00%
Category: R70 - Grant Revenue 001-0600-4700	evenue Grant - Police DUI/Step	26,700.00	26,700.00	2,920.68	22,287.87	0.00	-4,412.13	16.52 %
001-0600-4702	Grant - Body Armor	4,500.00	4,500.00	0.00	0.00	0.00	-4,500.00	100.00 %
001-0600-4704	Grant - JAG Equip	2,500.00	2,500.00	0.00	0.00	0.00	-2,500.00	100.00 %
	Category: R70 - Grant Revenue Total:	33,700.00	33,700.00	2,920.68	22,287.87	0.00	-11,412.13	33.86%
	Revenue Total:	1,556,064.00	1,556,064.00	130,522.82	2,143,685.11	0.00	587,621.11	37.76%
capense Category: E01 - Personnel Expense	el Expense							
001-0600-5000	Salary Expense	2,172,416.61	2,172,416.61	186,490.99	2,187,201.38	00.00	-14,784.77	-0.68 %
001-0600-5005	SWB Reimbursement	184,986.00	184,986.00	46,246.50	169,570.50	0.00	15,415.50	8.33 %
001-0600-5010	Overtime Expense	65,000.00	65,000.00	940.95	67,456.83	0.00	-2,456.83	-3.78 %
001-0600-5020	FICA Expense	171,162.38	171,162.38	14,186.53	171,506.67	0.00	-344.29	-0.20 %
001-0600-5022	Unemployment Expense	2,460.00	2,460.00	35.33	1,520.42	0.00	939.58	38.19 %
001-0600-5025	Worker's Comp Expense	17,000.00	17,000.00	00.00	14,589.34	0.00	2,410.66	14.18 %
001-0600-5030	APERS Expense	12,106.54	12,106.54	946.66	11,137.66	0.00	968.88	8.00 %

Page 20 of 72

Budget Report					ш	For Fiscal: 2022 Period Ending: 11/30/2022	eriod Ending: 11	/30/2022
		Original Total Budget	Current Total Budget	Period Activity	Fiscal Activity	Encumbrances	Variance Favorable (Unfavorable)	Percent Remaining
001-0600-5035	LOPFI Expense	507,720.15	507,720.15	41,198.53	469,332.56	0.00	38,387.59	7.56 %
001-0600-5036	LOPFI Prem Advance	-155,000.00	-155,000.00	-7,075.25	-183,187.12	0.00	28,187.12	-18.19 %
001-0600-5040	Health Insurance Expense	370,499.16	370,499.16	29,183.70	309,089.94	0.00	61,409.22	16.57 %
001-0600-5050	Physical & Drug Screen Exp	3,000.00	3,000.00	00.0	2,347.00	0.00	653.00	21.77 %
001-0600-5055	Uniform Expense	16,000.00	16,000.00	755.19	12,256.55	0.00	3,743.45	23.40 %
001-0600-5056	Uniform Expenses - PR Benefit	15,500.00	15,500.00	00.0	12,150.00	0.00	3,350.00	21.61 %
001-0600-5057	Uniform Expense - New Officer	15,000.00	15,000.00	3,985.96	16,592.38	262.47	-1,854.85	-12.37 %
001-0600-5060	Travel & Training Expense	28,000.00	28,000.00	20.00	25,404.30	0.00	2,595.70	9.27 %
001-0600-5061	Training Aids	3,000.00	3,000.00	00.0	1,619.30	205.73	1,174.97	39.17 %
001-0600-5065	First Aid Expense	500.00	500.00	00.0	34.07	0.00	465.93	93.19 %
	Category: E01 - Personnel Expense Total:	3,429,350.84	3,429,350.84	316,915.09	3,288,621.78	468.20	140,260.86	4.09%
Category: E10 - Building & Grounds Exp	ng & Grounds Exp							
001-0600-5102	Repairs & Maint - Building	15,000.00	27,233.19	969.97	25,261.52	1,153.99	817.68	3.00 %
001-0600-5110	Utilities - Electric	13,992.00	13,992.00	1,237.00	14,466.61	0.00	-474.61	-3.39 %
001-0600-5111	Utilities - Gas	1,100.00	1,100.00	40.65	1,166.41	0.00	-66.41	-6.04 %
001-0600-5112	Utilities - Water	1,600.00	1,600.00	111.02	1,342.16	0.00	257.84	16.12 %
001-0600-5115	Com Exp - Tel Landline.Interne	27,328.92	27,328.92	356.42	17,264.84	500.00	9,564.08	35.00 %
001-0600-5116	Communication Exp - Cellular	47,580.00	47,845.00	5,664.14	44,098.42	278.25	3,468.33	7.25 %
001-0600-5120	Insurance - Property	4,733.00	4,733.00	13,599.39	13,599.39	0.00	-8,866.39	-187.33 %
001-0600-5130	Sanitation	780.00	780.00	112.38	789.89	0.00	-9.89	-1.27 %
001-0600-5142	Janitorial Supplies and Main	5,000.00	5,000.00	384.64	4,855.74	0.00	144.26	2.89 %
	Category: E10 - Building & Grounds Exp Total:	117,113.92	129,612.11	22,475.61	122,844.98	1,932.24	4,834.89	3.73%
Category: E20 - Vehicle Expense	e Expense							
001-0600-5200	Fuel Expense	120,000.00	186,000.00	18,558.71	204,824.30	0.00	-18,824.30	-10.12 %
001-0600-5210	Service & Repair - Vehicle	50,000.00	52,590.60	2,134.91	65,495.94	0.00	-12,905.34	-24.54 %
001-0600-5212	Service & Repair - Equipment	1,500.00	1,500.00	0.00	1,313.11	0.00	186.89	12.46 %
001-0600-5213	Equipment Repairs	3,000.00	3,000.00	340.00	1,532.33	0.00	1,467.67	48.92 %
001-0600-5214	Service & Repair - Heavy Equip	750.00	750.00	0.00	00.00	0.00	750.00	100.00 %
001-0600-5218	Tire Expense	15,000.00	15,000.00	0.00	11,909.58	0.00	3,090.42	20.60 %
001-0600-5225	Insurance Expense - Vehicle	25,000.00	25,474.76	00.00	21,515.53	9,026.77	-5,067.54	-19.89 %
001-0600-5230	Radios	5,000.00	7,877.66	00.00	2,877.66	0.00	5,000.00	63.47 %
001-0600-5245	Narcotics Rental	30,000.00	30,000.00	0.00	00.00	0.00	30,000.00	100.00 %
	Category: E20 - Vehicle Expense Total:	250,250.00	322,193.02	21,033.62	309,468.45	9,026.77	3,697.80	1.15%
Category: E30 - Supply Expense	/ Expense							
001-0600-5300	Supplies - Office	6,000.00	6,000.00	302.89	4,571.96	0.00	1,428.04	23.80 %
001-0600-5310	Supplies - Weapons	20,000.00	21,309.61	1,406.02	20,329.13	0.00	980.48	4.60 %
001-0600-5312	Supplies - Ammunition	19,600.00	21,343.88	4,200.00	9,746.31	7,286.21	4,311.36	20.20 %
001-0600-5314	Supplies - Vests	10,000.00	33,000.00	00.00	25,219.97	630.18	7,149.85	21.67 %
001-0600-5322	Supplies - Operating - CID	2,900.00	2,900.00	00.00	3,065.23	0.00	-165.23	-5.70 %
001-0600-5350	Postage Expense	800.00	1,300.00	12.67	374.76	208.78	716.46	55.11 %

Page 21 of 72

Budget Report					ц	For Fiscal: 2022 Period Ending: 11/30/2022	riod Ending: 11,	30/2022
					l anti		Variance	Dercent
		Original Total Budget	Current Total Budget	Activity	Activity	Encumbrances		Remaining
001-0600-5380	Prisoner Care Expense	500.00	500.00	0.00	0.00	0.00	500.00	100.00 %
	Category: E30 - Supply Expense Total:	59,800.00	86,353.49	5,921.58	63,307.36	8,125.17	14,920.96	17.28%
Category: E40 - Operations Expense	ons Expense Duros & subscriptions	2,000,00	2.000.00	0.00	1,964.00	0.00	36.00	1.80 %
	Comm Crime Drevention Outreach	5 900.00	5.900.00	1.179.43	5,156.61	271.55	471.84	8.00 %
0232-0000-1000	Colline Crime Frevencion Outreach Safaty Program	2.000.00	2.000.00	934.00	1,433.00	00.0	567.00	28.35 %
001-0600-5531	Badios - Police	1,200.00	1,200.00	0.00	0.00	0.00	1,200.00	100.00 %
	Category: E40 - Operations Expense Total:	11,100.00	11,100.00	2,113.43	8,553.61	271.55	2,274.84	20.49%
Category: E55 - Professional Services	ional Services							
001-0600-5553	Prof Services - Advertising	1,000.00	1,000.00	0.00	00.00	0.00	1,000.00	100.00 %
001-0600-5586	Prof Services - Other	6,000.00	11,700.00	318.75	9,271.99	480.00	1,948.01	16.65 %
001-0600-5589	Prof Services - Printing	500.00	500.00	0.00	262.99	229.09	7.92	1.58 %
	Category: E55 - Professional Services Total:	7,500.00	13,200.00	318.75	9,534.98	209.00	2,955.93	22.39%
Category: E60 - Miscellaneous Expense	aneous Expense				L1 100	C 010 C	06 911 16	01 00 %
001-0600-5604	Hardware - New & Renewals	38,000.00	38,000.00	0.00	11.658	5,948.03	07.011/10	% 00'TO
001-0600-5608	Software - New & Renewals	46,025.00	46,025.00	0.00	44,756.96	150.00	1,118.04	2.43 %
001-0600-5616	Interpreter-Police	500.00	500.00	0.00	0.00	0.00	500.00	100.00 %
001-0600-5617	Misc/Equipment Police	800.00	800.00	00.00	293.59	0.00	506.41	63.30 %
	Category: E60 - Miscellaneous Expense Total:	85,325.00	85,325.00	0.00	45,985.72	6,098.63	33,240.65	38.96%
Category: E70 - Grant Expense 001-0600-5700	xpense Grant Expense	4,500.00	4,500.00	0.00	0.00	0.00	4,500.00	100.00 %
001-0600-5705	Grant Expense - DUI/Step	26,700.00	26,700.00	1,391.81	19,799.22	0.00	6,900.78	25.85 %
	Category: E70 - Grant Expense Total:	31,200.00	31,200.00	1,391.81	19,799.22	0.00	11,400.78	36.54%
Category: E72 - Bond Expense	xpense	CC 011 000	15 336 100	AC 416 27	550 771 AD	197 109 88	149 935 43	16.64 %
001-0600-5840	Principal for Loans	808 119 73	901,266,71	45.416.37	559.221.40	192.109.88	149,935.43	16.64%
						č		
Category: E80 - Fixed Assets 001-0600-5806	ssets Fixed Assets - Buildings	0.00	585,000.00	6,575.00	573,794.66	0.00	11,205.34	1.92 %
001-0600-5808	Fixed Assets - Vehicles	0.00	211,000.00	31,821.06	241,820.13	0.00	-30,820.13	-14.61 %
001-0600-5810	Fixed Assets - Equipment	0.00	464,384.58	00.00	263,978.41	0.00	200,406.17	43.16 %
	Category: E80 - Fixed Assets Total:	0.00	1,260,384.58	38,396.06	1,079,593.20	0.00	180,791.38	14.34%
Category: E85 - Interest Expense	t Expense					C1 JOC 0	10 COC CC	70 DC
001-0600-5850	Interest Expense	92,697.62	80,/59.14	3,5/4.00	10.0/0/64	8,290.12	74,202,02	0/ 16.02
	Category: E85 - Interest Expense Total:	92,697.62	80,759.14	3,574.06	49,070.57	8,296.12	23,392.45	%/6.87
	Expense Total:	4,892,456.61	6,350,744.89	457,556.38	5,556,001.27	227,037.65	567,705.97	8.94%
	Department: 0600 - Police Surplus (Deficit):	-3,336,392.61	-4,794,680.89	-327,033.56	-3,412,316.16	-227,037.65	1,155,327.08	24.10%

Page 22 of 72

Budget Report					ŭ	For Fiscal: 2022 Period Ending: 11/30/2022	riod Ending: 11,	/30/2022
		Original Total Budget	Current Total Budget	Period Activity	Fiscal Activity	Encumbrances	Variance Favorable Percent (Unfavorable) Remaining	Percent Remaining
Department: 0610 - Police - Dispatch Revenue	e - Dispatch							
Category: R60 - Miscellaneous Revenue 001-0610-4650 Emerg Teleph	ellaneous Revenue Emerg Telephone Service Rev	238,000.00	238,000.00	0.00	243,518.15	0.00	5,518.15	102.32 %
	Category: R60 - Miscellaneous Revenue Total:	238,000.00	238,000.00	00.0	243,518.15	0.00	5,518.15	2.32%
	Revenue Total:	238,000.00	238,000.00	0.00	243,518.15	00.00	5,518.15	2.32%
Expense Category: E01 - Personnel Expense	nnel Expense							
001-0610-5000	Salary Expense	420,480.26	420,480.26	22,670.08	306,479.66	0.00	114,000.60	27.11 %
001-0610-5010	Overtime Expense	80,000.00	80,000.00	6,440.45	82,423.83	0.00	-2,423.83	-3.03 %
001-0610-5020	FICA Expense	38,067.99	38,067.99	2,168.75	29,139.89	0.00	8,928.10	23.45 %
001-0610-5022	Unemployment Expense	840.00	840.00	0.00	419.45	0.00	420.55	50.07 %
001-0610-5025	Worker's Comp Expense	10,000.00	10,000.00	0.00	8,581.99	0.00	1,418.01	14.18 %
001-0610-5030	APERS Expense	69,755.42 84 000 00	69,755.42	4,459.72	57,206.57	0.00	12,548.85	17.99 %
0400-0100-100	regiummoure capense Category: F01 - Personnel Expense Total:	704.133.67	704.133.67	40.719.06	537,720.31	00.0	166 413 36	73.63%
Category: E55 - Professional Services	nsio - Pisn	1.950.00	1.950.00	00.0	00.0	00.0	1 950 00	100 00 %
	Category: FSS - Drofessional Services Total:	1 950 00	1 950.00	00.0	00.0	000	1 950 00	100 00%
Category: E64 - Reimbursement								
001-0610-5650	Emerg Telephone Service Exp	67,640.00	67,640.00	0.00	66,194.22	0.00	1,445.78	2.14 %
	Category: E64 - Reimbursement Total:	67,640.00	67,640.00	00.0	66,194.22	00.00	1,445.78	2.14%
Category: E80 - Fixed Assets	l Assets Fived Accete - Vahirlae		3 500 00		96 800 6		1 051 74	30.05 %
001-0610-5816	Fixed Assets - Infrastructure	0.00	20,000.00	13,169.62	13,169.62	0.00	6.830.38	34.15 %
	Category: E80 - Fixed Assets Total:	0.00	23,500.00	13,169.62	15,617.88	0.00	7,882.12	33.54%
	Expense Total:	773,723.67	797,223.67	53,888.68	619,532.41	0.00	177,691.26	22.29%
	Department: 0610 - Police - Dispatch Surplus (Deficit):	-535,723.67	-559,223.67	-53,888.68	-376,014.26	0.00	183,209.41	32.76%
Department: 0620 - Police - SRO	e - SRO							
Revenue Category: R64 - Reimbursement	hursement							
001-0620-4640	Reimbursement Rev- SRO	293,000.00	293,000.00	0.00	296,350.00	0.00	3,350.00	101.14 %
	Category: R64 - Reimbursement Total:	293,000.00	293,000.00	00.0	296,350.00	0.00	3,350.00	1.14%
	Revenue Total:	293,000.00	293,000.00	0.00	296,350.00	00.0	3,350.00	1.14%
Expense Category: E01 - Personnel Expense	nnel Expense							
001-0620-5000	Salary Expense	374,128.02	374,128.02	30,859.58	369,988.32	0.00	4,139.70	1.11 %
001-0620-5010	Overtime Expense	1,000.00	1,000.00	1,078.62	1,444.18	0.00	-444.18	-44.42 %

Page 23 of 72

Budget Report					ų	For Fiscal: 2022 Period Ending: 11/30/2022	riod Ending: 11/	30/2022
		Original Total Budget	Current Total Budget	Period Activity	Fiscal Activity	Encumbrances	Variance Favorable (Unfavorable)	Percent Remaining
001-0620-5020	FICA Expense	28,697.29	28,697.29	2,372.37	27,856.78	0.00	840.51	2.93 %
001-0620-5022	Unemployment Expense	480.00	480.00	00.0	239.96	0.00	240.04	50.01 %
001-0620-5025	Worker's Comp Expense	7,000.00	7,000.00	00.00	6,007.41	0.00	992.59	14.18 %
001-0620-5035	LOPFI Expense	88,155.09	88,155.09	7,505.48	78,374.57	0.00	9,780.52	11.09 %
001-0620-5036	LOPFI Prem Advance	-22,000.00	-22,000.00	-1,248.57	-29,590.10	0.00	7,590.10	-34.50 %
001-0620-5040	Health Insurance Expense	80,433.60	80,433.60	6,276.10	62,250.46	0.00	18,183.14	22.61 %
001-0620-5050	Physical & Drug Screen Exp	500.00	500.00	00.00	00.69	0.00	431.00	86.20 %
001-0620-5056	Uniform Expenses	8,400.00	8,400.00	00.00	5,256.98	0.00	3,143.02	37.42 %
001-0620-5060	Travel & Training Expense	12,000.00	12,000.00	0.00	11,218.70	0.00	781.30	6.51 %
	Category: E01 - Personnel Expense Total:	578,794.00	578,794.00	46,843.58	533,116.26	0.00	45,677.74	7.89%
Category: E10 - Building & Grounds Exp 001-0620-5116	ig & Grounds Exp Communication Exp - Cellular	00.000.6	9,600.00	729.79	7,625.83	0.00	1,974.17	20.56 %
	Category: E10 - Building & Grounds Exp Total:	9,600.00	9,600.00	729.79	7,625.83	0.00	1,974.17	20.56%
Category: E60 - Miscellaneous Expense	laneous Expense							1000000
001-0620-5608	Software - New & Renewals	2,500.00	2,500.00	0.00	0.00	0.00	2,500.00	100.00 %
	Category: E60 - Miscellaneous Expense Total:	2,500.00	2,500.00	0.00	0.00	0.00	2,500.00	100.00%
	Expense Total:	590,894.00	590,894.00	47,573.37	540,742.09	0.00	50,151.91	8.49%
	Department: 0620 - Police - SRO Surplus (Deficit):	-297,894.00	-297,894.00	-47,573.37	-244,392.09	0.00	53,501.91	17.96%
Department: 0630 - Police - K9	- K9							
Expense Category: F30 - Supply Expense	Exnense							
001-0630-5306	Supplies - Food Allowance	1,800.00	1,800.00	35.16	35.16	1,796.93	-32.09	-1.78 %
	Category: E30 - Supply Expense Total:	1,800.00	1,800.00	35.16	35.16	1,796.93	-32.09	-1.78%
Category: E40 - Operations Expense 001-0630-5500 K9 Trainin	tions Expense K9 Training	5,500.00	5,500.00	87.44	5,619.39	250.00	-369.39	-6.72 %
	Category: E40 - Operations Expense Total:	5,500.00	5,500.00	87.44	5,619.39	250.00	-369.39	-6.72%
Category: E55 - Professional Services 001-0630-5592 Prof Service	sional Services Prof Services - Veterinarian	3,000.00	3,000.00	0.00	1,245.31	0.00	1,754.69	58.49 %
	Category: E55 - Professional Services Total:	3,000.00	3,000.00	0.00	1,245.31	0.00	1,754.69	58.49%
	Expense Total:	10,300.00	10,300.00	122.60	6,899.86	2,046.93	1,353.21	13.14%
	Department: 0630 - Police - K9 Total:	10,300.00	10,300.00	122.60	6,899.86	2,046.93	1,353.21	13.14%
	Fund: 001 - General Fund Surplus (Deficit):	197,055.54	-2,754,847.89	150,754.08	-404,030.14	-701,091.70	1,649,726.05	59.88%
Fund: 002 - Sales Tax Fund Department: 0100 - Administration	istration							
Revenue								
Category: R10 - Taxes - Sales 002-0100-4105 0n	- Sales One Cent Sales Tax	5,938,336.00	5,938,336.00	541,634.91	5,701,929.86	0.00	-236,406.14	3.98 %
	Category: R10 - Taxes - Sales Total:	5,938,336.00	5,938,336.00	541,634.91	5,701,929.86	0.00	-236,406.14	3.98%

Page 24 of 72

	Original Total Budget	Current Total Budget	Period Activity	Fiscal Activity	Encumbrances	Variance Favorable Percent (Unfavorable) Remaining	Percent Remaining
evenue Interest Revenue	250.00	250.00	0.00	226.27	0.00	-23.73	9.49 %
Category: R85 - Interest Revenue Total:	250.00	250.00	00.0	226.27	0.00	-23.73	9.49%
Revenue Total:	5,938,586.00	5,938,586.00	541,634.91	5,702,156.13	0.00	-236,429.87	3.98%
pense Category: E62 - Intergovernmental Tsfr 00-5620	5.938.336.00	5.938.336.00	494.861.00	5 443 471 00		494 865 00	% 55 8
Category: E62 - Intergovernmental Tsfr Total:	5,938,336.00	5,938,336.00	494,861.00	5,443,471.00	0.00	494,865.00	8.33%
Expense Total:	5,938,336.00	5,938,336.00	494,861.00	5,443,471.00	0.00	494,865.00	8.33%
Department: 0100 - Administration Surplus (Deficit):	250.00	250.00	46,773.91	258,685.13	00.0	258,435.13 03,374.05%	3,374.05%
Fund: 002 - Sales Tax Fund Surplus (Deficit):	250.00	250.00	46,773.91	258,685.13	00.0	258,435.13 03,374.05%	3,374.05%
AT&T / SW Bell Franchise Fee	150,000.00	80,000.00	0.00	47,289.87	0.00	-32,710.13	40.89 %
Centerpoint Energy Franchise Fee	200,000.00	200,000.00	00.0	256,529.61	0.00	56,529.61	128.26 %
Fidelity Franchise Fee	15,000.00	15,000.00	0.00	28,813.97	0.00	13,813.97	192.09 %
Comcast Cable Franchise Fee	75,000.00	75,000.00	17,796.33	73,924.08	0.00	-1,075.92	1.43 %
Entergy Franchise Fee	600,000.00	600,000.00	44,393.98	624,818.57	0.00	24,818.57	104.14 %
First Electric Franchise Fee	275,000.00	275,000.00	39,221.64	422,669.59	00.00	147,669.59	153.70 %
Windstream Franchise Fee	15,000.00	15,000.00	0.00	13,957.95	00.00	-1,042.05	6.95 %
Category: R50 - Sale of Services Total:	1,330,000.00	1,260,000.00	101,411.95	1,468,003.64	00.00	208,003.64	16.51%
Category: R85 - Interest Revenue							
Interest Revenue	300.00	300.00	0.00	249.80	0.00	-50.20	16.73 %
Category: R85 - Interest Revenue Total:	300.00	300.00	0.00	249.80	00.0	-50.20	16.73%
Revenue Total:	1,330,300.00	1,260,300.00	101,411.95	1,468,253.44	0.00	207,953.44	16.50%
pense Category: E62 - Intergovernmental Tsfr							
Xfer to General	175,000.00	175,000.00	29,166.68	160,416.66	14,583.34	0.00	0.00 %
Category: E62 - Intergovernmental Tsfr Total:	175,000.00	175,000.00	29,166.68	160,416.66	14,583.34	0.00	0.00%
Expense Total:	175,000.00	175,000.00	29,166.68	160,416.66	14,583.34	0.00	0.00%
Department: 0100 - Administration Surplus (Deficit):	1,155,300.00	1,085,300.00	72,245.27	1,307,836.78	-14,583.34	207,953.44	-19.16%

12/8/2022 9:35:32 AM

Page 25 of 72

Budget Report				ŭ	For Fiscal: 2022 Period Ending: 11/30/2022	eriod Ending: 11/	30/2022
	Original Total Budget	Current Total Budget	Period Activity	Fiscal Activity	Encumbrances	Variance Favorable Percent (Unfavorable) Remaining	Percent emaining
Department: 0800 - Street Expense Category: E62 - Intergovernmental Tsfr	00 000 649	02 000 849	53.786.97	591.402.82	00.0	57,597.38	8.87 %
	649,000.20	649,000.20	53,786.97	591,402.82	00.0	57,597.38	8.87%
Expense Total:	649,000.20	649,000.20	53,786.97	591,402.82	00.0	57,597.38	8.87%
Department: 0800 - Street Total:	649,000.20	649,000.20	53,786.97	591,402.82	00.0	57,597.38	8.87%
Fund: 003 - Franchise Fees Fund Surplus (Deficit):	506,299.80	436,299.80	18,458.30	716,433.96	-14,583.34	265,550.82	-60.86%
Fund: 005 - Designated Tax Fund Department: 0100 - Administration Revenue							
Category: R85 - Interest Revenue	700.00	700.00	0.00	160.23	0.00	-539.77	77.11 %
	700.00	700.00	00.0	160.23	0.00	-539.77	77.11%
Revenue Total:	700.00	700.00	00.0	160.23	0.00	-539.77	77.11%
Department: 0100 - Administration Total:	700.00	700.00	0.00	160.23	0.00	-539.77	77.11%
Department: 0200 - Animal Control							
r: R10 - Taxes - Sa	202 824 00	202 824 00	54 163 AG	568 662 21		-25 171 79	4.24 %
Category: R10 - Taxes - Sales Total:	593,834.00	593,834.00	54,163.49	568,662.21	0.00	-25,171.79	4.24%
Revenue Total:	593,834.00	593,834.00	54,163.49	568,662.21	0.00	-25,171.79	4.24%
Expense Category: E62 - Intergovernmental Tsfr 005-0200-5620 xfer to General - AC	593.834.00	593,834.00	49,486.00	544,346.00	0.00	49,488.00	8.33 %
	593,834.00	593,834.00	49,485.00	544,346.00	0.00	49,488.00	8.33%
Expense Total:	593,834.00	593,834.00	49,486.00	544,346.00	0.00	49,488.00	8.33%
Department: 0200 - Animal Control Surplus (Deficit):	0.00	00.0	4,677.49	24,316.21	0.00	24,316.21	0.00%
Department: 0400 - Parks Revenue Category: R10 - Taxes - Sales							
005-0400-4100 Designated Tax - Park	593,834.00	593,834.00	54,163.49	570,192.98	0.00	-23,641.02	3.98%
Category: R10 - Taxes - Sales Total:	593,834.00	593,834.00	54,163.49	570,192.98	0.00	-23,641.02	3.98%
Revenue Total:	593,834.00	593,834.00	54,163.49	570,192.98	0.00	-23,641.02	3.98%

Page 26 of 72

Merrino General - Dryf, Ker to General - Dryf, Gegoryr Ed2 - Intergovernental Taf' Total         99,834.00         99,834.00         99,834.00         99,834.00         99,834.00         99,834.00         99,486.00         94,346.00         0.00         -           Cacegoryr Ed2 - Intergovernental Taf' Total         99,84.00         99,486.00         544,560         544,560         0.00         -         -         -         - <td></td> <td></td> <td>Original Total Budget</td> <td>Current Total Budget</td> <td>Period Activity</td> <td>Fiscal Activity</td> <td>Encumbrances</td> <td>Variance Favorable (Unfavorable) R</td> <td>Percent</td>			Original Total Budget	Current Total Budget	Period Activity	Fiscal Activity	Encumbrances	Variance Favorable (Unfavorable) R	Percent
Category: E62 - Intergovermental Tst <sup>1</sup> Total:         593,834.00         593,834.00         593,834.00         594,346.00         544,346.00         0.00	- Intergovernmental Tsfr Xfer to General - Park		593,834.00	593,834.00	49,486.00	544,346.00	0.0	49,488.00	8.33 %
Expense Total:         293,834.00         59,384.00         54,346.00         600           -sales         0.00         4,677.49         55,346.59         0.00         -           -sales         0.00         0.00         4,677.49         55,346.59         0.00         -           -sales         cregory: R10 - Taxe - Sales Total:         1,484,584.00         1,484,584.00         135,408.73         1,475,482.48         0.00         -           Revenue Total:         Cregory: R10 - Taxe - Sales Total:         1,484,584.00         1,387,085.70         0.00         -         0.00         -           Werto General - Frie         Cregory: R22 - Intergovernmental Tsfr Total:         1,484,584.00         1,484,584.00         1,327,155.00         1,360,855.00         0.00         -           Vierto General - Frie         Cregory: R10 - Taxes - Sales Total:         1,484,584.00         1,484,584.00         1,3775.00         1,360,855.00         0.00         -           Seles         Designation         Cregory: R10 - Taxes - Sales Total:         1,484,584.00         1,484,584.00         1,484,584.00         1,435,482.48         0.00         -         0.00         -         -         -         -         -         -         -         -         -         -         - </td <td>Category: E62 - Int</td> <td>ergovernmental Tsfr Total:</td> <td>593,834.00</td> <td>593,834.00</td> <td>49,486.00</td> <td>544,346.00</td> <td>0.00</td> <td>49,488.00</td> <td>8.33%</td>	Category: E62 - Int	ergovernmental Tsfr Total:	593,834.00	593,834.00	49,486.00	544,346.00	0.00	49,488.00	8.33%
Sales         Department: 0400 - Parks Surplus (Deficit):         0.00         4,577,49         25,346,58         0.00           Sales         Designated Tax - Fire         (1,484,584,00)         1,484,584,00         1,435,482,48         0,000         0,000         1,484,584,00         1,484,584,00         1,484,584,00         1,484,584,00         1,484,584,00         1,484,584,00         1,484,584,00         1,484,584,00         1,484,584,00         1,4		Expense Total:	593,834.00	593,834.00	49,486.00	544,346.00	0.00	49,488.00	8.33%
-siles Designated Tax - Fire Category: R10 - Taxee - Saler Total: Revenue Total: Revenue Total: Revenue Total: Revenue Total: Revenue Total: 1,484,584,00	Department: 04	00 - Parks Surplus (Deficit):	0.00	0.00	4,677.49	25,846.98	0.00	25,846.98	0.00%
Designated far.         Caregory: R10 - Taxes - Safes Total         I_ABA,SB4.00         I_ABA,SB4.00 <thi_aba,sb4.00< th=""></thi_aba,sb4.00<>	es - Sa		1 101 501 00	1 101 501 00	CT 000 301	04 C04 3C4 4			
Revenue Total:         1,484,584,00         1,484,584,00         1,484,584,00         1,475,482,48         0.00           vernmental Tsfr Xfer to General - Fire Category: E62 - Intergovernmental Tsfr Total:         1,484,584,00         1,484,584,00         1,360,865,00         0,00           Expense Total:         1,484,584,00         1,484,584,00         1,360,865,00         0,00           Department: 0500 - Fire Surplus (Deficit):         0,00         11,693,73         64,617,48         0,00           Sales         0,00         1,484,584,00         1,484,584,00         1,361,580         0,00           Sales         Designated Tax - Police         1,484,584,00         1,484,584,00         1,484,584,00         1,484,584,00         1,435,482,482         0,00           Sales         Designated Tax - Police         1,484,584,00         1,484,584,00         1,444,584,00         1,425,482,48         0,00           Sales         Category: R10 - Taxes - Sales Total         1,484,584,00         1,444,584,00         1,425,482,48         0,00           Sales         Category: R10 - Taxes - Sales Total         1,484,584,00         1,444,584,00         1,425,482,48         0,00           Sales         Category: R10 - Taxes - Sales Total         1,484,584,00         1,444,584,00         1,425,482,48         0,00		y: R10 - Taxes - Sales Total:	1,484,584.00	1,484,584.00	135,408.73	1,425,482.48	0.00	-59,101.52	3.98%
Nermental Tstr Kir to General-File         1,484,584.00         1,484,584.00         1,23,715.00         1,360,865.00         0.00           Category: E62 - Intergovermental Tstr Total:         1,484,584.00         1,484,584.00         1,37,15.00         1,360,865.00         0.00           Expense Total:         1,484,584.00         1,37,15.00         1,360,865.00         0.00           Expense Total:         1,484,584.00         1,37,15.00         1,360,865.00         0.00           Department: 0500 - Fire Surplus (Deficit):         0.00         0.00         1,37,15.00         1,360,865.00         0.00           Sales         Designated Tax - Police         1,484,584.00         1,484,584.00         1,37,15.00         1,360,865.00         0.00           Sales         Designated Tax - Police         1,484,584.00         1,484,584.00         1,436,482.48         0.00           Revenee Total:         1,484,584.00         1,484,584.00         1,436,482.48         0.00           Net to General - Police         Category: R10 - Taxes - Sales Total:         1,484,584.00         1,377.15.00         1,360,865.00         0.00           Net to General - Police         Category: R10 - Taxes - Sales Total:         1,484,584.00         1,377.15.00         1,360,865.00         0.00           Net to General - Police		Revenue Total:	1,484,584.00	1,484,584.00	135,408.73	1,425,482.48	00.0	-59,101.52	3.98%
$ \begin{array}{c c c c c c c c c c c c c c c c c c c $	2 - Intergovernmental Tsfr Xfer to General - Fire		1,484,584.00	1,484,584.00	123,715.00	1,360,865.00	0.0	123,719.00	8.33 %
Expense Total:         1,484,584.00         123,715.00         1,360,865.00         0.00         .           Department: 0500 - Fire Surplus (Deficit):         0.00         1,484,584.00         1,484,584.00         11,693,73         64,617,48         0.00         .           -Sales           -Sales           -Sales         1,484,584.00         1,484,584.00         135,408.73         1,425,482.48         0.00           Revenue Total:         1,484,584.00         1,484,584.00         135,408.73         1,425,482.48         0.00           Voernmental Tsfr           Xfer to General - Police           Lategory: R10 - Taxes - Sales Total:         1,484,584.00         135,408.73         1,425,482.48         0.00           Voernmental Tsfr           Xfer to General - Police           Lategory: R10 - Taxes - Sales Total:         1,484,584.00         135,408.73         1,425,482.48         0.00           Viet of General - Police           Category: R10 - Taxes - Sales Total:         1,484,584.00         1,3715.500         1,360,865.00         0.00           Category: EG2 - Intergouernmental Tsfr         1,484,584.00         1,484,584.0	Category: E62 - Int	ergovernmental Tsfr Total:	1,484,584.00	1,484,584.00	123,715.00	1,360,865.00	0.00	123,719.00	8.33%
Department: 0500 - Fire Surplus (Deficit):         0.00         0.00         11,693.73         64,617.48         0.00           -Sales         -Sales         1,484,584.00         1,484,584.00         135,408.73         1,425,482.48         0.00           Designated Tax - Police         (ategory: R10 - Taxes - Sales Total:         1,484,584.00         1,484,584.00         135,408.73         1,425,482.48         0.00           Ker to General - Police         (ategory: R10 - Taxes - Sales Total:         1,484,584.00         1,484,584.00         135,408.73         1,425,482.48         0.00           Voernmental Tsfr         (ategory: E62 - intergovernmental Tsfr Total:         1,484,584.00         1,384,584.00         135,408.73         1,425,482.48         0.00           Viet to General - Police         1,484,584.00         1,484,584.00         1,484,584.00         1,337,15.00         1,360,865.00         0.00           Viet to General - Police         1,484,584.00         1,484,584.00         1,484,584.00         1,371,5.00         1,360,865.00         0.00           Viet to General - Police         Category: E62 - intergovernmental Tsfr Total:         1,484,584.00         1,484,584.00         1,371,5.00         1,360,865.00         0.00           Viet to General - Police         Extergory: E62 - intergovernmental Tsfr         1,484,584.00         <		Expense Total:	1,484,584.00	1,484,584.00	123,715.00	1,360,865.00	00.0	123,719.00	8.33%
-Sales -Sales -Sales -Sales - Lass, resc Police - Lass, resc	Department: (	)500 - Fire Surplus (Deficit):	0.00	0.00	11,693.73	64,617.48	0.00	64,617.48	0.00%
Designated lax - Police         1,484,584.00         1,484,584.00         1,484,584.00         1,484,584.00         1,484,584.00         1,484,584.00         1,484,584.00         1,484,584.00         1,484,584.00         1,484,584.00         1,484,584.00         1,484,584.00         1,484,584.00         1,484,584.00         1,35,408.73         1,425,482.48         0.00           overnmental Tsfr         1,484,584.00         1,484,584.00         1,484,584.00         1,35,408.73         1,425,482.48         0.00           overnmental Tsfr         0.00         1,484,584.00         1,484,584.00         1,360,865.00         0.00         0.00           view to General - Police         0.00         1,484,584.00         1,484,584.00         1,360,865.00         0.00         0.00           view to General - Police         0.00         1,484,584.00         1,484,584.00         1,23,715.00         1,360,865.00         0.00         0.00           other to General - Police         0.00         1,484,584.00         1,484,584.00         1,23,715.00         1,360,865.00         0.00         0.00           Stategory: E62         1.484,584.00         1,484,584.00         1,484,584.00         1,23,715.00         1,360,865.00         0.00           Department: 0600 - Police Surplus (Deficit):         0.00         0.00	- Sa								
Revenue Total:       1,484,584.00       1,484,584.00       135,408.73       1,425,482.48       0.00         voernmental Tsfr       voernmental Tsfr       1,484,584.00       1,484,584.00       135,408.73       1,425,482.00       0.00       0.00         Vier to General - Police       1,484,584.00       1,484,584.00       1,484,584.00       1,360,865.00       0.00		y: R10 - Taxes - Sales Total:	1,484,584.00 1,484,584.00	1,484,584.00 1,484,584.00	135,408.73 135,408.73	1,425,482.48 1,425,482.48	0.00	-59,101.52 -59,101.52	3.98 % 3.98%
vernmental Tsfr         Xfer to General - Police         1,484,584.00       1,484,584.00       1,360,865.00       0.00         Category: E62 - Intergovernmental Tsfr Total:         L484,584.00       1,484,584.00       1,360,865.00       0.00         Expense Total:         L484,584.00       1,484,584.00       1,360,865.00       0.00         Expense Total:         L484,584.00       1,360,865.00       0.00         Department: 0600 - Police Surplus (Deficit):       0.00       0.00       1,360,865.00       0.00       0.00         Department: 0600 - Police Surplus (Deficit):       0.00       1,484,584.00       1,360,865.00       0.00       0.00         Sales         Department: 0600 - Police Surplus (Deficit):       0.00       1,693.73       64,617.48       0.00         Sales         Designated Tax - Street         Category: R10 - Taxes - Sales Total:         L781,501.00       1,710,578.94       0.00         Revenue Total:         L781,501.00       1,720,578.94       0.00		Revenue Total:	1,484,584.00	1,484,584.00	135,408.73	1,425,482.48	0.00	-59,101.52	3.98%
Category: E62 - Intergovernmental Tsfr Total:       1,484,584.00       1,484,584.00       123,715.00       1,360,865.00       0.00          Expense Total:       Expense Total:       1,484,584.00       1,484,584.00       123,715.00       1,360,865.00       0.00          Department: 0600 - Police Surplus (Deficit):       0.00       0.00       11,693.73       64,617.48       0.00          • Sales       0.00       1,781,501.00       1,781,501.00       1,781,501.00       1,781,501.00       162,490.47       1,710,578.94       0.00         • Designated Tax - Street       1,781,501.00       1,781,501.00       1,781,501.00       162,490.47       1,710,578.94       0.00         Revenue Total:       1,781,501.00       1,781,501.00       162,490.47       1,710,578.94       0.00	. <b>2 - Intergovernmental Tsfr</b> Xfer to General - Police		1,484,584.00	1,484,584.00	123,715.00	1,360,865.00	0.00	123,719.00	8.33 %
Expense Total:       1,484,584.00       1,484,584.00       123,715.00       1,360,865.00       0.00       1,781,501.00       162,490.47       1,710,578.94       0.00       0.00       0.00       0.00       0.00       0.00       0.00       0.00       0.00       0.00       0.00       1710,578.94       0.00 </td <td>Category: E62 - Int</td> <td>ergovernmental Tsfr Total:</td> <td>1,484,584.00</td> <td>1,484,584.00</td> <td>123,715.00</td> <td>1,360,865.00</td> <td>00.00</td> <td>123,719.00</td> <td>8.33%</td>	Category: E62 - Int	ergovernmental Tsfr Total:	1,484,584.00	1,484,584.00	123,715.00	1,360,865.00	00.00	123,719.00	8.33%
Department: 0600 - Police Surplus (Deficit):         0.00         0.00         11,693.73         64,617.48         0.00           • Sales         0.00         1,781,501.00         1,781,501.00         1,781,501.00         162,490.47         1,710,578.94         0.00           • Designated Tax - Street         1,781,501.00         1,781,501.00         1,781,501.00         162,490.47         1,710,578.94         0.00           Revenue Total:         1,781,501.00         1,781,501.00         162,490.47         1,710,578.94         0.00		Expense Total:	1,484,584.00	1,484,584.00	123,715.00	1,360,865.00	0.00	123,719.00	8.33%
-Sales Designated Tax - Street Category: R10 - Taxes - Sales Total: 1,781,501.00 1,781,501.00 162,490.47 1,710,578.94 0.00 Revenue Total: 1,781,501.00 1,781,501.00 162,490.47 1,710,578.94 0.00	Department: 060	00 - Police Surplus (Deficit):	0.00	0.00	11,693.73	64,617.48	0.00	64,617.48	0.00%
Category: R10 - Taxes - Sales Total: 1,781,501.00 1,781,501.00 162,490.47 1,710,578.94 0.00 Revenue Total: 1,781,501.00 1,781,501.00 162,490.47 1,710,578.94 0.00	- Sa		1,781,501.00	1.781.501.00	162,490,47	1.710.578.94	0.0	-70.922.06	%86 C
le Total: 1,781,501.00 1,781,501.00 162,490.47 1.710.578.94 0.00		y: R10 - Taxes - Sales Total:	1,781,501.00	1,781,501.00	162,490.47	1,710,578.94	0.00	-70,922.06	3.98%
		Revenue Total:	1,781,501.00	1,781,501.00	162,490.47	1,710,578.94	0.00	-70,922.06	3.98%

Page 27 of 72

Budget Report				Ľ	For Fiscal: 2022 Period Ending: 11/30/2022	eriod Ending: 11	/30/2022
	Original Total Budget	Current Total Budget	Period Activity	Fiscal Activity	Encumbrances	Variance Favorable Percent (Unfavorable) Remaining	Percent Remaining
Expense Category: E62 - Intergovernmental Tsfr 005-0800-5622 Xfer to Street	1,781,501.00	1,781,501.00	148,458.00	1,633,038.00	0.00	148,463.00	8.33 %
	1,781,501.00	1,781,501.00	148,458.00	1,633,038.00	0.00	148,463.00	8.33%
Expense Total:	1,781,501.00	1,781,501.00	148,458.00	1,633,038.00	0.00	148,463.00	8.33%
Department: 0800 - Street Surplus (Deficit):	0.00	0.00	14,032.47	77,540.94	0.00	77,540.94	0.00%
Fund: 005 - Designated Tax Fund Surplus (Deficit):	700.00	700.00	46,774.91	257,099.32	0.00	256,399.32 36,628.47%	6,628.47%
Fund: 007 - Investment Account Department: 0100 - Administration							
Revenue Category: R85 - Interest Revenue 007-0100-4850	0.00	0.00	4.68	-116.51	0.0	-116.51	0.00 %
	00.00	0.00	4.68	-116.51	0.00	-116.51	0.00%
Revenue Total:	0.00	0.00	4.68	-116.51	0.00	-116.51	0.00%
Expense Category: E62 - Intergovernmental Tsfr 007-0100-5626 Xfer to Other	0.00	500,000.00	0.00	0.00	0.00	500,000.00	100.00 %
	00.0	500,000.00	0.00	0.00	0.00	500,000.00	100.00%
Category: E85 - Interest Expense 007-0100-5855 Loss	0.00	26,000.00	-8,108.70	45,513.50	0.00	-19,513.50	-75.05 %
	00.0	26,000.00	-8,108.70	45,513.50	0.00	-19,513.50	-75.05%
Expense Total:	0.00	526,000.00	-8,108.70	45,513.50	0.00	480,486.50	91.35%
Department: 0100 - Administration Surplus (Deficit):	00.0	-526,000.00	8,113.38	-45,630.01	0.00	480,369.99	91.33%
Fund: 007 - Investment Account Surplus (Deficit):	0.00	-526,000.00	8,113.38	-45,630.01	0.00	480,369.99	91.33%
Fund: 020 - Animal Control Donation Department: 0200 - Animal Control							
Revenue							
Category: R68 - Donation Revenue 020-0200-4680 Donation Revenue Ord 2011-24	2,500.00	2,500.00	0.00	7,586.85	0.00	5,086.85	303.47 %
	2,500.00	2,500.00	0.00	7,586.85	0.00	5,086.85	203.47%
Category: R85 - Interest Revenue 020-0200-4850 Interest Revenue	5.00	5.00	00.0	4.39	0.00	-0.61	12.20 %
	5.00	5.00	0.00	4.39	0.00	-0.61	12.20%
Revenue Total:	2,505.00	2,505.00	0.00	7,591.24	0.00	5,086.24	203.04%

Page 28 of 72

	F
	Original Total Budget
Budget Report	
Budge	

ding: 11/30/2022 al. 2022 Darind En - Fier 5

Budget Report					ш	For Fiscal: 2022 Period Ending: 11/30/2022	riod Ending: 11	/30/2022
		Original Total Budget	Current Total Budget	Period Activity	Fiscal Activity	Encumbrances	Variance Favorable Percent (Unfavorable) Remaining	Percent Remaining
r: E55 - Profession	1 Services							
A <u>020-020-020</u>	AC Donation Expense Category: E55 - Professional Services Total:	5,000.00	5,000.00	0.00	1,683.22 1,683.22	0.00	3,316.78 3,316.78	66.34 % 66.34%
	Expense Total:	5,000.00	5,000.00	0.00	1,683.22	0.00	3,316.78	66.34%
	Department: 0200 - Animal Control Surplus (Deficit):	-2,495.00	-2,495.00	0.00	5,908.02	0.00	8,403.02	336.79%
	Fund: 020 - Animal Control Donation Surplus (Deficit):	-2,495.00	-2,495.00	0.00	5,908.02	0.00	8,403.02	336.79%
Fund: 030 - Act 1256 of 1995 Court Department: 0300 - Court Revenue								
Category: R40 - Fines & Forfeitures 030-0300-4404 Act 1256	arfeitures Act 1256 Civil Division	71,250.00	71,250.00	1,015.00	15,305.00	0.00	-55,945.00	78.52 %
030-0300-4406 A	Act 1256 District Court Rev	330,000.00	330,000.00	24,982.03	251,884.17	0.00	-78,115.83	23.67 %
	Category: R40 - Fines & Forfeitures Total:	401,250.00	401,250.00	25,997.03	267,189.17	0.00	-134,060.83	33.41%
	Revenue Total:	401,250.00	401,250.00	25,997.03	267,189.17	00.00	-134,060.83	33.41%
/: E01 - Personnel	xpense							
030-0300-5072 A	Act 1256 Judge Retirement	5,200.00	5,200.00	394.84	4,343.24	0.00	856.76	16.48 %
	Category: E01 - Personnel Expense Total:	5,200.00	5,200.00	394.84	4,343.24	0.00	856.76	16.48%
Category: E40 - Operations Expense	s Expense Act 316 of 1001 Evanaco		350.00	CF 0 F	CC 001			
	ACL 310 OF 1331 EXPENSE Art 918 of 1983 Evonese	17 500 00	17 500 00	1 377 6A	14 760 0A	00.0	20.05 20.057 C	20.27 %
	Act 1256 Co Admin of Justice	140,500.00	140,500.00	10,741.60	115,066.61	0.00	25,433.39	18.10 %
030-0300-5430 A	Act 1256 Court Costs	15,250.00	15,250.00	1,181.04	12,991.44	0.00	2,258.56	14.81 %
<u>030-0300-5435</u> A	Act 1256 City Attorney	28,500.00	28,500.00	2,190.68	24,097.48	0.00	4,402.52	15.45 %
030-0300-5440 A	Act 1256 DFA (State)	167,250.00	167,250.00	8,094.37	70,259.91	0.00	96,990.09	57.99 %
	Act 1256 Ordinance 89-15	26,000.00	26,000.00	1,966.60	21,632.60	00.00	4,367.40	16.80 %
030-0300-5495 A	Act 1256 Intoximeter Expense	00.006	900.006	67.14	738.54	0.00	161.46	17.94 %
	Category: E40 - Operations Expense Total:	396,150.00	396,150.00	25,602.19	259,754.94	0.00	136,395.06	34.43%
	Expense Total:	401,350.00	401,350.00	25,997.03	264,098.18	0.00	137,251.82	34.20%
	Department: 0300 - Court Surplus (Deficit):	-100.00	-100.00	00.0	3,090.99	00.0	3,190.99	3,190.99%
	Fund: 030 - Act 1256 of 1995 Court Surplus (Deficit):	-100.00	-100.00	00.0	3,090.99	0.00	3,190.99	3,190.99%
Fund: 031 - Act 1809 of 2001 Court Auto Department: 0300 - Court	t Auto							
/: R40 - Fines & Fo	feitures							
031-0300-4408 A	Act 1809 of 2001 Revenue	29,426.00	29,426.00	2,255.00	31,723.90	00.0	2,297.90	107.81 %
	Category: R40 - Fines & Forfeitures Total:	29,426.00	29,426.00	2,255.00	31,723.90	0.00	2,297.90	7.81%

12/8/2022 9:35:32 AM

Page 29 of 72

Budget Report					Ĩ	For Fiscal: 2022 Period Ending: 11/30/2022	riod Ending: 11,	/30/2022
		Original Total Budget	Current Total Budget	Period Activity	Fiscal Activity	Encumbrances	Variance Favorable (Unfavorable)	Percent Remaining
Category: R85 - Interest Revenue	evenue Interest Revenue	20.00	20.00	0.00	5.07	0.00	-14.93	74.65 %
	Category: R85 - Interest Revenue Total:	20.00	20.00	0.00	5.07	00.0	-14.93	74.65%
	Revenue Total:	29,446.00	29,446.00	2,255.00	31,728.97	0.00	2,282.97	7.75%
Expense Category: E60 - Miscellaneous Expense 021 0200 5608	eous Expense Software - New & Renewals	40.000.00	40.000.00	2.675.26	21,939.17	4,063.88	13,996.95	34.99 %
	Category: E60 - Miscellaneous Expense Total:	40,000.00	40,000.00	2,675.26	21,939.17	4,063.88	13,996.95	34.99%
	Expense Total:	40,000.00	40,000.00	2,675.26	21,939.17	4,063.88	13,996.95	34.99%
	Department: 0300 - Court Surplus (Deficit):	-10,554.00	-10,554.00	-420.26	9,789.80	-4,063.88	16,279.92	154.25%
	Fund: 031 - Act 1809 of 2001 Court Auto Surplus (Deficit):	-10,554.00	-10,554.00	-420.26	9,789.80	-4,063.88	16,279.92	154.25%
Fund: 045 - Park 1/8 SalesTax O & M Department: 0400 - Parks Revenue	Σ							
Category: R10 - Taxes - Sales 045-0400-4110 Par	les Park 1/8 Sales Tax	742,292.00	742,292.00	67,704.36	712,741.23	0.00	-29,550.77	3.98 %
	Category: R10 - Taxes - Sales Total:	742,292.00	742,292.00	67,704.36	712,741.23	0.00	-29,550.77	3.98%
Category: R85 - Interest Revenue 045-0400-4850 Interest	evenue Interest Revenue	30.00	30.00	0.00	23.28	0.00	-6.72	22.40 %
	Category: R85 - Interest Revenue Total:	30.00	30.00	00.0	23.28	0.00	-6.72	22.40%
	Revenue Total:	742,322.00	742,322.00	67,704.36	712,764.51	0.00	-29,557.49	3.98%
Expense Category: E62 - Intergovernmental Tsfr 045-0400-5620 Xfer to Gener	inmental Tsfr Xfer to General	742,292.00	742,292.00	61,858.00	680,438.00	0.00	61,854.00	8.33 %
	Category: E62 - Intergovernmental Tsfr Total:	742,292.00	742,292.00	61,858.00	680,438.00	0.00	61,854.00	8.33%
	Expense Total:	742,292.00	742,292.00	61,858.00	680,438.00	0.00	61,854.00	8.33%
	Department: 0400 - Parks Surplus (Deficit):	30.00	30.00	5,846.36	32,326.51	0.00	32,296.51 07,655.03%	7,655.03%
	Fund: 045 - Park 1/8 SalesTax O & M Surplus (Deficit):	30.00	30.00	5,846.36	32,326.51	0.00	32,296.51 07,655.03%	7,655.03%
Fund: 051 - Act 833 of 1991 Fire Department: 0500 - Fire Revenue Category: R15 - Taxes - Property	perty							
051-0500-4150 S	State Turnback	20,000.00	20,000.00	00.0	28,908.31	0.00	8,908.31	144.54 %
	Category: R15 - Taxes - Property Total:	20,000.00	20,000.00	0.00	28,908.31	0.00	8,908.31	44.54%

Page 30 of 72

Budget Report					ш	For Fiscal: 2022 Period Ending: 11/30/2022	eriod Ending: 11	/30/2022
		Original Total Budget	Current Total Budget	Period Activity	Fiscal Activity	Encumbrances	Variance Favorable Percent (Unfavorable) Remaining	Percent Remaining
Category: R85 - Interest Revenue 051-0500-4850 Interest Revenue	P	15.00	15.00	0.00	6.93	0.00	-8.07	53.80 %
	Category: R85 - Interest Revenue Total:	15.00	15.00	0.00	6.93	0.00	-8.07	53.80%
	Revenue Total:	20,015.00	20,015.00	0.00	28,915.24	0.00	8,900.24	44.47%
Expense Category: E40 - Operations Expense 051-0500-5410 Act 833 Expense	٩	63,620.00	63,620.00	2,279.48	20,443.64	37,576.65	5,599.71	8.80 %
	Category: E40 - Operations Expense Total:	63,620.00	63,620.00	2,279.48	20,443.64	37,576.65	5,599.71	8.80%
	Expense Total:	63,620.00	63,620.00	2,279.48	20,443.64	37,576.65	5,599.71	8.80%
	Department: 0500 - Fire Surplus (Deficit):	-43,605.00	-43,605.00	-2,279.48	8,471.60	-37,576.65	14,499.95	33.25%
Fund	Fund: 051 - Act 833 of 1991 Fire Surplus (Deficit):	-43,605.00	-43,605.00	-2,279.48	8,471.60	-37,576.65	14,499.95	33.25%
Fund: 055 - Fire 3/8 SalesTax Department: 0500 - Fire Revenue								
Category: R10 - Taxes - Sales 055-0500-4120 Fire 3/8 Sales Tax	ax	2,226,876.00	2,226,876.00	203,113.09	2,138,223.68	0.00	-88,652.32	3.98 %
	Category: R10 - Taxes - Sales Total:	2,226,876.00	2,226,876.00	203,113.09	2,138,223.68	0.00	-88,652.32	3.98%
Category: R85 - Interest Revenue 055-0500-4850 Interest Revenue	e	100.00	100.00	0.00	48.52	0.00	-51.48	51.48 %
	Category: R85 - Interest Revenue Total:	100.00	100.00	0.00	48.52	0.00	-51.48	51.48%
	Revenue Total:	2,226,976.00	2,226,976.00	203,113.09	2,138,272.20	0.00	-88,703.80	3.98%
Expense Category: E62 - Intergovernmental Tsfr 055-0500-5620 Xfer to General		2,226,876.00	2,226,876.00	185,573.00	2,041,303.00	0.0	185,573.00	8.33 %
0	Category: E62 - Intergovernmental Tsfr Total:	2,226,876.00	2,226,876.00	185,573.00	2,041,303.00	0.00	185,573.00	8.33%
	Expense Total:	2,226,876.00	2,226,876.00	185,573.00	2,041,303.00	00.0	185,573.00	8.33%
	Department: 0500 - Fire Surplus (Deficit):	100.00	100.00	17,540.09	96,969.20	0.00	96,869.20 96,869.20%	6,869.20%
FL	Fund: 055 - Fire 3/8 SalesTax Surplus (Deficit):	100.00	100.00	17,540.09	96,969.20	0.00	96,869.20 96,869.20%	6,869.20%
Fund: 061 - Act 918 of 1983 Police Department: 0600 - Police Bevenue								
: R40 - Fines & Fo								
061-0600-4410 Admin of Justice Revenue	e Revenue	15,000.00	15,000.00	1,342.64	14,769.04	0.00	-230.96	1.54 %
	Category: R40 - Fines & Forfeitures Total:	15,000.00	15,000.00	1,342.64	14,769.04	0.00	-230.96	1.54%

Page 31 of 72

budget Report				-	For Fiscal: 2022 Period Ending: 11/30/2022	בנוסמ בנומוווצי דד	1 3U/ 2U24
	Original Total Budget	Current Total Budget	Period Activity	Fiscal Activity	Encumbrances	Variance Favorable Percent (Unfavorable) Remaining	Percent Remaining
Category: R85 - Interest Revenue	10.00	10.00	0.00	3.61	0.00	-6.39	63.90 %
	10.00	10.00	00.0	3.61	0.00	-6.39	63.90%
Revenue Total:	15,010.00	15,010.00	1,342.64	14,772.65	0.00	-237.35	1.58%
Expense Category: E60 - Miscellaneous Expense 061-0600-5600 Miscellaneous Expense	15,010.00	15,010.00	0.00	7,141.77	0.00	7,868.23	52.42 %
	15,010.00	15,010.00	0.00	7,141.77	0.00	7,868.23	52.42%
Expense Total:	15,010.00	15,010.00	0.00	7,141.77	0.00	7,868.23	52.42%
Department: 0600 - Police Surplus (Deficit):	0.00	00.0	1,342.64	7,630.88	0.00	7,630.88	0.00%
Fund: 061 - Act 918 of 1983 Police Surplus (Deficit):	0.00	0.00	1,342.64	7,630.88	0.00	7,630.88	0.00%
Fund: 062 - Act 988 of 1991 Emerg Veh Department: 0600 - Police Revenue							
Category: R40 - Fines & Forfeitures 062-0600-4402 Acr 988 of 1991 Revenue	12,000.00	12,000.00	525.00	5,124.24	0.00	-6,875.76	57.30 %
	12,000.00	12,000.00	525.00	5,124.24	0.00	-6,875.76	57.30%
Category: R85 - Interest Revenue 062-0600-4850 Interest Revenue	10.00	10.00	0.00	2.99	0.00	-7.01	70.10 %
	10.00	10.00	00.0	2.99	0.00	-7.01	70.10%
Revenue Total:	12,010.00	12,010.00	525.00	5,127.23	0.00	-6,882.77	57.31%
Expense Category: E40 - Operations Expense		00 000 C1	000	4,904,79	19.600.00	-12.504.79	-104.21 %
	12,000.00	12,000.00	0.00	4,904.79	19,600.00	-12,504.79	-104.21%
Expense Total:	12,000.00	12,000.00	00.0	4,904.79	19,600.00	-12,504.79	-104.21%
Department: 0600 - Police Surplus (Deficit):	10.00	10.00	525.00	222.44	-19,600.00	-19,387.56	-19,387.56 33,875.60%
Fund: 062 - Act 988 of 1991 Emerg Veh Surplus (Deficit):	10.00	10.00	525.00	222.44	-19,600.00	-19,387.56	-19,387.56 93,875.60%

Original Total Budget         Current Total Budget         Period Activity         Fiscal Activity           evenue Interest Revenue Interest Revenue Category: RSS - Interest Revenue Total:         0.00         0.00         0.24         2.67           evenue Interest Revenue Interest Revenue Extension         0.00         0.00         0.24         2.67           evenue Interest Revenue Interest Revenue Extension         0.00         0.00         0.24         2.67           Department: 0660 - Police Total:         0.00         0.00         0.00         0.24         2.67           Department: 0660 - Federal Drug Control Total:         0.00         0.00         0.00         0.00         0.00           Department: 0660 - Federal Drug Control Total:         0.00         0.00         0.00         0.00         0.00           Drug Seizure Revenue Category: RSS - Interest Revenue Total:         2.500.00         2.500.00         0.00         0.00         0.00           Vieterest Revenue Category: RSS - Interest Revenue Total:         2.500.00         2.500.00         0.00         0.00         0.00         0.00           Vieterest Revenue Category: RSS - Interest Revenue Total:         2.500.00         2.500.00         0.00         0.00         0.00         0.00         0.00         0.00         0.00         0.00
tegory: R85 - Interest Revenue Total:       0.00       0.24         Revenue Total:       0.00       0.24         Revenue Total:       0.00       0.24         Department: 0600 - Police Total:       0.00       0.24         Ind: 066 - Federal Drug Control Total:       0.00       0.00       0.24         Ind: 066 - Federal Drug Control Total:       0.00       0.00       0.24         Ind: 066 - Federal Drug Control Total:       0.00       0.00       0.24         Ind: 066 - Federal Drug Control Total:       0.00       0.00       0.24         Ind: 066 - Federal Drug Control Total:       0.00       0.00       0.24         Ind: 066 - Federal Drug Control Total:       0.00       0.00       0.24         Ind: 066 - Federal Drug Control Total:       0.00       0.00       0.24         Ind: 066 - Federal Drug Control Total:       2.500.00       0.00       0.00         gory: R40 - Fines & Forfeitures Total:       2.500.00       0.00       0.19         Revenue Total:       2.505.00       2.505.00       0.19         Revenue Total:       2.505.00       0.00       0.00         Revenue Total:       2.505.00       0.00       0.00         Revenue Total:       2.505.00       0.00
cond         cond <thcond< th="">         cond         cond         <th< td=""></th<></thcond<>
Revenue Total:         0.00         0.01         0.24           Department: 0600 - Police Total:         0.00         0.24         0.24           Ind: 066 - Federal Drug Control Total:         0.00         0.24         0.24           gory: R40 - Fines & Forfeitures Total:         2,500.00         2,500.00         0.00           gory: R40 - Fines & Forfeitures Total:         2,500.00         2,500.00         0.00           gory: R40 - Fines & Forfeitures Total:         2,500.00         2,500.00         0.00           gory: R40 - Fines & Forfeitures Total:         2,500.00         2,500.00         0.00           gory: R40 - Fines & Forfeitures Total:         2,500.00         0.00         0.19           regory: R85 - Interest Revenue Total:         2,505.00         0.19         0.19           regory: R85 - Interest Revenue Total:         2,505.00         0.00         0.19           resonue Total:         2,505.00         2,505.00         0.00           r: E60 - Miscellaneous Expense Total:         2,505.00         0.00         0.00           Fx60 - Miscellaneous Expense Total:         2,505.00         0.00         0.00         0.00
Department: 0600 - Police Total:         0.00         0.04         0.24           ind: 066 - Federal Drug Control Total:         0.00         0.24         0.24           gory: R40 - Fines & Forfeitures Total:         2,500.00         2,500.00         0.00           gory: R40 - Fines & Forfeitures Total:         2,500.00         2,500.00         0.00           gory: R40 - Fines & Forfeitures Total:         2,500.00         2,500.00         0.00           gory: R40 - Fines & Forfeitures Total:         2,500.00         2,500.00         0.00           gory: R40 - Fines & Forfeitures Total:         2,500.00         2,500.00         0.00           regory: R85 - Interest Revenue Total:         5.00         5.00         0.19           regory: R85 - Interest Revenue Total:         2,505.00         0.19         0.19           regory: R85 - Interest Revenue Total:         2,505.00         2,505.00         0.19           regory: R85 - Interest Revenue Total:         2,505.00         0.00         0.00           refore Expense Total:         2,505.00         0.00         0.00           fs60 - Miscellaneous Expense Total:         2,505.00         0.00         0.00
Ind: 066 - Federal Drug Control Total: ind: 066 - Federal Drug Control Total: gory: R40 - Fines & Forfeitures Total: gory: R40 - Fines & Forfeitures Total: gory: R55 - Interest Revenue Total: regory: R55 - In
gory: R40 - Fines & Forfeitures Total:       2,500.00       2,500.00       0.00         gory: R40 - Fines & Forfeitures Total:       2,500.00       2,500.00       0.00         tegory: R55 - Interest Revenue Total:       5.00       5.00       0.19         tegory: R55 - Interest Revenue Total:       5.00       5.00       0.19         resory: R55 - Interest Revenue Total:       5.00       5.00       0.19         resory: R55 - Interest Revenue Total:       2,505.00       0.19       0.19         resory: R55 - Interest Revenue Total:       2,505.00       0.19       0.19         resory: R55 - Interest Revenue Total:       2,505.00       0.19       0.19         resortat:       2,505.00       2,505.00       0.00       0.00         resortat:       2,505.00       2,505.00       0.00       0.00         Expense Total:       2,505.00       2,505.00       0.00       0.00
gory: R40 - Fines & Forfeitures Total:       2,500.00       2,500.00       0.00         gory: R40 - Fines & Forfeitures Total:       2,500.00       2,500.00       0.00         tegory: R85 - Interest Revenue Total:       5.00       5.00       0.19         tegory: R85 - Interest Revenue Total:       5.00       5.00       0.19         Revenue Total:       2,505.00       2,505.00       0.19         reform total:       2,505.00       2,505.00       0.19         reform total:       2,505.00       2,505.00       0.00         fremeue Total:       2,505.00       2,505.00       0.00         fremeue Total:       2,505.00       2,505.00       0.00         fremeue Total:       2,505.00       0.00       0.00         fremee Total:       2,505.00       0.00       0.00         fremee Total:       2,505.00       0.00       0.00
gory: R40 - Fines & Forfeitures Total:       2,500.00       0.00         tegory: R85 - Interest Revenue Total:       5.00       5.00       0.19         tegory: R85 - Interest Revenue Total:       5.00       5.00       0.19         Revenue Total:       2,505.00       2,505.00       0.19         reform:       2,505.00       2,505.00       0.19         reform:       2,505.00       2,505.00       0.00         reform:       2,505.00       2,505.00       0.00         reform:       2,505.00       2,505.00       0.00         f: E60 - Miscellaneous Expense Total:       2,505.00       2,505.00       0.00         Expense Total:       2,505.00       2,505.00       0.00
tegory: R85 - Interest Revenue Total: 5.00 5.00 0.19 Revenue Total: 5.00 0.19 Revenue Total: 2,505.00 2,505.00 0.19 ; E60 - Miscellaneous Expense Total: 2,505.00 2,505.00 0.00 Expense Total: 2,505.00 2,505.00 0.00
tegory: R85 - Interest Revenue Total: 5.00 5.00 0.19 Revenue Total: 2,505.00 2,505.00 0.19 /: E60 - Miscellaneous Expense Total: 2,505.00 2,505.00 0.00 Expense Total: 2,505.00 2,505.00 0.00
Revenue Total:         2,505.00         2,505.00         0.19                ·: E60 - Miscellaneous Expense Total:               2,505.00              2,505.00              0.00                ·: E60 - Miscellaneous Expense Total:               2,505.00              2,505.00              0.00                Expense Total:               2,505.00              2,505.00              0.00
y: E60 - Miscellaneous Expense Total: 2,505.00 2,505.00 0.00 Expense Total: 2,505.00 2,505.00 0.00 0.00 0.00
se Total: 2,505.00 2,505.00 0.00 se Total: 2,505.00 2,505.00 0.00
se Total: 2,505.00 2,505.00 0.00
Department: 0600 - Police Surplus (Deficit):         0.00         0.19         2.12
Fund: 068 - State Drug Control Surplus (Deficit): 0.00 0.00 0.19 2.12
180,023.97 180,023.97 13,473.11 180,084.88
Overtime Expense 635.00 635.00 0.00 393.77
13,820.42 1,01
180.00 180.00 0.00
500.00 0.00
27,676.95 27,676.95 2,064.13
26,180.40 26,180.40 1,660.03 24,23
Physical & Drug Screen Exp 300.00 300.00 0.00 0.00

Page 33 of 72

Budget Report					ш	For Fiscal: 2022 Period Ending: 11/30/2022	riod Ending: 11,	30/2022
		Original Total Budget	Current Total Budget	Period Activity	Fiscal Activity	Encumbrances	Variance Favorable (Unfavorable)	Percent Remaining
080-0140-5055	Uniform Expense	4,525.00	4,525.00	859.45	4,341.13 8 200 16	0.00	183.87	4.06 %
080-0140-5060	Travel & Training Expense Category: E01 - Personnel Expense Total:	260,366.74	263,866.74	20,372.75	258,958.09	0.00	4,908.65	1.86%
Category: E10 - Building & Grounds Exp 080-0140-5116 Communicatio	& Grounds Exp Communication Exp - Cellular	3,024.00	3,024.00	284.55	2,803.94	0.00	220.06	7.28 %
	Category: E10 - Building & Grounds Exp Total:	3,024.00	3,024.00	284.55	2,803.94	0.00	220.06	7.28%
Category: E20 - Vehicle Expense	Expense			CT 200	6 080 AA		1 119 56	15 55 %
080-0140-5200	Fuel Expense	7,200.00	1,200.00	1 1 7 8 1 7	6,000.44	0.00	-13.961.06	-139.61 %
080-0140-5210 080-0140-5218	Service & Repair - Venicle Tire Exnance	3.000.00	3,000.00	21.88	2,019.61	0.00	980.39	32.68 %
080-0140-5210	Insurance Expense - Vehicle	1,000.00	1,000.00	0.00	956.74	0.00	43.26	4.33 %
	Category: E20 - Vehicle Expense Total:	21,200.00	21,200.00	1,647.17	15,679.47	17,338.38	-11,817.85	-55.74%
Category: E30 - Supply Expense	xpense							
080-0140-5300	Supplies - Office	15,840.00	12,340.00	3,175.14	7,724.16	2,322.33	2,293.51	18.54 %
080-0140-5322	Supplies - Operating	5,000.00	5,000.00	28.56	4,284.25	0.00	715.75	14.32 %
080-0140-5380	Prisoner Care Expense	2,700.00	2,700.00	342.05	996.15	0.00	1,703.85	63.11 %
	Category: E30 - Supply Expense Total:	23,540.00	20,040.00	3,545.75	13,004.56	2,322.33	4,713.11	23.52%
Category: E40 - Operations Expense	ons Expense							
080-0140-5515	Elections or Permit Fee Exp	1,200.00	1,200.00	0.00	200.00	0.00	1,000.00	83.33 %
080-0140-5520	Public Education Expense	5,000.00	5,000.00	1,008.73	4,399.91	541.13	58.96	1.18 %
	Category: E40 - Operations Expense Total:	6,200.00	6,200.00	1,008.73	4,599.91	541.13	1,058.96	17.08%
Category: E55 - Professional Services	onal Services							
080-0140-5571	Prof Services - Engineering	100,000.00	129,910.00	27,628.31	74,194.54	52,738.46	2,977.00	2.29 %
080-0140-5574	Prof Services - GIS	1,000.00	1,000.00	0.00	0.00	0.00	1,000.00	100.00 %
080-0140-5589	Prof Services - Printing	250.00	250.00	0.00	0.00	0.00	250.00	100.00 %
	Category: E55 - Professional Services Total:	101,250.00	131,160.00	27,628.31	74,194.54	52,738.46	4,227.00	3.22%
	Expense Total:	415,580.74	445,490.74	54,487.26	369,240.51	72,940.30	3,309.93	0.74%
	Department: 0140 - Stormwater Total:	415,580.74	445,490.74	54,487.26	369,240.51	72,940.30	3,309.93	0.74%
Department: 0800 - Street								
Revenue								
Category: R10 - Taxes - Sales	Sales			C7 200 11	57 70 107 77	00.0	90 197 77	119.78 %
080-0800-4152		420,000.00	AFE 000 00	EJ 200 11	TT TOT 107 77	000	90 197.77	19.78%
	Category: K10 - Taxes - Sales Total:	456,000.00	456,000.00	11.026,26	11.161,040	00.0		
Category: R15 - Taxes - Property 080-0800-4150 State T	Property State Turnback	924,000.00	974,000.00	99,049.94	1,083,087.52	0.00	109,087.52	111.20 %
080-0800-4151	Saline County Treasurer	444,000.00	494,000.00	131,779.17	513,366.70	0.00	19,366.70	103.92 %
	Category: R15 - Taxes - Property Total:	1,368,000.00	1,468,000.00	230,829.11	1,596,454.22	0.00	128,454.22	8.75%

Page 34 of 72

Budget Report					ũ	For Fiscal: 2022 Period Ending: 11/30/2022	riod Ending: 11	/30/2022
		Original Total Budget	Current Total Budget	Period Activity	Fiscal Activity	Encumbrances	Variance Favorable Percent (Unfavorable) Remaining	Percent Semaining
Category: R60 - Miscellaneous Revenue 080-0800-4600 Miscellaneous		1,000.00	9,867.05	13,476.71	24,703.51	0.00	14,836.46	250.36 %
	Category: R60 - Miscellaneous Revenue Total:	1,000.00	9,867.05	13,476.71	24,703.51	0.00	14,836.46	150.36%
Category: R62 - Intergovernmental Tsfrs 080-0800-4627 Xfer Designate	rernmental Tsfrs Xfer Designated Tax	1,781,501.00	1,781,501.00	148,458.00	1,633,038.00	0.00	-148.463.00	8.33 %
	Category: R62 - Intergovernmental Tsfrs Total:	1,781,501.00	1,781,501.00	148,458.00	1,633,038.00	0.00	-148,463.00	8.33%
Category: R64 - Reimbursement 080-0800-4640 Reimb	ursement Reve	725,000.00	725,000.00	0.00	223,456.34	0.00	-501,543.66	69.18 %
	Category: R64 - Reimbursement Total:	725,000.00	725,000.00	0.00	223,456.34	0.00	-501,543.66	69.18%
Category: R85 - Interest Revenue 080-0800-4850 Interesi	Revenue Interest Revenue	775.00	775.00	0.00	0.0	0.00	-775.00	100.00 %
	Category: R85 - Interest Revenue Total:	775.00	775.00	0.00	00.00	00.00	-775.00	100.00%
	Revenue Total:	4,332,276.00	4,441,143.05	445,153.93	4,023,849.84	00.0	-417,293.21	9.40%
Expense								
Category: E01 - Personnel Expense	el Expense	640 751 00	640 7E1 00					
080-0800-5005	SWB Reimbursement	169.571.00	169.571.00	28.261.82	155.440.09	0.00	158,145.U3	28.95 % 0.00 %
080-0800-5010	Overtime Expense	7,200.00	7,200.00	175.05	5,488.41	0.00	1.711.59	23.77 %
080-0800-5020	FICA Expense	50,043.24	50,043.24	3,391.54	35,203.43	0.00	14,839.81	29.65 %
080-0800-5022	Unemployment Expense	1,140.00	1,140.00	17.42	447.44	0.00	692.56	60.75 %
080-0800-5025	Worker's Comp Expense	18,000.00	18,000.00	0.00	16,843.00	0.00	1,157.00	6.43 %
080-0800-5030	APERS Expense	100,217.30	100,217.30	6,870.52	71,437.45	0.00	28,779.85	28.72 %
080-0800-5040	Health Insurance Expense	123,057.24	123,057.24	7,614.99	76,639.01	0.00	46,418.23	37.72 %
080-0800-5050	Physical & Drug Screen Exp	1,800.00	1,800.00	171.00	347.35	0.00	1,452.65	80.70 %
080-0800-5055	Uniform Expense	13,003.13	14,287.08	909.51	14,612.00	134.14	-459.06	-3.21 %
080-0800-5060	Travel & Training Expense	10,000.00	15,000.00	1,112.96	12,861.00	0.00	2,139.00	14.26 %
	Category: E01 - Personnel Expense Total:	1,143,783.81	1,150,067.76	93,524.48	850,926.05	14,265.05	284,876.66	24.77%
Category: E10 - Building & Grounds Exp	& Grounds Exp							
080-0800-5102	Repairs & Maint - Building	35,000.00	35,000.00	9,307.07	21,495.35	9,330.40	4,174.25	11.93 %
080-0800-5110	Utilities - Electric	20,000.00	20,000.00	2,489.90	27,325.65	0.00	-7,325.65	-36.63 %
080-0800-5111	Utilities - Gas	2,499.96	2,499.96	30.06	1,798.24	0.00	701.72	28.07 %
080-0800-5112	Utilities - Water	5,000.00	5,000.00	41.84	458.60	0.00	4,541.40	90.83 %
080-0800-5115	Com Exp - Tel Landline.Interne	14,640.00	14,640.00	862.02	12,892.44	100.00	1,647.56	11.25 %
080-0800-5116	Communication Exp - Cellular	4,500.00	4,500.00	272.86	4,926.20	0.00	-426.20	-9.47 %
080-0800-5120	Insurance - Property	1,965.00	1,965.00	2,769.06	2,769.06	0.00	-804.06	-40.92 %
080-0800-5130	Sanitation	3,500.00	3,500.00	256.39	3,448.03	54.95	-2.98	% 60.0-
080-0800-5140	Supplies - B&G	3,600.00	3,600.00	00.00	1,078.17	0.00	2,521.83	70.05 %
080-0800-5142	Janitorial Supplies and Main	2,000.00	2,000.00	137.16	1,772.38	246.53	-18.91	-0.95 %
080-0800-5145	Tools	12,000.00	12,000.00	0.00	12,629.71	0.00	-629.71	-5.25 %

Page 35 of 72

Budget Report					Fc	For Fiscal: 2022 Period Ending: 11/30/2022	riod Ending: 11,	/30/2022
		Original	Current	Period	Fiscal		Variance Favorable	Percent
		Total Budget	Total Budget	Activity	Activity	Encumbrances	(Untavorable) Kemaining	temaining
	Category: E10 - Building & Grounds Exp Total:	104,704.96	104,704.96	16,166.36	90,593.83	9,731.88	4,379.25	4.18%
Category: E20 - Vehicle Expense	xpense						CE NTO C	5 53 %
080-0800-5200	Fuel Expense	70,000.00	/0,000.00	8,818.42	00.C21,00		70,474,07	
080-0800-5210	Service & Repair - Vehicle	72,000.00	115,587.27	11,680.85	71,067.25	11,068.15	33,451.87	28.94 %
080-0800-5218	Tire Expense	15,000.00	15,000.00	1,104.48	15,088.32	0.00	-88.32	-0.59 %
080-0800-5225	Insurance Expense - Vehicle	20,000.00	20,055.07	0.00	17,263.48	1,822.50	60.696	4.83 %
080-0800-5230	Radios	1,500.00	1,500.00	00.0	0.00	1,467.77	32.23	2.15 %
080-0800-5240	Fourinment Rental	60,000.00	200.00	00.0	0.00	0.00	200.00	100.00 %
	Category: E20 - Vehicle Expense Total:	238,500.00	222,342.34	21,603.75	169,544.73	14,358.42	38,439.19	17.29%
Category: E30 - Supply Expense	xpense							
080-0800-5300	Supplies - Office	6,000.00	6,000.00	247.79	2,578.94	1,794.20	1,626.86	27.11 %
080-0800-5316	Supplies - Signs	40,000.08	40,000.08	1,264.56	25,198.82	9,628.87	5,172.39	12.93 %
080-0800-5322	Sumplies - Oberating	242,448.00	242,448.00	26,134.25	193,058.00	39,224.96	10,165.04	4.19 %
080-0000-5373	Material and Maint	100.000.08	119,000.08	10,333.88	69,261.68	36,703.78	13,034.62	10.95 %
	Postage Expense	504.00	504.00	0.00	469.29	208.78	-174.07	-34.54 %
	Category: E30 - Supply Expense Total:	388,952.16	407,952.16	37,980.48	290,566.73	87,560.59	29,824.84	7.31%
Category: E40 - Operations Expense	ons Expense							
080-0800-5480	Dues & Subscriptions	3,100.00	3,100.00	100.00	4,356.41	0.00	-1,256.41	-40.53 %
080-0800-5530	Safety Program	3,000.00	3,000.00	0.00	3,055.41	0.00	-55.41	-1.85 %
080-0800-5535	Sales Tax Expense	500.00	4,000.00	0.00	4,550.58	0.00	-550.58	-13.76 %
080-0800-5545	Street Paving Expense	350,004.00	130,000.00	0.00	0.00	0.00	130,000.00	100.00 %
080-0800-5546	Street Lights Installed	144,000.00	227,693.38	4,725.50	166,688.49	0.00	61,004.89	26.79 %
080-0000-5547	Traffic Signal Maintenance	16,008.00	16,008.00	0.00	670.84	3,331.54	12,005.62	75.00 %
	Category: E40 - Operations Expense Total:	516,612.00	383,801.38	4,825.50	179,321.73	3,331.54	201,148.11	52.41%
Category: E55 - Professional Services								
080-0800-5550	Prof Services - Acctg & Audit	13,750.00	13,750.00	0.00	13,750.00	0.00	0.00	0.00 %
080-0800-5553	Prof Services - Advertising	3,500.04	3,500.04	0.00	2,072.72	747.32	680.00	19.43 %
080-0800-5562	Prof Services - Bridge Inspection	750.00	750.00	0.00	00.00	0.00	750.00	100.00 %
080-0800-5571	Prof Services - Engineering	120,000.00	144,380.00	27,628.29	109,390.00	34,990.00	0.00	0.00 %
080-0800-5574	Prof Services - GIS	2,000.00	2,000.00	0.00	3,119.58	0.00	-1,119.58	-55.98 %
080-0800-5586	Prof Services - Other	190,000.00	188,476.98	10,838.66	148,805.51	18,986.96	20,684.51	10.97 %
080-0800-5589	Prof Services - Printing	500.00	500.00	0.00	125.78	0.00	374.22	74.84 %
	Category: E55 - Professional Services Total:	330,500.04	353,357.02	38,466.95	277,263.59	54,724.28	21,369.15	6.05%
Category: E60 - Miscellaneous Expense	neous Expense							
080-0800-5604	Hardware - New & Renewals	5,500.00	5,500.00	0.00	8,929.23	0.00	-3,429.23	-62.35 %
080-0800-5608	Software - New & Renewals	15,465.00	15,465.00	8,003.13	55,812.11	0.00	-40,347.11	-260.89 %
080-0800-5614	Copiers & Maintenance	1,320.00	1,320.00	00.0	0.00	0.00	1,320.00	100.00 %
	Category: E60 - Miscellaneous Expense Total:	22,285.00	22,285.00	8,003.13	64,741.34	0.00	-42,456.34	-190.52%
Category: E80 - Fixed Assets	sets Eived Accete - Foruinment	454.500.00	823.224.36	16,425.05	369,263.66	476,923.39	-22,962.69	-2.79 %

Page 36 of 72

Budget Report				ш	For Fiscal: 2022 Period Ending: 11/30/2022	eriod Ending: 11,	/30/2022
	Original Total Budget	Current Total Budget	Period Activity	Fiscal Activity	Encumbrances	Variance Favorable (Unfavorable)	Percent Remaining
080-0800-5816 Fixed Assets - Infrastructure 080-0800-5828 Projects	452,500.00 916,000.00	744,887.37 1,331,681.42	62,389.91 46,188.95	228,551.18 581,398.10	521,933.60 566,632.75	-5,597.41 183,650.57	-0.75 % 13.79 %
Category: E80 - Fixed Assets Total:	1,823,000.00	2,899,793.15	125,003.91	1,179,212.94	1,565,489.74	155,090.47	5.35%
Category: E90 - Construction Projects 080-0800-5910 Projects - Overlays	600,000.00	740,170.45	0.00	435,050.26	305,770.12	-649.93	-0.09 %
Category: E90 - Construction Projects Total:	600,000.00	740,170.45	0.00	435,050.26	305,770.12	-649.93	-0.09%
Expense Total:	5,168,337.97	6,284,474.22	345,574.56	3,537,221.20	2,055,231.62	692,021.40	11.01%
Department: 0800 - Street Surplus (Deficit):	-836,061.97	-1,843,331.17	99,579.37	486,628.64	-2,055,231.62	274,728.19	14.90%
Fund: 080 - Street Fund Surplus (Deficit):	-1,251,642.71	-2,288,821.91	45,092.11	117,388.13	-2,128,171.92	278,038.12	12.15%
Fund: 090 - Long Term Governmental Capital Asset Fund Department: 0000 - Administration							
expense Category: E80 - Fixed Assets 0900-0000-5898 Capital Asset Contra	0.0	00.0	00.0	-502.947.79	00.0	502 947 79	% UU U
Category: E80 - Fixed Assets Total:	00.0	00.00	0.00	-502,947.79	00.0	502,947.79	0.00%
Expense Total:	0.00	00.00	0.00	-502,947.79	00.0	502,947.79	0.00%
Department: 0000 - Administration Total:	0.00	0.00	0.00	-502,947.79	00.0	502,947.79	0.00%
Department: 0800 - Street							
Expense Category: E80 - Fixed Assets							
090-0800-5824 Depreciation Expense	0.00	0.00	0.00	1,269.01	0.00	-1,269.01	0.00 %
Category: E80 - Fixed Assets Total:	00.00	00.00	0.00	1,269.01	00.0	-1,269.01	0.00%
Expense Total:	0.00	00.00	0.00	1,269.01	00.0	-1,269.01	0.00%
Department: 0800 - Street Total:	0.00	0.00	0.00	1,269.01	0.00	-1,269.01	0.00%
Fund: 090 - Long Term Governmental Capital Asset Fund Total:	0.00	0.00	0.00	-501,678.78	0.00	501,678.78	0.00%
Fund: 110 - Special Redemp - 2016 Bond Department: 0000 - Administration Expense							
Lategory: Eb.2 - Intergovernmental Istr <u>110-0000-5626</u> Xfer to Other	0.00	375,000.00	1,700,000.00	1,700,000.00	0.00	-1,325,000.00	-353.33 %
Category: E62 - Intergovernmental Tsfr Total:	0.00	375,000.00	1,700,000.00	1,700,000.00	00.00	-1,325,000.00	-353.33%
Expense Total:	0.00	375,000.00	1,700,000.00	1,700,000.00	00.0	-1,325,000.00	-353.33%
Department: 0000 - Administration Total:	0.00	375,000.00	1,700,000.00	1,700,000.00	0.00	-1,325,000.00	-353.33%

Page 37 of 72

Budget Report					Ĩ	For Fiscal: 2022 Period Ending: 11/30/2022	riod Ending: 11/	30/2022
		Original Total Budget	Current Total Budget	Period Activity	Fiscal Activity	Encumbrances	Variance Favorable (Unfavorable)	Percent Remaining
0100 - Administr. /: R62 - Intergovel	n ental Tsfrs			8C 997 1	1 698 345.73	00.0	697,345.73	169.66 %
110-0100-4623 XTer	Ater from Other Fund Category: R62 - Intergovernmental Tsfrs Total:	375,000.00	1,001,000.00	1,799.28	1,698,345.73	0.00	697,345.73	69.66%
Category: R85 - Interest Revenue	evenue Gain on Investment	0.00	0.00	2,833.28	9,384.30	0.00	9,384.30	0.00 %
	Category: R85 - Interest Revenue Total:	0.00	0.00	2,833.28	9,384.30	0.00	9,384.30	0.00%
	Revenue Total:	375,000.00	1,001,000.00	4,632.56	1,707,730.03	0.00	706,730.03	70.60%
	Department: 0100 - Administration Total:	375,000.00	1,001,000.00	4,632.56	1,707,730.03	00.0	706,730.03	70.60%
FL	Fund: 110 - Special Redemp - 2016 Bond Surplus (Deficit):	375,000.00	626,000.00	-1,695,367.44	7,730.03	0.00	-618,269.97	98.77%
Fund: 113 - Debt Service Reserve Fund Department: 0100 - Administration	24							
Kevenue Category: R85 - Interest Revenue 113-0100-4850	evenue Interest Revenue	0.00	2,000.00	1,799.28	6,821.96	0.00	4,821.96	341.10 %
	Category: R85 - Interest Revenue Total:	0.00	2,000.00	1,799.28	6,821.96	0.00	4,821.96	241.10%
	Revenue Total:	0.00	2,000.00	1,799.28	6,821.96	0.00	4,821.96	241.10%
Expense Category: E62 - Intergovernmental Tsfr	ental Tsfr							
<u>113-0100-5626</u> Xfer	Xfer to other fund Category: E63 - Intergovernmental Tsfr Total:	0.00	2,000.00 2,000.00	1,799.28 1,799.28	6,821.96 6,821.96	0.00	-4,821.90 -4,821.96	-241.10%
	Expense Total:	0.00	2,000.00	1,799.28	6,821.96	00.0	-4,821.96	-241.10%
	Department: 0100 - Administration Surplus (Deficit):	0.00	0.00	0.00	0.00	0.00	00.0	0.00%
	Fund: 113 - Debt Service Reserve Fund Surplus (Deficit):	0.00	0.00	0.00	0.00	0.00	0.00	0.00%
Fund: 114 - 2016 Bond Fund Department: 0000 - Administration Revenue	E.							
ry: R62 - Intergove	rimental Tsfrs Ver from Other Eurod	0.00	375,000.00	1,700,000.00	1,700,000.00	0.00	1,325,000.00	453.33 %
	Category: R62 - Intergovernmental Tsfrs Total:	0.00	375,000.00	1,700,000.00	1,700,000.00	0.00	1,325,000.00	353.33%
	Revenue Total:	00.0	375,000.00	1,700,000.00	1,700,000.00	0.00	1,325,000.00	353.33%
Expense Category: F72 - Bond Expense								
	Bond Principle Pmt	700,000.00	1,346,000.00	0.00	1,345,884.38	0.00	115.62	0.01 %
114-0000-5724 Bor	Bond Fees	950.00	00.026	00.0	00.005	0.00	115.67	0.01%
	Category: E72 - Bond Expense Total:	700,950.00	1,346,950.00	0.00	1,346,834.38	0.0	70'611	%T0.0

Page 38 of 72

Budget Report					ũ	For Fiscal: 2022 Period Ending: 11/30/2022	riod Ending: 11	/30/2022
		Original Total Budget	Current Total Budget	Period Activity	Fiscal Activity	Encumbrances	Variance Favorable (Unfavorable)	Percent Remaining
Category: E85 - Interest Expense 114-0000-5850 Interest Expense	Q	778,975.00	778,975.00	0.00	0.00	0.00	778,975.00	100.00 %
	Category: E85 - Interest Expense Total:	778,975.00	778,975.00	0.00	0.00	0.00	778,975.00	100.00%
	Expense Total:	1,479,925.00	2,125,925.00	0.00	1,346,834.38	0.00	779,090.62	36.65%
Departm	Department: 0000 - Administration Surplus (Deficit):	-1,479,925.00	-1,750,925.00	1,700,000.00	353,165.62	0.00	2,104,090.62	120.17%
Department: 0100 - Administration Revenue Category: R10 - Taxes - Sales 114-0100-4610 Loan Proceeds		2,969,168.00	2,969,168.00	270,817.45	2,850,964.94	0.00	-118,203.06	3.98 %
	Category: R10 - Taxes - Sales Total:	2,969,168.00	2,969,168.00	270,817.45	2,850,964.94	00.00	-118,203.06	3.98%
	Revenue Total:	2,969,168.00	2,969,168.00	270,817.45	2,850,964.94	00.0	-118,203.06	3.98%
	Department: 0100 - Administration Total:	2,969,168.00	2,969,168.00	270,817.45	2,850,964.94	0.00	-118,203.06	3.98%
Department: 0400 - Parks Revenue Category: R85 - Interest Revenue 114-0400-4850 Interest Revenue	a	0.00	0.00	2,424.94	6,979.33	0.00	6,979.33	0.00 %
	Category: R85 - Interest Revenue Total:	0.00	0.00	2,424.94	6,979.33	0.00	6,979.33	0.00%
	Revenue Total:	0.00	0.00	2,424.94	6,979.33	0.00	6,979.33	0.00%
Expense Category: E62 - Intergovernmental Tsfr 114-0400-5626 Xfer to other fund	pq	375,000.00	375,000.00	0.00	1,691,523.77	0.00	-1,316,523.77	-351.07 %
0	Category: E62 - Intergovernmental Tsfr Total:	375,000.00	375,000.00	0.00	1,691,523.77	0.00	-1,316,523.77	-351.07%
	Expense Total:	375,000.00	375,000.00	0.00	1,691,523.77	0.00	-1,316,523.77	-351.07%
	Department: 0400 - Parks Surplus (Deficit):	-375,000.00	-375,000.00	2,424.94	-1,684,544.44	0.00	-1,309,544.44	-349.21%
μ	Fund: 114 - 2016 Bond Fund Surplus (Deficit):	1,114,243.00	843,243.00	1,973,242.39	1,519,586.12	00.0	676,343.12	-80.21%
Fund: 167 - 2022 Amend 78 Department: 0100 - Administration Revenue								
Category: R10 - Taxes - Sales 167-0100-4610 Loan Proceeds		0.00	925,000.01	0.00	401,677.62	0.00	-523,322.39	56.58 %
	Category: R10 - Taxes - Sales Total:	0.00	925,000.01	0.00	401,677.62	0.00	-523,322.39	56.58%
	Revenue Total:	0.00	925,000.01	0.00	401,677.62	0.00	-523,322.39	56.58%
	Department: 0100 - Administration Total:	0.00	925,000.01	0.00	401,677.62	0.00	-523,322.39	56.58%
	Fund: 167 - 2022 Amend 78 Total:	0.00	925,000.01	0.00	401,677.62	0.00	-523,322.39	56.58%

Page 39 of 72

Budget Report				Ľ	For Fiscal: 2022 Period Ending: 11/30/2022	:riod Ending: 11/	30/2022
	Original Total Budget	Current Total Budget	Period Activity	Fiscal Activity	Encumbrances	Variance Favorable Percent (Unfavorable) Remaining	Percent emaining
Fund: 185 - Street Bond 2016 DS Department: 0800 - Street Revenue							
Category: R62 - Intergovernmental Tsfrs 185-0800-4627 Xfer from Other	649,000.20	649,000.20	53,786.97	591,408.56	0.00	-57,591.64	8.87 %
	649,000.20	649,000.20	53,786.97	591,408.56	0.00	-57,591.64	8.87%
Category: R85 - Interest Revenue 185-0800-4850 Interest Revenue	0.00	0.00	379.55	1,256.58	0.00	1,256.58	0.00 %
	0.00	0.00	379.55	1,256.58	0.00	1,256.58	0.00%
Revenue Total:	649,000.20	649,000.20	54,166.52	592,665.14	0.00	-56,335.06	8.68%
Expense							
Lategory: E/L - Bond Expense 185-0800-5722 Bond Principal Pmt	360,000.00	360,000.00	0.00	638,493.76	00.00	-278,493.76	-77.36 %
	1,008.00	1,008.00	83.33	916.63	0.00	91.37	9.06 %
	278,493.76	2/8,493./6	00.0	0.00		01.270	0.01%
Category: E72 - Bond Expense Total:	639,501.76	639,501.76	83.33	639,410.39	00.0	1C'T6	× TO.0
Expense Total:	639,501.76	639,501.76	83.33	639,410.39	0.00	91.37	0.01%
Department: 0800 - Street Surplus (Deficit):	9,498.44	9,498.44	54,083.19	-46,745.25	0.00	-56,243.69	592.14%
Fund: 185 - Street Bond 2016 DS Surplus (Deficit):	9,498.44	9,498.44	54,083.19	-46,745.25	0.00	-56,243.69	592.14%
Fund: 186 - Street Bond 2016 DSR Department: 0800 - Street							
Revenue Category: R85 - Interest Revenue							
186-0800-4850 Interest Revenue	0.00	0.00	684.83	2,600.43	0.00	2,600.43	0.00 %
Category: R85 - Interest Revenue Total:	00.00	0.00	684.83	2,600.43	0.00	2,600.43	0.00%
Revenue Total:	0.00	0.00	684.83	2,600.43	0.00	2,600.43	0.00%
Expense Category: E62 - Intergovernmental Tsfr							
186-0800-5626 Xfer to Other	0.00	00.0	0.00	5.74	0.00	-5.74	0.00 %
Category: E62 - Intergovernmental Tsfr Total:	0.00	0.00	0.00	5.74	0.00	-5.74	0.00%
Expense Total:	00.0	0.00	0.00	5.74	0.00	-5.74	0.00%
Department: 0800 - Street Surplus (Deficit):	0.00	0.00	684.83	2,594.69	0.00	2,594.69	0.00%
Fund: 186 - Street Bond 2016 DSR Surplus (Deficit):	0.00	0.00	684.83	2,594.69	0.00	2,594.69	0.00%

Page 40 of 72

Budget Report					Ľ	For Fiscal: 2022 Period Ending: 11/30/2022	riod Ending: 11	/30/2022
		Original Total Budget	Current Total Budget	Period Activity	Fiscal Activity	Encumbrances	Variance Favorable Percent (Unfavorable) Remaining	Percent Remaining
Fund: 187 - 2016 Street Construction Fund Department: 0800 - Street Revenue Category: R85 - Interest Revenue 187-0800-4850	uction Fund Revenue Interest Revenue	000		10 298 13	50 808 05		50 808 GF	
	Category: R85 - Interest Revenue Total:	00.00	0.00	12,298.13	50,808.95	0.00	50,808.95	0.00%
	Revenue Total:	0.00	0.00	12,298.13	50,808.95	0.00	50,808.95	0.00%
Expense Category: E90 - Construction Projects 187-0800-5900 Construction	:tion Projects Construction Projects Category: E90 - Construction Projects Total:	2,000,000.00 2,000,000.00	2,000,000.00 <b>2,000,000.00</b>	83,861.82 83,861.82	2,727,656.18 2,727,656.18	0.00 0.00	-727,656.18 -727,656.18	-36.38 % -36.38 %
	Expense Total:	2,000,000.00	2,000,000.00	83,861.82	2,727,656.18	0.00	-727,656.18	-36.38%
	Department: 0800 - Street Surplus (Deficit):	-2,000,000.00	-2,000,000.00	-71,563.69	-2,676,847.23	0.00	-676,847.23	-33.84%
	Fund: 187 - 2016 Street Construction Fund Surplus (Deficit):	-2,000,000.00	-2,000,000.00	-71,563.69	-2,676,847.23	0.00	-676,847.23	-33.84%
Fund: 500 - Water Fund Department: 0140 - Stormwater Revenue Category: R50 - Sale of Services 500-0140-4567 Storm	ater ervices Stormwater Rev Fees	20.000.00	20.000.00	2 650 00	00 202 80		1 775 DO	20 50 50 K
500-0140-4568	Stormwater Rev - Residental	244,000.00	244,000.00	20,286.00	221,681.26	0.00	-22,318.74	9.15 %
500-0140-4569	Stormwater Rev - Business	44,000.00	44,000.00	3,798.00	41,326.63	0.00	-2,673.37	6.08 %
	Category: K50 - Sale of Services Total:	308,000.00	308,000.00	26,734.00	287,732.89	0.00	-20,267.11	6.58%
Expense	Kevenue lotal:	308,000.00	308,000.00	26,734.00	287,732.89	0.00	-20,267.11	6.58%
Category: E62 - Intergovernmental Tsfr 500-0140-5622 Xfer to Fund 5	ernmental Tsfr Xfer to Fund 515	308,000.00	308,000.00	24,105.00	284,107.79	0.00	23,892.21	7.76 %
	Category: E62 - Intergovernmental Tsfr Total:	308,000.00	308,000.00	24,105.00	284,107.79	0.00	23,892.21	7.76%
	Expense Total:	308,000.00	308,000.00	24,105.00	284,107.79	0.00	23,892.21	7.76%
Denartment: 0900 - Water	Department: 0140 - Stormwater Surplus (Deficit):	0.00	0.00	2,629.00	3,625.10	0.00	3,625.10	0.00%
Revenue Category: R50 - Sale of Services	ervices							
500-0900-4504	CAW Watershed	75,276.00	75,276.00	8,496.45	91,768.95	0.00	16,492.95	121.91 %
500-0900-4532	One Time Charge	38,500.00	38,500.00	3,855.00	41,593.09	0.00	3,093.09	108.03 %
500-0900-4536	Penalties	150,000.00	150,000.00	17,237.65	170,925.82	0.00	20,925.82	113.95 %
500-0900-4537 EDD 0000 4E40	Insufficient Check Fee	2,000.00	2,000.00	175.00	1,500.00	0.00	-500.00	25.00 %
500-0900-4547	sales - CAW system Devel Sales - FSDIMA	20,523,00	20 600 00	3,150.25	15,980.75	0.00	9,451.75	244.77 %
				01.0700	67.670,06	00.00	1/.026'2-	7.37 %

Page 41 of 72

Budget Report					ш	For Fiscal: 2022 Period Ending: 11/30/2022	riod Ending: 11,	/30/2022
0		Original Total Budget	Current Total Budget	Period Activity	Fiscal Activity	Encumbrances	Variance Favorable (Unfavorable)	Percent Remaining
			00 757 00	16 871 20	211 264 02		112 527.02	213.97 %
500-0900-4544	Water Misc Income	00.00.00	00,000,00	1 0/02 65	71 083 35	00.0	-10 916 65	34.11 %
500-0900-4548	Sales - Pump Maintenance	32,000.00	32,000.00	L)-202.00	75 110 00	000	00 005 6-	% 69 %
500-0900-4550	Sales - Service Charges	00.002,12	00.005,12	00.020/2	00'0TT'C7	0000		70 V L V C
500-0900-4554	Sales - Water	4,323,000.00	4,323,000.00	291,722.76	3,253,506.34	0.00	-1,009,495.00	24.74 %
500-0900-4556	Sales - Water Connections	17,000.00	17,000.00	6,670.00	37,165.00	0.00	20,165.00	218.62 %
500-0900-4561	Sales Tax Revenue	00.00	0.00	29,479.02	318,883.28	0.00	318,883.28	0.00 %
200-000-005	Woodland Hills Watershed	4,356.00	4,356.00	470.70	5,132.70	0.00	776.70	117.83 %
	Category: R50 - Sale of Services Total:	4,814,498.00	4,814,498.00	386,027.08	4,230,586.59	0.00	-583,911.41	12.13%
Category: R60 - Miscellaneous Revenue	ellaneous Revenue							
500-0900-4600	Miscellaneous Revenue	0.00	5,000.00	2,002,325.49	2,042,879.72	0.00	2,037,879.72 10,857.59 %	0,857.59 %
500-0900-4631	NXfer to Water Impact	0.00	0.00	0.00	38,118.00	0.00	38,118.00	0.00 %
500-0900-4632	NXfer to Subdiv Impact Wtr	0.00	4,500.00	00.0	4,200.00	0.00	-300.00	6.67 %
	Category: R60 - Miscellaneous Revenue Total:	0.00	9,500.00	2,002,325.49	2,085,197.72	0.00	2,075,697.72 21,849.45%	1,849.45%
Category: R62 - Intergovernmental Tsfrs	governmental Tsfrs							
500-0900-4623	Xtrf to Other	00.0	0.00	21,846.00	41,670.00	00.0	41,670.00	0.00 %
500-0900-4625	Xfer from Water	00.0	3,500,000.00	0.00	3,475,000.00	00.00	-25,000.00	0.71 %
	Category: R62 - Intergovernmental Tsfrs Total:	0.00	3,500,000.00	21,846.00	3,516,670.00	0.00	16,670.00	0.48%
			0000000000	2 440 400 13	10 N 31 100 0	000	1 508 456 31	18 17%
Expense	Revenue Total:	4,814,498.00	8,323,998.00	/C'86T'0T+'7	16.404,268,6	00.0	10.004,000,1	2/11/01
Category: E01 - Personnel Expense	onnel Expense				A DESCRIPTION OF A DESC			
500-0900-5000	Salary Expense	0.00	571,573.77	47,916.09	491,850.30	0.00	79,723.47	13.95 %
500-0900-5005	SWB Reimbursement	0.00	169,571.00	28,261.82	155,440.09	14,130.91	0.00	0.00 %
500-0900-5010	Overtime Expense	0.00	17,217.71	505.85	24,714.54	00.00	-7,496.83	-43.54 %
500-0900-5020	FICA Expense	0.00	44,996.66	3,652.61	38,931.35	00.00	6,065.31	13.48 %
500-0900-5022	Unemployment Expense	0.00	780.00	7.38	491.69	00.00	288.31	36.96 %
500-0900-5025	Worker's Comp Expense	0.00	15,000.00	0.00	15,743.03	00.00	-743.03	-4.95 %
500-0900-5030	APERS Expense	0.00	85,739.97	6,837.47	76,925.66	00.00	8,814.31	10.28 %
500-0900-5040	Health Insurance Expense	0.00	82,840.56	6,373.94	73,592.48	00.00	9,248.08	11.16 %
500-0900-5050	Physical & Drug Screen Exp	0.00	800.00	15.85	99.80	00.00	700.20	87.53 %
500-0900-5054	Bring Your Own Device - Phone	0.00	300.00	0.00	375.00	0.00	-75.00	-25.00 %
500-0900-5055	Uniform Expense	0.00	10,392.85	248.89	7,260.23	101.90	3,030.72	29.16 %
500-0900-5060	Travel & Training Expense	0.00	9,000.00	2,566.62	8,593.44	0.00	406.56	4.52 %
	Category: E01 - Personnel Expense Total:	0.00	1,008,212.52	96,386.52	894,017.61	14,232.81	99,962.10	9.91%
Category: E10 - Building & Grounds Exp	ing & Grounds Exp							10 00 00
500-0900-5102	Repairs & Maint - Building	0.00	12,324.12	201.44	3,781.28	35.63	17./05,8	69.U3 %
500-0900-5104	Repairs & Maint - Grounds	0.00	3,500.00	0.00	71.42	0.00	3,428.58	97.96 %
500-0900-5110	Utilities - Electric	0.00	60,000.00	383.42	37,037.80	0.00	22,962.20	38.27 %
500-0900-5111	Utilities - Gas	0.00	2,499.96	32.05	1,965.78	0.00	534.18	21.37 %
500-0900-5112	Utilities - Water	0.00	300.00	23.82	267.68	00.0	32.32	10.77 %
500-000-5115	Com Exn - Tel I andline Interne	0.00	8.460.00	722.89	7,800.37	100.00	559.63	6.62 %
DTTTC-0060-000								

Page 42 of 72

Control         Control         Control         Family fragment         F	,					-	rui riscai. 2022 reilou Eiluilig: 11/30/2022		zznz Inc I
Total Budget         Total Budget         Activity         Activity         Exclumentos         Ortion         4,900.17         3           primy         0.00         1,500.00         1,733.55         1,0733.55         1,0733.55         0.00         4,460.17         3           primy         0.00         1,500.00         1,500.00         1,500.00         1,500.00         4,407.73         5,500.00         4,407.73         5,506.87         9,00.00         4,407.73         5,506.87         9,00.00         4,407.73         5,506.87         9,00.00         3,405.66         0.00         4,407.77         4,526.68         0,000         4,407.77         4,526.68         0,000         3,407.75         4,526.68         9,123.70         1,123.80         1,123.80         1,123.80         1,123.80         1,123.80         1,123.80			Original	Current	Period	Fiscal		Variance Favorable	Percent
On Ep Cellular         0.00         15/000         1/731.0         10/038.3         0.00         440/17.3           Plas and Main         0.00         140/17.11         21/36.3         51/36.3			Total Budget	Total Budget	Activity	Activity	Encumbrances	(Unfavorable)	Remaining
International plane         Cold (15,00,00)         15,30,00         15,735,55         5,738,55         0.00         -3,435,55         5,741,85         15,738,55         0.00         -3,435,55         5,741,85         15,738,55         10,138,85         0.00         -3,435,55         5,246,13         12,340,70         13,340,70         10,132,47         5,536,11         19,4,27         4,2,27         4,2,37         4,3,36,13         2,346,13         5,536,11         13,4,27         4,3,27         4,3,25         4,3,25         4,3,26         4,3,27         4,3,26         4,3,27         4,3,21         4,3,21         4,3,21         4,3,21		Communication Exp - Cellular	0.00	15,000.00	1,793.10	10,039.83	0.00	4,960.17	33.07 %
Image: Size of the second se		Insurance Property	0.00	12,893.00	16,738.56	16,738.56	0.00	-3,845.56	-29.83 %
Initial         Old         11,500.00         95,73         2050.07         0.00         11,233.07         0.00         13,333.0           Cutegory: ELO - Building & Grounds Exp Total:         0.00         14,077.12         21,443.3         57,215.73         0.00         3,313.30           air - Vehicle         0.00         54,000.00         9,700.87         57,215.73         0.00         3,313.30           air - Vehicle         0.00         54,000.00         9,700.87         57,215.73         0.00         3,313.30           air - Vehicle         0.00         54,000.00         9,700.87         3,52,32.73         9,326.71         9,312.83         9,326.71         9,326.73           cute         0.00         7,638.47         0.00         14,377.32.42         2,643.96.1         9,326.73         9,348.17           ending         0.00         1,485.26.00         333.33         1477.32.42         2,643.96.1         9,326.72         9,348.17         13,327.72           ending         0.00         1,485.26.00         1,1320.35.8         1,000.00         9,336.13         1,323.72.42         2,643.96.11         9,326.12         1,327.72         2,443.8           ending         0.00         1,485.26.00         1,328.35.8         1,000.00 </td <td></td> <td>Sanitation</td> <td>0.00</td> <td>1,800.00</td> <td>855.76</td> <td>3,201.88</td> <td>0.00</td> <td>-1,401.88</td> <td>-77.88 %</td>		Sanitation	0.00	1,800.00	855.76	3,201.88	0.00	-1,401.88	-77.88 %
Category: E10 - Building & Grounds Exp Total:         0.00         12,500.0         0.00         12,300.0         0.00         12,330.70         0.00         12,757.9           all - Vehicle         0.00         54,000.00         54,000.00         54,000.00         5,256.68         3,230.47         5,526.68         3,226.77         45,256.68         3,226.77         45,256.68         3,226.77         45,256.68         3,226.77         45,256.68         3,226.77         45,256.68         3,226.77         45,256.68         3,226.77         45,256.68         3,226.77         45,256.68         3,226.77         45,256.68         3,226.77         45,256.68         3,226.77         45,256.68         3,226.77         45,256.68         3,226.77         45,256.68         3,226.77         45,256.68         3,226.77         45,256.68         3,226.77         5,939.77         5,939.77         3,227.797         3,227.797         3,227.797         3,227.797         3,227.797         3,227.797         3,227.797         3,227.797         3,227.797         3,227.797         3,227.797         3,227.797         3,227.797         3,227.797         3,227.797         3,227.797         3,226.777         3,226.277         3,226.277         3,226.277         3,226.277         3,226.277         3,226.277         3,226.277         3,226.277		Janitorial Supplies and Main	0.00	11,500.00	495.79	2,050.87	58.64	9,390.49	81.66 %
Conceptory: EIO - Building & Grounds Exp Total:         0.00         140,777.12         21,246.83         55,256.17         134,27         45,256.68           altri - Vohicle         0.00         54,000.00         9,700.87         5,737.79         0.00         3,737.79           antri - Vohicle         0.00         54,000.00         9,10.86         5,551.88         0.00         5,432.79           enree - Vehicle         0.00         12,000.00         12,000.00         12,000.00         5,593.79         5,333.75           enree - Vehicle         0.00         2,447.84         4,2,383.30         117,323.75         5,333.75         5,343.75           enree - Vehicle         0.00         5,600.00         12,477.24         5,935.79         5,333.75           enree - Vehicle         0.00         12,452.56         23,043.7         1,477.24         5,439.57         5,434.17           enree - Vehicle         0.00         1,445.75         47,343.7         1,477.24         5,439.57         5,434.17           enree - Vehicle         0.00         1,445.75         47,432.7         5,434.17         5,443.17           free - Kiv         0.00         1,455.70         1,339.043.11         1,437.24         5,443.17           free - Kiv         <		Tools	0.00	12,500.04	0.00	12,330.70	0.00	169.34	1.35 %
air - Vehicle         0.00         54,000.0         9,70.87         57,27.79         0.00         5,327.79         3,317.30         3,317.317.30         3,317.317.30         3,317.30         3,317.30		Category: E10 - Building & Grounds Exp Total:	0.00	140,777.12	21,246.83	95,286.17	194.27	45,296.68	32.18%
Intervention         0.00         5,700.00         9,700.87         5,725.79         0.00         -3,275.79         -3,275.79         -3,275.79         -3,275.79         -3,275.79         -3,275.79         -3,275.79         -3,275.79         -3,275.79         -3,275.79         -3,275.79         -3,275.79         -3,275.79         -3,275.79         -3,275.79         -3,275.79         -3,275.79         -3,235.79         -3,235.79         -3,325.79         -3,325.79         -3,325.79         -3,325.79         -3,325.79         -3,325.79         -3,325.79         -3,325.79         -3,325.79         -3,325.79         -3,325.79         -3,325.79         -3,325.79         -3,325.79         -3,325.79         -3,325.79         -3,325.79         -3,325.79         -3,325.73         -3,326.7	-	e Expense							
air - Wehlde         0.00         5/37895         5/2.2.0.27         64.14.247         5/957.73         7/378.82         0.000         6,444.12           erres - Vehicle         0.00         12,60.00         91.96         5551.88         0.00         6,4431.2           erres - Vehicle         0.00         12,4,324.33         42.883.30         117,523.76         5,995.79         683.68           erreine         0.00         26,700.00         19,130.53         147,732.42         2,6436.61         91,327.72           erreine         0.00         1,655.20.00         23,400.00         19,130.53         147,732.42         2,6436.61         91,327.72           erreine         0.00         1,455.00.00         1,335.773.96         22,433.70         1,386.77         1,386.77         1,386.77           from AW         Ore         1,335.773.96         2,343.20         1,390.431.19         148.600         93,346.17         1           from AW         Oro         1,335.773.96         2,343.25         343.317.64         94.36.00         93,337.64         94.36.00         93,337.64           from AW         Oro         1,335.773.96         2,343.26         1,300.000         1,348.17         1         2,643.600         93,328.25 <td< td=""><td></td><td>Fuel Expense</td><td>0.00</td><td>54,000.00</td><td>9,700.87</td><td>57,275.79</td><td>0.00</td><td>-3,275.79</td><td>-6.07 %</td></td<>		Fuel Expense	0.00	54,000.00	9,700.87	57,275.79	0.00	-3,275.79	-6.07 %
International conditional condi		Service & Repair - Vehicle	0.00	50,789.96	32,240.47	48,142.47	5,959.79	-3,312.30	-6.52 %
Inter-Vehicle         0.00         7,638,47         0.00         6,859,62         0.00         778,85           Caregory: E20 - Vehicle Expense Total:         0.00         1,4,43,2,43         4,2,83,30         1,1,7,82,15         5,995,19         638,38           Reteory: E30 - Suply Expense Total:         0.00         5,499,96         333,30         3,687,13         1,288,64         5,41,9           Reteory: E30 - Suply Expense Total:         0.00         5,499,96         333,30         3,687,13         1,288,64         5,41,9           Reteory: E30 - Suply Expense Total:         0.00         1,465,50,00         23,402,76         1,355,06,38         24,333,72,33           Reteory: E30 - Suply Expense Total:         0.00         1,465,50,00         23,302,76         1,355,06,38         24,333,73           Reteory: E30 - Suply Expense Total:         0.00         1,335,06,39         1,385,06,30         1,332,02,32           Reteory: E40 - Operations Expense Total:         0.00         1,465,37,23         23,342,17         1,800,00           Reteory: E40 - Operations Expense Total:         0.00         1,433,430         1,403,73         1,403,222.25         348,32,43           Reteory: E40 - Operations Expense Total:         0.00         1,433,430         1,403,73         1,403,73         1,403,73		Tire Expense	0.00	12,000.00	941.96	5,551.88	0.00	6,448.12	53.73 %
Category: E20 - Vehicle Expense Total:         0.00         124,428,43         42,883.30         117,829.76         5,959.79         638.86           retring eretring eretring eretring eretring mone CMW         0.00         5,499.96         383.30         3,687.13         1,288.46         5,41.9         3,537.57         3           Retring mone from CAW         0.00         2,65,000.00         5,61.00         0,499.56         3,537.26.35         1,273.26.35         1,238.27.27.25         3<		Insurance Expense - Vehicle	0.00	7,638.47	00.0	6,859.62	0.00	778.85	10.20 %
(ci energy (ci energy (ci energy)         (ci energy (ci energy)         (ci energy (ci energy)         (ci energy)         (ci ene		Category: E20 - Vehicle Expense Total:	0.00	124,428.43	42,883.30	117,829.76	5,959.79	638.88	0.51%
ice acting and a stand of a stand of a stand and a stand a stand a stand a stand and a stand a stand a stand and and a stand and and a stand and and and and and and and and and		/ Expense							
ereine me me from C.W. from C.W. from C.W. from C.W. from C.W. from C.W. from C.W. from C.W. category: E30 - Supply Expense Total: from C.W. category: E40 - Operations Expense Total: from C.M. from C.W. from C.W. from C.W. from C.W. from C.M. from C.M. from C.M. from C.M. from C. end from C. from C.M. from C.M. from C. end from C. from C.M. from C. from C. fro		Supplies - Office	0.00	5,499.96	383.30	3,687.13	1,288.64	524.19	9.53 %
International (from CAW)         0.00         1,485,54,00         55,11         2,417,28         600,00         9,298,77         1           From CAW         0.00         1,485,54,00         223,062,76         1,185,206,36         120,000,00         163,317,64         2           Reserver E10         0.00         1,885,733,96         244,632,70         233,632,72         248,532,52         348,322,52         348,322,52         348,322,52         348,322,52         348,322,52         348,322,52         348,322,52         348,322,52         348,324,52         344,400,00         344,400,00 <t< td=""><td></td><td>Supplies - Operating</td><td>0.00</td><td>265,700.00</td><td>19,130.53</td><td>147,732.42</td><td>26,439.61</td><td>91,527.97</td><td>34.45 %</td></t<>		Supplies - Operating	0.00	265,700.00	19,130.53	147,732.42	26,439.61	91,527.97	34.45 %
Ifom CAW         0.00         1,468,574.00         223,062.76         1,185,206.36         120,000.00         163,317.64           Reservy: E30 - Supply Expense Total:         0.00         1,885,773.96         242,632.77         1,339,043.13         1,800.00         163,317.64           Reservy: E30 - Supply Expense Total:         0.00         1,885,773.96         242,632.77         1,339,043.13         1,800.00         1,335,25.25           Reservy: E30 - Supply Expense Total:         65,000.00         106,380.00         6,224.99         117,928.17         1,800.00         1,334,32.25           Repervy: E40 - Operations Expense Total:         0.00         3,492.00         0.00         1,465,372         29,518.68         4,866.00         3,1024.02           Acriti 8         Audit         0.00         3,492.00         8,2,43.66         475,088.87         6,646.00         3,1024.02           Acriti 8         Audit         0.00         7,400.00         0.00         3,1024.02         3,1024.02         4,164.40         6,646.00         1,664.40         1,644.40         6,646.00         1,664.40         1,644.40         6,646.00         1,644.40         1,644.40         1,644.40         1,644.40         1,644.40         1,644.40         1,644.40         1,644.40         1,644.40         1,644.4		Postage Expense	00.00	96,000.00	56.11	2,417.28	600.00	92,982.72	96.86 %
Category: E30 - Suply Expense Total:         0.00         1,835,723.56         242,633.70         1,339,043.19         1,48,328.25         348,325.25         348,325.25         348,325.25         348,325.25         348,326.26         346,416.06         0.00         31,024.02         0.00         31,024.02         0.00         31,024.02         0.00         348,324.36         0.00         31,024.02         348,324.36         0.00         31,024.02         0.00         31,024.02         0.00         31,024.02         0.00         31,024.02         0.00         31,024.02         0.00         31,024.02         31,026.06         0.00         31,026.00         0.00         31,026.00         0.00         31,026.00         0.00         31,026.00         0.0		Cost of Water from CAW	00.0	1,468,524.00	223,062.76	1,185,206.36	120,000.00	163,317.64	11.12 %
min         66,000.00         106,380.00         6,224.99         117,928.17         1,800.00         -13,348.17         -3           niptions         0.00         33,492.00         6,530.00         6,530.00         6,531.22         29,518.08         4,866.00         -872.08         -872.08         -         -872.08         -         -872.08         -         -872.08         -         -872.08         -         -872.08         -         -872.08         -         -872.08         -         -872.08         -         -872.08         -         -872.08         -         -         -         -         -         -         -         -872.08         -		Category: E30 - Supply Expense Total:	0.00	1,835,723.96	242,632.70	1,339,043.19	148,328.25	348,352.52	18.98%
est         66,000.00         106,380.00         6,24.99         117,928.17         1,800.00         1,3348.17         2           riptions         0.00         33,492.00         4,653.72         29,518.08         4,946.00         372.08           ermit Fee Exp         0.00         33,492.00         0.00         3,681.00         3,631.00         3,631.04         0.00         3,681.04         0.00         3,681.04         0.00         3,681.04         0.00         3,681.04         0.00         3,681.04         0.00         3,681.04         0.00         3,681.04         0.00         3,681.04         0.00         3,681.04         0.00         3,681.04         0.00         3,641.05         87,332.84         0.00         1,664.16         8         0.00         1,664.16         8         0.00         1,664.16         8         0.00         1,664.16         8         0.00         0.00         1,664.16         8         0.00         1,664.16         8         0.00         0.00         1,664.16         8         0.00         0.00         1,664.16         8         0.00         0.00         1,664.16         8         0.00         0.00         0.00         1,664.16         8         0.00         0.00         0.00         1,6		tions Expense							
riptions         0.00         33,492.00         4,633.72         29,518.08         4,846.00         872.08           emit Fee Exp         0.00         1,500.00         0.00         4,318.40         0.00         3,681.60         872.08           emit Fee Exp         0.00         1,500.00         0.1500.00         7,364.95         233,975.98         0.00         9,832.41         -           ense         0.00         315,000.00         501,372.00         85,243.66         475,088.87         6,646.00         9,637.13           ense         0.00         501,372.00         85,243.66         475,088.87         6,646.00         1664.16         0.00           Acct & Audit         6,640.00         0.00         0.00         1,400.00         0.00         1,644.00         0.00         0.00         1,644.00         0.00         0.00         1,644.00         0.00         0.00         1,644.00         0.00         0.00         1,644.00         0.00         0.00         1,644.00         0.00         0.00         1,644.00         0.00         0.00         1,644.00         0.00         0.00         0.00         0.00         1,400.00         0.00         0.00         0.00         0.00         0.00         0.00         0.00 <td></td> <td>Credit Card Fees</td> <td>66,000.00</td> <td>106,380.00</td> <td>6,224.99</td> <td>117,928.17</td> <td>1,800.00</td> <td>-13,348.17</td> <td>-12.55 %</td>		Credit Card Fees	66,000.00	106,380.00	6,224.99	117,928.17	1,800.00	-13,348.17	-12.55 %
emit fee Exp         0.00         45,000.00         0.00         41,318,40         0.00         3,681,60           m         0.00         1,500.00         0.00         2,348,24         0.00         3,1024,02           ense         0.00         315,000.00         7,400.00         7,436,455         475,088.87         6,646,00         1,647,16         8           Acteg & Audit         6,000.00         501,372.00         85,243,66         475,088.87         6,646,00         0.00         1,647,16         8           Advertising         0.00         7,400.00         0.00         7,400.00         0.00         1,644,10         0.00         1,644,00         0.00         1,644,00         0.00         1,440,00         0.00         1,644,00         0.00         1,400,00         1,400,00         1,400,00         1,400,00         1,400,00         1,400,00         1,440,00         0.00         1,440,00         0.00         1,440,00         0.00         1,440,00         0.00         1,440,00         0.00         1,440,00         0.00         1,440,00         0.00         1,440,00         0.00         1,440,00         0.00         1,440,00         1,440,00         1,440,00         1,440,00         1,440,00         1,440,00         1,440,00		Dues & Subscriptions	00.00	33,492.00	4,653.72	29,518.08	4,846.00	-872.08	-2.60 %
m         0.00         1,500.00         0.00         2,348.24         0.00         -848.24         1           ense         0.00         31,500.00         7,4364.95         283,375.98         0.00         31,024.02           ense         0.00         31,500.00         7,4364.95         283,375.98         0.00         31,024.02           Acteg & Audit         66,000.00         501,372.00         85,243.66         475,088.87         6,646.00         1,664.16         8           Acctg & Audit         0.00         7,400.00         0.00         335.84         0.00         1,664.16         8         1,664.16         8         1,440.00         1,444.00         1,440.00         1,440.00         1,440.00         1,440.00         1,440.00         1,440.00         1,440		Elections or Permit Fee Exp	00.00	45,000.00	0.00	41,318.40	0.00	3,681.60	8.18 %
ense         0.00         315,000.00         74,364.95         283,975.98         0.00         31,024,02           Category: E40 - Operations Expense Total:         6,6,000.00         501,372.00         85,243.66         475,088.87         6,646.00         19,637,13           - Acctg & Audit         0.00         7,400.00         7,400.00         7,400.00         0.00         1,664,16         8           - Advertising         0.00         7,400.00         0.00         7,400.00         0.00         1,664,16         8           - Advertising         0.00         10,644,00         0.00         1,664,16         8         1,664,16         8         1,664,16         8           - Ingineering         0.00         1,400.00         0.00         1,400.00         1,400.00         1,440.00         1,440.00         1,440.00         1,440.00         1,440.00         1,440.00         1,440.00         1,440.00         1,440.00         1,440.00         1,440.00         1,440.00         1,564.16         8         1,564.16         8         1,564.16         8         1,564.16         8         1,564.16         8         1,564.16         1,440.00         1,440.00         1,440.00         1,440.00         1,440.00         1,440.16         1,566.19		Safety Program	0.00	1,500.00	0.00	2,348.24	0.00	-848.24	-56.55 %
Category: E40 - Operations Expense Total:         66,000.00         50,37,120         85,243.66         475,088.87         6,646.00         19,637.13           - Acctg & Audit         0.00         7,400.00         0.00         7,400.00         0.00         1,644.16         8           - Advertising         0.00         16,644.00         0.00         1,400.00         1,564.16         8           - Advertising         0.00         16,644.00         0.00         1,400.00         1,644.00         0.00         1,644.00         0.00         1,644.00         0.00         1,644.00         0.00         1,644.00         0.00         1,640.00         1,600.00         1,640.00         1,600.00         1,664.16         8         0.00         1,684.16         8         0.00         0.00         1,684.16         8         0.00         0.00         0.00         1,684.16         8         0.00 <t< td=""><td></td><td>Sales Tax Expense</td><td>0.00</td><td>315,000.00</td><td>74,364.95</td><td>283,975.98</td><td>00.00</td><td>31,024.02</td><td>9.85 %</td></t<>		Sales Tax Expense	0.00	315,000.00	74,364.95	283,975.98	00.00	31,024.02	9.85 %
- Acctg & Audit         0.00         7,400.00         0.00         7,400.00         0.00         1,664.16         6           - Advertising         0.00         2,000.00         0.00         335.84         0.00         1,644.00         0.00         1,644.00         0.00         1,644.00         0.000         1,644.00         0.00         1,644.00         0.00         1,400.00         1,400.00         1,460.00         1,460.00         1,460.00         1,460.00         1,460.00         1,460.00         1,460.00         1,460.00         1,4400.00         1,4400.00         1,4400.00         1,460.00         1,460.00         1,460.00         1,460.00         1,460.00         1,460.00         1,460.00         1,460.00         1,460.00         1,460.00         1,460.00         1,460.00         1,460.00         1,460.40         1,460.40         1,460.40			66,000.00	501,372.00	85,243.66	475,088.87	6,646.00	19,637.13	3.92%
- Acctg & Audit         - 0.00         7,400.00         0.00         7,400.00         0.00         1,664.16         8           - Advertising         0.00         2,000.00         0.00         335.84         0.00         1,644.00         1,564.00         1,644.00         1,644.00         1,564.00         1,644.00         1,564.00         1,564.00         1,564.00         1,564.00         1,564.00         1,564.00         1,564.00         1,564.00         1,566.19         1,566.19         1,566.19         1,566.19         1,566.19         1,566.19		sional Services							
- Advertising - Engineering -		Prof Services - Acctg & Audit	0.00	7,400.00	0.00	7,400.00	0.00	0.00	0.00 %
$ \begin{array}{c c c c c c c c c c c c c c c c c c c $		Prof Services - Advertising	00.00	2,000.00	0.00	335.84	0.00	1,664.16	83.21 %
-GIS       0.00       0.00       1,400.00       -1,400.00       -1,400.00       -1,400.00       -1,400.00       -1,400.00       -1,400.00       -1,400.00       -1,400.00       -1,400.00       -1,400.00       -525.00       -525.00       -525.00       -525.00       -525.00       -525.00       -555.00       -5		Prof Services - Engineering	00.00	16,644.00	0.00	0.00	15,000.00	1,644.00	9.88 %
- Other 0.00 82,362.08 13,007.54 68,112.55 31,098.58 -16,849.05 -255.00 -525.00 -525.00 0.00 0.00 175.00 350.00 -525.00 -525.00 -525.00 0.00 0.00 0.00 0.00 0.00 -555.00 -555.09 -15,465.89 -15,465.49 -15,465 -15,465.49 -15,465 -15,465.49 -15,465 -15,		Prof Services - GIS	00.00	0.00	1,400.00	1,400.00	0.00	-1,400.00	0.00 %
Printing         0.00         0.00         0.00         175.00         350.00         -525.00         -525.00         -525.00         -525.00         -525.00         -525.00         -525.00         -555.00<		Prof Services - Other	00.00	82,362.08	13,007.54	68,112.55	31,098.58	-16,849.05	-20.46 %
Category: E55 - Professional Services Total:         0.00         108,406.08         14,407.54         77,423.39         46,448.58         -15,465.89         -           F Expense         1,000.00         1,000.00         -77.04         1,565.08         0.00         -555.08         -         -         -555.08         -         -         -555.08         -         -555.08         -         -555.08         -         -555.08         -         -         -555.08         -         -555.08         -         -         -555.08         -         -         -555.08         -         -         -555.08         -         -         -555.08         -         -         -555.08         -         -         -555.08         -         -         -555.08         -         -         -555.08         -         -         -         -555.08         -         -         -         -555.08         -         -         -         -555.08         -         -         -         -555.08         -         -         -         -555.08         -         -         -         -         -556.19         -         -         -         -         -         -         -         -         -556.10         -         -		Prof Services - Printing	00.00	0.00	00.0	175.00	350.00	-525.00	0.00 %
5 Expense     1,000.00     1,000.00     -77.04     1,565.08     0.00     -565.08       ew & Renewals     0.00     7,000.00     0.00     8,506.19     0.00     -1,506.19       w & Renewals     0.00     7,000.00     0.00     8,506.19     0.00     -1,506.19       w & Renewals     0.00     38,110.00     16,957.62     70,280.21     0.00     -32,170.21       intenance     0.00     8,320.00     0.00     189.54     0.00     8,130.46       Category: E60 - Miscellaneous Expense Total:     1,000.00     54,430.00     16,880.58     80,541.02     0.00     -26,111.02		Category: E55 - Professional Services Total:	0.00	108,406.08	14,407.54	77,423.39	46,448.58	-15,465.89	-14.27%
1,000.00         1,000.00         -77.04         1,555.08         0.00         -565.08         -           ewals         0.00         7,000.00         0.00         8,506.19         0.00         -1,506.19         -           wals         0.00         38,110.00         0.00         8,506.19         0.00         -1,506.19         -           wals         0.00         38,110.00         16,957.62         70,280.21         0.00         -32,170.21         -           .         0.00         8,320.00         0.00         189.54         0.00         8,130.46           .         1,000.00         54,430.00         16,880.58         80,541.02         0.00         -26,111.02		laneous Expense							
3         0.00         7,000.00         0.00         8,506.19         0.00         -1,506.19         -           0.00         38,110.00         16,957.62         70,280.21         0.00         -32,170.21         -           0.00         8,320.00         0.00         16,957.62         70,280.21         0.00         -32,170.21         -           0.00         8,320.00         0.00         189.54         0.00         8,130.46           0.Miscellaneous Expense Total:         1,000.00         54,430.00         16,880.58         80,541.02         0.00         -26,111.02		Miscellaneous Expense	1,000.00	1,000.00	-77.04	1,565.08	00.00	-565.08	-56.51 %
0.00 38,110.00 16,957.62 70,280.21 0.00 -32,170.21 - 0.00 8,320.00 0.00 189.54 0.00 8,130.46 - 0.00 54,430.00 16,880.58 80,541.02 0.00 -26,111.02 -		Hardware - New & Renewals	00.00	7,000.00	00.0	8,506.19	0.00	-1,506.19	-21.52 %
: E60 - Miscellaneous Expense Total: 1,000.00 8,320.00 0.00 16,880.58 80,541.02 0.00 -26,111.02		Software - New & Renewals	00.00	38,110.00	16,957.62	70,280.21	0.00	-32,170.21	-84.41 %
1,000.00 54,430.00 16,880.58 80,541.02 0.00 -26,111.02		Copiers & Maintenance	00.00	8,320.00	0.00	189.54	0.00	8,130.46	97.72 %
		Category: E60 - Miscellaneous Expense Total:	1,000.00	54,430.00	16,880.58	80,541.02	0.00	-26,111.02	-47.97%

For Fiscal: 2022 Period Ending: 11/30/2022

Budget Report

12/8/2022 9:35:32 AM

Page 43 of 72

Budget Report					Ŧ	For Fiscal: 2022 Period Ending: 11/30/2022	riod Ending: 11/	30/2022
		Original Total Budget	Current Total Budget	Period Activity	Fiscal Activity	Encumbrances	Variance Favorable Percent (Unfavorable) Remaining	Percent temaining
Category: E62 - Intergovernmental Tsfr	overnmental Tsfr		3 500 000 00	00.0	3 208 336.00	0.00	291,664.00	8.33 %
500-0900-5624	Xfer to Water	0.00	00.000.79	55,754.23	155,948.03	0.00	-58,948.03	-60.77 %
000-0000 000 0000 0000	Vfor to Mater Immart	35.000.00	35,000.00	18,474.00	57,342.00	0.00	-22,342.00	-63.83 %
200-0050-00S	Aler to water impact Category: E62 - Intergovernmental Tsfr Total:	3,535,000.00	3,632,000.00	74,228.23	3,421,626.03	0.00	210,373.97	5.79%
Category: E72 - Bond Expense	Expense Rund Faes	0.00	48,999.96	7,252.91	41,041.18	0.00	7,958.78	16.24 %
14-0-000-000	Category: E72 - Bond Expense Total:	0.00	48,999.96	7,252.91	41,041.18	0.00	7,958.78	16.24%
Category: E80 - Fixed Assets	Assets				366 363 11	8/ 116 50	60 539 14	12 11 %
500-0900-5816	Capital Assets- Infrastructure	0.00	C/.905,664	00.764,60	11.002,000	00.011,400	1193 00	16.67 %
500-0900-5821 F00 0000 5924	Capital Other Equipment	0.00	500.000.00	0.00	00.0	0.00	500,000.00	100.00 %
100-000-000	Category: E80 - Fixed Assets Total:	0.00	1,133,078.75	63,432.00	466,230.11	84,116.50	582,732.14	51.43%
Category: E85 - Interest Expense	s <b>t Expense</b> Interest Expense	0.00	180,665.00	13,741.03	76,438.30	0.00	104,226.70	57.69 %
	Category: E85 - Interest Expense Total:	0.00	180,665.00	13,741.03	76,438.30	0.00	104,226.70	57.69%
	Expense Total:	3,602,000.00	8,768,093.82	678,335.30	7,084,565.63	305,926.20	1,377,601.99	15.71%
	Department: 0900 - Water Surplus (Deficit):	1,212,498.00	-444,095.82	1,731,863.27	2,747,888.68	-305,926.20	2,886,058.30	649.87%
Department: 0950 - Wastewater Revenue	ewater							
Category: R50 - Sale of Services	of Services	C 562 787 00	5 563 787 00	-500 908 68	3 865 566.09	0.00	-1.698,220.91	30.52 %
500-0950-4552	Sales - Wastewater Sales - MMM Connertions	13.750.00	13.750.00	600.00	16,750.00	0.00	3,000.00	121.82 %
0004-0000-000	Category: R50 - Sale of Services Total:	5,577,537.00	5,577,537.00	-500,308.68	3,882,316.09	0.00	-1,695,220.91	30.39%
Category: R60 - Miscellaneous Revenue	ellaneous Revenue	00 001	00 001		77 75	00.0	-55.25	55.25 %
500-0950-4600	Miscellaneous kevenue			00.000 2	56.850.00	0.00	6,850.00	113.70 %
200-0950-4631	Arer wastewater impact Category: R60 - Miscellaneous Revenue Total:	50,100.00	50,100.00	2,000.00	56,894.75	0.00	6,794.75	13.56%
	Revenue Total:	5,627,637.00	5,627,637.00	-498,308.68	3,939,210.84	0:00	-1,688,426.16	30.00%
Expense								
Category: EbU - Miscellaneous Expense 500-0950-5600 Miscellaneous	silaneous expense Miscellaneous Expense	0.00	96,000.00	-93,901.98	0.00	0.00	96,000.00	100.00 %
	Category: E60 - Miscellaneous Expense Total:	0.00	96,000.00	-93,901.98	0.00	0.00	96,000.00	100.00%
Category: E62 - Intergovernmental Tsfr	governmental Tsfr	4 064 000 00	4 064 000.00	0.00	3.741.664.00	0.00	322,336.00	7.93 %
500-0950-5631	Afer to Wastewater Impact	50,000.00	50,000.00	12,000.00	51,800.00	0.00	-1,800.00	-3.60 %

Page 44 of 72

		Original	Current	Period	Fiscal			Percent
		Total Budget	Total Budget	Activity	Activity	Encumbrances	(Unfavorable)	Remaining
	Category: E62 - Intergovernmental Tsfr Total:	4,114,000.00	4,114,000.00	12,000.00	3,793,464.00	0.00	320,536.00	7.79%
	Expense Total:	4,114,000.00	4,210,000.00	-81,901.98	3,793,464.00	0.00	416,536.00	9.89%
	Department: 0950 - Wastewater Surplus (Deficit):	1,513,637.00	1,417,637.00	-416,406.70	145,746.84	0.00	-1,271,890.16	89.72%
	Fund: 500 - Water Fund Surplus (Deficit):	2,726,135.00	973,541.18	1,318,085.57	2,897,260.62	-305,926.20	1,617,793.24	-166.18%
Fund: 510 - Wastewater Fund Department: 0900 - Water	nd er							
Expense								
Category: E10 - Building & Grounds Exp 510-0900-5115 Com Exp - Tel		8,460.00	0.00	-123.00	0.00	0.00	0.00	0.00 %
	Category: E10 - Building & Grounds Exp Total:	8,460.00	0.00	-123.00	0.00	0.00	0.00	0.00%
Category: E20 - Vehicle Expense	cle Expense							
510-0900-5200	Fuel Expense	54,000.00	0.00	-4,593.76	00.00	0.00	00.00	0.00 %
	Category: E20 - Vehicle Expense Total:	54,000.00	0.00	-4,593.76	0.00	0.00	0.00	0.00%
Category: E30 - Supply Expense	ily Expense							
510-0900-5360	Cost of Water	1,468,524.00	0.00	-111,439.00	0.00	0.00	0.00	0.00 %
	Category: E30 - Supply Expense Total:	1,468,524.00	0.00	-111,439.00	0.00	0.00	0.00	0.00%
Category: E40 - Operations Expense	ations Expense Flortions or Dermit Eas Eve							2000
110 0000 010		43,000.00	0.00	0.00	0.00	0.00	0.00	0.00 %
	Category: E40 - Operations Expense Total:	45,000.00	0.00	0.00	0.00	0.00	00.00	0.00%
Category: E62 - Intergovernmental Tsfr 510-0900-5626 Xfer Deprecia	governmental Tsfr Xfer Depreciation Fd - Water	97,000.00	0.00	-30,860.13	0.00	0.00	0.00	% 00.0
	Category: E62 - Intergovernmental Tsfr Total:	97,000.00	0.00	-30,860.13	0.00	0.00	0.00	0.00%
Category: E72 - Bond Expense	Expense							
12-0-00-010		40,333.30	0.00	-3,034.33	0.00	0.00	0.00	0.00 %
Category: E85 - Interest Expense	Category: E/Z - Bond Expense Total: est Expense	48,999.96	0.00	-3,694.39	0.00	0.00	0.00	0.00%
510-0900-5850	Interest Expense	180,665.00	0.00	-6,921.46	0.00	0.00	0.00	0.00 %
	Category: E85 - Interest Expense Total:	180,665.00	0.00	-6,921.46	0.00	0.00	00.00	0.00%
	Expense Total:	1,902,648.96	0.00	-157,631.74	0.00	0.00	0.00	0.00%
	Department: 0900 - Water Total:	1,902,648.96	0.00	-157,631.74	0.00	0.00	0.00	0.00%
Department: 0950 - Wastewater	tewater							
Revenue								
Category: KbU - Miscellaneous Revenue	ellaneous Kevenue Miscollanous Pausaus		000					
0004-0060-016		0.00	0.00	923,774.98	1,118,837.14	0.00	1,118,837.14	0.00 %
	Lategory: Nou - Miscellaneous Revenue Total:	00.0	0.00	923,//4.98	1,118,837.14	0.00	1,118,837.14	0.00%

For Fiscal: 2022 Period Ending: 11/30/2022

Budget Report

12/8/2022 9:35:32 AM

Page 45 of 72

Budget Report					L.	For Fiscal: 2022 Period Ending: 11/30/2022	riod Ending: 11/	30/2022
		Original Total Budget	Current Total Budget	Period Activity	Fiscal Activity	Encumbrances	Variance Favorable Percent (Unfavorable) Remaining	Percent temaining
Category: R62 - Intergovernmental Tsfrs	ernmental Tsfrs	4 064 000 00	4.064.000.00	0.00	3,475,000.00	0.00	-589,000.00	14.49 %
510-0950-4625	Ater from Sewer Sales Category: R62 - Intergovernmental Tsfrs Total:	4,064,000.00	4,064,000.00	0.00	3,475,000.00	00.0	-589,000.00	14.49%
	Revenue Total:	4,064,000.00	4,064,000.00	923,774.98	4,593,837.14	0.00	529,837.14	13.04%
Expense								
Category: E01 - Personnel Expense	el Expense	1 156 304 81	1 156 304 81	66.711.53	705,560.57	0.00	450,744.24	38.98 %
510-0950-5000	Salary Expense SWP Daimburgement	169.571.00	169.571.00	28,261.82	155,440.09	14,130.91	0.00	0.00 %
510-0350-5005 510 0050 5010	Overtime Evence	70,000.00	70,000.00	9,469.99	88,632.63	0.00	-18,632.63	-26.62 %
		94,162.76	94,162.76	5,719.82	59,703.27	00.00	34,459.49	36.60 %
510-0350-5020	rick caperise Linemployment Exnense	1,260.00	1,260.00	16.92	565.45	0.00	694.55	55.12 %
510-050-5075	Worker's Comp Expense	22,000.00	22,000.00	0.00	21,589.60	00.00	410.40	1.87 %
510-0950-5030	APERS Expense	191,776.15	191,776.15	11,670.92	121,590.95	00.00	70,185.20	36.60 %
510-0950-5040	Health Insurance Expense	203,842.16	203,842.16	12,238.80	123,018.78	00.00	80,823.38	39.65 %
510-0950-5050	Physical & Drug Screen Exp	1,200.00	1,200.00	15.85	814.00	00.00	386.00	32.17 %
510-0950-5054	Bring Your Own Device - Phone	0.00	600.00	0.00	250.00	00.00	350.00	58.33 %
510-0950-5055	Uniform Expense	18,934.38	19,140.63	604.75	12,959.15	2,440.68	3,740.80	19.54 %
510-0950-5060	Travel & Training Expense	5,000.00	5,000.00	0.00	2,114.71	0.00	2,885.29	57.71 %
	Category: E01 - Personnel Expense Total:	1,934,051.26	1,934,857.51	134,710.40	1,292,239.20	16,571.59	626,046.72	32.36%
Category: E10 - Building & Grounds Exp	& Grounds Exp							100000
510-0950-5102	Repairs & Maint - Building	29,435.08	29,435.08	201.45	18,101.22	35.63	11,298.23	38.38 %
510-0950-5110	Utilities - Electric	348,000.00	348,000.00	43,405.40	397,564.13	0.00	-49,564.13	-14.24 %
510-0950-5111	Utilities - Gas	3,000.00	3,000.00	30.73	1,964.43	0.00	1,035.57	34.52 %
510-0950-5112	Utilities - Water	84,300.00	84,300.00	102,813.42	103,057.27	0.00	-18,757.27	-22.25 %
510-0950-5115	Com Exp - Tel Landline.Interne	8,460.00	8,460.00	599.89	7,808.04	100.00	551.96	6.52 %
510-0950-5116	Communication Exp - Cellular	16,800.00	16,800.00	861.80	9,075.58	00.0	7,724.42	45.98 %
510-0950-5120	Insurance - Property	17,997.00	17,997.00	23,365.37	23,365.37	0.00	-5,368.37	-29.83 %
510-0950-5130	Sanitation	85,000.00	85,000.00	16,585.99	82,620.70	10.78	2,368.52	2.79 %
510-0950-5140	Supplies - B&G	10,380.00	10,380.00	00.00	1,064.62	0.00	9,315.38	89.74 %
510-0950-5142	Janitorial Supplies and Main	2,316.00	2,316.00	150.91	1,101.68	58.64	1,155.68	49.90 %
510-0950-5145	Tools	14,544.00	14,544.00	00.00	9,478.09	0.00	5,065.91	34.83 %
	Category: E10 - Building & Grounds Exp Total:	620,232.08	620,232.08	188,014.96	655,201.13	205.05	-35,174.10	-5.67%
Category: E20 - Vehicle Expense	Expense						10 000 0	70,10
510-0950-5200	Fuel Expense	59,400.00	59,400.00	4,645.41	63,835.08	24.93	-4,46U.UI	% TC'/-
510-0950-5210	Service & Repair - Vehicle	76,248.00	76,248.00	8,031.45	54,423.76	10,331.11	11,493.13	15.07 %
510-0950-5218	Tire Expense	9,720.00	9,720.00	2,326.94	10,849.54	541.59	-1,671.13	-17.19 %
510-0950-5225	Insurance Expense - Vehicle	12,000.00	11,968.61	00.00	10,728.15	4,020.07	-2,779.61	-23.22 %
510-0950-5240	Equipment Rental	4,500.00	4,500.00	00.0	2,496.72	0.00	2,003.28	44.52 %
	Category: E20 - Vehicle Expense Total:	161,868.00	161,836.61	15,003.80	142,333.25	14,917.70	4,585.66	2.83%

Page 46 of 72

Budget Report					Ĕ	For Fiscal: 2022 Period Ending: 11/30/2022	riod Ending: 11,	30/2022
		Original	Current Total Budget	Period	Fiscal			Percent
		lotal budget	iotal budget	ACTIVITY	ACTIVITY	Encumbrances	(Untavorable)	Kemaining
Category: E30 - Supply Expense	oly Expense							
510-0950-5300	Supplies - Office	4,776.96	4,776.96	375.57	2,108.16	1,288.64	1,380.16	28.89 %
510-0950-5322	Supplies - Operating	450,516.00	425,438.65	21,598.38	218,417.84	79,457.40	127,563.41	29.98 %
510-0950-5324	Supplies - Chemicals	222,000.00	231,471.00	15,432.76	257,775.38	55,897.19	-82,201.57	-35.51 %
510-0950-5326	Supplies - Lab	45,972.00	45,972.00	6,045.00	32,016.06	3,175.00	10,780.94	23.45 %
510-0950-5350	Postage Expense	24,000.00	24,000.00	0.00	576.13	704.39	22,719.48	94.66 %
	Category: E30 - Supply Expense Total:	747,264.96	731,658.61	43,451.71	510,893.57	140,522.62	80,242.42	10.97%
Category: E40 - Operations Expense	rations Expense							
510-0950-5475	Credit Card Fees	36,780.00	36,780.00	2,373.50	23,738.00	1,800.00	11,242.00	30.57 %
510-0950-5480	Dues & Subscriptions	18,364.00	18,364.00	438.73	14,365.59	266.25	3,732.16	20.32 %
510-0950-5530	Safety Program	4,000.00	4,000.00	0.00	2,695.28	0.00	1,304.72	32.62 %
510-0950-5541	Outside Contractors- I & I	300,000.00	150,000.00	00.0	0.00	0.00	150,000.00	100.00 %
510-0950-5542	Service & Repair - I & I	15,000.00	15,000.00	00.0	0.00	0.00	15,000.00	100.00 %
	Category: E40 - Operations Expense Total:	374,144.00	224,144.00	2,812.23	40,798.87	2,066.25	181,278.88	80.88%
Category: E55 - Professional Services	essional Services							
510-0950-5550	Prof Services - Acctg & Audit	7,400.00	7,400.00	0.00	7,400.00	0.00	0.00	0.00 %
510-0950-5553	Prof Services - Advertising	3,000.00	3,000.00	00.0	335.84	0.00	2,664.16	88.81 %
510-0950-5574	Prof Services - GIS	2,000.00	2,000.00	00.0	3,119.57	0.00	-1,119.57	-55.98 %
510-0950-5586	Prof Services - Other	69,600.00	69,600.00	9,639.93	78,587.93	12,099.20	-21,087.13	-30.30 %
510-0950-5589	Prof Services - Printing	7,500.00	7,500.00	0.00	1,750.00	350.00	5,400.00	72.00 %
	Category: E55 - Professional Services Total:	89,500.00	89,500.00	9,639.93	91,193.34	12,449.20	-14,142.54	-15.80%
Category: E60 - Miscellaneous Expense	ellaneous Expense							
510-0950-5600	Miscellaneous Expense	0.00	0.00	0.00	668.15	0.00	-668.15	0.00 %
510-0950-5604	Hardware - New & Renewals	4,000.00	4,000.00	0.00	4,198.85	0.00	-198.85	-4.97 %
510-0950-5608	Software - New & Renewals	53,740.00	53,740.00	8,003.12	57,477.86	0.00	-3,737.86	-6.96 %
510-0950-5614	Copiers & Maintenance	8,320.00	8,320.00	0.00	189.53	0.00	8,130.47	97.72 %
	Category: E60 - Miscellaneous Expense Total:	66,060.00	66,060.00	8,003.12	62,534.39	0.00	3,525.61	5.34%
Category: E62 - Intergovernmental Tsfr	governmental Tsfr							
510-0950-5626	Xfer to Other	120,000.00	120,000.00	0.00	99,693.77	0.00	20,306.23	16.92 %
	Category: E62 - Intergovernmental Tsfr Total:	120,000.00	120,000.00	0.00	99,693.77	0.00	20,306.23	16.92%
Category: E72 - Bond Expense	d Expense							
510-0950-5724	Bond Fees	66,999.96	66,999.96	4,792.88	55,174.84	0.00	11,825.12	17.65 %
	Category: E72 - Bond Expense Total:	66,999.96	66,999.96	4,792.88	55,174.84	0.00	11,825.12	17.65%
Category: E80 - Fixed Assets	d Assets							
510-0950-5810	Fixed Assets - Equipment	733,000.00	783,000.00	83,058.39	176,830.74	74,798.80	531,370.46	67.86 %
510-0950-5816	Fixed Assets - Infrastructure	4,739,950.00	2,788,280.86	172,708.20	541,900.67	1,179,016.53	1,067,363.66	38.28 %
510-0950-5824	Depreciation Expense	500,000.00	500,000.00	0.00	0.00	00.0	500,000.00	100.00 %
	Category: E80 - Fixed Assets Total:	5,972,950.00	4,071,280.86	255,766.59	718,731.41	1,253,815.33	2,098,734.12	51.55%

Page 47 of 72

## For Fiscal: 2022 Period Ending: 11/30/2022

Budget Report

Dudaat Danart					Å	For Fiscal: 2022 Period Ending: 11/30/2022	riod Ending: 11/	30/2022
Dudget Nepoli							Variance	
		Original Total Budget	Current Total Budget	Period Activity	Fiscal Activity	Encumbrances	Favorable (Unfavorable) R	Percent Remaining
Category: E85 - Interest Expense	(pense Interest Expense	226,808.00	226,808.00	7,745.34	87,038.59	0.00	139,769.41	61.62 %
	Category: E85 - Interest Expense Total:	226,808.00	226,808.00	7,745.34	87,038.59	00.00	139,769.41	61.62%
	Expense Total:	10,379,878.26	8,313,377.63	669,940.96	3,755,832.36	1,440,547.74	3,116,997.53	37.49%
	Department: 0950 - Wastewater Surplus (Deficit):	-6,315,878.26	-4,249,377.63	253,834.02	838,004.78	-1,440,547.74	3,646,834.67	85.82%
	Fund: 510 - Wastewater Fund Surplus (Deficit):	-8,218,527.22	-4,249,377.63	411,465.76	838,004.78	-1,440,547.74	3,646,834.67	85.82%
Fund: 515 - Stormwater Utility Fund Department: 0140 - Stormwater								
Revenue								
Category: R60 - Miscellaneous Revenue 515-0140-4600	eous Revenue Miscellaneous Revenue	0.00	0.00	247,355.27	247,355.27	0.00	247,355.27	0.00 %
	Category: R60 - Miscellaneous Revenue Total:	0.00	0.00	247,355.27	247,355.27	0.00	247,355.27	0.00%
: R62 - Intergove	iental Tsfrs					00.0	-500.000.00	100.00 %
515-0140-4623 Xfe	Xfer from Water Pund Xfer from Water Revenue Fund	308.000.00	308,000.00	-56,429.00	208,823.79	0.00	-99,176.21	32.20 %
	Category: R62 - Intergovernmental Tsfrs Total:	308,000.00	808,000.00	-56,429.00	208,823.79	0.00	-599,176.21	74.16%
Category: R64 - Reimbursement	<b>ment</b> Baimh irsemant Revenue	0.00	150,000.00	0.00	150,000.00	0.00	0.00	0.00 %
	Category: R64 - Reimbursement Total:	0.00	150,000.00	0.00	150,000.00	0.00	0.00	0.00%
Category: R85 - Interest Revenue 515-0140-4850	evenue Interest Revenue	0.00	0.00	5.34	58.79	0.00	58.79	0.00 %
	Category: R85 - Interest Revenue Total:	0.00	0.00	5.34	58.79	0.00	58.79	0.00%
	Revenue Total:	308,000.00	958,000.00	190,931.61	606,237.85	0.00	-351,762.15	36.72%
: E80 - Fixed Asse			1 593 446 43	00.0	353 369.31	1.653.322.25	-413.245.13	-25.93 %
	Category: E80 - Fixed Assets Total:	684,000.00	1,593,446.43	0.00	353,369.31	1,653,322.25	-413,245.13	-25.93%
	Expense Total:	684,000.00	1,593,446.43	0.00	353,369.31	1,653,322.25	-413,245.13	-25.93%
	Department: 0140 - Stormwater Surplus (Deficit):	-376,000.00	-635,446.43	190,931.61	252,868.54	-1,653,322.25	-765,007.28	-120.39%
	Fund: 515 - Stormwater Utility Fund Surplus (Deficit):	-376,000.00	-635,446.43	190,931.61	252,868.54	-1,653,322.25	-765,007.28	-120.39%
Fund: 525 - Depreciation - WW Department: 0950 - Wastewater Revenue								
Category: R60 - Miscellaneous Revenue	sous Revenue Micc Revenue	0.00	0.00	79,270.69	79,270.69	0.00	79,270.69	0.00 %
	Category: R60 - Miscellaneous Revenue Total:	0.00	0.00	79,270.69	79,270.69	0.00	79,270.69	0.00%

Page 48 of 72

	L
	0
	9
	~
	e
	0.0
	O I
	2
1	-

For Fiscal: 2022 Period Ending: 11/30/2022

									1001 4044
			Original	Current	Period	Fiscal		Variance Favorable	Percent
			Total Budget	Total Budget	Activity	Activity	Encumbrances	(Unfavorable) Remaining	Remaining
Category: R62 - Intergovernmental Tsfrs 525-0950-4625 Xfer from Wate	<b>rnmental Tsfrs</b> Xfer from Water		217,000.00	217,000.00	-54,376.59	176.371.11	0.00	-40.628.89	18.72 %
	Categ	Category: R62 - Intergovernmental Tsfrs Total:	217,000.00	217,000.00	-54,376.59	176,371.11	0.00	-40,628.89	18.72%
		Revenue Total:	217,000.00	217,000.00	24,894.10	255,641.80	0.00	38,641.80	17.81%
		Department: 0950 - Wastewater Total:	217,000.00	217,000.00	24,894.10	255,641.80	0.00	38,641.80	17.81%
		Fund: 525 - Depreciation - WW Total:	217,000.00	217,000.00	24,894.10	255,641.80	0.00	38,641.80	17.81%
Fund: 535 - Sub-Div Impact WW	,								
Department: 0300 - Wastewate Revenue	5								
Category: R85 - Interest Revenue	venue								
<u>535-0950-4850</u>	Interest Revenue		00.00	0.00	0.00	1.76	0.00	1.76	0.00 %
		Category: R85 - Interest Revenue Total:	0.00	0.00	00.00	1.76	0.00	1.76	0.00%
		Revenue Total:	0.00	00.0	0.00	1.76	0.00	1.76	0.00%
		Department: 0950 - Wastewater Total:	0.00	00.0	00.0	1.76	0.00	1.76	0.00%
		Fund: 535 - Sub-Div Impact WW Total:	0.00	0.00	0.00	1.76	0.00	1.76	0.00%
Fund: 550 - Impact - Water									
Department: 0900 - Water									
Revenue									
Category: K20 - Licenses Permits & Fees 550-0900-4259 Impact Fees	ermits & rees Impact Fees		0.00	0.00	25,074.00	25,074.00	0.00	25,074.00	0.00 %
		Category: R20 - Licenses Permits & Fees Total:	0.00	0.00	25,074.00	25,074.00	0.00	25,074.00	0.00%
r: R62 - Intergovei	nmental Tsfrs								
550-0900-4625 X	Xfer frWaterOrd1997-3, 2010-18		35,000.00	35,000.00	-1,350.00	32,268.00	0.00	-2,732.00	7.81 %
	Categ	Category: R62 - Intergovernmental Tsfrs Total:	35,000.00	35,000.00	-1,350.00	32,268.00	0.00	-2,732.00	7.81%
Category: R85 - Interest Revenue 550-0900-4850 Interest	evenue Interest Revenue		0.00	00.0	00.0	15.66		15 66	% UU U
		Category: R85 - Interest Revenue Total:	0.00	0.00	0.00	15.66	0.00	15.66	0.00%
		Revenue Total:	35,000.00	35,000.00	23,724.00	57,357.66	0.00	22,357.66	63.88%
		Department: 0900 - Water Total:	35,000.00	35,000.00	23,724.00	57,357.66	0.00	22,357.66	63.88%
		Fund: 550 - Impact - Water Total:	35,000.00	35,000.00	23,724.00	57,357.66	0.00	22,357.66	63.88%
Fund: 555 - Impact - WW Denartment: 0950 - Wastewater									
Revenue									
Category: R20 - Licenses Permits & Fees	rmits & Fees								
555-0950-4259	Impact Fees		0.00	0.00	18,500.00	18,500.00	0.00	18,500.00	0.00 %
	Categ	Category: R20 - Licenses Permits & Fees Total:	0.00	0.00	18,500.00	18,500.00	0.00	18,500.00	0.00%

12/8/2022 9:35:32 AM

Page 49 of 72

Budget Report						Ä	For Fiscal: 2022 Period Ending: 11/30/2022	riod Ending: 11/	30/2022
			Original Total Budget	Current Total Budget	Period Activity	Fiscal Activity	Encumbrances	Variance Favorable Percent (Unfavorable) Remaining	Percent emaining
Category: R62 - Intergovernmental Tsfrs SES-A0850-4625	ernmental Tsfrs Xfer from Water Ord 1997-03	rd 1997-03	50,000.00	50,000.00	-6,500.00	33,300.00	0.00	-16,700.00	33.40 %
	Cate	Category: R62 - Intergovernmental Tsfrs Total:	50,000.00	50,000.00	-6,500.00	33,300.00	0.00	-16,700.00	33.40%
Category: R85 - Interest Revenue	Revenue			000		18.64	0.0	18.64	0.00 %
0684-0660-666	Interest kevenue	Category: R85 - Interest Revenue Total:	0.00	0.00	0.00	18.64	0.00	18.64	0.00%
		Revenue Total:	50,000.00	50,000.00	12,000.00	51,818.64	00.0	1,818.64	3.64%
		Department: 0950 - Wastewater Total:	50,000.00	50,000.00	12,000.00	51,818.64	00.0	1,818.64	3.64%
		Fund: 555 - Impact - WW Total:	50,000.00	50,000.00	12,000.00	51,818.64	0.00	1,818.64	3.64%
Fund: 560 - Salem Royalty Department: 0900 - Water									
Category: R85 - Interest Revenue	Revenue				00.0	1.79	0.0	1.79	% 00.0
		Category: R85 - Interest Revenue Total:	0.00	0.00	0.00	1.79	0.00	1.79	0.00%
		Revenue Total:	0.00	00.0	0.00	1.79	0.00	1.79	0.00%
Expense Category: E62 - Intergovernmental Tsfr sconomon 5624	ernmental Tsfr Vfer to Water		00.0	00.0	00.0	43,155.30	0.0	-43,155.30	% 00.0
t 200-00-00-000		Category: E62 - Intergovernmental Tsfr Total:	0.00	0.00	0.00	43,155.30	0.00	-43,155.30	0.00%
		Expense Total:	0.00	0.00	0.00	43,155.30	0.00	-43,155.30	0.00%
		Department: 0900 - Water Surplus (Deficit):	0.00	0.00	0.00	-43,153.51	0.00	-43,153.51	0.00%
	Ľ	Fund: 560 - Salem Royalty Surplus (Deficit):	0.00	0.00	0.00	-43,153.51	0.00	-43,153.51	0.00%
Fund: 604 - W/WW Ref Rev 2017 Bd Fr Department: 0000 - Administration	17 Bd Fr tration								
Category: R62 - Intergovernmental Tsfrs	ernmental Tsfrs		575.000.00	575.000.00	51.509.69	526,630.92	0.00	-48,369.08	8.41 %
	Cate	Category: R62 - Intergovernmental Tsfrs Total:	575,000.00	575,000.00	51,509.69	526,630.92	0.00	-48,369.08	8.41%
Category: R85 - Interest Revenue 604-0000-4850	Revenue Interest Revenue		0.00	0.00	703.35	2,371.75	0.00	2,371.75	0.00 %
		Category: R85 - Interest Revenue Total:	0.00	00.0	703.35	2,371.75	0.00	2,371.75	0.00%
		Revenue Total:	575,000.00	575,000.00	52,213.04	529,002.67	0.00	-45,997.33	8.00%
Expense Category: E62 - Intergovernmental Tsfr 604-0000-5626 Xfer to Other	<b>ernmental Tsfr</b> Xfer to Other		575,000.00	575,000.00	0.00	50,558.13	0.00	524,441.87	91.21 %
	Ca	Category: E62 - Intergovernmental Tsfr Total:	575,000.00	575,000.00	0.00	50,558.13	0.00	524,441.87	91.21%

Page 50 of 72

					Voriando	
Original Total Budget Tota	Current Total Budget	Period Activity	Fiscal Activity Er	Encumbrances	Favorable (Unfavorable)	Percent Remaining
2,000.04	2,000.04	166.67 1	,833.37	0.00	166.67	8.33 %
2,000.04	2,000.04	166.67 1	,833.37	0.00	166.67	8.33%
577,000.04 57	577,000.04	166.67 52	,391.50	00.0	524,608.54	90.92%
-2,000.04	-2,000.04 52,	52,046.37 476	,611.17	0.00	478,611.21 23	%80.08%
-2,000.04	-2,000.04 52,	52,046.37 476	,611.17	0.00	478,611.21 23	,930.08%
0.00	0.00		,099.73	0.00	2,099.73	0.00 %
0.00	0.00		,099.73	00.00	2,099.73	0.00%
0.00	0.00	552.97 2	,099.73	00.0	2,099.73	0.00%
0.00	0.00	552.97 2	,099.73	00.0	2,099.73	0.00%
0.00	0.00	552.97 2	,099.73	00.0	2,099.73	0.00%
0.00	0.00	143.86 1	,070.49	0.00	1,070.49	0.00 %
0.00	0.00	143.86 1	,070.49	0.00	1,070.49	0.00%
0.00	0.00	143.86 1	,070.49	0.00	1,070.49	0.00%
232,000.00 23	232,000.00	0.00	0.00	0.00	232,000.00	100.00 %
232,000.00 23;	232,000.00	0.00	0.00	0.00	232,000.00	100.00%
232,000.00 23;	232,000.00	0.00	0.00	0.00	232,000.00	100.00%
-232,000.00 -23;	-232,000.00	143.86 1,	,070.49	0.00	233,070.49	100.46%
-232,000.00 -23;	-232,000.00	143.86 1,	,070.49	0.00	233,070.49	100.46%
-6,905,602.19 -8,62	-8,628,575.47 2,633,444.99			5,304,883.68	7,887,308.85	91.41%
	22 52 52 52 52 52 52 52 52 52 52 52 52 5	5,56 5,56			-6,304,88	0.00         52           0.00         54           0.00         47           0.00         47           0.00         47           0.00         0.00           0.00         0.00           0.00         0.00           0.00         0.00           0.00         0.00           0.00         0.00           0.00         0.00           0.00         23           0.00         23           0.00         23           0.00         23           0.00         23           0.00         23           0.00         23           0.00         23           0.00         23           0.00         23           0.00         23           0.00         23

Page 51 of 72

Budget Report					Fo	For Fiscal: 2022 Period Ending: 11/30/2022	'iod Ending: 11/	30/2022
						G	Group Summary	mary
Category		Original Total Budget	Current Total Budget	Period Activity	Fiscal Activity	Encumbrances	Variance Favorable Percent (Unfavorable) Remaining	Percent emaining
Fund: 001 - General Fund Department: 0100 - Administration								
Revenue		00 000 010	00 007 620	90 ON9 301	038 877 71	000	66.427.21	-7.61%
R15 - Taxes - Property		8/2,400.00 1 000 00	5/2,400.00 1 000 00	0.00	7 456 78	0.00	6.456.28	-645.63%
R60 - Miscellaneous Revenue P60 - Internationental Tefe		1,000.00 6.113.336.00	1,000.00 6,113,336.00	524,027.68	5,603,887.66	0.00	-509,448.34	8.33%
R85 - Interest Revenue		1,000.00	1,000.00	0.00	0.00	0.00	-1,000.00	100.00%
	Revenue Surplus (Deficit):	6,987,736.00	6,987,736.00	710,867.96	6,550,171.15	0.00	-437,564.85	6.26%
Expense		699 443 55	687,743,55	-112.283.67	499,563.46	985.88	187,194.21	27.22%
E1D - Personnel Expense E1D - Duilding & Grounds Evo		47.446.24	55,678.89	9,899.01	49,592.88	3,576.25	2,509.76	4.51%
ETU - Bunung & Grounds CAP F20 - Vehicle Expense		4,000.00	4,000.00	0.00	1,107.58	330.00	2,562.42	64.06%
E30 - Supply Expense		9,500.00	9,800.00	37.69	11,422.39	373.77	-1,996.16	-20.37%
E40 - Operations Expense		82,400.00	87,400.00	1,104.80	85,390.59	3,123.38	-1,113.97	-1.27%
E55 - Professional Services		49,690.00	126,690.00	1,827.59	76,338.65	14,375.00	35,976.35	28.40%
E60 • Miscellaneous Expense		13,620.00	26,519.19	2,017.25	18,199.12	0.00	8,320.07	31.37% 0.00%
E68 - Donation Expense		90,000,09	90,000.00 13 500.00	-3,7/1.53	90,000.00 13 500 00	000		0.00%
E80 - Fixed Assets		0.0	1.400.00	0.0	0.00	0.00	1,400.00	100.00%
	Expense Total:	996,099.79	1,102,731.63	-101,168.86	845,114.67	22,764.28	234,852.68	21.30%
	Department: 0100 - Administration Surplus (Deficit):	5,991,636.21	5,885,004.37	812,036.82	5,705,056.48	-22,764.28	-202,712.17	3.44%
Department: 0110 - Information Technology	nology							
Expense		00000	6 000 00		3 960 00		2 040 00	34.00%
E01 - Personnel Expense E20 - Miscellangous Exnense		6,000.00 141.375.00	200.650.00	11,157.13	251,755.21	4,365.78	-55,470.99	-27.65%
F20 - Miscensicous Expense F20 - Fived Assets		0.00	200,000.00	0.00	107,394.86	87,025.61	5,579.53	2.79%
	Expense Total:	147,375.00	406,650.00	11,157.13	363,110.07	91,391.39	-47,851.46	-11.77%
	Department: 0110 - Information Technology Total:	147,375.00	406,650.00	11,157.13	363,110.07	91,391.39	-47,851.46	-11.77%
Department: 0120 - Planning & Development Revenue	opment							
R10 - Tayes - Sales		0.00	64,000.00	9,490.03	105,700.25	0.00	41,700.25	-65.16%
R20 - Ficenses Permits & Fees		00.0	515,150.00	28,145.95	421,270.52	-431.58	-94,311.06	18.31%
R60 - Miscellaneous Revenue		0.00	10,850.00	0.00	3,326.97	0.00	-7,523.03	69.34%
	Revenue Surplus (Deficit):	0.00	590,000.00	37,635.98	530,297.74	-431.58	-60,133.84	10.19%
Expense FAI - Personnel Exnense		0.00	562,924.13	46,164.38	481,786.49	00:0	81,137.64	14.41%
E10 - Building & Grounds Exp		0.00	8,574.00	457.19	6,796.91	131.56	1,645.53	19.19%
E20 - Vehicle Expense		0.00	11,599.57	607.13	11,855.01	-258.89	3.4S	0.03%
							eved	5 57 of 77

Page 52 of 72

Budget Report					Ā	ır Fiscal: 2022 Pe	For Fiscal: 2022 Period Ending: 11/30/2022	30/2022
					1		Variance	
Category		Uriginal Total Budget	Current Total Budget	Period Activity	Fiscal Activity	Encumbrances	Favorable (Unfavorable)	Percent Remaining
E30 - Supply Expense		0.00	4,000.00	35.14	2,414.22	208.77	1,377.01	34.43%
E40 - Operations Expense		0.00	42,300.00	1,616.75	40,093.57	709.76	1,496.67	3.54%
ES5 - Professional Services		0.00	62,700.00	2,719.60	26,102.60	3,332.00	33,265.40	53.05%
E60 - Miscellaneous Expense		0.00	41,025.00	800.00	7,906.74	0.00	33,118.26	80.73%
E80 - Fixed Assets		0.0	12,650.00	1,181.33	11,398.34	0.00	1,251.66	9.89%
E85 - Interest Expense		0.00	300.00	0.00	0.00	0.00	300.00	100.00%
	Expense Total:	0.00	746,072.70	53,581.52	588,353.88	4,123.20	153,595.62	20.59%
Depart	Department: 0120 - Planning & Development Surplus (Deficit):	0.00	-156,072.70	-15,945.54	-58,056.14	-4,554.78	93,461.78	59.88%
Department: 0160 - Engineering								
Expense								
E01 - Personnel Expense		10,600.00	11,135.00	179.36	7,433.62	0.00	3,701.38	33.24%
E10 - Building & Grounds Exp		1,800.00	1,800.00	178.90	1,975.93	0.00	-175.93	-9.77%
E20 • Vehicle Expense		19,860.00	13,189.24	1,281.76	13,541.31	0.00	-352.07	-2.67%
E30 - Supply Expense		5,000.00	6,900.00	116.48	6,868.47	0.00	31.53	0.46%
E60 - Miscellaneous Expense		10,650.00	5,650.00	0.00	1,160.27	0.00	4,489.73	79.46%
E80 - Fixed Assets		0.00	12,960.00	1,611.72	13,678.60	0.00	-718.60	-5.54%
E85 - Interest Expense		0.00	300.00	0.00	0.00	0.00	300.00	100.00%
	Expense Total:	47,910.00	51,934.24	3,368.22	44,658.20	0.00	7,276.04	14.01%
	Department: 0160 - Engineering Total:	47,910.00	51,934.24	3,368.22	44,658.20	0.00	7,276.04	14.01%
Department: 0200 - Animal Control								
Revenue								
R20 - Licenses Permits & Fees		29,500.00	29,500.00	2,270.00	26,390.66	0.00	-3,109.34	10.54%
R40 - Fines & Forfeitures		6,000.00	6,000.00	2,018.78	8,038.78	0.00	2,038.78	-33.98%
R62 - Intergovernmental Tsfrs		593,834.00	593,834.00	49,486.00	544,346.00	0.00	-49,488.00	8.33%
	Revenue Surplus (Deficit):	629,334.00	629,334.00	53,774.78	578,775.44	0.00	-50,558.56	8.03%
Expense								
E01 - Personnel Expense		635,847.78	637,347.78	55,200.21	463,895.23	0.00	173,452.55	27.21%
E10 - Building & Grounds Exp		64,696.00	65,176.00	3,743.67	40,347.72	1,364.82	23,463.46	36.00%
E20 - Vehicle Expense		14,405.90	14,576.93	520.28	10,389.55	9.88	4,177.50	28.66%
E30 - Supply Expense		21,950.00	20,900.00	689.88	14,440.34	2,263.32	4,196.34	20.08%
E40 - Operations Expense		15,945.00	15,945.00	431.55	1,477.63	0.00	14,467.37	90.73%
ES5 - Professional Services		35,000.00	35,000.00	2,016.71	27,668.98	3,025.40	4,305.62	12.30%
E60 - Miscellaneous Expense		4,000.00	13,650.00	20.00	13,590.80	0.00	59.20	0.43%
E72 - Bond Expense		0.00	4,800.00	641.98	5,105.19	0.00	-305.19	-6.36%
E80 - Fixed Assets		0.00	54,500.00	535.61	54,586.41	60,000.00	-60,086.41	-110.25%
E85 - Interest Expense	****	0.00	500.00	61.10	519.46	0.00	-19.46	-3.89%
	Expense Total:	791,844.68	862,395.71	63,860.99	632,021.31	66,663.42	163,710.98	18.98%
	Department: 0200 - Animal Control Surplus (Deficit):	-162,510.68	-233,061.71	-10,086.21	-53,245.87	-66,663.42	113,152.42	48.55%

# For Fiscal: 2022 Period Ending: 11/30/2022

12/8/2022 9:35:32 AM

Page 53 of 72

Original Total Budget         Current Total Budget         Period Activity         Fiscal From Period Activity         Fourmbrances Activity         Unifactorable Frammeres         Fundmontances           Total Budget         Total Budget         Activity         Fnumbrances         Unifactorable Frammeres         Fundmontale Frammeres           532.900.00         532.900.00         39,194.99         440,822.42         0.00         -9.2017.58         7           733.600.00         166,000.00         7,533.69         49,100.07         0.00         -1,419.99           733.600.00         166,000.00         7,533.69         49,100.07         0.00         -1,419.95           733.66.00         23,460.00         753.36         66,713.25         0.00         13,132.57           733.66.00         110,000.00         7,33.40.00         66,713.25         0.00         13,132.57           733.66.00         110,000.00         7,33.40.00         12,202.18         31,125         11,132.57           733.66.00         5,000.00         0.00         1,312.60         111,344.00         1,224,744.00         0.00         1,9447.75           733.66.00         1,336,126.00         111,344.00         1,224,744.00         0.00         1,344.05         1,444.75         2,333.67 <t< th=""><th>es evenue evenue ds Exp dds Exp nse vices ppense evenue tal Tsfrs nt evenue Su Revenue Su rise tal Tsfrs nt rise tal Tsfrs tal Tsfrs tal</th><th></th><th></th><th></th><th>¥</th><th>Dr Hiscal: 2022 PE</th><th>For Fiscal: 2022 Period Ending: 11/30/2022</th><th>/3U/2U2</th></t<>	es evenue evenue ds Exp dds Exp nse vices ppense evenue tal Tsfrs nt evenue Su Revenue Su rise tal Tsfrs nt rise tal Tsfrs tal				¥	Dr Hiscal: 2022 PE	For Fiscal: 2022 Period Ending: 11/30/2022	/3U/2U2
er         32,900.00         39,9449         40,822.42         0.00         92,01358           evonue         50,000.00         50,000.00         50,000.00         75,050.00         74,310.07         0.00         94,0157           tist         50,000.00         50,000.00         50,000.00         50,000.00         60,013.07         50,000         60,013.07         50,000         60,013.07         50,000         60,013.07         50,000         60,013.07         60,013.07         50,000         50,000         75,013.00         75,010.00         74,010.07         0.00         64,010.07         50,000         64,010.07         70,010         64,010.07         60,010         64,010.07         50,000         50,000         50,000         50,000         50,000         75,010         74,010.07         10,00         75,010         74,010.07         75,013         74,010.07         75,013         74,010.07         75,013         74,010.07         75,013         74,010.07         75,013 </th <th>es evenue venue ds Exp ds Exp ds Exp free vices opense da Tsifrs nt Revenue Su Revenue Su rices ds Exp ds Exp ds Exp ds Exp ds Exp ds Exp ds Exp ds Exp</th> <th>Original Total Budget</th> <th>Current Total Budget</th> <th>Period Activity</th> <th>Fiscal Activity</th> <th>Encumbrances</th> <th>Variance Favorable (Unfavorable)</th> <th>Percent Remaining</th>	es evenue venue ds Exp ds Exp ds Exp free vices opense da Tsifrs nt Revenue Su Revenue Su rices ds Exp ds Exp ds Exp ds Exp ds Exp ds Exp ds Exp ds Exp	Original Total Budget	Current Total Budget	Period Activity	Fiscal Activity	Encumbrances	Variance Favorable (Unfavorable)	Percent Remaining
6:       32,900.00       50,200.00       50,200.00       50,200.70       50,200.70       50,200.70       50,200.70       50,200.70       50,200.70       50,200.70       50,200.70       50,200.70       50,200.70       50,200.70       50,200.70       50,200.70       50,200.70       50,200.70       50,000       14,477.75       7         0:       1:       7: <td>es evenue se ids Exp nse vices pense pense tal Tsfrs m evenue tal Tsfrs m Revenue Su Revenue Su Revenue Su Revenue Su Revenue Su</td> <td></td> <td></td> <td></td> <td></td> <td></td> <td></td> <td></td>	es evenue se ids Exp nse vices pense pense tal Tsfrs m evenue tal Tsfrs m Revenue Su Revenue Su Revenue Su Revenue Su Revenue Su							
enerole         53,2,0000         52,2,0000         52,3,000         52,3,000         73,3,13,0,5         0.00         -1,415,95           enerole         55,0,000         52,0,000         52,3,000         52,3,000         51,3,13,0,5         0.00         -1,415,95           enerole         160,0000         160,0000         160,0000         78,3,48,66         663,113,35         0.00         -1,415,95           enerole         160,0000         160,0000         78,3,48,66         663,113,35         0.00         14,33,05           enerol         1,0,0000         1,0,0000         1,0,0000         78,3,48,66         663,113,35         0.00         14,33,05           enerol         5,0000         5,0000         78,2,4013         38,186,16         0.00         1,413,29         14,413,29           enerol         5,0000         5,0000         0.00         1,0,003         1,133,27         18,146,14         7,113,93         14,133,27           enerole         1,141,14         1,141,14         1,141,14,14         1,113,27         14,133,27         14,133,27         14,133,27         14,133,27         14,133,27         14,133,27         14,133,27         14,133,27         14,133,27         14,133,23         14,133,23         14,133,27         <	es Evenue dis Exp nse nse nse nse pense pense tal Tsfrs nt Revenue Su Revenue Su dis Exp nse nse dis Exp dis Exp pense							
menue         50,5000         50,5000         7,5356         6,10,07         0.00         1,4139           terenue surpus (perfeit)         743,420,00         46,748,46         663,113,35         0.00         14,417,55           td Ebp         10,0000         73,546,00         75,346,60         75,346,50         47,792,40         0.00         14,417,55           td Ebp         10,0000         73,400,00         73,446,60         73,446,60         73,434,66         63,113,25         0.00         44,07,75           td Ebp         10,000         73,400,00         73,400,00         73,446,51         71,114,80         243,133,55         11,13,257         11,13,257         11,13,257         11,31,075           teres         5,000,00         7,340,100         7,34,100         7,344,51         73,453,11         73,453,11         73,453,12         73,453,12         73,453,12         73,453,12         73,453,12         74,453,11         746,54,12         74,453,12         746,54,12         74,453,12         746,54,12         74,453,12         746,54,12         74,455,12         746,54,12         74,455,12         746,54,12         74,455,12         746,54,12         74,455,12         746,54,12         74,455,12         746,54,12         74,455,12         746,54,12 <td< td=""><td>evenue de Exp nse rices pense pense pense tal Tsfrs nt Revenue Su Revenue Su rices nse de Exp</td><td>532,900.00</td><td>532,900.00</td><td>39,194.99</td><td>440,882.42</td><td>0.00</td><td>85'/IN'76-</td><td>11.2/%</td></td<>	evenue de Exp nse rices pense pense pense tal Tsfrs nt Revenue Su Revenue Su rices nse de Exp	532,900.00	532,900.00	39,194.99	440,882.42	0.00	85'/IN'76-	11.2/%
Biologo         160,0000         160,0000         150,0000         171,130,75         0.000         11,132,57           dis Enersise         32,240,13         32,420,100         44,742,000         47,742,68         665,113,25         0.000         14,132,57           dis Enersise         32,240,13         32,440,000         72,374         7,217,190         20677         36,133,55           dise for         11,000,000         732,74         7,217,190         20677         36,133,55           pensise         5,000,00         5,000,00         5,000,00         6,000         11,332,57           pensise         5,000,00         5,000,00         0,000         11,332,57         36,133,53         35,11,35         2,000         11,332,57           pensise         Expense Trueit         300,000         0,000         3,533,47         35,13,50         1,333,57         35,13,50         1,334,51         36,13,50         35,13	se ids Exp nse rices pense pense til Tsfrs nt se di Exp nse di Exp nse di Exp pense se di Exp pense se di Exp pense se di Exp pense se di Exp pense se di Exp pense pense se di Exp pense se di Exp pense di Exp di Exp	50,520.00	50,520.00	7,553.69	49,100.07	0.00	-1,419.93	2.81%
Revenue Surplus (Deficit):         743,420.00         45,456.00         65,113.25         0.00         90,306.75         33,80.50         47,732.40         0.00         90,306.75         31,313.25         0.00         90,306.75         31,313.25         0.00         90,306.75         31,313.25         0.00         90,306.75         31,313.25         0.00         90,306.75         31,313.25         0.00         90,306.75         31,313.25         0.00         90,306.75         31,313.25         0.00         90,306.75         31,313.25         0.00         90,306.75         31,313.25         0.00         90,306.75         31,313.25         0.00         90,306.75         31,313.25         0.00         90,306.75         31,313.25         0.00         90,317         31,313.25         0.00         90,317         31,313.25         0.00         90,316.75         31,313.25         0.00         90,317         31,313.25         0.00         90,316.75         31,313.25         0.00         13,313.25         0.00         13,313.25         0.00         13,313.25         0.00         13,313.25         0.00         13,313.25         0.00         13,313.25         0.00         13,313.25         0.00         13,313.25         0.00         13,313.25         0.00         13,313.65         0.00	se ids Exp nse rices pense pense evenue al Tsfrs nt Revenue Su Revenue Su se ds Exp nse ds Exp	160,000.00	160,000.00	0.00	173,130.76	0.00	13,130.76	-8.21%
Ref         462,24015         462,24015         38,180.50         477,752.40         0.00         14/47.75           rd5 Ep         11,00000         10,0000         720,34         12,202.18         311.25         11,132.57           rd5 Ep         5,00000         3,000.00         720,44         12,022.18         311.25         11,132.57           res         5,00000         3,000.00         3,651.16         3,651.16         3,651.16         3,613.12           res         5,00000         5,0000         5,0000         5,000         5,600         1,843.23           res         5,0000         5,0000         5,000         5,673.36         1,843.20         1,132.57           res         5,0000         5,0000         5,000         5,733.46         0,00         1,343.00           res         5,0000         5,000         5,733.45         111,344.00         1,247.48.1         785.02         4,032.21           res         11174.10         1,356.156.00         111,344.00         1,224.738.67         0,00         1,1342.05           res         11174.167         1,336.156.00         111,344.00         1,224.738.67         0,00         1,1342.02           res         11174.167         1,336.	se ids Exp nse ices pense pense evenue at Tsfrs nt Revenue Su nse nse nse pense	743,420.00	743,420.00	46,748.68	663,113.25	0.00	-80,306.75	10.80%
circ         42,24015         42,24015         31,8050         0,477/24,40         0,000         14,477/24           circ         11,00000         11,00000         732,46         12,0218         31,125         11,132,77         36,933         33,356         000         1,343,12         76,933         36,933         33,356         000         1,343,12         76,933         33,356         11,134,00         1,113,347         000         1,113,347         11,134,00         1,111,32,70         11,134,00         1,111,342,00         11,113,470         11,113,470         11,113,470         11,113,470         1,111,342,00         11,113,470         11,113,470         11,113,470         11,113,470         11,113,470         11,113,470         11,113,470         11,113,470         11,113,470         11,113,470         11,113,470         11,113,470         11,113,470         11,113,470         11,113,470         11,1113,470         11,1113,	se ids Exp nse rices pense pense al Tsfrs at Revenue Su Revenue Su nse nse pense				:	1		
d6 Eq         7366.00         733.46.00         733.46.00         733.47         711.202.18         311.25         711.257         7           me         5,0000         5,0000         5,0000         5,0000         5,0000         1,943.20         1,933.25         7         3,933.25           me         5,0000         5,0000         5,0000         5,0000         5,0000         1,943.20         1,111.11.87         1,111.11.87         1,111.41.87         1,111.41.87         1,111.41.87         1,111.41.87         1,111.41.87         1,111.41.87         1,111.41.87         1,111.41.87         1,111.41.87         1,111.41.87         1,111.111.87         1,111.111.87         1,111.111.87 <td>Ids Exp nse pense pense evenue al Tsfrs at t Revenue Su Revenue Su ds Exp nse nse pense pense</td> <td>462,240.15</td> <td>462,240.15</td> <td>38,180.50</td> <td>447,792.40</td> <td>0.00</td> <td>14,447.75</td> <td>3.13%</td>	Ids Exp nse pense pense evenue al Tsfrs at t Revenue Su Revenue Su ds Exp nse nse pense pense	462,240.15	462,240.15	38,180.50	447,792.40	0.00	14,447.75	3.13%
11,000.00         1,11,00         0,11,110         0,00         1,000.00         0,000         0,000         1,000.00         0,000         1,000.00         0,000         1,000.00         0,000         1,000.00         0,000         1,000.00         0,000         1,000.00         0,000         1,000.00         1,000.00         0,000         1,000.00         1,000.00         0,000         1,000.00         1,111,14.00         1,111,1	nse rices pense evenue al Tsfrs at tit Revenue Su Revenue Su ds Exp nse nse pense	23,646.00	23,646.00	788.94	12,202.18	311.25	11,132.57	47.08%
Refer         300.00         300.00         0.00         166.86         0.00         1,332.9           Refers         5,5000         5,0000         0.000         365.15         0.00         1,883.6           Refers         Experse Total         5,5000         5,3000         0.00         1,883.6         340.65         349.65.4         2,139.9         25.00         1,883.6           Perferent:         500.00         5,000         39.65.15         39.965.42         2,149.65.11         750.02         34065.9         340.05         343.65.0         1,333.67         46.210.83         343.65.0         1,334.00         1,334.00         1,334.00         1,334.00         2,130.00         0.00         1,334.00         2,130.00         0.00         1,314.20         46.210.83         46.260.85         213.620         213.620         213.620         213.620         2	rices fices pense evenue al Tsfrs at tit Revenue Su Revenue Su fices pense	11,000.00	11,000.00	732.74	7,171.90	208.77	3,619.33	32.90%
Reture         5,500.00         5,500.00         5,500.00         5,500.00         5,500.00         5,500.00         5,500.00         1,204.44         1,204.44         1,204.44         1,204.44         1,204.44         1,204.44         1,204.74         2,500.00         2,510.46         2,500.00         1,204.44         1,204.74         2,500.00         2,510.46         2,500.00         2,510.46         2,500.00         1,204.74         2,500.00         2,510.46         2,500.00         2,510.60         1,336,512.60         1,336,512.60         1,336,512.60         1,11,342.00	ices pense evenue al Tsfrs at Revenue Su Revenue Su nse nse pense	3,000.00	3,000.00	00.0	1,608.08	0.00	1,391.92	46.40%
pence         4,40,00         53,24         2,519,49         265,00         1,655,12           Pepartment: 0300 - Cunt Surplus (Deficit):         590,876,15         39,665,42         71,945,12         785,00         166,510         34,005,52           Venue         Expense Total:         509,876,15         39,665,42         71,945,12         785,00         133,57           Venue         Listific         1,336,156,00         1,335,156,00         1,134,100         2,1342,00         2,1132,00           Venue         Listific         1,336,156,00         1,336,126,00         1,336,126,00         1,11,342,00         2,1132,00           Venue         Revenue Surplus (Deficit):         1,336,126,00         1,134,00         1,224,784,00         0.00         1,11,342,00           Venue         Revenue Surplus (Deficit):         1,336,126,00         1,134,00         1,124,784,00         0.00         1,11,342,00           Venue         Revenue Surplus (Deficit):         3,356,00         3,356,00         3,356,00         1,356,00         1,129,237,20         0.00         1,11342,00           Venue         Revenue Surplus (Deficit):         3,356,00         3,358,10         1,385,21         7,20,669,51         1,60,00         1,667,40         0.00         1,667,40         0.00	spense pense Department: 0300 - Court Su evenue al Tsfrs at Revenue Su Revenue Su ds Exp ase at se at	5,500.00	5,500.00	00.0	3,651.16	0.00	1,848.84	33.62%
Expense Total         Stop 32.6.15         59.965.42         713,405.22         34,065.22         34,065.22         34,065.22         34,065.22         34,065.22         34,065.22         34,065.22         34,065.22         34,065.22         34,065.22         34,065.22         34,055.22         34,055.22         34,055.22         34,055.22         34,055.22         34,055.22         34,055.22         34,055.22         34,05.22         46,210.83         34,020         111,341.00         111,341.00         111,342.00         111,342.00         111,342.00         111,341.00         111,341.00         111,341.00         111,342.00         111,342.00         111,342.00         111,342.00         111,341.00         111,342.00         1	Pepartment: 0300 - Court Su evenue tal Tsfrs at Revenue Su Revenue Su nse nse pense	4,440.00	4,440.00	263.24	2,519.49	265.00	1,655.51	37.29%
Department: 0300 - Court Surplus (Deficit);         233,593.85         6,783.36         188,168.04         -785.02         -46,210.83           service         1,336,126.00         1,336,126.00         1,11,344.00         2,333.67         0.00         2,130.02           all Tafris         1,336,126.00         1,336,126.00         1,11,344.00         1,224,784.00         0.00         1,11,342.00           and         Revenue Surplus (Deficit);         1,336,126.00         1,11,344.00         1,224,784.00         0.00         1,11,342.00           and         Revenue Surplus (Deficit);         1,336,126.00         1,11,344.00         1,229,237.69         0.00         1,11,342.00           and         Revenue Surplus (Deficit);         1,336,126.00         1,11,344.00         1,229,237.69         0.00         1,11,342.00           and         Revenue Surplus (Deficit);         3,526.00         3,168.59         5,223.40         0.00         1,067.00         1,067.00         0.06           and         Revenue Surplus (Deficit);         3,526.00         3,168.59         5,223.40         0.00         1,097.20         0.06           and         Revenue Surplus (Deficit);         3,0000.00         2,000.00         1,027.07         2,026.30         2,020.00         1,027.70	Department: 030 evenue tal Tsfrs at se ods Exp nse nse nse pense	509,826.15	509,826.15	39,965.42	474,945.21	785.02	34,095.92	6.69%
Perene Tal Taris Tari	evenue tal Tsfrs at se nds Exp nse nse pense	233,593.85	233,593.85	6,783.26	188,168.04	-785.02	-46,210.83	19.78%
0.00         0.00         0.00         0.00         0.333.67         0.00         0.333.67           Revenue Surplus (Deficit):         1,336,126.00         1,13,44.00         1,244,784.00         0.00         2,113,020           Revenue Surplus (Deficit):         1,336,126.00         1,336,126.00         1,11,344.00         1,229,237.69         0.00         2,113,022           Revenue Surplus (Deficit):         1,336,126.00         1,11,344.00         1,229,237.69         0.00         2,100.02           3,576.00         3,575.00         3,555.00         3,555.00         3,185.59         5,233.40         0.166,74         0.46           1,000.00         2,000.00         0,00         0,00         1,134.67         0.203.20.22         0.46         0	Aliscellaneous Revenue ttergovernmental Tsfrs ale of Equipment ersonnel Expense ulding & Grounds Exp 'ehicle Expense upply Expense perations Expense Aliscellaneous Expense							
0.00         0.00         0.00         2.33.67         0.00         2.33.67           1,336,126.00         1,336,126.00         1,336,126.00         1,13,44.00         1,24,784.00         0.00         -111,342.00           Revenue Surplus (Deficit)         1,336,126.00         1,336,126.00         111,344.00         1,229,237.69         0.00         -111,342.00           Revenue Surplus (Deficit)         1,336,126.00         111,344.00         1,229,237.69         0.00         -106,888.31           3,556.00         3,556.00         3,168.59         5,223.40         0.00         -1163740         -165740           1,000.00         2,000.00         2,653.39         1,835.21         2,7038.81         -102.70         -1,59740         -1,59740           1,000.00         2,000.00         2,653.39         1,835.21         2,7038.81         -102.70         -2,302.72           1,000.00         2,000.00         3,556.00         3,020.00         1,1377.88         -0.00         -1,597.40         -1,597.40           1,000.00         1,000.00         1,000.00         1,033.27         2,923.70         -0.265.90         2,020.00         2,1357.00         2,1057.00         2,1057.00         2,1057.00         2,1057.00         2,103.70         2,157.00	Aiscellaneous Revenue ntergovernmental Tsfrs ale of Equipment ersonnel Expense vuilding & Grounds Exp ehicle Expense upply Expense perations Expense rofessional Services							
1,336,126,00         1,336,126,00         1,1,344,00         1,224,784,00         0.00         -11,1,342,00           Revenue Surplus (Deficit):         1,336,126,00         1,336,126,00         1,1,344,00         1,229,237,69         0.00         -106,888.31           Revenue Surplus (Deficit):         1,336,126,00         1,336,126,00         1,1,344,00         1,229,237,69         0.00         -11,312,02           Revenue Surplus (Deficit):         1,336,126,00         3,36,128,00         3,16,835         7,30,669,51         1,500,00         1,131,87           843,301.38         843,301.38         843,301.38         843,301.38         343,301.38         343,701         2,120,02         0.00         -11637,02           843,301.38         843,301.38         843,301.38         343,301.38         343,501.31         2,130,669.51         1,500.00         1,131,87           3,256,00         3,168,35         1,335,51         270,388.81         -102,70         2,302,72         0.466,51           1,000,00         18,105,00         18,105,00         18,105,00         13,3377         0.246,51         0.200           2,001         0,020         0,020         0,020         0,020         0,020         0,020         2,202,32           2,040         1,0353,27 </td <td>ntergovernmental Tsfrs ale of Equipment ersonnel Expense vulding &amp; Grounds Exp ehicle Expense upply Expense perations Expense rofessional Services Aiscellaneous Expense</td> <td>0.00</td> <td>00.0</td> <td>0.00</td> <td>2,333.67</td> <td>0.00</td> <td>2,333.67</td> <td>0.00%</td>	ntergovernmental Tsfrs ale of Equipment ersonnel Expense vulding & Grounds Exp ehicle Expense upply Expense perations Expense rofessional Services Aiscellaneous Expense	0.00	00.0	0.00	2,333.67	0.00	2,333.67	0.00%
0.00         0.00         0.00         0.120.02         0.00         2.120.02           Revenue Surplus (Deficit):         1,335,126.00         1,335,126.00         1,335,126.00         1,335,126.00         1,131,81         7           Revenue Surplus (Deficit):         1,335,126.00         1,335,126.00         1,335,126.00         1,335,129         0.00         -100,700         2,120,02           Revenue Surplus (Deficit):         1,335,126.00         3,526.00         3,526.00         3,533,57         730,669.51         1,500.00         111,31.87           Revenue Surplus (Deficit):         1,000.00         2,576.00         3,533,57         730,669.51         1,500.00         1,1637.69         2,302.72           Revenue Surplus (Deficit):         1,000.00         2,756.00         3,168.59         3,203.00         3,253.00         3,61.66         2,302.32         1,037.72         2,302.7	ale of Equipment ersonnel Expense vulding & Grounds Exp cehicle Expense upply Expense perations Expense rofessional Services Aiscellaneous Expense	1,336,126.00	1,336,126.00	111,344.00	1,224,784.00	0.00	-111,342.00	8.33%
Revenue Surplus (Deficit):         1,336,126.00         1,336,126.00         1,344.00         1,229,237.69         0.00         -106,888.31           843,301.38         843,301.38         93,533.57         730,669.51         1,500.00         11,131.87	ersonnel Expense iuliding & Grounds Exp ehicle Expense upply Expense perations Expense rofessional Services Aiscellaneous Expense	0.00	0.00	0.00	2,120.02	00.0	2,120.02	0.00%
843,301.38       843,301.38       93,533.57       730,669.51       1,500.00       11,131.87         3,526.00       3,526.00       3,168.59       5,223.40       0.00       -1,697.40       -         3,526.00       3,526.00       3,168.59       5,223.40       0.00       -       -,697.40       -         3,526.00       2,163.39       1,835.21       27,038.81       -102.70       -2,302.72         1,000.00       2,600.00       0,00       1,737.68       0.00       265.32         3,000.00       3,555.00       3,020.00       3,020.00       265.32         3,000.00       3,555.00       3,020.00       2,103.53       26,232         3,000.00       3,555.00       3,020.00       2,193.58       0.00       -1,935.83         5,593.08       4,538.88       4,538.87       4,985.57       0.00       -1,935.71       -         0,000       23,000.00       1,0353.27       104,198.79       0.00       -1,935.83       -	Expense E01 - Personnel Expense E10 - Building & Grounds Exp E20 - Vehicle Expense E30 - Supply Expense E40 - Operations Expense E60 - Miscellaneous Expense	1,336,126.00	1,336,126.00	111,344.00	1,229,237.69	0.00	-106,888.31	8.00%
843,301.38       843,301.38       843,301.38       93,533.57       730,669.51       1,500.00       111,131.87         3,526.00       3,168.59       5,223.40       0.00       -1,697.40       -         30,000.00       24,633.39       1,835.21       27,038.81       -102.70       -2,302.72         100.00       2,600.00       2,600.00       0.00       1,737.68       0.00       -1,697.40         100.00       2,500.00       2,000.00       2,000.00       2,000.00       2,65.93       3,32.70       -0,46         10,000.00       25,500.00       3,020.00       1,1737.68       0.00       -1,933.83         18,105.00       18,105.00       909.47       16,169.17       0.00       -1,933.83         0.00       2,030.00       1,035.32       10,4198.79       0.00       -1,933.78         0.00       2,036.30       10,353.27       10,4198.79       0.00       -1,933.78         0.00       20,366.434       1,049,247.73       114,400.95       94,831.50       -1,935.37         0.000       103.88       4,588.87       -3,056.95       279,406.19       -1,92.057       -1,92.057         0.000       10,388.88       4,982.47       10,4490.95       94,838.67 <t< td=""><td>E01 - Personnel Expense E10 - Building &amp; Grounds Exp E20 - Vehicle Expense E30 - Supply Expense E40 - Operations Expense E55 - Professional Services E60 - Miscellaneous Expense</td><td></td><td></td><td></td><td></td><td></td><td></td><td></td></t<>	E01 - Personnel Expense E10 - Building & Grounds Exp E20 - Vehicle Expense E30 - Supply Expense E40 - Operations Expense E55 - Professional Services E60 - Miscellaneous Expense							
3,526,00       3,168,59       5,223,40       0.00       -1,697,40       -         30,000,00       24,633,39       1,835,21       27,038,81       -102,70       -2,302,72         100,00       600,00       0,00       266,69       333,77       -0.46         1,000,00       3,550,00       3,020,00       3,655,00       3,020,00       262,32         35,50,00       35,550,00       3,020,00       3,655,00       3,020,00       2,1737,68       0,00       2,5232         18,105,00       18,105,00       18,105,00       3,020,00       3,655,00       3,020,00       2,5232       -0.46         18,105,00       18,105,00       3,020,00       3,655,00       3,020,00       -2,105,00       2,65333         18,105,00       18,105,00       90,47       16,169,17       0,00       -1,935,78         0,00       23,000,00       23,000,00       1,082,30       24,993,78       0,00       -1,993,78         19,104,108,79       0,000       1,082,30       24,993,78       0,000       -1,993,78       -1,993,78         10,102,11       998,64,34       1,04,233,27       104,198,79       0,00       0,00       -1,993,78         Department: 0400 - Parks Surplus (Deficit)       338,0	E10 - Building & Grounds Exp E20 - Vehicle Expense E30 - Supply Expense E40 - Operations Expense E55 - Professional Services E60 - Miscellaneous Expense	843,301.38	843,301.38	93,533.57	730,669.51	1,500.00	111,131.87	13.18%
30,000:00     24,633.39     1,835.21     27,038.81     -102.70     -2,302.72       100:00     600:00     0.00     266.69     333.77     -0.46       35,50:00     35,50:00     3,020:00     2,105.00     2,105.00     2,105.00       18,105:00     18,105:00     3,020:00     3,020:00     -2,105.00       18,105:00     18,105:00     3,020:00     3,020:00     -1,935.83       18,105:00     18,105:00     10,333.27     104,198.79     0.00     -1,935.83       55,993:08     10,333.27     104,198.79     0.00     -1,935.83       65,993:08     4,538.88     4,85.4     4,898.57     0.00     -1,933.78       90:00     23,000:00     1,0353.327     104,198.79     0.00     -1,933.78       91:03.88     4,538.88     4,85.4     4,898.57     0.00     -1,933.78       92:064.34     1,038.88     4,98.54     4,898.57     0.00     -1,933.78       92:041.1     336,061.66     286,878.27     -3,056.95     279,406.19     -1,02.07       92:041.1     338,061.66     286,878.27     -3,056.95     279,406.19     -4,751.07     94,665.16       92:041.1     338,061.66     21,000.00     11,000.00     110,00     73,001.9     -1,223.15 <td>E20 - Vehicle Expense E30 - Supply Expense E40 - Operations Expense E55 - Professional Services E60 - Miscellaneous Expense</td> <td>3,526.00</td> <td>3,526.00</td> <td>3,168.59</td> <td>5,223.40</td> <td>00.0</td> <td>-1,697.40</td> <td>-48.14%</td>	E20 - Vehicle Expense E30 - Supply Expense E40 - Operations Expense E55 - Professional Services E60 - Miscellaneous Expense	3,526.00	3,526.00	3,168.59	5,223.40	00.0	-1,697.40	-48.14%
100.00       600.00       0.00       266.69       333.77       -0.46         1,000.00       2,000.00       3,550.00       0.00       1,737.68       0.00       2,62.32         35,000.00       3,550.00       3,020.00       3,020.00       2,105.00       2,105.00         18,105.00       18,105.00       18,105.00       3,020.00       3,020.00       2,105.00       2,105.00         18,105.00       18,105.00       3,020.00       10,353.27       104,198.79       0.00       1,935.83         0.00       23,000.00       1,035.327       104,198.79       0.00       1,032.50       3,020.00       -1,033.78         0.00       23,000.00       1,035.327       104,198.79       0.00       -10,205.71       -         0.00       23,000.00       1,035.327       104,198.79       0.00       -10,205.71       -         0.00       238,061.66       286,378.27       114,400.95       949,831.50       -1,993.78       -1,993.78         Department: 0400 - Parks Surplus (Deficit):       338,061.66       286,378.27       -3,056.95       279,406.19       -4,751.07       94,665.16         Department: 0400 - Parks Surplus (Deficit):       338,061.66       286,378.27       -3,056.95       279,406.19       <	E30 - Supply Expense E40 - Operations Expense E55 - Professional Services E60 - Miscellaneous Expense	30,000.00	24,633.39	1,835.21	27,038.81	-102.70	-2,302.72	-9.35%
1,000.00       2,000.00       35,550.00       3,020.00       3,020.00       2,105.00       2,050.00       2,000.00       1,035.32.7       10,4,198.79       0.00       1,035.83       3,050.51       1,025.71       -       3,937.8       1,025.71       -       3,937.8       1,025.71       -       3,937.8       1,025.71       2,933.78       1,0205.71       -       3,937.8       1,025.56       1,025.71       -       3,937.8       1,0205.71       -       3,937.8       1,0205.71       -       3,937.8       1,025.56       1,026.71       -       3,937.8       1,0205.71       -       3,937.8       1,04,138.79       0,00       -       1,937.8       1,04,138.79       1,0205.71       -       3,946.516       1,0205.71       -       1,0205.71       -       1,0205.71       -       1,0223.15       <	E40 - Operations Expense E55 - Professional Services E60 - Miscellaneous Expense	100.00	600.00	0.00	266.69	333.77	-0.46	-0.08%
35,000.00       35,550.00       3,020.00       3,020.00       -2,105.00       -1,935.83       -1,935.83       -1,935.83       -1,935.83       -1,935.78       -1,933.78       -1,935.70       1,94665.16       -1,936.79	E55 - Professional Services E60 - Miscellaneous Expense	1,000.00	2,000.00	0.00	1,737.68	00.0	262.32	13.12%
18,105.00       18,105.00       18,105.00       18,105.00       19,135.32       16,169.17       0.00       1,935.83         65,993.08       93,993.08       10,353.27       104,198.79       0.00       -10,205.71       -         0.00       23,000.00       1,082.30       24,993.78       0.00       -1,993.78         1,038.88       4,538.88       4,98.54       4,898.67       0.00       -1,993.78         Expense Total:       998,064.34       1,049,247.73       114,400.95       949,831.50       4,751.07       94,665.16         Department: 0400 - Parks Surplus (Deficit):       338,061.66       286,878.27       -3,056.95       279,406.19       -4,751.07       -12,223.15         Department: 0400 - Parks Surplus (Deficit):       338,061.66       286,878.27       -3,056.95       279,406.19       -4,751.07       -12,223.15	E60 - Miscellaneous Expense	35,000.00	35,550.00	3,020.00	34,635.00	3,020.00	-2,105.00	-5.92%
65,993.08       93,993.08       10,353.27       104,198.79       0.00       -10,205.71       -         0.00       23,000.00       1,082.30       24,993.78       0.00       -1,993.78         Expense Total:       998,064.34       1,049,247.73       114,400.95       949,831.50       4,751.07       94,665.16         Department: 0400 - Parks Surplus (Deficit):       338,061.66       286,878.27       -3,056.95       279,406.19       4,751.07       94,665.16         71,000.00       71,000.00       110.00       79,812.50       -4,751.07       -12,223.15		18,105.00	18,105.00	909.47	16,169.17	00.0	1,935.83	10.69%
0.00       23,000.00       1,082.30       24,993.78       0.00       -1,993.78         1,038.88       4,538.88       498.54       4,898.67       0.00       -359.79         Expense Total:       998,064.34       1,049,247.73       114,400.95       949,831.50       4,751.07       94,665.16         Department: 0400 - Parks Surplus (Deficit):       338,061.66       286,878.27       -3,056.95       279,406.19       -4,751.07       -12,223.15         71,000.00       71,000.00       110.00       79,812.50       0.00       8,812.50       -	E72 - Bond Expense	65,993.08	93,993.08	10,353.27	104,198.79	00:0	-10,205.71	-10.86%
1,038.88     4,538.88     498.54     4,898.67     0.00     -359.79       Expense Total:     998,064.34     1,049,247.73     114,400.95     949,831.50     4,751.07     94,665.16       Department: 0400 - Parks Surplus (Deficit):     338,061.66     286,878.27     -3,056.95     279,406.19     4,751.07     -12,223.15       Department: 0400 - Parks Surplus (Deficit):     338,061.66     286,878.27     -3,056.95     279,406.19     -4,751.07     -12,223.15       Department: 0400 - Parks Surplus (Deficit):     338,061.66     286,878.27     -3,056.95     279,406.19     -4,751.07     -12,223.15	E80 - Fixed Assets	0.00	23,000.00	1,082.30	24,993.78	00:0	-1,993.78	-8.67%
Expense Total:     998,064.34     1,049,247.73     114,400.95     949,831.50     4,751.07     94,665.16       Department: 0400 - Parks Surplus (Deficit):     338,061.66     286,878.27     -3,056.95     279,406.19     -4,751.07     -12,223.15       71,000.00     71,000.00     71,000.00     110.00     79,812.50     0.00     8,812.50     -1	E85 - Interest Expense	1,038.88	4,538.88	498.54	4,898.67	0:00	-359.79	-7.93%
Department: 0400 - Parks Surplus (Deficit):     338,061.66     286,878.27     -3,056.95     279,406.19     -4,751.07     -12,223.15       71,000.00     71,000.00     71,000.00     71,000.00     8,812.50     0.00     8,812.50		998,064.34	1,049,247.73	114,400.95	949,831.50	4,751.07	94,665.16	9.02%
71,000.00 71,000.00 110.00 79,812.50 0.00 8,812.50 2010010 110.00 79,812.50 0.00 8,812.50	Department: 0400 - Parks Surplus (Deficit):	338,061.66	286,878.27	-3,056.95	279,406.19	-4,751.07	-12,223.15	4.26%
ale of Services 71,000.00 71,000.00 110.00 79,812.50 0.00 8,812.50 and 8,812.50 2.00 8,812.50 2.00 8,812.50	Department: 0410 - Parks - Mills Park & Pool							
71,000.00 71,000.00 110.00 79,812.50 0.00 8,812.50 Baurante Knadinet 11 000 00 110.00 72,812.50 0.00 8,812.50	Revenue							
71 000 00 71 000 00 110 00 79 813 50 0 00 8 812 50	R50 - Sale of Services	71,000.00	71,000.00	110.00	79,812.50	0.00	8,812.50	-12.41%
	Revenue Surplus (Deficit):	71,000.00	71,000.00	110.00	79,812.50	0.00	8,812.50	-12.41%

Page 54 of 72

Budget Report					ц	For Fiscal: 2022 Period Ending: 11/30/2022	riod Ending: 11/	30/2022
Category		Original Total Budget	Current Total Budget	Period Activity	Fiscal Activity	Encumbrances	Variance Favorable Percent (Unfavorable) Remaining	Percent temaining
Expense								
E01 - Personnel Expense		24,759.50	33,059.50	65.83	33,123.98	0.00	-64.48	-0.20%
E10 - Building & Grounds Exp		29,150.00	30,770.00	1,730.56	29,528.90	5,251.12	-4,010.02	-13.03%
E30 - Supply Expense		15,500.00	15,500.00	30.75	13,092.24	0.00	2,407.76	15.53%
E80 - Fixed Assets		0.00	375,000.00	0.00	16,178.25	37,699.00	321,122.75	85.63%
	Expense Total:	69,409.50	454,329.50	1,827.14	91,923.37	42,950.12	319,456.01	70.31%
Departi	Department: 0410 - Parks - Mills Park & Pool Surplus (Deficit):	1,590.50	-383,329.50	-1,717.14	-12,110.87	-42,950.12	328,268.51	85.64%
Department: 0420 - Parks - Midland								
Revenue 874 - Snonsorshins		24 000 00	74 000 00	00.0	R1 375 DD	00.0	7 375 00	%Ub b-
		24,000.00	74,000.00	0.00	81,325.00	0.00	7,325.00	%06.6-
Expense								
E10 - Building & Grounds Exp		49,124.00	49,124.00	4,460.06	44,432.31 251 745 25	0.00	4,691.69	9.55%
ESU - Fixed Assets	Evenes Total	40 124 00	344,500.00	0.00 A AGO AG	351,/40.25		-7,245.25	-2.10%
		00'+7'/2+	00.420,050	4,400.00	0C'9/T'0£C	on'n	95.455.2-	%co.u-
	Department: 0420 - Parks - Midland Surplus (Deficit):	-25,124.00	-319,624.00	-4,460.06	-314,853.56	0.00	4,770.44	1.49%
Department: 0430 - Parks - Bishop								
Revenue								
R30 - Membership Fees		370,000.00	370,000.00	16,601.60	199,220.65	0.00	-170,779.35	46.16%
R33 - Rental Fees		186,995.00	150,995.00	13,490.00	129,429.00	0.00	-21,566.00	14.28%
R36 - Park Program Fees		156,000.00	156,000.00	13,564.00	146,961.40	0.00	-9,038.60	5.79%
RS0 - Sale of Services		132,000.00	102,000.00	4,501.00	92,580.25	0.00	-9,419.75	9.24%
R60 - Miscellaneous Revenue		5,000.00	5,000.00	-20.00	7,194.66	0.00	2,194.66	-43.89%
R74 - Sponsorships		98,500.00	98,500.00	17,000.00	64,777.21	0.00	-33,722.79	34.24%
	Revenue Surplus (Deficit):	948,495.00	882,495.00	65,136.60	640,163.17	0.00	-242,331.83	27.46%
Expense								
E01 - Personnel Expense		736,879.08	736,879.08	62,583.76	745,407.57	448.50	-8,976.99	-1.22%
E10 - Building & Grounds Exp		590,158.00	615,158.00	116,063.85	713,243.92	28,412.86	-126,498.78	-20.56%
E20 - Vehicle Expense		35,000.00	20,000.00	3,701.68	16,009.59	1,557.56	2,432.85	12.16%
E30 - Supply Expense		82,500.00	64,500.00	602.48	62,882.08	0.00	1,617.92	2.51%
E40 - Operations Expense		33,523.40	34,523.40	2,533.93	27,068.60	4,018.00	3,436.80	9.95%
E55 - Professional Services		195,720.00	129,720.00	5,580.81	112,132.47	17,451.69	135.84	0.10%
E80 - Fixed Assets		0.00	66,225.00	3,200.00	89,236.38	8,000.00	-31,011.38	-46.83%
	Expense Total:	1,673,780.48	1,667,005.48	194,266.51	1,765,980.61	59,888.61	-158,863.74	-9.53%
	Department: 0430 - Parks - Bishop Surplus (Deficit):	-725,285.48	-784,510.48	-129,129,91	-1,125,817.44	-59,888.61	-401,195.57	-51.14%
Department: 0440 - Parks - Alcoa								
Revenue								
R36 - Park Program Fees		1,000.00	1,000.00	0.00	840.00	0.00	-160.00	16.00%

Page 55 of 72

Control         Control         Final	Budget Report					3	For Fiscal: 2022 Period Ending: 11/30/2022	riod Ending: 11	/30/2022
Number of the surplus (beficit):         5,000.00         0.000         0,000.00         0,400.00         0,400.00         0,400.00         0,400.00         0,400.00         0,440.11           Beperes Total:         19,556.00         19,556.00         19,556.00         19,556.00         14,140.30         0,000         14,140.30         14,140.31           Department: 0440 - Parks - Alcoa Surplus (perficit):         1,3556.00         13,556.00         13,556.00         13,556.00         13,556.00         14,140.31 <th></th> <th></th> <th>Original Total Budget</th> <th>Current Total Budgot</th> <th>Period</th> <th>Fiscal Activity</th> <th>Enclimbrances</th> <th>Variance Favorable (itinfavorable)</th> <th>Percent Remaining</th>			Original Total Budget	Current Total Budgot	Period	Fiscal Activity	Enclimbrances	Variance Favorable (itinfavorable)	Percent Remaining
Revenue Surplus (Deficit):         5,000,00         0,000         1,37,000         0,000         1,32,60,00         0,000         3,6877,13         3,560,00         0,000         3,6877,13         3,560,00         0,000         3,6877,13         3,560,00         0,111,13,01         1,111,13,131         1,111,13,131         1,111,13,131         1,111,13,131         1,111,13,131	Category		r coo co		6.000			100.00	
13556.00         15556.00         15556.00         15556.00         141142.01         346571         3566.00         141142.01           Department: 0410. Parks. Altens Surplus (perfect)         13556.00         13556.00         13556.00         14157.013         3566.00         141342.01         35566.00         141342.01         15556.00         14142.01         1455.00         14147.01         14147.01         14147.01         14147.01         14157.01         14157.01         14157.01         14157.01         14157.01         14157.01         14157.01         14157.01         14157.01         14157.01         14157.01         14157.01         14156.00         14157.01         14156.00         14156.00         14156.00         14157.01         1456.00         14156.00	R74 - Sponsorships	Revenue Surplus (Deficit):	5,000.00	5,000.00	0.00	1,740.00	0.00	-4,260.00	71.00%
13556.00         13556.00         900.40         16,077.33         53,66.00         141,132.01           Department 040 - Paris - Alcas surplus (Deficit)         -13,556.00         -13,556.00         -101,80.33         -33,66.00         -141,132.43         -7           Department 040 - Paris - Alcas surplus (Deficit)         -13,556.00         -13,556.00         -101,80.33         -33,66.00         -141,934.33         -7           Revenue Surplus (Deficit)         -5,000.00         5,000.00         150.00         0.00         1,055.00         -141,934.33         -7           Department: 040 - Paris - Alcas surplus (Deficit)         -5,000.00         5,000.00         1,000.00         0.00         1,055.00         -141,934.33         -7           Department: 040 - Paris - Achey surplus (Deficit)         5,000.00         1,000.00         0.00         1,005.00         -14,055.00         -141,050.00         <	thense								
000         000         000         97,483,04         143,743,33         135,6000         143,743,33         135,6000         143,743,33         135,6000         143,743,33         135,6000         143,743,33         135,6000         143,743,33         135,6000         143,743,33         135,6000         143,743,33         135,6000         143,743,33         135,6000         143,743,33         135,6000         143,743,33         135,6000         143,743,33         135,6000         143,743,33         135,6000         143,943,34,100         143,944,34,114,34,14,14,14,14,14,14,14,14,14,14,14,14,14	F10 - Building & Grounds Exp		19,556.00	19,556.00	900.49	16,087.29	0.00	3,468.71	17.74%
Expense Total:         13,556.00         19,556.00         19,556.00         19,556.00         19,556.00         19,556.00         19,556.00         19,556.00         19,556.00         19,556.00         19,556.00         14,139.43         1,055.00         14,139.43         1,055.00         14,139.43         1,055.00         14,139.43         1,055.00         14,139.43         1,055.00         14,139.43         1,055.00         14,139.43         1,055.00         1,015.00         1,015.00         1,015.00         1,015.00         1,015.00         1,015.00         1,015.00         1,015.00         1,015.00         1,015.00         1,015.00         1,015.00         1,015.00         1,015.00         <	E80 - Fixed Assets		00.0	0.00	0.00	87,483.04	53,660.00	-141,143.04	0.00%
Department: 0400 - Paris - Alcoa Surplus (Deficit):         -13,556.00         -13,556.00         -101,830.33         53,660.00         141,933.31.0           Revenue Surplus (Deficit):         5,000.00         5,000.00         150.00         0.00         1,065.00         0.00         1,065.00         1,000.00         1,065.00         0.00         1,065.00         1,065.00         1,000.00         1,065.00         0.00         1,065.00         0.00         1,065.00         0.00         1,065.00         0.00         1,095.00         1,045.00         1,045.00         1,045.00         1,045.00         1,046.00         1,040.00         1,040.00         1,000.00         1,000.00         1,000.00         1,000.00         1,000.00         1,000.00         1,000.00         1,000.00         1,000.00         1,000.00         1,000.00         1,000.00         1,000.00         1,000.00 <td></td> <td>Expense Total:</td> <td>19,556.00</td> <td>19,556.00</td> <td>900.49</td> <td>103,570.33</td> <td>53,660.00</td> <td>-137,674.33</td> <td>-704.00%</td>		Expense Total:	19,556.00	19,556.00	900.49	103,570.33	53,660.00	-137,674.33	-704.00%
S.000.00         S.000.00         ISO.00         G.065.00         0.00         I.065.00         .           Revenue Surplus (Dericit):         5.000.00         11000.00         11000.00         11001.10         0.00         1065.00         1.090.00         1.900.90         1.900.90         1.900.90         1.900.90         1.900.90         1.900.90         1.900.90         1.900.90         1.900.90         1.		Department: 0440 - Parks - Alcoa Surplus (Deficit):	-13,556.00	-13,556.00	-900.49	-101,830.33	-53,660.00	-141,934.33	.1,047.02%
rest         Revenue Surplus (Deficit):         5,000.00         5,000.00         150.00         6,065.00         0.00         1,065.00         1,065.00         1,065.00         1,005.00         1,065.00         1,000         1,065.00         1,000         1,065.00         1,000         9,839.66         1,000         9,839.66         1,000         9,839.66         1,000         9,839.66         1,000         9,839.66         1,000         9,839.66         1,000         9,839.66         1,000         9,839.66         1,000         9,839.66         1,000         9,839.66         1,000         9,839.66         1,000         9,839.66         1,000         9,839.66         1,000         9,839.66         1,000         9,839.66         1,000         9,839.66         1,000         9,839.66         1,000         9,839.66         1,000         9,839.66         1,000         1,990.60 <th1,990.60< th=""> <th1,990.60< th="">         1,9</th1,990.60<></th1,990.60<>	artment: 0450 - Parks - Ashley								
Revenue Surplus (Deficit)         5,000.00         5,000.00         150.00         0.00         1,65.00         0.00         1,65.00         0.00         1,65.00         0.00         1,65.00         0.00         1,65.00         0.00         1,65.00         0.00         9,89.66         1           Indi Erp         Expense Total:         11,000.00         1,000.00         1,000.00         1,000.00         0.00         1,65.00         0.00         9,89.66         1         0.00         9,89.66         1         0.00         9,89.66         1         0.00         9,99.66         1         0.00         1,600.00         1	evenue R36 - Park Program Fees		5,000.00	5,000.00	150.00	6,065.00	0.00	1,065.00	-21.30%
India Exp India Exp Department: 0450 - Parks - Ashley Surplus (Deficit):         11,000.00         11,000.00         0.00         1,160.14         0.00         9,839.66         1           W         Expenses Total:         11,000.00         10,000.00         0.00         1,160.14         0.00         9,839.66         1         10,904.36         10,904.36         10,904.36         10,904.36         10,904.36         1         10,904.36         1         10,904.36         1         10,904.36         1         10,904.36         1         10,904.36         1         10,904.36         1         10,904.36         1         10,904.36         1	)	Revenue Surplus (Deficit):	5,000.00	5,000.00	150.00	6,065.00	0.00	1,065.00	-21.30%
Indication         Expense Total:         11,000,00         10,000,00         0,00         11,60,14         0,00         3739,56         1           V         Department: 0450 - Parks - Ashley Surplus (Deficit):         -6,000,00         -6,000,00         150,000         1,50,000         1,50,000         1,50,000         1,50,000         1,50,000         1,000,456         10         0,000         -700,000         1,50,51,000         1,50,51,000         1,50,51,000         1,50,51,000         1,50,51,000         1,50,51,000         1,50,51,000         1,50,51,000         1,50,51,000         1,50,51,000         1,50,51,000         1,50,51,51,000         1,50,51,51,000         1,50,51,51,000         1,50,51,51,51,51,51,51,51,51,51,51,51,51,51,	(pense		11 000 00	11 000 00		1 160 14		98 929 96	89.45%
Department: 0450 - Parks - Ashley Surplus (Deficit);         -6,000,00         -6,000,00         150,00         4,904,86         0.00         10,904,36         1           N         700,00         700,00         700,00         1540,00         12,320,00         0,00         -5,680,00         10,904,36         10,00         -5,680,00         11,540,00         12,320,00         0,00         -5,680,00         11,540,00         11,540,00         3,711,680,00         0,00         -5,960,00         3,711,480,00         3,711,480,00         3,711,480,00         3,711,480,00         0,00         3,712,680,00         0,00         21,900,00         21,910,100         21,910,10	ETU - Building & Grounds Exp	Expense Total:	11,000.00	11,000.00	0.00	1,160.14	0.00	9,839.86	89.45%
y         700.00		Department: 0450 - Parks - Ashley Surplus (Deficit):	-6,000.00	-6,000.00	150.00	4,904.86	0.00	10,904.86	181.75%
ases - Property         200.00         700.00 <t< td=""><td>artment: 0500 - Fire</td><td></td><td></td><td></td><td></td><td></td><td></td><td></td><td></td></t<>	artment: 0500 - Fire								
axes - Property         700.00         700.00         1,540.00         1,240.00         1,546.00         0.00         -705.06         0.00         0.00         0.00         0.00         0.00         0.00	evenue								
Intersection         0.00         13,000.00         1,540.00         12,320.00         0.00         5,680.00           Arredbareous Revenue         3,711,460.00         3,711,460.00         3,902,480         0.00         3,719,48.1,4           Arredbareous Revenue         3,711,460.00         3,711,660.00         3,401,557.48         0.00         3,719,48.1,4           Arregovernmental Tefrs         3,711,410.00         3,710,410.00         3,710,410.00         3,401,357.48         0.00         2,990.00           are of Equipment         Revenue Surplus (Deficit):         3,712,410.00         3,710,410.00         3,401,357.48         0.00         2,900.00           are of Equipment         Revenue Surplus (Deficit):         3,712,410.00         3,106,100         2,1300.00         0.00         3,403,57.48         0.00         2,900.00           are of Equipment         Revenue Surplus (Deficit):         3,712,410.00         3,105,280.00         0.00         2,1390.00         0.00         2,409,557.48         0.00         2,409,557.48           uilding & Grounds Exp         Revenue         1,23,200.00         1,30,111.27         8,413.598         2,439.599         2,439.599         2,439.599         2,439.599         2,439.599         2,436.599         2,436.599         2,436.599         2,436.599 <td>R15 - Taxes - Property</td> <td></td> <td>700.00</td> <td>700.00</td> <td>00.0</td> <td>0.00</td> <td>0.00</td> <td>-700.00</td> <td>100.00%</td>	R15 - Taxes - Property		700.00	700.00	00.0	0.00	0.00	-700.00	100.00%
Miscellaneous Revenue         Z50.00         Z50.00         Z50.00         Z150.00         Z00.200         Z150.00         Z150.00 <thz1721< th="">         I657.11         Z143.00         Z00.00         Z150.00         <thz150.00< th="">         Z150.00         <thz150.00< th=""></thz150.00<></thz150.00<></thz1721<>	R33 - Rentai Fees		0.00	18,000.00	1,540.00	12,320.00	0.00	-5,680.00	31.56%
Argovernmental Tsfrs         3,711,460.00         3,711,460.00         3,022,168.00         0.00         290,200           ale of Equipment         Revenue Surplus (Deficit)         3,712,410.00         3,701,460.00         3,002,168.00         0.00         21,900.00         0.00         21,900.00         0.00         21,900.00         0.00         21,900.00         0.00         21,900.00         0.00         21,900.00         0.00         21,900.00         0.00         21,900.00         21,900.00         21,900.00         21,900.00         21,900.00         21,900.00         21,900.00         21,900.00         21,900.00         21,900.00         21,900.00         21,900.63         2	R60 - Miscellaneous Revenue		250.00	250.00	0.00	3,969.48	0.00		48
ale of Equipment (Period) 0.00 0.00 0.00 0.00 0.00 0.00 0.00 0.	R62 - Intergovernmental Tsfrs		3,711,460.00	3,711,460.00	309,288.00	3,402,168.00	0.00	-309,292.00	8.33%
Revenue Surplus (Deficit): 3,712,410.00         310,828.00         3,440,357.48         0.00         -290,052.52           ersonnel Expense         4,106,248.37         4,106,248.37         301,173.84         3,399,144.09         2,688.11         704,466.17           uilding & Grounds Exp         114,783.95         138,917.14         38,177.71         169,719.38         2,43096.53           eincle Expense         123,200.00         133,547.06         16,839.31         130,131.27         5,731.77         -2315.98           uply Expense         123,200.00         13,547.06         16,839.31         130,131.27         5,731.77         -2,315.98           uply Expense         123,200.00         13,557.00         0,00         1,69,701.8         0,00         3,489.99           refersional Services         13,525.00         14,000.00         2,680.13         14,940.26         0,00         10,565.36           refersional Services         13,525.00         13,525.00         0,00         2,595.41         2,306.57           referst Expense         169,696.51         169,696.51         14,238.66         15,411.58         0,00         2,567.96           referst Expense         140,556         2,671.40         2,671.40         2,693.44.55         2,906.57      <	R66 - Sale of Equipment		0.00	0.00	0.00	21,900.00	0.0	21,900.00	0.00%
ersonnel Expense uilding & Grounds Exp uilding & Grounds Exp ehicle Expense upply Expense u		Revenue Surplus (Deficit):	3,712,410.00	3,730,410.00	310,828.00	3,440,357.48	0.00	-290,052.52	7.78%
4,106,248.37       4,106,248.37       301,173.84       3,399,144.09       2,638.11       704,466.17         1,5xp       174,783.96       198,917.14       38,177.71       169,719.38       4,888.13       24,309.63         123,200.00       133,547.06       16,839.31       130,131.27       5,731.77       -2,315.98         123,200.00       133,547.06       16,839.31       130,131.27       5,731.77       -2,315.98         123,200.00       133,547.06       16,839.31       130,131.27       5,731.77       -2,315.98         123,200.00       13,547.06       0,14,400.00       3,680.13       41,940.26       5,731.77       -2,315.98         135       13,525.00       14,000.00       14,000.00       0,00       1,879.59       0,00       2,64.48.99         135       13,525.00       13,525.00       13,525.00       13,525.66       16,996.51       14,286.66       15,411.58       0,00       14,286.99       0,00       2,67.41         13,525.00       2,671.40       2,671.40       14,286.66       15,411.58       0,00       14,286.53       14,286.53       14,286.53       14,286.53       14,286.56       15,411.58       14,286.53       14,286.56       15,411.58       14,286.53       14,286.56       12,410.50	pense								
17,73       19,71,73       169,719,38       4,888.13       24,309.63         123,200.00       133,547.06       16,839.31       130,131.27       5,731.77       -2,315.98         102,320.00       201,440.00       3,680.13       41,940.26       106,900.22       52,599.52         14,000.00       14,000.00       14,000.00       14,000.00       2,100.00       5,680.13       41,940.26       106,900.22       52,599.52         13,525.00       2,100.00       2,100.00       2,100.00       0,00       1,879.59       0,00       2,000         13,525.00       13,525.00       0,00       1,879.59       0,00       2,000       2,041         13,525.00       13,525.00       0,00       1,879.59       0,00       2,000       2,041         13,555.55       169,696.51       14,258.66       15,541.58       0,00       10,565.36         15,614,14       2,671.40       2,657.44       169,696.51       14,258.66       15,541.58       0,00       2,204.1         15,614,15       2,671.40       16,536.66       15,541.158       0,00       2,206.5       2,306.5         2,671.40       2,671.40       10,533       2,498.5,37       4,440.20       2,306.5         2,614,15	E01 - Personnel Expense		4,106,248.37	4,106,248.37	301,173.84	3,399,144.09	2,638.11	704,466.17	17.16%
123,200.00       133,547.06       16,839.31       130,131.27       5,731.77       -2,315.98         102,320.00       201,440.00       3,680.13       41,940.26       106,900.22       52,599.52         14,000.00       14,000.00       14,000.00       6,634.91       10,581.01       0.00       3,418.99         2,100.00       2,100.00       2,100.00       0.00       1,879.59       0.00       3,418.99         2,100.00       13,525.00       0.00       1,879.59       0.00       2,20.41         13,525.00       13,525.00       0.00       2,959.64       0.00       10,565.36         2,671.40       2,101.60       0.00       2,959.64       0.00       14,284.93         0.00       27,115.00       714.36       24,985.37       4,440.20       -2,300.57         2,671.40       16,696.51       14,258.66       155,411.58       0.00       14,284.93         2,671.40       2,671.40       105.33       2,592.34       0.000       2,300.57         2,671.40       2,671.40       105.33       2,592.34       0.00       2,300.57         Expense Total       4,086,270.48 <t< td=""><td>E10 - Building &amp; Grounds Exp</td><td></td><td>174,783.96</td><td>198,917.14</td><td>38,177.71</td><td>169,719.38</td><td>4,888.13</td><td>24,309.63</td><td>12.22%</td></t<>	E10 - Building & Grounds Exp		174,783.96	198,917.14	38,177.71	169,719.38	4,888.13	24,309.63	12.22%
102,320.00       201,440.00       3,680.13       41,940.26       106,900.22       52,599.52         14,000.00       14,000.00       4,634.91       10,581.01       0.00       3,418.99         2,100.00       2,100.00       2,100.00       1,879.59       0.00       3,418.99         2,100.00       13,525.00       0.00       1,879.59       0.00       2,20.41         169,696.51       169,696.51       14,258.66       155,411.58       0.00       10,565.36         0.00       27,114,0       27,14.36       24,985.37       4,440.20       -2,300.57         Expense Total:       4,08,577.44       4,869,270.48       379,584.55       14,40.20       -2,300.57         Department: 0500 - Fire Surplus (Deficit):       -996,135.24       -1,138,860.48       -68,756.25       -498,987.05       124,598.43       805,327.52         Department: 0500 - Fire Surplus (Deficit):       -996,135.24       -1,138,860.48       -68,756.25       -498,987.05       124,598.43       805,327.52         Dispattment: 0500 - Fire Surplus (Deficit):       -996,135.24       -1,138,860.48       -68,756.25       -498,987.05       124,598.43       805,327.52         Dispattment: 0	E20 - Vehicle Expense		123,200.00	133,547.06	16,839.31	130,131.27	5,731.77	-2,315.98	-1.73%
14,000.00       14,000.00       4,634.91       10,581.01       0.00       3,418.99         2,100.00       2,100.00       2,100.00       1,879.59       0.00       2,20.41         13,525.00       13,525.00       0.00       1,879.59       0.00       2,20.41         13,525.00       13,525.00       0.00       2,879.54       0.00       10,565.36         169,696.51       169,696.51       14,258.66       155,411.58       0.00       14,284.93         0.00       27,125.00       714.36       24,985.37       4,440.20       -2,300.57         2,671.40       2,671.40       105.33       2,592.34       0.00       79.06         Expense Total:       4,708,545.24       4,869,270.48       379,584.25       3,939,344.53       124,598.43       805,327.52         Department: 0500 - Fire Surplus (Deficit):       -996,135.24       -1,138,860.48       -68,756.25       -498,987.05       124,598.43       51,275.00	E30 - Supply Expense		102,320.00	201,440.00	3,680.13	41,940.26	106,900.22	52,599.52	26.11%
2,100.00     2,100.00     2,100.00     1,879.59     0.00     220.41       13,525.00     13,525.00     0.00     2,959.64     0.00     10,565.36       169,696.51     169,696.51     14,258.66     155,411.58     0.00     14,284.93       0.00     27,125.00     714.36     24,985.37     4,440.20     -2,300.57       2,671.40     2,671.40     105.33     2,592.34     0.00     79.06       Expense Total:     4,708,545.24     4,869,270.48     379,584.25     3,939,344.53     124,598.43     805,327.52       Department: 0500 - Fire Surplus (Deficit):     -996,135.24     -1,138,860.48     -68,756.25     -498,987.05     -124,598.43     515,275.00	E40 - Operations Expense		14,000.00	14,000.00	4,634.91	10,581.01	00.00	3,418.99	24.42%
se       13,525.00       13,525.00       13,525.00       0.00       2,959.64       0.00       10,565.36         169,696.51       169,696.51       14,288.66       155,411.58       0.00       14,284.93         0.00       27,125.00       714.36       24,985.37       4,440.20       -2,300.57         2,671.40       2,671.40       105.33       2,592.34       0.00       79.06         Expense Total:       4,708,545.24       4,869,270.48       379,584.25       3,939,344.53       124,598.43       805,327.52         Department: 0500 - Fire Surplus (Deficit):       -996,135.24       -1,138,860.48       -68,756.25       -498,987.05       -124,598.43       515,275.00	ES5 - Professional Services		2,100.00	2,100.00	0.00	1,879.59	0.00	220.41	10.50%
169,696.51     169,696.51     14,258.66     155,411.58     0.00     14,284.93       0.00     27,125.00     714.36     24,985.37     4,40.20     -2,300.57       2,671.40     2,671.40     105.33     2,592.34     0.00     79.06       Expense Total:     4,708,545.24     4,869,270.48     379,584.25     3,939,344.53     124,598.43     805,327.52       Department: 0500 - Fire Surplus (Deficit):       -996,135.24     -1,138,860.48     -68,756.25     -498,987.05     -124,598.43     515,275.00	E60 - Miscellaneous Expense		13,525.00	13,525.00	0.00	2,959.64	0.00	10,565.36	78.12%
0.00 27,125.00 714.36 24,985.37 4,440.20 -2,300.57 2,671.40 2,671.40 105.33 2,592.34 0.00 79.06 Expense Total: 4,708,545.24 4,869,270.48 379,584.25 3,939,344.53 124,598.43 805,327.52 Department: 0500 - Fire Surplus (Deficit): -996,135.24 -1,138,860.48 -68,756.25 -498,987.05 -124,598.43 515,275.00	E72 - Bond Expense		169,696.51	169,696.51	14,258.66	155,411.58	0.00	14,284.93	8.42%
2,671.40 2,671.40 105.33 2,592.34 0.00 79.06 Expense Total: 4,708,545.24 4,869,270.48 379,584.25 3,939,344.53 124,598.43 805,327.52 Department: 0500 - Fire Surplus (Deficit): -996,135.24 -1,138,860.48 -68,756.25 -498,987.05 -124,598.43 515,275.00	E80 - Fixed Assets		0.00	27,125.00	714.36	24,985.37	4,440.20	-2,300.57	-8.48%
4,708,545.24 4,869,270.48 379,584.25 3,939,344.53 124,598.43 805,327.52 -996,135.24 -1,138,860.48 -68,756.25 -498,987.05 -124,598.43 515,275.00	E85 - Interest Expense		2,671.40	2,671.40	105.33	2,592.34	0.00	79.06	2.96%
-996,135.24 -1,138,860.48 -68,756.25 -498,987.05 -124,598.43 515,275.00		Expense Total:	4,708,545.24	4,869,270.48	379,584.25	3,939,344.53	124,598.43	805,327.52	16.54%
		Department: 0500 - Fire Surplus (Deficit):	-996,135.24	-1,138,860.48	-68,756.25	-498,987.05	-124,598.43	515,275.00	45.24%

Budget Report					Å	For Fiscal: 2022 Period Ending: 11/30/2022	riod Ending: 11,	/30/2022
Category		Original Total Budget	Current Total Budget	Period Activity	Fiscal Activity	Encumbrances	Variance Favorable Percent (Unfavorable) Remaining	Percent Semaining
Department: 0510 - Fire - Springhill Vol Revenue								
R15 - Taxes - Property	Revenue Suralus (Deficit).	00.0	55,000.00	9,700.48 9 700 48	48,295.77 <b>48 295.77</b>	0.00	-6,704.23 -6 704 73	12.19%
		200			11.003/01	200	C7.401/0-	0/CT'7T
Expense E30 - Supply Expense		63,620.00	59,626.71	720.37	17,569.58	0.00	42,057.13	70.53%
	Expense Total:	63,620.00	59,626.71	720.37	17,569.58	0.00	42,057.13	70.53%
	Department: 0510 - Fire - Springhill Vol Surplus (Deficit):	-63,620.00	-4,626.71	8,980.11	30,726.19	0.00	35,352.90	764.10%
Department: 0600 - Police								
кеvепие R40 - Fines & Forfeitures		780.00	780.00	67.14	738 54	00.0	-41 46	5 27%
R60 - Miscellaneous Revenue		12,000.00	12,000.00	3,820.00	750,993,70	0.0		-6.158.28%
R62 - Intergovernmental Tsfrs		1,484,584.00	1,484,584.00	123,715.00	1,360,865.00	0.00	-123,719.00	8.33%
R66 - Sale of Equipment		25,000.00	25,000.00	0.00	0.00	0.00	-25,000.00	100.00%
R68 - Donation Revenue		0.00	0.00	0.00	8,800.00	0.00	8,800.00	0.00%
R70 - Grant Revenue		33,700.00	33,700.00	2,920.68	22,287.87	0.00	-11,412.13	33.86%
	Revenue Surplus (Deficit):	1,556,064.00	1,556,064.00	130,522.82	2,143,685.11	0.00	587,621.11	-37.76%
Expense								
EUL - Personnel Expense		5,423,550.64	5,429,550.84	60'9T6'9T5	3,288,521.78	468.20	140,260.85	4.09%
E10 - Building & Grounds Exp		117,113.92	129,612.11	22,475.61	122,844.98	1,932.24	4,834.89	3.73%
E20 - Vehicle Expense		250,250.00	322,193.02	21,033.62	309,468.45	9,026.77	3,697.80	1.15%
E3U - Supply Expense		00.008,82	86,353.49	86.129,6	63,3U/.36	8,125.17	14,920.96	17.28%
E40 - Operations Expense		11,100.00	11,100.00	2,113.43 318 75	8,553.61	271.55	2,274.84	20.49%
ESD * Professional Services		00.00C()	13,200-00	318./5	91,0554.98	60.60/ 52.800 2	2,925,93	22.39%
EbU - Miscellaneous Expense		85,325.00	85,325.00	0.00	45,985.72	6,098.63 6.60	33,240.65	38.96%
E/U - Grant Expense		31,200.00	31,200.00	1,391.81	77,727,727	00.0	11,400.78	36.54%
		808,119.23	901,266./1 1 760 204 50	45,416.37 26 205 05	1 070 502 50	192,109.88	149,935.43	16.64%
EQU - FIXEU ASSELS FRS - Interest Fynense		00.0 97 697 67	1,200,304.30 80 759 14	30,0590.06	02.656,670,1 49.070.57	0.00 7 3 2 4 5 1 2	18U,/91.38	14.34% 78 07%
	Expense Total:	4,892,456.61	6,350,744.89	457,556.38	5.556.001.27	227.037.65	567.705.97	8.94%
Del	Department: 0600 - Police Surplus (Deficit):	-3,336,392.61	4,794,680.89	-327,033.56	-3,412,316.16	-227,037.65	1,155,327.08	24.10%
Department: 0610 - Police - Dispatch								
Revenue								
R60 - Miscellaneous Revenue		238,000.00	238,000.00	0.00	243,518.15	0.00	5,518.15	-2.32%
	Revenue Surplus (Deficit):	238,000.00	238,000.00	0.00	243,518.15	0.00	5,518.15	-2.32%
Expense						000		
EUI - Personnel Expense		/04,133.6/	/04,133.6/	40,/19.06	537,720.31	0.00	166,413.36	23.63%
ESS - Professional Services		1,950.00	1,950.00	0.00	0.00	0.00	1,950.00	100.00%
Eb4 • Kelmoursement		67,640.00	67,640.00	0.00	bb,194.22	0.00	1,445.78	2.14%

Page 57 of 72

Budget Report					Бо	For Fiscal: 2022 Period Ending: 11/30/2022	iod Ending: 11/ Variance	30/2022
Category		Original Total Budget	Current Total Budget	Period Activity	Fiscal Activity	Encumbrances		Percent Remaining
E80 - Fived Assets		0.00	23,500.00	13,169.62	15,617.88	0.00	7,882.12	33.54%
	Expense Total:	773,723.67	797,223.67	53,888.68	619,532.41	0.00	177,691.26	22.29%
	Department: 0610 - Police - Dispatch Surplus (Deficit):	-535,723.67	-559,223.67	-53,888.68	-376,014.26	0.00	183,209.41	32.76%
Department: 0620 - Police - SRO								
Revenue PEA - Reimbursement		293,000.00	293,000.00	0.00	296,350.00	0.00	3,350.00	-1.14%
	Revenue Surplus (Deficit):	293,000.00	293,000.00	0.00	296,350.00	0.00	3,350.00	-1.14%
Expense		578 79A DD	578 794 00	46.843.58	533.116.26	00.0	45,677.74	7.89%
EUI - Personnel Expense ratio Building & Councile Even		9.600.00	00.000.6	729.79	7,625.83	0.00	1,974.17	20.56%
ELU • Bullarig & Grounus cxp F60 - Miscellaneous Exnense		2,500.00	2,500.00	0.00	0.00	0.00	2,500.00	100.00%
	Expense Total:	590,894.00	590,894.00	47,573.37	540,742.09	0.00	50,151.91	8.49%
	Department: 0620 - Police - SRO Surplus (Deficit):	-297,894.00	-297,894.00	-47,573.37	-244,392.09	0.00	53,501.91	17.96%
Department: 0630 - Police - K9								
Expense		1 800 00	1.800.00	35.16	35.16	1,796.93	-32.09	-1.78%
cou - supply expense con - Onerstions Expense		5,500.00	5,500.00	87.44	5,619.39	250.00	-369.39	-6.72%
FSS - Professional Services		3,000.00	3,000.00	00.00	1,245.31	0.00	1,754.69	58.49%
	Expense Total:	10,300.00	10,300.00	122.60	6,899.86	2,046.93	1,353.21	13.14%
	Department: 0630 - Police - K9 Total:	10,300.00	10,300.00	122.60	6,899.86	2,046.93	1,353.21	13.14%
	Fund: 001 - General Fund Surplus (Deficit):	197,055.54	-2,754,847.89	150,754.08	-404,030.14	-701,091.70	1,649,726.05	59.88%
Fund: 002 - Sales Tax Fund Department: 0100 - Administration								
Revenue						000	226 406 14	2000
R10 - Taxes - Sales		5,938,336.00 750.00	5,938,336.00 250.00	541,634.91 0.00	02, 101, 329, 86 776, 77	0.00	-230,400.14	9.49%
evenue - can	Revenue Surplus (Deficit):	5,938,586.00	5,938,586.00	541,634.91	5,702,156.13	0.00	-236,429.87	3.98%
Expense								
E62 - Intergovernmental Tsfr		5,938,336.00	5,938,336.00	494,861.00	5,443,471.00	0.00	494,865.00	8.33%
•	Expense Total:	5,938,336.00	5,938,336.00	494,861.00	5,443,471.00	0.00	494,865.00	8.33%
	Department: 0100 - Administration Surplus (Deficit):	250.00	250.00	46,773.91	258,685.13	0.00	258,435.13 03,374.05%	3,374.05%
	Fund: 002 - Sales Tax Fund Surplus (Deficit):	250.00	250.00	46,773.91	258,685.13	0.00	258,435.13 03,374.05%	3,374.05%
Fund: 003 - Franchise Fees Fund Department: 0100 - Administration								
Revenue								
R50 - Sale of Services		1,330,000.00	1,260,000.00	101,411.95	1,468,003.64	0.00	208,003.64	%TC.9T-

12/8/2022 9:35:32 AM

Page 58 of 72

		Original Total Budget	Current Total Budget	Period Activity	Fiscal Activity	Encumbrances	Variance Favorable (Unfavorable)	Percent Remaining
		300.00	300.00	0.00	249.80	0.00	-50.20	16.73%
Revenut	Revenue Surplus (Deficit):	1,330,300.00	1,260,300.00	101,411.95	1,468,253.44	0.00	207,953.44	-16.50%
E62 - Intergovernmental Tsfr	     	175,000.00	175,000.00	29,166.68	160,416.66	14,583.34	0.00	0.00%
		00.000,c/1	T/2'000.00	23,160.68	160,416.66	14,583.34	0.00	0.00%
Department: U100 - Administration Surplus (Deficit):	n surplus (Deticit):	1,155,300.00	1,085,300.00	12,245.27	1,307,836.78	-14,583.34	207,953.44	-19.16%
E62 - Intergovernmental Tsfr	1	649,000.20	649,000.20	53,786.97	591,402.82	0.00	57,597.38	8.87%
	Expense Total:	649,000.20	649,000.20	53,786.97	591,402.82	0.00	57,597.38	8.87%
Department: 0	Department: 0800 - Street Total:	649,000.20	649,000.20	53,786.97	591,402.82	0.00	57,597.38	8.87%
Fund: 003 - Franchise Fees Fund Surplus (Deficit):	d Surplus (Deficit):	506,299.80	436,299.80	18,458.30	716,433.96	-14,583.34	265,550.82	-60.86%
Fund: 005 - Designated Tax Fund Department: 0100 - Administration								
		00 001						
Revenue	Revenue Surplus (Deficit):	700.00	700.00	0.00	160.23	0.00	-539.77	77.11%
Department: 0100 - Administration Surplus	in Surplus (Deficit):	700.00	700.00	0.00	160.23	0.00	-539.77	77.11%
Department: 0200 - Animal Control								
		593,834.00	593,834.00	54,163.49	568,662.21	0.0	-25,171.79	4.24%
Kevenut	Kevenue surpius (Dencit):	593,834.00	593,834.00	54,163.49	568,662.21	0.00	-25,171.79	4.24%
pense				00 VBC 00		0		
	Expense Total:	593,834.00	593,834.00	49,486.00	544,346.00	0.00	49,488.00	8.33%
Department: 0200 - Animal Control Surplus (Deficit):	ol Surplus (Deficit):	0.00	00:0	4,677.49	24,316.21	0.00	24,316.21	0.00%
		593,834.00	593,834.00	54,163.49	570,192.98	0.00	-23,641.02	3.98%
Revenue	Revenue Surplus (Deficit):	593,834.00	593,834.00	54,163.49	570,192.98	0.00	-23,641.02	3.98%
E62 - Intergovernmental Tsfr		593,834.00	593,834.00	49,486.00	544,346.00	0.00	49,488.00	8.33%
	Expense Total:	593,834.00	593,834.00	49,486.00	544,346.00	0.00	49,488.00	8.33%
Contraction (Contraction)	ce Surphye (Deficit)-			A 677 AQ	75 8A6 00	000	75 2A6 00	2000

Page 59 of 72

proget kepurt					2	1 LIJCAI. 2028 13	LUE FISCAL: 2022 FEILOU ENUING. 11/ 30/ 2022	i voj ever
Category		Original Total Budget	Current Total Budget	Period Activity	Fiscal Activity	Encumbrances	Variance Favorable Percent (Unfavorable) Remaining	Percent Remaining
Department: 0500 - Fire Revenue		1 484 584 00	1 484 584 00	135.408.73	1.425.482.48	0.0	-59,101.52	3.98%
NTO - LAXES - SAIRS		1,484,584.00	1,484,584.00	135,408.73	1,425,482.48	0.00	-59,101.52	3.98%
Expense E62 - Intergovernmental Tsfr		1,484,584.00	1,484,584.00	123,715.00	1,360,865.00	0.00	123,719.00	8.33%
	Expense Total:	1,484,584.00	1,484,584.00	123,715.00	1,360,865.00	0.00	123,719.00	8.33%
	Department: 0500 - Fire Surplus (Deficit):	0.00	0.00	11,693.73	64,617.48	0.00	64,617.48	0.00%
Department: 0600 - Police Revenue R10 - Tavas - Sales		1,484,584,00	1,484,584.00	135,408.73	1,425,482.48	0.00	-59,101.52	3.98%
	Revenue Surplus (Deficit):	1,484,584.00	1,484,584.00	135,408.73	1,425,482.48	0.00	-59,101.52	3.98%
Expense E62 - Intergovernmental Tsfr		1,484,584.00	1,484,584.00	123,715.00	1,360,865.00	0.00	123,719.00	8.33%
2	Expense Total:	1,484,584.00	1,484,584.00	123,715.00	1,360,865.00	0.00	123,719.00	8.33%
	Department: 0600 - Police Surplus (Deficit):	0.00	0.00	11,693.73	64,617.48	0.00	64,617.48	0.00%
Department: 0800 - Street Revenue								
R10 - Taxes - Sales		1,781,501.00	1,781,501.00	162,490.47	1,710,578.94	00.0	-70,922.06	3.98%
	Revenue Surplus (Deficit):	1,781,501.00	1,781,501.00	162,490.47	1,710,578.94	0.00	-70,922.06	3.98%
Expense 663 - Intoramianmental Tefr		1.781.501.00	1.781.501.00	148.458.00	1,633,038.00	0.00	148,463.00	8.33%
	Expense Total:	1,781,501.00	1,781,501.00	148,458.00	1,633,038.00	0.00	148,463.00	8.33%
	Department: 0800 - Street Surplus (Deficit):	0.00	0.00	14,032.47	77,540.94	0.00	77,540.94	0.00%
	Fund: 005 - Designated Tax Fund Surplus (Deficit):	700.00	700.00	46,774.91	257,099.32	0.00	256,399.32 36,628.47%	36,628.47%
Fund: 007 - Investment Account Department: 0100 - Administration								
Revenue		000		4 68	-116.51	0.0	-116.51	0.00%
anuavan iterest kevenue	Revenue Surplus (Deficit):	0.00	0.00	4.68	-116.51	0.00	-116.51	0.00%
Expense E63 - Internovernmental Tefr		00.0	500.000.00	00.0	0.0	0.00	500,000.00	100.00%
E85 - Interest Expense		0.00	26,000.00	-8,108.70	45,513.50	0.00	-19,513.50	-75.05%
	Expense Total:	0.00	526,000.00	-8,108.70	45,513.50	0.00	480,486.50	91.35%
	Department: 0100 - Administration Surplus (Deficit):	0.00	-526,000.00	8,113.38	-45,630.01	0.00	480,369.99	91.33%
	Eund: 007 - Investment Account Surplus (Deficit):	0.0	-526,000.00	8,113.38	-45,630.01	0.00	480,369.99	91.33%

Budget Report					Fc	For Fiscal: 2022 Period Ending: 11/30/2022	riod Ending: 11	/30/2022
Category		Original Total Budget	Current Total Budget	Period Activity	Fiscal Activity	Encumbrances	Variance Favorable Percent (Unfavorable) Remaining	Percent Remaining
Fund: 020 - Animal Control Donation Department: 0200 - Animal Control Revenue								
R68 - Donation Revenue		2,500.00	2,500.00	0.00	7,586.85	00.0	5,086.85	-203.47%
R85 - Interest Revenue	Revenue Sumlus (Deficit):	5.00 7.505.00	5.00 2.505.00	0.00	4.39 7.591.24	0.00	-0.61 5 086 24	12.20% -203.04%
Exnense						•		
E55 - Professional Services	ł	5,000.00	5,000.00	0.00	1,683.22	0.00	3,316.78	66.34%
	Expense Total:	5,000.00	5,000.00	0.00	1,683.22	0.00	3,316.78	66.34%
	Department: 0200 - Animal Control Surplus (Deficit):	-2,495.00	-2,495.00	0.00	5,908.02	0.00	8,403.02	336.79%
	Fund: 020 - Animal Control Donation Surplus (Deficit):	-2,495.00	-2,495.00	00.0	5,908.02	0.00	8,403.02	336.79%
Fund: 030 - Act 1256 of 1995 Court Department: 0300 - Court Revenue								
R40 - Fines & Forfeitures		401,250.00	401,250.00	25,997.03	267,189.17	00.0	-134,060.83	33.41%
	Revenue Surplus (Deficit):	401,250.00	401,250.00	25,997.03	267,189.17	0.00	-134,060.83	33.41%
Expense E01 - Personnel Expense		5,200.00	5,200.00	394.84	4,343.24	0.00	856.76	16.48%
E40 - Operations Expense		396,150.00	396,150.00	25,602.19	259,754.94	0.00	136,395.06	34.43%
	Expense Total:	401,350.00	401,350.00	25,997.03	264,098.18	0.00	137,251.82	34.20%
	Department: 0300 - Court Surplus (Deficit):	-100.00	-100.00	0.00	3,090.99	0.00	3,190.99	3,190.99%
	Fund: 030 - Act 1256 of 1995 Court Surplus (Deficit):	-100.00	-100.00	0.00	3,090.99	0.00	3,190.99	3,190.99%
Fund: 031 - Act 1809 of 2001 Court Auto Department: 0300 - Court Revenue	5							
840 - Fines & Forfeitures		29 426 00	29 426 00	2 255 00	31 773 90	00.0	797 GN	-7 81%
R85 - Interest Revenue		20.00	20.00	0.00	5.07	0.00	-14.93	74.65%
	Revenue Surplus (Deficit):	29,446.00	29,446.00	2,255.00	31,728.97	0.00	2,282.97	-7.75%
Expense F60 - Miscellaneous Exnense		40.000.00	40.000.00	2 675 26	71 939 17	4 063 88	13 996 95	200 VE
	Expense Total:	40,000.00	40,000.00	2,675.26	21,939.17	4,063.88	13,996.95	34.99%
	Department: 0300 - Court Surplus (Deficit):	-10,554.00	-10,554.00	-420.26	9,789.80	-4,063.88	16,279.92	154.25%
Fui	Fund: 031 - Act 1809 of 2001 Court Auto Surplus (Deficit):	-10,554.00	-10,554.00	-420.26	9,789.80	-4,063.88	16,279.92	154.25%
Fund: 045 - Park 1/8 SalesTax O & M Department: 0400 - Parks Revenue								
R10 - Taxes - Sales		742,292.00	742,292.00	67,704.36	712,741.23	0.00	-29,550.77	3.98%

Page 61 of 72

Original Total Budget         Current Activity         Period Activity         Fiscal from Names         (Uni 30.00           712,721.00         712,764.31         0.00         23.28         0.00         -           742,322.00         742,292.00         61,858.00         680,438.00         0.00         -         -           742,322.00         742,292.00         61,858.00         680,438.00         0.00         -         -           742,292.00         742,292.00         61,858.00         680,438.00         0.00         -         -           30.00         30.00         5,846.36         32,326.51         0.00         -         -           30.00         30.00         5,846.36         32,326.51         0.00         -         -           30.00         30.00         5,846.36         32,326.51         0.00         -         -           30.00         20,015.00         61,850.00         2,043.64         37,576.65         -         -           35,600         63,650.00         2,279.48         20,443.64         37,576.65         -         -           45,605.00         23,573.00         20,433.64         37,576.65         -         -         -         -	sfr Department: 0400 - Parks Su Fund: 045 - Park 1/8 SalesTax O & M Su Revenue Su Department: 0500 - Fire Su Fund: 051 - Act 833 of 1991 Fire Su	plus (Deficit): xpense Total: plus (Deficit): plus (Deficit):	Original Total Budget 30.00 742,322.00 742,292.00 742,292.00	Current Total Budget 30.00	Period Activity	Fiscal Activity	Fncumbrances		Percent
Total Budget         Total Budget         Adminy         Adminy         Remained supplies         Total Budget         Adminy         Remained supplies         Total         State         <	sfr Department: 0400 - Parks Su Fund: 045 - Park 1/8 SalesTax O & M Su Revenue Su Department: 0500 - Fire Su Fund: 051 - Act 833 of 1991 Fire Su	plus (Deficit): xpense Total: plus (Deficit): plus (Deficit):	Total Budget 30.00 742,322.00 742,292.00 742,292.00	Total Budget 30.00	Activity	Activity	Fncumbrances		•
off         Revenue Surplus (perficit):         742,322.00         742,322.00         742,322.00         727,345.51         0.00         -           Expenses Total:         742,322.00         742,322.00         61,558.00         69,438.00         000         -           Department: U010 - Parks surplus (perficit):         730.00         742,322.00         61,558.00         69,438.00         000         -         000         -         000         -         000         -         000         -         000         -         000         -         000         000         -         000         -         000         -         000         -         000         000         -         000	sfr Department: 0400 - Parks Su Fund: 045 - Park 1/8 SalesTax O & M Su Revenue Su Department: 0500 - Fire Su Fund: 051 - Act 833 of 1991 Fire Su	plus (Deficit): xpense Total: plus (Deficit): plus (Deficit):	30.00 742,322.00 742,292.00 742,292.00	30.00					Kemaining
fit         742,322.00         742,322.00         742,322.00         742,322.00         712,364.51         0.00         -           Department: 0400 - Park Surplus (Deficit):         742,322.00         742,322.00         61,358.00         680,438.00         0.00         0           Fund: 065 - Park 1/9 SalesTax 0 & M Surplus (Deficit):         30.00         30.00         5,346.35         32,236.51         0.00         0	sfr Department: 0400 - Parks Su Fund: 045 - Park 1/8 SalesTax O & M Su Revenue Su Revenue Su Fund: 051 - Act 833 of 1991 Fire Su	plus (Deficit): xpense Total: plus (Deficit): plus (Deficit):	742,322.00 742,292.00 742,292.00		0.00	23.28	0.00	-6.72	22.40%
Transaction         T42,292.00         T42,292.00         Expense Total:         T42,292.00         T42,292.00         T42,292.00         T42,292.00         T42,292.00         T42,292.00         T42,292.00         T42,292.00         T42,292.00         T42,265.00         T42,292.00         T42,265.51         T42,91.50         T42,91.50 <tht42,51.50< th="">         T42,91.50         T42,91.50<!--</td--><td>sfr Department: 0400 - Parks Su Fund: 045 - Park 1/8 SalesTax O &amp; M Su Revenue Su Revenue Su Fund: 045 - Act 833 of 1991 Fire Su</td><td>xpense Total:</td><td>742,292.00 742,292.00</td><td>742,322.00</td><td>67,704.36</td><td>712,764.51</td><td>0.00</td><td>-29,557.49</td><td>3.98%</td></tht42,51.50<>	sfr Department: 0400 - Parks Su Fund: 045 - Park 1/8 SalesTax O & M Su Revenue Su Revenue Su Fund: 045 - Act 833 of 1991 Fire Su	xpense Total:	742,292.00 742,292.00	742,322.00	67,704.36	712,764.51	0.00	-29,557.49	3.98%
Expense Totali         742,292,00         742,292,00         61,885,00         680,438,00         680,438,00         0.00           Papartment: 0010 - Parks Surplus (perfici)         30,00         30,00         5,846,35         3,236,51         0.00           Fund: 045 - Park 1/3 SalesTax 0 & M Surplus (perfici)         30,00         30,00         5,846,36         3,236,51         0.00           Revenue Surplus (perfici)         30,00         20,015,00         0.00         28,915,34         0.00           Revenue Surplus (perfici)         20,015,00         20,015,00         0.00         28,915,34         0.00           Revenue Surplus (perfici)         20,015,00         25,010         2,179,48         20,443,64         37,576,65           Revenue Surplus (perfici)         -43,605,00         2,279,48         2,0443,64         37,576,65         0.00           Revenue Surplus (perfici)         -43,605,00         2,279,48         2,0443,64         37,576,65         0.00           Revenue Surplus (perfici)         -43,605,00         2,2179,48         8,471,60         37,576,65         0.00           Revenue Surplus (perfici)         -226,876,00         2,2179,48         8,471,60         37,576,65         0.00           Revenue Surplus (perfici)         -2256,876,00         <	Department: 0400 - Parks Su Fund: 045 - Park 1/8 SalesTax O & M Su Revenue Su Revenue Su Department: 0500 - Fire Su Fund: 051 - Act 833 of 1991 Fire Su	xpense Total: plus (Deficit): plus (Deficit): olus (Deficit):	742,292.00	742,292.00	61,858.00	680,438.00	0.00	61,854.00	8.33%
Department: 0400 - Parks Surplus (Deficit)         30.00         36.636         32.345.1         0.00           Fund: 055 - Park 1/9 SalesTar 0 & M Surplus (Deficit)         30.00         30.00         5.845.36         32.345.1         0.00           Rund: 055 - Park 1/9 SalesTar 0 & M Surplus (Deficit)         30.00         30.00         5.845.36         32.345.1         0.00           Revenue Surplus (Deficit)         20,015.00         20,015.00         0.00         28.915.34         0.00           Revenue Surplus (Deficit)         20,015.00         20,015.00         0.00         28.915.34         0.00           Department: 0500 - Fire Surplus (Deficit)         43,605.00         31,579.65         37,576.65         37,576.65           Fund: 051 - Act 333 of 1991 Fire Surplus (Deficit)         -43,605.00         2,279.48         2,471.60         37,576.65         37,576.65           Fund: 051 - Act 333 of 1991 Fire Surplus (Deficit)         -43,605.00         2,279.48         2,0443.64         37,576.65         37,576.65           Partment: 050 - Fire Surplus (Deficit)         -43,605.00         2,279.48         2,471.60         37,576.65         37,576.65           Rund: 051 - Act 333 of 1991 Fire Surplus (Deficit)         -43,605.00         2,279.48         8,471.60         37,576.65         37,576.65	Department: 0400 - Parks Su Fund: 045 - Park 1/8 SalesTax O & M Su Revenue Su Revenue Su Department: 0500 - Fire Su Fund: 051 - Act 833 of 1991 Fire Su	plus (Deficit): plus (Deficit): olus (Deficit):		742,292.00	61,858.00	680,438.00	0.00	61,854.00	8.33%
Fund: 045 - Fark 1/8 SalesTax 0 & M Surplus (Deficit):         30.00         30.00         5.846.36         32,326.51         0.00           Revenue Surplus (Deficit):         20,000.00         15.00         0.00         29,908.31         0.00           Revenue Surplus (Deficit):         20,000.00         0.00         23,908.31         0.00           Revenue Surplus (Deficit):         20,015.00         20,015.00         0.00         28,915.44         0.00           Department: 0500 - Fire Surplus (Deficit):         -33,650.00         43,605.00         2,279.48         20,443.64         37,576.65           Fund: 051 - Act 833 of 1991 Fire Surplus (Deficit):         -43,605.00         -33,650.00         2,279.48         20,443.64         37,576.65           Fund: 051 - Act 833 of 1991 Fire Surplus (Deficit):         -43,605.00         2,279.48         2,471.60         37,576.65           Fund: 051 - Act 833 of 1991 Fire Surplus (Deficit):         -43,605.00         2,279.48         2,471.60         37,576.65           Revenue Surplus (Deficit):         -43,605.00         2,276,876.00         2,279.48         2,471.60         37,576.65           Revenue Surplus (Deficit):         -43,605.00         2,276,876.00         2,279.48         2,471.60         37,576.65           Revenue Surplus (Deficit):         -2,226	Fund: 045 - Park 1/8 SalesTax O & M Su Revenue Su Revenue Su Department: 0500 - Fire Su Fund: 051 - Act 833 of 1991 Fire Su	plus (Deficit):	30.00	30.00	5,846.36	32,326.51	0.00	32,296.51 07,655.03%	,655.03%
Colonomo         20,000.00         20,000.00         0.00         28,908.31         0.00           Revenue Surplus (peficit)         20,015.00         20,015.00         0.00         28,915.34         0.00           Revenue Surplus (peficit)         20,015.00         55,620.00         23,620.00         28,915.34         0.00           Department: 0500 - Fire Surplus (peficit)         43,605.00         53,620.00         2,279.48         8,471.60         37,576.65           Fund: 051 - Act 833 of 1991 Fire Surplus (peficit)         43,605.00         2,279.48         8,471.60         37,576.65         0.00 <td< td=""><td>Revenue Su Bepartment: 0500 - Fire Su Fund: 051 - Act 833 of 1991 Fire Su</td><td></td><td>30.00</td><td>30.00</td><td>5,846.36</td><td>32,326.51</td><td>0.00</td><td>32,296.51 07,655.03%</td><td>,655.03%</td></td<>	Revenue Su Bepartment: 0500 - Fire Su Fund: 051 - Act 833 of 1991 Fire Su		30.00	30.00	5,846.36	32,326.51	0.00	32,296.51 07,655.03%	,655.03%
20,000.00         20,000.00         0.00         28,083.1         0.00           IS,00         15,00         0.00         593         0.00           Revenue Surplus (Deficit)         20,015,00         20,015,00         20,443,64         37,576.65           Department: 0500         63,620,00         63,620,00         2,279,48         20,443,64         37,576.65           Department: 0500         63,650,00         43,605,00         2,279,48         8,471.60         37,576.65           Fund: 051. Act 833 of 1991 Fire Surplus (Deficit):         43,605,00         43,605,00         2,279,48         8,471.60         37,576.65           Fund: 051. Act 833 of 1991 Fire Surplus (Deficit):         43,605,00         2,226,876,00         2,275,976,00         2,275,976,00         2,275,976,00         37,576.65           Infif         2,226,876,00         2,226,876,00         2,226,976,00         2,33,113,09         2,138,272,20         0,00         0           Infif         2,226,876,00         2,226,876,00         2,226,976,00         2,333,113,09         2,138,272,20         0,00         0           Infif         Evenue Surplus (Deficit):         2,226,876,00         2,226,876,00         2,238,372,00         2,041,303,00         0         0         0 <td< td=""><td>se Department: 0500 - Fire Su Fund: 051 - Act 833 of 1991 Fire Su</td><td></td><td></td><td></td><td></td><td></td><td></td><td></td><td></td></td<>	se Department: 0500 - Fire Su Fund: 051 - Act 833 of 1991 Fire Su								
	Revenue Su Se Department: 0500 - Fire Su Fund: 051 - Act 833 of 1991 Fire Su		20.000.00	20.000.00	0.00	28,908.31	00.0	8,908.31	-44.54%
Revenue Surplus (Deficit):         20,015,00         26,015,00         28,915,24         0.00           Revenue Surplus (Deficit):         63,620,00         63,620,00         2,279,48         27,756.65         37,576.65           Department: 0500 - Fire Surplus (Deficit):         63,650,00         63,620,00         2,279,48         27,756.65         37,576.65           Fund: 051 - Act 833 of 1991 Fire Surplus (Deficit):         -43,665,00         43,665,00         2,279,48         8,471.60         37,576.65           Fund: 051 - Act 833 of 1991 Fire Surplus (Deficit):         -43,665,00         2,226,876,00         2,215,876,00         2,2179,48         8,471.60         37,576.65           Indit         051         -2,279,48         8,471.60         37,576.65         000         -           Rund: 051 - Act 833 of 1991 Fire Surplus (Deficit)         -43,665,00         2,226,876,00         2,226,876,00         2,031,13.09         2,132,23.05         0,000         -           Rund: 050 - Fire Surplus (Deficit)         2,226,876,00         2,226,876,00         2,226,876,00         2,226,876,00         2,041,303,00         0,00         -           Rund: 051 - Act 83 of 1910s (Deficit)         2,226,876,00         2,226,876,00         2,226,876,00         2,041,303,00         0,00         -           Rund: rund: 0	se Department: 0500 - Fire Su Fund: 051 - Act 833 of 1991 Fire Su		15.00	15.00	0.00	6.93	00.00	-8.07	53.80%
Set         Expense Total:         63,620.00         63,620.00         2,279.48         20,443.64         37,576.65           Department: 0500 - Fire Surplus (Deficit):         -43,605.00         -2,279.48         8,471.60         -37,576.65           Fund: 051 - Act 333 of 1991 Fire Surplus (Deficit):         -43,605.00         -2,279.48         8,471.60         -37,576.65           Fund: 051 - Act 333 of 1991 Fire Surplus (Deficit):         -43,605.00         2,226,876.00         2,226,876.00         2,219.48         8,471.60         -37,576.65           Fund: 051 - Act 333 of 1991 Fire Surplus (Deficit):         -43,605.00         2,226,876.00         2,226,876.00         2,226,876.00         2,213.00         2,041.303.00         0.00         -37,576.65           all 5f         Expense Total:         2,226,876.00         2,226,876.00         2,03,113.09         2,138,277.20         0.00         -           bil 75f         Expense Total:         2,226,876.00         2,226,876.00         2,235,73.00         2,041.303.00         0.00         -           bil 75f         Expense Total:         2,226,876.00         2,226,876.00         2,041.303.00         0.00         -           bil 75f         Expense Total:         2,226,876.00         2,031.13.09         2,138,2772.20         0.00         -	se Department: 0500 - Fire Su Fund: 051 - Act 833 of 1991 Fire Su		20,015.00	20,015.00	0.00	28,915.24	0.00	8,900.24	-44.47%
The function of the series of	Se Department: 0500 - Fire Su Fund: 051 - Act 833 of 1991 Fire Su		62 620 00	63 620 00	70 48	20 443 64	37 576 65	5,599,71	8.80%
Department: 0500 - Fire Surplus (Deficit):         -43,605.00         -43,605.00         -2,279.48         8,471.60         -37,576.65           Fund: 051 - Act 833 of 1991 Fire Surplus (Deficit):         -43,605.00         -43,605.00         -2,279.48         8,471.60         -37,576.65           Fund: 051 - Act 833 of 1991 Fire Surplus (Deficit):         -43,605.00         -2,226,876.00         2,215,876.00         2,2138,223.68         0.00         -           Revenue Surplus (Deficit):         2,226,876.00         2,226,876.00         2,03,113.09         2,138,223.68         0.00         -           Revenue Surplus (Deficit):         2,226,876.00         2,226,876.00         2,03,113.09         2,138,272.20         0.00         -           Revenue Surplus (Deficit):         2,226,876.00         2,226,876.00         2,03,113.09         2,138,272.20         0.00         -           Department: 0500 - Fire Surplus (Deficit):         2,226,876.00         2,226,876.00         2,041,303.00         0.00         -           Department: 0500 - Fire Surplus (Deficit):         2,226,876.00         2,226,876.00         2,041,303.00         0.00         -           Papartment: 0500 - Fire 3/8 SalesTax Surplus (Deficit):         2,226,876.00         2,026,976.00         0,000         1,7540.09         96,969.20         0.00	Department: 0500 - Fire Su Fund: 051 - Act 833 of 1991 Fire Su	xpense Total:	63,620.00	63,620.00	2,279.48	20,443.64	37,576.65	5,599.71	8.80%
Fund: 051 - Act 833 of 1991 Fire Surplus (Deficit);       -43,605.00       -43,605.00       -2,279.48       8,471.60       -37,576.65         Revenue Surplus (Deficit);       2,226,876.00       2,226,876.00       203,113.09       2,138,223.68       0.000       -         Revenue Surplus (Deficit);       2,226,876.00       2,226,876.00       2,236,876.00       2,03,113.09       2,138,273.20       0.000       1         Revenue Surplus (Deficit);       2,226,876.00       2,226,876.00       2,226,876.00       2,236,876.00       2,03,113.09       2,138,272.20       0.000       1         Department: 0500 - Fire Surplus (Deficit);       2,226,876.00       2,226,876.00       195,573.00       0.00       1       0.00       1       0.00       1       0.00       1       0.00       1       0.00       1       0.00       1       0.00       1       0.00       1       0.00       1       0.00       0.00       1       0.00       0.	Fund: 051 - Act 833 of 1991 Fire Surplus	plus (Deficit):	-43,605.00	-43,605.00	-2,279.48	8,471.60	-37,576.65	14,499.95	33.25%
2.226,876.00     2,226,876.00     2,03,113.09     2,138,223.68     0.00     -       Revenue Surplus (Deficit):     2,226,876.00     2,03,113.09     2,138,272.20     0.00     -       Revenue Surplus (Deficit):     2,226,876.00     2,03,113.09     2,138,272.20     0.00     -       Expense Total:     2,226,876.00     2,226,876.00     203,113.09     2,138,272.20     0.00     -       Department: 0500 - Fire Surplus (Deficit):     2,226,876.00     2,226,876.00     185,573.00     2,041,303.00     0.00     1       Department: 0500 - Fire Surplus (Deficit):     2,226,876.00     185,573.00     2,041,303.00     0.00     1       Department: 0500 - Fire Surplus (Deficit):     1,00.00     1,00.00     1,7540.09     96,969.20     0.00       Indice       Fund: 055 - Fire 3/8 SalesTax Surplus (Deficit):     1,00.00     1,00.00     1,7540.09     96,969.20     0.00       Indice		rplus (Deficit):	-43,605.00	-43,605.00	-2,279.48	8,471.60	-37,576.65	14,499.95	33.25%
2,226,876.00       2,226,876.00       203,113.09       2,138,223.68       0.00         Revenue Surplus (Deficit):       2,226,976.00       203,113.09       2,138,272.20       0.00         Revenue Surplus (Deficit):       2,226,976.00       2,226,976.00       203,113.09       2,138,272.20       0.00       1         Expense Total:       2,226,876.00       2,226,876.00       185,573.00       2,041,303.00       0.00       1         Department: 0500 - Fire Surplus (Deficit):       100.00       2,226,876.00       185,573.00       2,041,303.00       0.00       1         Department: 0500 - Fire Surplus (Deficit):       1,00.00       1,540.09       96,969.20       0.00       1         Distribution of 100.00       100.00       17,540.09       96,969.20       0.00         Fund: 055 - Fire 3/8 SalesTax Surplus (Deficit):       100.00       1,00.00       1,7,540.09       96,969.20       0.00         Distribution of 10,000       1,7,540.09       96,969.20       0.00       0.00         Tund: 055 - Fire 3/8 SalesTax Surplus (Deficit):       1,00.00       1,00.00       1,7,540.09       96,969.20       0.00         Distribution of 1,00.00       1,00.00       1,7,40.09	axes - Sales sterest Revenue								
100.00         100.00         0.00         48.52         0.00         -         -         -         -         -         -         0.00         -         -         -         -         -         -         0.00         -	nue		2,226,876.00	2,226,876.00	203,113.09	2,138,223.68	0.00	-88,652.32	3.98%
Revenue Surplus (Deficit):       2,226,976.00       2,226,976.00       203,113.09       2,138,272.20       0.00       1         Expense Total:       2,226,876.00       2,226,876.00       185,573.00       2,041,303.00       0.00       1         Department: 0500 - Fire Surplus (Deficit):       2,226,876.00       2,226,876.00       185,573.00       2,041,303.00       0.00       1         Department: 0500 - Fire Surplus (Deficit):       2,026,00       2,226,876.00       1,2540.09       96,969.20       0.00       1         Fund: 055 - Fire 3/8 SalesTax Surplus (Deficit):       100.00       100.00       17,540.09       96,969.20       0.00         Iso 0.00       100.00       1,7540.09       96,969.20       0.00         Iso 0.00       1,00.00       1,7540.09       96,969.20       0.00         Iso 0.00       1,00.00       1,7540.09       96,969.20       0.00         Iso 0.00       1,7540.09       96,9			100.00	100.00	0.00	48.52	0.00	-51.48	51.48%
2,226,876.00     2,226,876.00     185,573.00     2,041,303.00     0.00     1       Expense Total:     2,226,876.00     2,226,876.00     185,573.00     2,041,303.00     0.00     1       Department: 0500 - Fire Surplus (Deficit):     100.00     100.00     17,540.09     96,969.20     0.00     1       Fund: 055 - Fire 3/8 SalesTax Surplus (Deficit):     100.00     100.00     17,540.09     96,969.20     0.00       Isomorphic (Deficit):     100.00     1,342.64     14,759.04     0.00       Isomorphic (Deficit):     10.00     10.00     1,342.64     14,7759.04     0.00	Revenue Surplus	rplus (Deficit):	2,226,976.00	2,226,976.00	203,113.09	2,138,272.20	0.00	-88,703.80	3.98%
Expense Total:       2,226,876.00       2,226,876.00       185,573.00       2,041,303.00       0.00       1         Department: 0500 - Fire Surplus (Deficit):       100.00       100.00       17,540.09       96,969.20       0.00         Fund: 055 - Fire 3/8 SalesTax Surplus (Deficit):       100.00       100.00       17,540.09       96,969.20       0.00         Fund: 055 - Fire 3/8 SalesTax Surplus (Deficit):       100.00       100.00       17,540.09       96,969.20       0.00         Fund: 055 - Fire 3/8 SalesTax Surplus (Deficit):       100.00       100.00       17,540.09       96,969.20       0.00	Expense F62 - Intereovernmental Tsfr		2,226,876.00	2,226,876.00	185,573.00	2,041,303.00	0.0	185,573.00	8.33%
Department: 0500 - Fire Surplus (Deficit):     100.00     100.00     17,540.09     96,969.20     0.00       Fund: 055 - Fire 3/8 SalesTax Surplus (Deficit):     100.00     100.00     17,540.09     96,969.20     0.00       100.00     100.00     100.00     17,540.09     96,969.20     0.00       100.00     100.00     17,540.09     96,969.20     0.00       100.00     100.00     1,342.64     14,769.04     0.00       100.00     10.00     10.00     1,342.64     14,769.04     0.00		xpense Total:	2,226,876.00	2,226,876.00	185,573.00	2,041,303.00	0.00	185,573.00	8.33%
Fund: 055 - Fire 3/8 SalesTax Surplus (Deficit):     100.00     17,540.09     96,969.20     0.00       15,000.00     15,000.00     1,342.64     14,769.04     0.00       10.00     10.00     1,342.64     14,769.04     0.00       10.00     10.00     10.00     1,342.64     14,759.04     0.00	Department: 0500 - Fire Surplus	rplus (Deficit):	100.00	100.00	17,540.09	96,969.20	0.00	96,869.20 96,869.20%	6,869.20%
15,000.00 15,000.00 1,342.64 14,769.04 0.00 10.00 10.00 0.00 3.61 0.00 10.00 10.00 137.64 14.77.55 0.00	Fund: 055 - Fire 3/8 SalesTax Surplus	rplus (Deficit):	100.00	100.00	17,540.09	96,969.20	0.00	96,869.20 96,869.20%	6,869.20%
Ines & Forfeitures Interest Revenue Interest R	Fund: 061 - Act 918 of 1983 Police Department: 0600 - Police								
10.00 10.00 3.61 0.00	Revenue R40 - Eines & Eorfeitrures		15.000.00	15,000.00	1,342.64	14,769.04	0.00	-230.96	1.54%
	R85 - Interest Revenue		10.00	10.00	0.00	3.61	0.00	-6.39	63.90%
12/110:00 C0:21//17 7:242:04 T-1/17:00 C0:00	Revenue Surplus (Deficit):	rplus (Deficit):	15,010.00	15,010.00	1,342.64	14,772.65	0.00	-237.35	1.58%

Page 62 of 72

Budget Report					ų	For Fiscal: 2022 Period Ending: 11/30/2022	riod Ending: 11	/30/2022
Category		Original Total Budget	Current Total Budget	Period Activity	Fiscal Activity	Encumbrances	Variance Favorable Percent (Unfavorable) Remaining	Percent Remaining
<b>Expense</b> E60 - Miscellaneous Expense		15,010.00	15,010.00	0.00	7,141.77	0.00	7,868.23	52.42%
	Expense Total:	15,010.00	15,010.00	0.00	7,141.77	0.00	7,868.23	52.42%
	Department: 0600 - Police Surplus (Deficit):	0.00	0.00	1,342.64	7,630.88	0.00	7,630.88	0.00%
	Fund: 061 - Act 918 of 1983 Police Surplus (Deficit):	0.00	0.00	1,342.64	7,630.88	0:00	7,630.88	0.00%
Fund: 062 - Act 988 of 1991 Emerg Veh Department: 0600 - Police								
Revenue R40 - Fines & Forfeitures		12,000.00	12,000.00	525.00	5,124.24	0.00	-6,875.76	57.30%
R85 - Interest Revenue	         	10.00	10.00	0.00	2.99	0.00	-7.01	70.10%
	Revenue Surplus (Deficit):	12,010.00	12,010.00	525.00	5,127.23	0.00	-6,882.77	57.31%
Expense E40 - Operations Expense		12.000.00	12,000,00	0.00	4.904.79	19.600.00	-12,504,79	-104.21%
-	Expense Total:	12,000.00	12,000.00	0.00	4,904.79	19,600.00	-12,504.79	-104.21%
	Department: 0600 - Police Surplus (Deficit):	10.00	10.00	525.00	222.44	-19,600.00	-19,387.56 93,875.60%	3,875.60%
FL	Fund: 062 - Act 988 of 1991 Emerg Veh Surplus (Deficit):	10.00	10.00	525.00	222.44	-19,600.00	-19,387.56 93,875.60%	3,875.60%
Fund: 066 - Federal Drug Control Department: 0600 - Police								
kevenue R85 - Interest Revenue		0.00	0.00	0.24	2.67	0.00	2.67	0.00%
	Revenue Surplus (Deficit):	0.00	0.00	0.24	2.67	0.00	2.67	0.00%
	Department: 0600 - Police Surplus (Deficit):	0.00	0.00	0.24	2.67	0:00	2.67	0.00%
	Fund: 066 - Federal Drug Control Surplus (Deficit):	0.00	0.00	0.24	2.67	0.00	2.67	0.00%
Fund: 068 - State Drug Control Department: 0600 - Police Revenue								
R40 - Fines & Forfeitures		2,500.00	2,500.00	0.00	0.00	00'0	-2,500.00	100.00%
R85 - Interest Revenue		5.00	5.00	0.19	2.12	0.00	-2.88	57.60%
	Revenue Surplus (Deficit):	2,505.00	2,505.00	0.19	2.12	0.00	-2,502.88	99.92%
Expense E60 - Miscellaneous Expense		2,505.00	2,505.00	0.00	00.0	0.00	2,505.00	100.00%
	Expense Total:	2,505.00	2,505.00	0.00	0.00	0.00	2,505.00	100.00%
	Department: 0600 - Police Surplus (Deficit):	0.00	0.00	0.19	2.12	0.00	2.12	0.00%
	Fund: 068 - State Drug Control Surplus (Deficit):	0.00	0.00	0.19	2.12	0.00	2.12	0.00%

Page 63 of 72

Budget Report					Fo	For Fiscal: 2022 Period Ending: 11/30/2022	riod Ending: 11	/30/2022
Category		Original Total Budget	Current Total Budget	Period Activity	Fiscal Activity	Encumbrances	Variance Favorable Percent (Unfavorable) Remaining	Percent Remaining
Fund: 080 - Street Fund								
Department: 0140 - Stormwater								
expense E01 - Personnel Expense		260,366.74	263,866.74	20,372.75	258,958.09	0.00	4,908.65	1.86%
E10 - Building & Grounds Exp		3,024.00	3,024.00	284.55	2,803.94	0.00	220.06	7.28%
E20 • Vehicle Expense		21,200.00	21,200.00	1,647.17	15,679.47	17,338.38	-11,817.85	-55.74%
E30 - Supply Expense		23,540.00	20,040.00	3,545.75	13,004.56	2,322.33	4,713.11	23.52%
E40 - Operations Expense		6,200.00	6,200.00	1,008.73	4,599.91	541.13	1,058.96	17.08%
E55 - Professional Services		101,250.00	131,160.00	27,628.31	74,194.54	52,738.46	4,227.00	3.22%
	Expense Total:	415,580.74	445,490.74	54,487.26	369,240.51	72,940.30	3,309.93	0.74%
	Department: 0140 - Stormwater Total:	415,580.74	445,490.74	54,487.26	369,240.51	72,940.30	3,309.93	0.74%
Department: 0800 - Street								
Revenue								
R10 - Taxes - Sales		456,000.00	456,000.00	52,390.11	546,197.77	0.00	90,197.77	~8/.4I-
R15 - Taxes - Property		1,368,000.00	1,468,000.00	230,829.11	1,596,454.22	0.00	128,454.22	-8.75%
R60 - Miscellaneous Revenue		1,000.00	9,867.05	13,476.71	24,703.51	0.00	14,836.46	-150.36%
R62 - Intergovernmental Tsfrs		1,781,501.00	1,781,501.00	148,458.00	1,633,038.00	0.00	-148,463.00	8.33%
R64 - Reimbursement		725,000.00	725,000.00	0.00	223,456.34	0.00	-501,543.66	69.18%
R85 - Interest Revenue		775.00	775.00	0.00	0.00	0.00	-775.00	100.00%
	Revenue Surplus (Deficit):	4,332,276.00	4,441,143.05	445,153.93	4,023,849.84	0.00	-417,293.21	9.40%
Expense								
E01 - Personnel Expense		1,143,783.81	1,150,067.76	93,524.48	850,926.05	14,265.05	284,876.66	24.77%
E10 - Building & Grounds Exp		104,704.96	104,704.96	16,166.36	90,593.83	9,731.88	4,379.25	4.18%
E20 - Vehicle Expense		238,500.00	222,342.34	21,603.75	169,544.73	14,358.42	38,439.19	17.29%
E30 - Supply Expense		388,952.16	407,952.16	37,980.48	290,566.73	87,560.59	29,824.84	7.31%
E40 - Operations Expense		516,612.00	383,801.38	4,825.50	179,321.73	3,331.54	201,148.11	52.41%
E55 - Professional Services		330,500.04	353,357.02	38,466.95	277,263.59	54,724.28	21,369.15	6.05%
E60 - Miscellaneous Expense		22,285.00	22,285.00	8,003.13	64,741.34	0.00	-42,456.34	-190.52%
E80 - Fixed Assets		1,823,000.00	2,899,793.15	125,003.91	1,179,212.94	1,565,489.74	155,090.47	5.35%
E90 - Construction Projects		600,000.00	740,170.45	0.00	435,050.26	305,770.12	-649.93	-0.09%
	Expense Total:	5,168,337.97	6,284,474.22	345,574.56	3,537,221.20	2,055,231.62	692,021.40	11.01%
	Department: 0800 - Street Surplus (Deficit):	-836,061.97	-1,843,331.17	99,579.37	486,628.64	-2,055,231.62	274,728.19	14.90%
	Fund: 080 - Street Fund Surplus (Deficit):	-1,251,642.71	-2,288,821.91	45,092.11	117,388.13	-2,128,171.92	278,038.12	12.15%
Fund: 090 - Long Term Governmental Capital Asset Fund	al Asset Fund							
Department: UUUU - Administration Fxnense								
E80 - Fixed Assets		0.00	0.00	0.00	-502,947.79	0.00	502,947.79	0.00%
	Expense Total:	0.00	0.00	0.00	-502,947.79	0.00	502,947.79	0.00%
	Department: 0000 - Administration Total:	0.00	0.00	0.00	-502,947.79	0.00	502,947.79	0.00%

Page 64 of 72

Budget Report					Ř	For Fiscal: 2022 Period Ending: 11/30/2022	riod Ending: 11	/30/2022
Category		Original Total Budget	Current Total Budget	Period Activity	Fiscal Activity	Encumbrances	Variance Favorable Percent (Unfavorable) Remaining	Percent Remaining
Department: 0800 - Street Expense FRD - Fived Accets					1 269 01		1 260 01	300 O
	Expense Total:	0.00	0.00	00.0	1,269.01	0.00	-1,269.01	<b>0.00%</b>
	Department: 0800 - Street Total:	0.00	0.00	0.00	1,269.01	0.00	-1,269.01	0.00%
Fund: 090 Fund: 110 - Special Redemp - 2016 Bond	Fund: 090 - Long Term Governmental Capital Asset Fund Total: 016 Bond	0.00	0.00	0.00	-501,678.78	0.00	501,678.78	0.00%
Department: 0000 - Administration Expense E62 - Intergovernmental Tsfr		0.0	375,000.00	1,700,000.00	1,700,000.00	0.00	-1.325,000.00	-353.33%
)	Expense Total:	0.00	375,000.00	1,700,000.00	1,700,000.00	0.00	-1,325,000.00	-353.33%
	Department: 0000 - Administration Total:	0.00	375,000.00	1,700,000.00	1,700,000.00	0.00	-1,325,000.00	-353.33%
Department: 0100 - Administration Revenue								
R62 - Intergovernmental Tsfrs		375,000.00	1,001,000.00	1,799.28	1,698,345.73	0.00	697,345.73	-69.66%
R85 - Interest Revenue		0.00	0.00	2,833.28	9,384.30	0.00	9,384.30	0.00%
		375,000.00	1,001,000.00	4,632.56	1,707,730.03	0.00	706,730.03	-70.60%
	Department: 0100 - Administration Surplus (Deficit):	375,000.00	1,001,000.00	4,632.56	1,707,730.03	0.00	706,730.03	-70.60%
L.	Fund: 110 - Special Redemp - 2016 Bond Surplus (Deficit):	375,000.00	626,000.00	-1,695,367.44	7,730.03	0.00	-618,269.97	98.77%
Fund: 113 - Debt Service Reserve Fund Department: 0100 - Administration	7							
Revenue R85 - Interest Revenue	i	0.0	2,000.00	1,799.28	6,821.96	0.00	4,821.96	-241.10%
	Revenue Surplus (Deficit):	0.00	2,000.00	1,799.28	6,821.96	0.00	4,821.96	-241.10%
Expense E62 - Intergovernmental Tsfr	Expense Total:	0.00 0.00	2,000.00 <b>2,000.00</b>	1,799.28 1, <b>799.28</b>	6,821.96 <b>6,821.96</b>	0.00 0.00	-4,821.96 - <b>4,821.96</b>	-241.10% - <b>241.10</b> %
	Department: 0100 - Administration Surplus (Deficit):	0.00	00.0	0.00	0.00	0.00	0.00	0.00%
4	Fund: 113 - Debt Service Reserve Fund Surplus (Deficit):	0.00	0.00	0.00	0.00	0.00	0.00	0.00%
Fund: 114 - 2016 Bond Fund Department: 0000 - Administration Revenue								
R62 - Intergovernmental I strs	Revenue Surplus (Deficit):	0.00	375,000.00 375,000.00	1,700,000.00 1.700.000.00	1,700,000.00	0.00	1,325,000.00	-353.33% -253 23%
Fxnense								
E72 - Bond Expense		700,950.00	1,346,950.00	00.0	1,346,834.38	0.00	115.62	0.01%

Page 65 of 72

							(aniana)	
		Original	Current	Period	Fiscal	Case internet	Favorable	Percent
Category		Total Budget	lotal Budget	ACTIVITY	ACTIVITY			2 minipilità
E85 • Interest Expense	1	778,975.00	778,975.00	0:00	0.00	0.00	778,975.00	100.00%
	Expense Total:	1,479,925.00	2,125,925.00	0.00	1,346,834.38	0.00	779,090.62	36.65%
	Department: 0000 - Administration Surplus (Deficit):	-1,479,925.00	-1,750,925.00	1,700,000.00	353,165.62	0.00	2,104,090.62	120.17%
Department: 0100 - Administration								
Revenue			00016800	770 017 AE	70 790 750 C	000	-118 203 06	3.98%
R10 - Taxes - Sales	Pavanua Surahus (Daficit).	2,969,168.00	2,303,108.00	270.817.45	2.850.964.94	0.00	-118,203.06	3.98%
	Derester of the Administration Europe (Deficity)	2,000 168 M	7 969 168 00	270 R17 45	2.850.964.94	0.00	-118.203.06	3.98%
	Department: DTDD - Aumminen and Darpias (Demark).							
Department: 0400 - Parks								
Revenue Doc - Interact Docorrie		00.0	0.00	2,424,94	6,979.33	0.0	6,979.33	0.00%
	Revenue Surplus (Deficit):	0.00	0.00	2,424.94	6,979.33	0.00	6,979.33	0.00%
Expense			00 000 110	000			77 663 316 1	351 07%
E62 - Intergovernmental Tsfr		3/5,000.00	3/5,000.00		1 691 573 77		-1 316 523 77	-351.07%
				8	11.03047.0047	2012		
	Department: 0400 - Parks Surplus (Deficit):	-375,000.00	-375,000.00	2,424.94	-1,684,544.44	00.0	-1,309,544.44	-349.21%
	Fund: 114 - 2016 Bond Fund Surplus (Deficit):	1,114,243.00	843,243.00	1,973,242.39	1,519,586.12	00'0	676,343.12	-80.21%
Fund: 167 - 2022 Amend 78								
Department: 0100 - Administration								
Revenue		000	075 000 01		401 677 62		-573,372,39	56.58%
KIU - Laxes - Sales	Revenue Surplus (Deficit):	0.00	925,000.01	0.00	401,677.62	0.00	-523,322.39	56.58%
	Department: 0100 - Administration Surplus (Deficit):	0.00	925,000.01	0.00	401,677.62	0.00	-523,322.39	56.58%
	Fund: 167 - 2022 Amend 78 Surplus (Deficit):	0.00	925,000.01	0.00	401,677.62	0.00	-523,322.39	56.58%
Fund: 185 - Street Bond 2016 DS								
Department: 0800 - Street								
Revenue							E7 E01 E4	7010
R62 - Intergovernmental Tsfrs		649,UUU.2U	649,000.20	12.00/.00 77.0FC	00.004,150 7 1 1 5 5 5 0	200	1 756 58	2000 2000
R85 - Interest Revenue		DO:D	0.00	CC.2/5	00.002/1	000		0 200
	Revenue Surplus (Deficit):	649,000.20	649,000.20	54,166.52	592,665.14	0.00	-56,335.06	8.68%
Expense		101 000	20 001 76	CC C0	02 010 023		91 37	0.01%
E72 - Bond Expense		0/.TAC/600	0/ TOC'CCD				01 27	0.01%
	Expense Total:	639,501.76	639,501.76	83.33	639,410.39	0.00	10'TE	%T0.0
	Department: 0800 - Street Surplus (Deficit):	9,498.44	9,498.44	54,083.19	-46,745.25	0.00	-56,243.69	592.14%
	Eural: 195 - Street Board 2016 DS Sumplus (Deficit):	9 498 44	9,498,44	54.083.19	-46.745.25	0.00	-56,243.69	592.14%

Page 66 of 72

Budget Report					ч	For Fiscal: 2022 Period Ending: 11/30/2022	riod Ending: 11,	30/2022
Category		Original Total Budget	Current Total Budget	Period Activity	Fiscal Activity	Encumbrances	Variance Favorable Percent (Unfavorable) Remaining	Percent ternaining
Fund: 186 - Street Bond 2016 DSR Department: 0800 - Street Revenue RRS - Interest Revenue				684.83	2 600 43		54 AAA	
	Revenue Surplus (Deficit):	0.00	0.00	684.83	2,600.43	0.00	2,600.43	0.00%
Expense E62 - Intergovernmental Tsfr		0.0	0.00	0.00	5.74	0.00	-5.74	%000
)	Expense Total:	0.00	0.00	0.00	5.74	0.00	-5.74	0.00%
	Department: 0800 - Street Surplus (Deficit):	0.00	0.00	684.83	2,594.69	00.0	2,594.69	0.00%
	Fund: 186 - Street Bond 2016 DSR Surplus (Deficit):	0.00	0.00	684.83	2,594.69	0.00	2,594.69	0.00%
Fund: 187 - 2016 Street Construction Fund Department: 0800 - Street Revenue	7							
R85 - Interest Revenue		00.0	0.00	12,298.13	50,808.95	0.00	50,808.95	0.00%
Expense F90 - Construction Projects	Kevenue surplus (Denicit):	0.00 2 000 000 00		12,298.13 83 861 87	<b>c2.808,0c</b> 81 A5A 777 5	<b>000</b>	50,808.95	0.00%
	Expense Total:	2,000,000.00	2,000,000.00	83,861.82	2,727,656.18	0.00	-727,656.18	-36.38%
	Department: 0800 - Street Surplus (Deficit):	-2,000,000.00	-2,000,000.00	-71,563.69	-2,676,847.23	00.0	-676,847.23	-33.84%
Fund: 18	Fund: 187 - 2016 Street Construction Fund Surplus (Deficit):	-2,000,000.00	-2,000,000.00	-71,563.69	-2,676,847.23	0.00	-676,847.23	-33.84%
Fund: 500 - Water Fund Department: 0140 - Stormwater Revenue								
R50 - Sale of Services	I	308,000.00	308,000.00	26,734.00	287,732.89	0.00	-20,267.11	6.58%
	Revenue Surplus (Deficit):	308,000.00	308,000.00	26,734.00	287,732.89	0.00	-20,267.11	6.58%
Expense E62 - Intergovernmental Tsfr		308,000.00	308,000.00	24,105.00	284,107.79	0.0	23,892.21	7.76%
	Expense Total:	308,000.00	308,000.00	24,105.00	284,107.79	0.00	23,892.21	7.76%
	Department: 0140 - Stormwater Surplus (Deficit):	0.00	0.00	2,629.00	3,625.10	0.00	3,625.10	0.00%
Department: 0900 - Water Revenue								
R50 - Sale of Services		4,814,498.00	4,814,498.00	386,027.08	4,230,586.59	0.00	-583,911.41	12.13%
R60 - Miscellaneous Revenue R62 - Intergovernmental Tefre		0.00	9,500.00 3 500.000 00	2,002,325.49 21 846.00	2,085,197.72 3 516 670 00	0.00	2,075,697.72 21,849.45% 15 570 00 0 40%	1,849.45% 0.4ew
	Revenue Surplus (Deficit):	4,814,498.00	8,323,998.00	2,410,198.57	9,832,454.31	0.00	1,508,456.31	-18.12%
Expense								
E01 - Personnel Expense E10 - Building & Grounds Exp		00.0	1,008,212.52 140,777.12	96,386.52 21,246.83	894,017.61 95.286.17	14,232.81 194.27	99,962.10 45.296.68	9.91% 32.18%

Page 67 of 72

Budget Report					Б	r Fiscal: 2022 Pe	For Fiscal: 2022 Period Ending: 11/30/2022	30/2022
		Original Total Budget	Current Total Budget	Period Activity	Fiscal Activity	Encumbrances	Variance Favorable (Unfavorable) R	Percent Remaining
		000	124.428.43	42,883,30	117,829.76	5,959.79	638.88	0.51%
EZU - VENILUE EXPENSE EZO - Sunalu Evanara		0.00	1,835,723.96	242,632.70	1,339,043.19	148,328.25	348,352.52	18.98%
E40 - Operations Expense		66,000.00	501,372.00	85,243.66	475,088.87	6,646.00	19,637.13	3.92%
E55 - Professional Services		0.00	108,406.08	14,407.54	77,423.39	46,448.58	-15,465.89	-14.27%
E60 - Miscellaneous Expense		1,000.00	54,430.00	16,880.58	80,541.02	0.00	-26,111.02	-47.97%
E62 - Intergovernmental Tsfr		3,535,000.00	3,632,000.00	74,228.23	3,421,626.03	0.00	210,373.97	5.79%
E72 - Bond Expense		0.00	48,999.96	7,252.91	41,041.18	0.00	7,958.78	16.24%
E80 • Fixed Assets		0.00	1,133,078.75	63,432.00	466,230.11	84,116.50	582,732.14	51.43%
E85 - Interest Expense		0.00	180,665.00	13,741.03	76,438.30	0.00	104,226.70	57.69%
	Expense Total:	3,602,000.00	8,768,093.82	678,335.30	7,084,565.63	305,926.20	1,377,601.99	15.71%
	Department: 0900 - Water Surplus (Deficit):	1,212,498.00	-444,095.82	1,731,863.27	2,747,888.68	-305,926.20	2,886,058.30	649.87%
Department: 0950 - Wastewater								
Revenue Pro Cala of Consistent		5 577 537.00	5.577.537.00	-500,308,68	3,882,316.09	0.00	-1,695,220.91	30.39%
RSO - Sale OJ Services REO - Miscellaneous Revenue		50,100.00	50,100.00	2,000.00	56,894.75	0.00	6,794.75	-13.56%
	Revenue Surplus (Deficit):	5,627,637.00	5,627,637.00	-498,308.68	3,939,210.84	0.00	-1,688,426.16	30.00%
Expense FAO - Miscellaneous Expense		0.00	96,000.00	-93,901.98	0.00	0.00	96,000.00	100.00%
F62 - Interpovernmental Tsfr		4,114,000.00	4,114,000.00	12,000.00	3,793,464.00	0.00	320,536.00	7.79%
	Expense Total:	4,114,000.00	4,210,000.00	-81,901.98	3,793,464.00	0.00	416,536.00	9.89%
	Department: 0950 - Wastewater Surplus (Deficit):	1,513,637.00	1,417,637.00	-416,406.70	145,746.84	0.00	-1,271,890.16	89.72%
	Fund: 500 - Water Fund Surplus (Deficit):	2,726,135.00	973,541.18	1,318,085.57	2,897,260.62	-305,926.20	1,617,793.24	-166.18%
Fund: 510 - Wastewater Fund Department: 0900 - Water								
Expense							1	
E10 - Building & Grounds Exp		8,460.00	0.00	-123.00	0.00	0.00	00.0	0.00%
E20 - Vehicle Expense		54,000.00	0.00	-4,593.76	0.00	0.00	0.00	0.00%
E30 - Supply Expense		1,468,524.00	0.00	-111,439.00	0.00	0.00	0.00	0.00%
E40 - Operations Expense		45,000.00	0.00	0.00	0.00	0.00	0.00	0.00%
E62 - Intergovernmental Tsfr		97,000.00	0.00	-30,860.13	0.00	0.00	0.00	0.00%
E72 - Bond Expense		48,999.96	0.00	-3,694.39	0.00		8.0	%0000
E85 - Interest Expense		180,665.00	0.00	-6,921.46	00°0			%0000
	Expense Lotal:	1,5U2,048.90	0.00	6/'TCO'/CT-	<b>6</b> .0			
	Department: 0900 - Water Total:	1,902,648.96	0.00	-157,631.74	0.00	0.00	0.00	0.00%
Department: 0950 - Wastewater								
Revenue		00.0	0.0	923,774.98	1,118,837.14	0.00	1,118,837.14	0.00%
R62 - Intergovernmental Tsfrs		4,064,000.00	4,064,000.00	0.00	3,475,000.00	0.00	-589,000.00	14.49%
00	Revenue Surplus (Deficit):	4,064,000.00	4,064,000.00	923,774.98	4,593,837.14	0.00	529,837.14	-13.04%

Page 68 of 72

Budget Report					Fc	For Fiscal: 2022 Period Ending: 11/30/2022	riod Ending: 11	/30/2022
Category		Original Total Budget	Current Total Budget	Period Activity	Fiscal Activity	Encumbrances	Variance Favorable Percent (Unfavorable) Remaining	Percent Remaining
Expense								
E01 - Personnel Expense		1,934,051.26	1,934,857.51	134,710.40	1,292,239.20	16,571.59	626,046.72	32.36%
E10 - Building & Grounds Exp		620,232.08	620,232.08	188,014.96	655,201.13	205.05	-35,174.10	-5.67%
E20 - Vehicle Expense		161,868.00	161,836.61	15,003.80	142,333.25	14,917.70	4,585.66	2.83%
E30 - Supply Expense		747,264.96	731,658.61	43,451.71	510,893.57	140,522.62	80,242.42	10.97%
E40 - Operations Expense		374,144.00	224,144.00	2,812.23	40,798.87	2,066.25	181,278.88	80.88%
E55 - Professional Services		89,500.00	89,500.00	9,639.93	91,193.34	12,449.20	-14,142.54	-15.80%
E60 - Miscellaneous Expense		66,060.00	66,060.00	8,003.12	62,534.39	0.00	3,525.61	5.34%
E62 - Intergovernmental Tsfr		120,000.00	120,000.00	0.00	99,693.77	0.00	20,306.23	16.92%
E72 - Bond Expense		66,999.96	66,999.96	4,792.88	55,174.84	0.00	11,825.12	17.65%
E80 - Fixed Assets		5,972,950.00	4,071,280.86	255,766.59	718,731.41	1,253,815.33	2,098,734.12	51.55%
E85 - Interest Expense	1	226,808.00	226,808.00	7,745.34	87,038.59	0.00	139,769.41	61.62%
	Expense Total:	10,379,878.26	8,313,377.63	669,940.96	3,755,832.36	1,440,547.74	3,116,997.53	37.49%
	Department: 0950 - Wastewater Surplus (Deficit):	-6,315,878.26	-4,249,377.63	253,834.02	838,004.78	-1,440,547.74	3,646,834.67	85.82%
	Fund: 510 - Wastewater Fund Surplus (Deficit):	-8,218,527.22	-4,249,377.63	411,465.76	838,004.78	-1,440,547.74	3,646,834.67	85.82%
Fund: 515 - Stormwater Utility Fund Department: 0140 - Stormwater								
Revenue								
R60 - Miscellaneous Revenue		0.00	0.00	247,355.27	247,355.27	0.00	247,355.27	0.00%
R62 - Intergovernmental Tsfrs		308,000.00	808,000.00	-56,429.00	208,823.79	0.00	-599,176.21	74.16%
R64 - Reimbursement		0.00	150,000.00	0.00	150,000.00	0.00	0.00	0.00%
R85 - Interest Revenue		0.00	00.0	5.34	58.79	0.00	58.79	0.00%
	Revenue Surplus (Deficit):	308,000.00	958,000.00	190,931.61	606,237.85	0.00	-351,762.15	36.72%
Expense								
E80 - Fixed Assets	I	684,000.00	1,593,446.43	0.00	353,369.31	1,653,322.25	-413,245.13	-25.93%
	Éxpense Total:	684,000.00	1,593,446.43	0.00	353,369.31	1,653,322.25	-413,245.13	-25.93%
	Department: 0140 - Stormwater Surplus (Deficit):	-376,000.00	-635,446.43	190,931.61	252,868.54	-1,653,322.25	-765,007.28	-120.39%
	Fund: 515 - Stormwater Utility Fund Surplus (Deficit):	-376,000.00	-635,446.43	190,931.61	252,868.54	-1,653,322.25	-765,007.28	-120.39%
Fund: 525 - Depreciation - WW								
Ucpartment, 0000 - wastewater Revenue								
R60 - Miscellaneous Revenue		0.00	0.00	79,270.69	79,270.69	0.00	79,270.69	0.00%
R62 - Intergovernmental Tsfrs		217,000.00	217,000.00	-54,376.59	176,371.11	0.00	-40,628.89	18.72%
	Revenue Surplus (Deficit):	217,000.00	217,000.00	24,894.10	255,641.80	0.00	38,641.80	-17.81%
	Department: 0950 - Wastewater Surplus (Deficit):	217,000.00	217,000.00	24,894.10	255,641.80	0.00	38,641.80	-17.81%
	Fund: 525 - Depreciation - WW Surplus (Deficit):	217,000.00	217,000.00	24,894.10	255,641.80	0.00	38,641.80	-17.81%

MX 25:35:9:2202/8/21

Page 69 of 72

Budget Report					Å	For Fiscal: 2022 Period Ending: 11/30/2022	eriod Ending: 11	/30/2022
Category		Original Total Budget	Current Total Budget	Period Activity	Fiscal Activity	Encumbrances	Variance Favorable Percent (Unfavorable) Remaining	Percent Remaining
Fund: 535 - Sub-Div Impact WW Department: 0950 - Wastewater								
Revenue R85 - Interest Revenue		0.00	0.00	0.0	1.76	0.00	1.76	0.00%
	Revenue Surplus (Deficit):	0.00	0.00	0.00	1.76	0.00	1.76	0.00%
	Department: 0950 - Wastewater Surplus (Deficit):	0.00	0.00	0.00	1.76	0.00	1.76	0.00%
	Fund: 535 - Sub-Div Impact WW Surplus (Deficit):	0.00	0.00	0.00	1.76	0.00	1.76	0.00%
Fund: 550 - Impact - Water Department: 0900 - Water								
Revenue 200 - Licenses Permits & Fees		0.00	0.00	25,074.00	25,074.00	0.00	25,074.00	0.00%
R62 - Intergovernmental Tsfrs		35,000.00	35,000.00	-1,350.00	32,268.00 15 55	0.00	-2,732.00	7.81%
R85 - Interest Revenue	Revenue Surplus (Deficit):	35,000.00	35,000.00	23,724.00	57,357.66	0.00	22,357.66	-63.88%
	Department: 0900 - Water Surplus (Deficit):	35,000.00	35,000.00	23,724.00	57,357.66	0.00	22,357.66	-63.88%
	Fund: 550 - Impact - Water Surplus (Deficit):	35,000.00	35,000.00	23,724.00	57,357.66	0.00	22,357.66	-63.88%
Fund: 555 - Impact - WW Department: 0950 - Wastewater								
Revenue P30 Timmer Dormite & East		00.0	0.00	18,500.00	18,500.00	0.00	18,500.00	0.00%
R62 - Intergovernmental Tsfrs		50,000.00	50,000.00	-6,500.00	33,300.00	0.00	-16,700.00	33.40%
R85 - Interest Revenue		0.00	0.00	0.00	18.64	0.00	1 010 64	3 64%
	Revenue Surplus (Deficit):	50,000.00	50,000.00	12,000.00	51,818.64	0.0	40.0T0'T	
	Department: 0950 - Wastewater Surplus (Deficit):	50,000.00	50,000.00	12,000.00	51,818.64	0.00	1,818.64	
	Fund: 555 - Impact - WW Surplus (Deficit):	50,000.00	50,000.00	12,000.00	51,818.64	0.00	1,818.64	-3.64%
Fund: 560 - Salem Royalty Department: 0900 - Water								
kevenue R85 - Interest Revenue		0.00	0.00	0.00	1.79	0.00	1.79	0.00%
	Revenue Surplus (Deficit):	0:00	0.00	0.00	1.79	0.00	1.79	0.00%
Expense E62 - Intergovernmental Tsfr		0.00	0.00	0.00	43,155.30	0.00	-43,155.30	0.00%
)	Expense Total:	0.00	0.00	0.00	43,155.30	0.00	-43,155.30	0.00%
	Department: 0900 - Water Surplus (Deficit):	0.00	0.00	0.00	-43,153.51	0.00	-43,153.51	0.00%
	Fund: 560 - Salem Royalty Surplus (Deficit):	0.00	0.00	0.00	-43,153.51	0.00	-43,153.51	0.00%

Budget Report				Ť	For Fiscal: 2022 Period Ending: 11/30/2022	riod Ending: 11	/30/2022
Category	Original Total Budget	Current Total Budget	Period Activity	Fiscal Activity	Encumbrances	Variance Favorable (Unfavorable)	Percent Remaining
Fund: 604 - W/WW Ref Rev 2017 Bd Fr Department: 0000 - Administration							
kevenue R62 - Intergovernmental Tsfrs	575,000.00	575,000.00	51,509.69	526,630.92	0.00	-48,369.08	8.41%
R85 - Interest Revenue	0.00	00.0	703.35	2,371.75	0.00	2,371.75	0.00%
Revenue Surplus (Deficit):	575,000.00	575,000.00	52,213.04	529,002.67	0.00	-45,997.33	8.00%
Expense E62 - Intergovernmental Tsfr	575,000.00	575,000.00	00.0	50,558.13	0.00	524,441.87	91.21%
E72 - Bond Expense	2,000.04	2,000.04	166.67	1,833.37	0.00	166.67	8.33%
Expense Total:	577,000.04	577,000.04	166.67	52,391.50	0.00	524,608.54	90.92%
Department: 0000 - Administration Surplus (Deficit):	-2,000.04	-2,000.04	52,046.37	476,611.17	0.00	478,611.21 23,930.08%	3,930.08%
Fund: 604 - W/WW Ref Rev 2017 Bd Fr Surplus (Deficit):	-2,000.04	-2,000.04	52,046.37	476,611.17	0.00	478,611.21 23,930.08%	3,930.08%
Fund: 606 - W/WW Ref Rev Bonds 2017 DSR Department: 0000 - Administration							
kevenue R85 - Interest Revenue	0.0	0.00	552.97	2.099.73	00.0	5 000 0	%UU U
Revenue Surplus (Deficit):	0.00	0.00	552.97	2,099.73	0.00	2,099.73	0.00%
Department: 0000 - Administration Surplus (Deficit):	0.00	0.00	552.97	2,099.73	0.00	2,099.73	0.00%
Fund: 606 - W/WW Ref Rev Bonds 2017 DSR Surplus (Deficit):	0.00	0.00	552.97	2,099.73	0.00	2,099.73	0.00%
Fund: 700 - A/P Tax Commission Department: 0150 - A/P Tax Commission Revenue							
R85 - Interest Revenue	0.00	0.00	143.86	1,070.49	0.00	1,070.49	0.00%
Revenue Surplus (Deficit):	0.00	00.00	143.86	1,070.49	0.00	1,070.49	0.00%
Expense E60 - Miscellaneous Expense	232,000,00	232 000 00				טט טטט כבכ	100 00%
Expense Total:	232,000.00	232,000.00	0.00	0.00	0.00	232,000.00	100.00%
Department: 0150 - A/P Tax Commission Surplus (Deficit):	-232,000.00	-232,000.00	143.86	1,070.49	00.0	233,070.49	100.46%
Fund: 700 - A/P Tax Commission Surplus (Deficit):	-232,000.00	-232,000.00	143.86	1,070.49	0.00	233,070.49	100.46%
Report Surplus (Deficit):	-6,905,602.19	-8,628,575.47	2,633,444.99	5,563,617.06	-6,304,883.68	7,887,308.85	91.41%

Variance Favorable (Unfavorable)	1,649,726.05	258,435.13	26,055,052	256,399.32	480,369.99	8,403.02	3,190.99	16,279.92	32,296.51	14,499.95	96,869.20	7,630.88	-19,387.56	2.67	2.12	278,038.12	501,678.78	-618,269.97	0.00	676,343.12	-523,322.39	-56,243.69	2,594.69	-676,847.23	1,617,793.24	3,646,834.67	-765,007.28	38,641.80	1.76	22,357.66	1,818.64	-43,153.51	478,611.21	2,099.73	233,070.49	7,887,308.85
Encumbrances	-701,091.70	0.00	-14,583.34	0.00	0.00	00.00	0.00	-4,063.88	0.00	-37,576.65	0.00	0.00	-19,600.00	0.00	0.00	-2,128,171.92	0.00	00.00	000	0.00	0.00	0.00	00:0	00:0	-305,926.20	-1,440,547.74	-1,653,322.25	0.00	0.00	0.00	0.00	0.00	0.00	0.00	0.00	-6,304,883.68
Fiscal Activity	-404,030.14	258,685.13	716,433.96	257,099.32	-45,630.01	5,908.02	3,090.99	9,789.80	32,326.51	8,471.60	96,969.20	7,630.88	222.44	2.67	2.12	117,388.13	501,678.78	7,730.03	0.00	1,519,586.12	401,677.62	-46,745.25	2,594.69	-2,676,847.23	2,897,260.62	838,004.78	252,868.54	255,641.80	1.76	57,357.66	51,818.64	-43,153.51	476,611.17	2,099.73	1,070.49	5,563,617.06
Period Activity	150,754.08	46,773.91	18,458.30	46,774.91	8,113.38	0.00	0.00	-420.26	5,846.36	-2,279.48	17,540.09	1,342.64	525.00	0.24	0.19	45,092.11	0.00	-1,695,367.44	0.00	1,973,242.39	0.00	54,083.19	684.83	-71,563.69	1,318,085.57	411,465.76	190,931.61	24,894.10	00.0	23,724.00	12,000.00	00.0	52,046.37	552.97	143.86	2,633,444.99
Current Total Budget	-2,754,847.89	250.00	436,299.80	700.00	-526,000.00	-2,495.00	-100.00	-10,554.00	30.00	-43,605.00	100.00	0.00	10.00	0.00	0.00	-2,288,821.91	0.00	626,000.00	0.00	843,243.00	925,000.01	9,498.44	0.00	-2,000,000.00	973,541.18	-4,249,377.63	-635,446.43	217,000.00	0.00	35,000.00	50,000.00	0.00	-2,000.04	0.00	-232,000.00	-8,628,575.47
Original Total Budget	197,055.54	250.00	506,299.80	700.00	00.0	-2,495.00	-100.00	-10,554.00	30.00	-43,605.00	100.00	0.00	10.00	0.00	0.0	-1,251,642.71	0.00	375,000.00	0.00	1,114,243.00	0.00	9,498.44	0.00	-2,000,000.00	2,726,135.00	-8,218,527.22	-376,000.00	217,000.00	0.00	35,000.00	50,000.00	0.00	-2,000.04	0.00	-232,000.00	-6,905,602.19
Fund	001 - General Fund	002 - Sales Tax Fund	003 - Franchise Fees Fund	005 - Designated Tax Fund	007 - Investment Account	020 - Animal Control Donation	030 - Act 1256 of 1995 Court	031 - Act 1809 of 2001 Court Aut	045 - Park 1/8 SalesTax O & M	051 - Act 833 of 1991 Fire	055 - Fire 3/8 SalesTax	061 - Act 918 of 1983 Police	062 - Act 988 of 1991 Emerg Veh	066 - Federal Drug Control	068 - State Drug Control	080 - Street Fund	090 - Long Term Governmental C	110 - Special Redemp - 2016 Bon	113 - Debt Service Reserve Fund	114 - 2016 Bond Fund	167 - 2022 Amend 78	185 - Street Bond 2016 DS	186 - Street Bond 2016 DSR	187 - 2016 Street Construction Fi	500 - Water Fund	510 - Wastewater Fund	515 - Stormwater Utility Fund	525 - Depreciation - WW	535 - Sub-Div Impact WW	550 - Impact - Water	555 - Impact - WW	560 - Salem Royalty	604 - W/WW Ref Rev 2017 Bd Fr	606 - W/WW Ref Rev Bonds 201	700 - A/P Tax Commission	Report Surplus (Deficit):

For Fiscal: 2022 Period Ending: 11/30/2022 **Fund Summary** 

Budget Report

12/8/2022 9:35:32 AM

#### RESOLUTION NO. 2022

#### A RESOLUTION PROVIDING FOR THE ADOPTION OF AN AMENDED BUDGET FOR THE CITY OF BRYANT FOR THE TWELVE MONTH PERIOD BEGINNING JANUARY 1, 2022 AND ENDING DECEMBER 31, 2022

WHEREAS, the City of Bryant, Arkansas adopted a budget for The City of Bryant on December 14, 2021, recorded as Resolution 2021-32, and

WHEREAS, the City of Bryant, Arkansas, desires to amend said Budget for Fiscal Year 2022 as attached.

#### NOW, THEREFORE, BE IT RESOLVED BY THE CITY COUNCIL OF BRYANT, ARKANSAS THAT:

Section This resolution (with attachment) shall be known as the amended budget resolution for the City of Bryant,Arkansas, for the twelve (12) month period beginning January 1, 2022 and ending December 31, 2022.

1.	Arkansas, for the twelve (12) month	period beginning January 1, 2022 and e	nding Deo
٠	General Fund	356,190.00	
٠	Utility Funds Water and WW	8,000.00	
٠	Stormwater Fund	1,000,000.00	
٠	Others including Salem Water 560	497,763.30	

Section The amended city budget for the calendar year 2022 is hereby amended and adopted to read as attached. 2.

#### PASSED AND APPROVED this 13th day of December, 2022.

APPROVED:

ATTEST:

Allen E. Scott, Mayor

Mark Smith, City Clerk

Number	Account	Account Name	Budget Code	Before Adjustment	Adjustment	After Adjustment	Description	Period
BA0000015	001-0100-5300	Supplies - Office	2022 Original	6500	2700	9200	Copy Paper and West Rock Coffee	Annual
3A0000015	001-0100-5480	Dues & Subscriptions	2022 Original	63800	1000	64800	Dues increase	Annual
A0000015	001-0160-5060	Travel & Training Expense	2022 Original	5000	-2550	2450	Reclass	Annual
A0000015	001-0160-5116	Communication Exp - Cellular	2022 Original	1800	550	2350	Reclass	Annual
A0000015	001-0160-5200	Fuel Expense	2022 Original	10400	1000	11400	Reclass	Annual
A0000015	001-0160-5808	Fixed Assets - Vehicles	2022 Original	12960	1000	13960	Reclass	Annual
A0000015	001-0200-5480	Dues & Subscriptions	2022 Original	12825	-2600	10225	Reclass	Annual
A0000015	001-0200-5840	Principal on Loans	2022 Original	4800	2300	7100	Reclass	Annual
A0000015	001-0200-5850	Interest Expense	2022 Original	500	300	800	Reclass	Annual
A0000015	001-0400-4900	Sale of Fixed Assets	2022 Original	0	-2120	-2120	Sold items	Annual
A0000015	001-0400-5120	Insurance - Property	2022 Original	1526	1700	3226	Insurance increase	Annual
A0000015	001-0400-5200	Fuel Expense	2022 Original	15000	5000	20000	Fuel	Annual
A0000015	001-0400-5586	Prof Services - Other	2022 Original	30550	3000		Prof Services	Annual
A0000015	001-0400-5808	Fixed Assets - Vehicles	2022 Original	8000	2400	10400	Vehicles	Annual
A0000015	001-0400-5840	Principal for Loans	2022 Original	93993.08	11000	104993.08	Principal on Amend 78 Debt	Annual
A0000015	001-0400-5850	Interest Expense	2022 Original	4538.88	400	4938.88	Interest on Amend 78 Debt and Veh	Annual
A0000015	001-0410-5020	FICA Expense	2022 Original	1759.5	600		Tyler change to Payroll	Annual
A0000015	001-0410-5022	Unemployment Expense	2022 Original	0	10		Tyler change to Payroll	Annual
A0000015	001-0410-5105	Repairs & Maint - Pool	2022 Original	5000	7000	12000	Mills Pool	Annual
A0000015	001-0420-5816	Fixed Assets - Infrastructure	2022 Original	344500	7300	351800	Sign at Park	Annual
A0000015	001-0430-5001	Part Time Labor	2022 Original	185000	9000	194000	Part Time labor	Annual
A0000015	001-0430-5105	Repairs & Maint - Pool	2022 Original	55000	100000	155000	Bishop Pool	Annual
A0000015	001-0430-5110	Utilities - Electric	2022 Original	245000	19000	264000	Electricity	Annual
A0000015	001-0430-5111	Utilities - Gas	2022 Original	38000	15000	53000	Gas	Annual
A0000015	001-0430-5810	Fixed Assets - Equipment	2022 Original	0	3200	3200	Bishop Equipment	Annual
A0000015	001-0430-5816	Fixed Assets - Infrastructure	2022 Original	66225	28000	94225	Bishop Infrastructure	Annual
A0000015	001-0440-5816	Fixed Assets - Infrastructure	2022 Original	0	142000	142000	Alcoa Infrastructure	Annual
A0000015	001-0500-5200	Fuel Expense	2022 Original	36000	5000	41000	Reclass	Annual
A0000015	001-0500-5604	Hardware - New & Renewals	2022 Original	11100	-8000	3100	Reclass	Annual
3A0000015	001-0500-5808	Fixed Assets - Vehicles	2022 Original	3125	3000	6125	Reclass	Annual
BA0000015	001-0630-5500	K9 Training	2022 Original	5500	400	5900	Reclass	Annual
3A0000015	001-0630-5592	Prof Services - Veterinarian	2022 Original	3000	-400	2600	Reclass	Annual
A0000015	007-0100-5626	Xfer to Other	2022 Original	500000	-500000	C	Investments on hold til 2023	Annual
3A0000015	062-0600-5420	Act 988 Expense	2022 Original	12000	13000	25000	K9 purchased	Annual
3A0000015	080-0140-5210	Service & Repair - Vehicle	2022 Original	10000	14000	24000	Reclass	Annual
3A0000015	080-0800-5210	Service & Repair - Vehicle	2022 Original	115587.27	-14000	101587.27	Reclass	Annual
A0000015	080-0800-5828	Projects	2022 Original	1331681.42	-1000	1330681.42	Reclass	Annual
3A0000015	080-0800-5910	Projects - Overlays	2022 Original	740170.45	1000	741170.45	5 Reclass	Annual
3A0000015	113-0100-4850	Interest Revenue	2022 Original	-2000	-4000	-6000	) Bond	Annual
3A0000015	113-0100-5626	Xfer to other fund	2022 Original	2000	4000	6000	Bond	Annual
3A0000015	114-0000-4623	Xfer from Other Fund	2022 Original	-375000	-375000	-750000	) Bond	Annual
3A0000015	114-0400-5626	Xfer to other fund	2022 Original	375000	1316600	1691600	) Bond	Annual
3A0000015	186-0800-5626	Xfer to Other	2022 Original	0	10	10	Bond	Annual
3A0000015	500-0900-5322	Supplies - Operating	2022 Original	265700	-16000	249700	) Reclass	Annual
3A0000015	500-0900-5586	Prof Services - Other	2022 Original	82362.08	16000		Reclass	Annual
3A0000015	500-0950-5600	Miscellaneous Expense	2022 Original	96000	-91000		Misc for Water Reclass	Annual
BA0000015	510-0950-5110	Utilities - Electric	2022 Original	348000	50000		Electricity	Annual
3A0000015	510-0950-5112	Utilities - Water	2022 Original	84300	28000		) Water	Annual
BA0000015	510-0950-5586	Prof Services - Other	2022 Original	69600	21000	90600	Prof Services	Annual
BA0000015	515-0140-4623	Xfer from Other Fund	2022 Original	-500000	500000	(	Investments on hold til 2023	Annual
BA0000015	515-0140-5816	Fixed Assets - Infrastructure	2022 Original	1593446.43	500000	2093446.43	3 ARPA Money already approved	Annual
BA0000015	560-0900-5624	Xfer to Water	2022 Original	0	43153.3	43153.3	3 Ending Salem Account	Annual
otais.								
					\$1,861,953.30			
	OF BRI	General Fund Total s		1,271,402.46	356,190.00	1,627,592.46		



		\$1,861,953.30	
General Fund Total s	1,271,402.46	356,190.00	1,627,592.46
Street Fund Totals	2,197,439.14	0.00	2,197,439.14
Water/WW Fund Total s	945,962.08	8,000.00	953,962.08
Storm Fund Totals	1,093,446.43	1,000,000.00	2,093,446.43
Other Funds	512,000.00	497,763.30	1,009,763.30
Total	6,020,250.11	1,861,953.30	7,882,203.41

# 2023 ANNUAL BUDGET

# City of Bryant State of Arkansas





Community Art by Aaron Hardin located at Reynolds Road and Sullivan Drive

Cover Page	1
Table of Contents	2
Local History	3
At A Glance	4
Budget Highlights	5
City Facilities	6
Census Data of Bryant, Arkansas	7-8
Letter of Transmittal	9-10
Adding Transparency to the Budget Process	11-12
Budget and Process Timeline	13
Budget/City Strategic Focus Areas	14
Adopting Resolution	15
GFOA Distinguished Budget Presentation Award	16
City Organization Chart	17-19
Policies for Debt and Capital and Auditing and Accounting	20-21
Fund Structure Organization Chart and Description	22-25
Summary of 2019-2022 and Category Totals for Major Funds with Pie Charts	26-27
Total Revenues and Expenses with Pie Charts	28-30
Summary of City's Debt, Governmental and Business Type	31-33
HR, Personnel, and JESAP Overview	34
Full Time Equivalent Budgeted Employees by Function/Program	35
Education and Certification Pay Budgeted by Function/Program	36
Performance Measures by Department/Focus Areas	37-38
Governmental Funds	39
Elected Officials - Mayor, City Clerk and City Attorney	40-41
Human Resources	42
Finance	43
Information Technology	44
Engineering	45
Administration Budget Numbers	46
Community Development	47
Community Development Numbers	48
Animal Control	49-50
Animal Control Budget Numbers	51
Court	52
Court Budget Numbers	53
Parks and Recreation	54-55
Parks and Recreation Budget Numbers	56
Fire	57
Fire Budget Numbers	58
Police	59
Police Budget Numbers	60
Public Works Administration	61-62
Street and Stormwater	63
Street Budget Numbers	64
Stormwater Budget Numbers	65
Historical Review of 515 Stormwater Capital Enterprise Fund and ARPA Funding	66
Enterprise Funds	67
Water and Wastewater	68-69
Water and Wastewater Budget Numbers	70-72
List of Non Major Funds both Governmental and Enterprise	73-74
Appendix 1 and 2 - Major Vendor List and SWB (Salaries, Wages, and Benefits Calculation)	75-76
Appendix 3 - Bryant General Fund Capital and Maintenance Plan Template	77-80
Appendix 4 - City Fee Schedule	81-84
Appendix 5 - Historical Review of 187 Bryant Parkway Capital Fund and Completion Plan	85
Glossary	86-88

# **City of Bryant Local History**

The City of Bryant received its start as a very small township in central Arkansas as European settlers established themselves along Hurricane Creek in the early 19th century. Over the years the city saw times of economic struggle, but as the demand for the area's bauxite grew during the WWII era, development and a steady slow growth began. Since then, the economic landscape of the city has seen many changes, as Bryant evolved from a typical railroad community, into one focused on family, education and quality of life for its residents.

Once a small industrial town, Bryant is now the fastest growing city in Central Arkansas. With a public education system deemed as one of the best in the state, as well as its proximity to the state's capital city of Little Rock, Bryant has more than doubled in population size over the past two decades. A stable and diversified business community, as well as a high demand real-estate market, now makes Bryant a much sought-after community for families and entrepreneurs.

The backbone of Bryant being its competitive spirit, organized youth and adult sports have thrived here. Making quality of life for residents a focus of Bryant's growth plan over the years, the city and school have created joint partnerships to ensure the best use of citizen taxpayer, with money being invested back into the community. This has allowed both entities to offer a multitude of sports and educational opportunities to local residents.

The creation of Bishop Park, which opened in 2010, created additional opportunities for many local sports organizations to develop and grow, thus creating a robust sports tourism trade for the city. Bryant hosts numerous sporting events for all ages including baseball, softball, swimming, soccer, football, disc golf, pickleball, and tennis.

Community events are also important to those living in Bryant, connecting people new to the city to the many traditions that have been a part of the community for decades. The Bryant Fallfest Celebration, hosted by the local Chamber of Commerce, is entering its 34th year and is well attended by locals and visitors alike. The city has recently recreated the 4th of July celebrations from years ago, and are now planning the fourth annual Pops in the Park event.

However, the largest event for this area is the annual "Salt Bowl" Competition. This competition, normally held in August/September is the most attended high school football game in Arkansas. During this battle for the title of Salt Bowl Champion, Bryant takes on its neighbor to the west, Benton. With a normal attendance of over 30,000 fans, this long-standing rivalry extends out past the football field. The weeks leading up to the game will include competitive food drives between the two cities, including the schools and residents. Local businesses, community sponsors, churches and other organizations also find a way to join in on the friendly community wide rivalry. The event was still held during COVID during 2020 and 2021 but attendance was restricted. It was back full force in 2022.

Economic development and growth in Bryant have held strong through many market challenges. Mostly due to the comprehensive business make-up of the city. The Bryant School District along with the city government itself are the city's largest employers. There were 684 business licenses re-issued with another 35 new licenses requested in 2022 (not all store front). Local industry is varied and it is that myriad of retail, healthcare, restaurants, financial services, and other entrepreneurial opportunities that offers stability to the city's economic development. With Bryant's residential growth still climbing, there is still much opportunity for commercial growth in the city.

In 2021 Bryant saw the opening of the Arkansas Heart Hospital's Encore Medical Center. This four-story building is a general acute hospital care facility with a focus on bariatric surgery and peripheral vascular disease. It also features a full-service emergency department, restaurant and medical offices, bringing an additional 200 jobs to the local healthcare industry.

Arkansas' local economies are commonly supported by sales tax. Arkansas has a statewide sales tax of 6.5%. In Bryant, another 3% is collected and used by the city. This sales tax makes up approximately 80% of the general fund income. I hope you enjoyed this brief Local History on the City of Bryant. Please continue reading to see how we plan to use the resources granted to us by the citizens for the calendar year of 2023.

# City of Bryant, Arkansas At a Glance

Form of Government		N
Area in Square Miles		
Demographics		
Population	20,663	
Total Housing Units	8,950	
Total Households	8,203	
Median Household Income	\$66,688	
Average Family Size	3.03	
, we age taking size	0.00	
Building Permits		
Permits issued	797	
Building Insp. Conducted	2,227	
City Employees	Approximate	
Full time	200	
Part time	50	
Seasonal	40	
Departments of Public Safety	-	
Police Stations	1	
# of Police on Patrol	30	

3

2

2

2

2

2

#### Fire Stations Engine Companies Truck Companies Reserve Engines Wildland Brush Units

Water Rescue Units

Date of Incorporation

Parks and Recreation					
Acreage	300				
Playgrounds	5				
Baseball/Softball Fields	20				
Soccer/Football Fields	7				

October 29, 1892
Mayoral/Council
20.5

#### **Public Schools** https://myschoolinfo.arkansas.gov/Districts/Detail/6303000 Eleme Name Enrollment Ward Parkway 534 1 2 Collegeville 466 Springhill 529 2 Hillfarm 3 560 Bryant 585 4 Robert L. Davis 487 OCL\* **Hurricane** Creek 446 OCL\* OCL\* Salem 482 Middle School Bryant 870 4 Bethel 716 2 Junior High School Bryant 1,469 3 **High School** 2,036 4 Bryant \*OCL - Outside City Limits Residential Water System Comm. **Active Accounts** 8,482 659 Water Main miles 27.9 Fire Hydrants 994 Approx. Wastewater System Residential Comm. **Active Accounts** 9,467 649 Miles of lines: **Gravity Sewer** 159.7 Miles Force Main Sewer 29 Miles Lift Stations 41

Demographics based on 2020 U.S. Census Data



# **BUDGET HIGHLIGHTS**

# 2023

#### **OVERVIEW**

- There are 3 major funds highlighted during the budget process
  - General Fund
  - Street Fund
     Water/Wastewater
- State Statute 14-58-201 requires a balanced budget for the proposed budget be present to Council by December 1st
- The City of Bryant keeps 120 days in cash, money that is not earmarked and would pay for daily operations
  if the city stopped receiving revenue



#### **REVENUE**

- Revenues performed XX% more than expected in FY2022
- For the 2023 budget, revenues were budgeted at \$18,025,513



- Sales Tax is the main source of revenue for the City of Bryant
- In FY2022, the City of Bryant received \$XX,XXX,XXX in Sales Tax revenue, XX% than anticipated
- In FY2023, Sales tax has been budgeted at \$15,950,020.

# EXPENDITURES

- - Total expenses for the City of Bryant are estimated to be \$XX,XXX,XXX in FY2022, XX% more than budgeted
  - For the 2023 budget, expenditures were budgeted at \$17,865,513
- Payroll, health insurance, and retirement are the largest expenditure, 77% of the budget
- The Capital Improvement Plan (CIP) is budgeted at \$XX,XXX,XXX for 2023
  - Admin \$

0

0

- Public Safety \$
- Public Works \$

#### DEBT

The City has several old debt issuances from 2011-2017 shown in detail on pages 31-33. These issuances are well below the limit established for the cities of Arkansas by the State. In 2023 or 2024 it is likely the city will issue debt again for the remainder of Bryant Parkway, the remainder of the Water Meter Project, and possibly for CAO Wastewater work.



We love to hear from our citizens! Citizen input helps us decide which projects that the City should focus on. Citizens are encouraged to reach out to staff or their City Council members to discuss projects they would like to see in Bryant. For more information on the budget, visit the Finance page on the City of Bryant website.





# Facilities

#### **City Hall**

- Administration
   210 SW 3rd Street
   501-943-0999
   Mayor's Office, Finance, Human Resources, IT, Engineering, and Community Development
- Bryant District Court 208 SW 3rd Street 501-943-0440
- Water Billing 210 SW 3rd St 501-943-0441

#### Animal Control Facility

• 25700 Interstate 30 501-943-0489

#### **Fire Department**

- Station 1 (Headquarters)
   312 Roya Lane
   All administrative staff are located at this station
- Station 2 (HillFarm) 1601 South Reynolds Road Serves the south end of Bryant. Bryant Fire Training Facility located at this station
- Station 3 (Springhill) 2620 Northlake Road Serves the north side of Bryant and the Springhill Fire Protection District
- 501-943-0943 Emergency: 911

#### Police Department

 312 Roya Lane Non-emergency contact: 501-943-0943
 Emergency: 911

#### **Public Works**

- Stormwater 1019 SW 2nd Street 501-943-0468
- Street 1019 SW 2nd Street 501-943-0468
- Water Distribution 1019 SW 2nd Street 501-943-0469
- Wastewater Treatment 7064 Cynamide Road 501-943-0469

#### Parks & Recreation

• Bishop Park, The Center at Bishop Park, Aquatic Center, and Splash Pad

6401 Boone Road

501-943-0444

Bishop Park has nine baseball fields, six softball fields, two football/soccer/multipurpose fields, an indoor/outdoor aquatic facility, outdoor splash pad,two ponds, disc golf course, community center, Boys & Girls Club, Senior Activity Center, paved parking, fencing, dugouts, natural walking trail, and a pavillion.

The Center at Bishop Park features three multi purpose courts, equipped to host basketball, volleyball, and pickleball. Also features a large indoor cushioned walking trail, aerobics room, fitness room, cardio room, and multiple events rooms equipped with drop down projector screen and audio. The Aquatic Center features a 25 yard 8 lane competition/lap pool and a therapy pool. The Competition/Lap pool is certified through USA Swimming and capable of hosting USA, AAU, NCAA, and High School swim meets. It also has a 1 meter diving board available for recreational use on the weekends, summer time, and for pool parties. The Competition/Lap pool has an ADA certified pool lift and maintains a temperature of 84 degrees. The Therapy Pool has an ADA accessible, zero entry ramp. Underwater rails are locacted in the middle of the pool for exercise and therapy purposes. Seating around the radius of the pool features 12 jets for hydrotherapy and maintains a temperature of 92 degrees.

Mills Park and Mills Park Pool

1003 Mills Park Road Mills Park feaures an outdoor swimming pool, concession building, restrooms, three pavilions, playground, outdoor basketball court, outdoor tennis courts, practice fields, and a

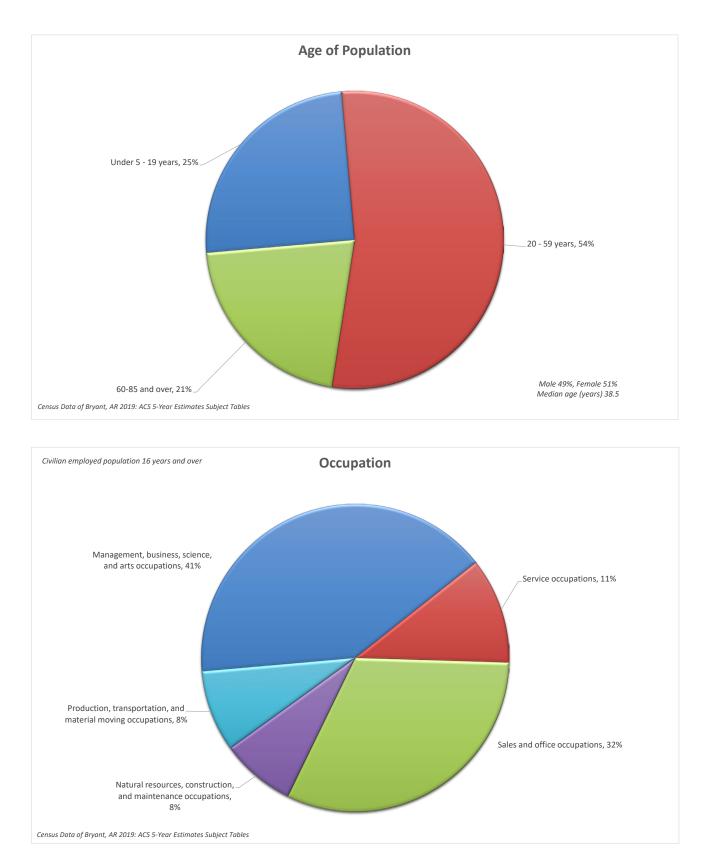
- walking/biking trail.
  Ashley Park
  400 SW 3rd Street
  Three baseball fields, playground, restrooms, and covered pavilion
- Alcoa 40 Park and Bark Park
- 1110 Shobe Road

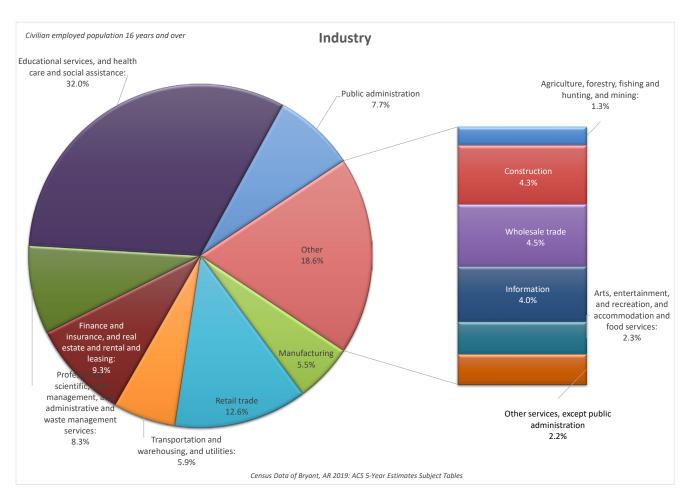
Two softabll fields, one pee-wee football/multipurpose field, one concession stand, bathrooms, bridge and deck, paved parking, parking lot and field lighting, dugouts, press boxes, bleachers for football/soccer/multipurpose field. The Bark Park is designated for dogs to exercise and play off-leash in a controlled environment with an area for dogs 25 pounds and over and an area for dogs under 25 pounds.

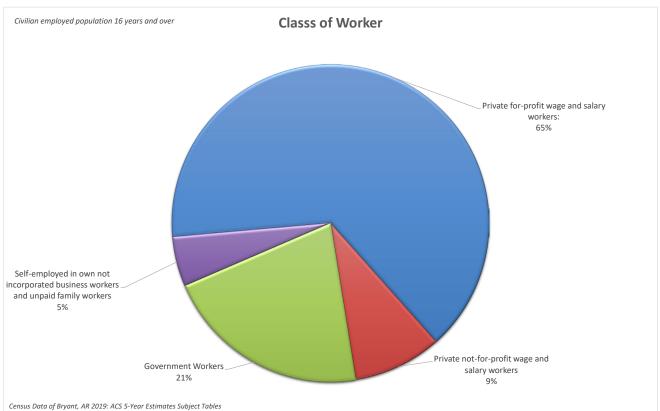
- Midland Park
- 3865 Midland

Four Youth soccer fields, concession building, restroom, sportfield lighting, and paved parking

Springhill Park
 2110 Binder Street
 Playground, pavillion, water fountain, and paved parking







# City of Bryant Letter of Transmittal

Dear Citizens of Bryant,

The annual construction of a budget for the upcoming year is important to your community on many levels. First it creates a road map and a mission on how your city government will utilize the resources allotted to them through sales tax, franchise fees, utility rates, fines, as well as permits. This roadmap is then set into place to create, and ultimately fulfill, a long-term vision for the city.

It is the desire of the mayor, council, and city employees to seek and create smart, positive, and sustainable growth so that Bryant is considered a healthy American city, capable of sustaining itself even during periods of slow growth.

It is our desire to continue this proactive stance toward our city's growth and avoid being reactive when possible. To do this takes very deliberate action, which begins with good policy and a long-term plan. This plan is then implemented one year at a time. The City currently has long-term plans for some departments like Water, Wastewater, Parks and Stormwater but not for all departments. The City is continuing to work towards this goal of a long-term plan for each department.

As we work to achieve this vision, many goals are set. One of the most important of these would be public safety. Keeping our citizens and visitors safe while in our community is imperative to the healthy growth of Bryant.

The administration of Public Safety for the city is implemented by way of several departments, including Police, Fire, Courts, Public Works and Animal Control. As you read this document, you will find that much of our allotted resources (funding) are consumed by our Public Safety Departments.

From the more obvious safety and community response actions that our Police, Fire and Animal Control perform to the behind the scenes work of the Public Work staff ensuring our local water quality is meeting all standards keeping our community healthy is a main priority. Another high safety priority is Stormwater management. ARPA funding of \$2.2 is requested to fund Stormwater concerns in this 2023 budget, see later pages discussing this in this document.

It is no secret that as Bryant has grown, so has its traffic concerns. Traffic congestion is frustrating, bad for businesses, and diminishing to a good quality of life. We devote substantial resources to creating a well-connected community, again, part of our long-term planning process.

Every year, we work to improve our pedestrian and cycling infrastructure, focusing first on connecting our parks, neighborhoods and schools. Many of these improvements are funded through grants that the city applies for in conjunction with city resources. In 2013, Bryant implemented a Complete Street Policy. This policy ensures that as Bryant grows, new developments that will affect our city sidewalk and road infrastructure share in the cost of that impact. By implementing this policy, the city will have to spend less tax revenue on building infrastructure in these areas and can reallocate that money for other much-needed uses within the city. In the future, we will also have the ability to build a connector to the, now under design, Southwest Trail Project. This trail will allow us to link Bryant with communities throughout Central Arkansas through a safe and protected trail system.

The construction of Bryant Parkway, the new North-South traffic corridor partially paid for through a bond refinancing approved by the voters, will also have a huge positive impact on Bryant. Not only will it relieve the traffic congestion on Reynolds Road allowing alternate routes for school transportation, it also creates additional pedestrian and bicycle access to these schools as well as neighborhoods and parks. During 2019, 2020, 2021 and 2022 progress on this project has been slow as the city waited on official FAA and FHA approval, due to the proximity to the Saline County Regional Airport. However, now this has been obtained and the project is set to be completed in 2024.

During 2020, a budding Engineering Department was moved out of Public Works and made into its own Administrative Department in order to better service all the departments of the city. This new department is key to our focus area of smart growth. It will help the other departments make wiser decisions and be better stewards of their resources. In 2021 the Code and Planning Departments were combined into one department called Community Development. This department is not listed under Public Safety in the Annual Audit but rather under General Government. It is hoped that by combining these departments it will create a new focus and synergy to be enjoyed by the residents of Bryant. These two changes in recent years are examples of Smart Growth. Smart Growth is one of our four Focus Areas as well.

Finally, the last significant focus area to be mentioned here is the Health and Quality of Life for the Citizens and Visitors to Bryant. All departments contribute to this goal in one way or another, but the department whose sole focus of this goal is Bryant Parks and Recreation.

As Bryant has grown, it has struggled to balance its growth with the desires of those living in our community. There is no To assist in closing that gap, in July of 2018 Bryant implemented an Advertising and Promotion Tax. This tax was a way for the city to capitalize on its close proximity to the interstate by capturing food and lodging revenue from many of the

travelers stopping in our city. A 1% Restaurants and 2% Hotels Lodging tax rate was implemented. Per Arkansas state law this type of tax can only be used in two areas: advertising and parks. This placed the Bryant Parks and Recreation department on a more level competitive field with those parks in surrounding areas many of whom have had an A&P tax in place for several years.

Unfortunately, the Commission could not reach consensus and the Commission disbanded in August of 2019, leaving approximately \$856,000 worth of collections. A portion of that was determined to be used by Council for the completion of services desired by citizens and visitors. Some of those improvements include the construction of a pavilion at Bishop Park, the construction of restrooms at Alcoa and Ashley Park and the creation of a new playground for Ashley Park.

It is important to note during the very short time that the A&P tax was collected it had a major impact on our park system. If this funding were still available, it would help our parks department to remain competitive with surrounding communities. Once these residual funds are depleted, there will be no additional funding outside of our general fund for the parks department in 2023 and beyond. Note, the General Fund alone, with the current revenues sources available, cannot fund the five-year plan for parks included as an appendix to this document.

The 2020 Budget year was different from anyone's expectations all across the world when the COVID 19 Pandemic hit. The city's administration immediately curbed spending and city staff began reevaluating their current budget items. When needed, funding was diverted to cover COVID-19 related costs as we anticipated a drop in sales tax revenue.

Fortunately, Bryant did not see a drop of anticipated sales tax revenue during the pandemic, rather an increase. We believe we owe this to several areas. The first, a large percentage of Bryant residents work outside of our city. Many of these workers were asked to stay and work from home causing their spending habits to change. Money that was used in other cities for lunch, was instead used locally for groceries and eating out as the quarantine extended. The second is the convenience that many residents found in shopping online. In April of 2019 cities in Arkansas began receiving online sales tax by jurisdiction. These two combined items have helped Bryant to weather the pandemic. Additionally, the extra money provided to laid off workers by the federal government helped slow a decrease in consumer spending.

Personnel costs make up the largest percentage category for the General Fund each year. Therefore, it makes sense that each year a lot of discussion during budget time is devoted to personnel items. Education Pay Program was implemented in 2021 and a Certification Pay Program was implemented in 2022. These two programs help to officially and separately pay employees for having Associates, Bachelors, Masters, and PhD Degrees and field related certifications have been goals of the City administration for several years. We are excited to implement them and hope the Sales Tax holds steady enough to allow for them to continue as planned. Each year the Council reviews the JESAP study and its recommendations along with the budget. A section of this document explores this study's recommendations in detail along with a five-year comparison of personnel numbers for the city as a whole.

The only true solution to keep pace with market demands in payroll is growth in sales tax and a diversification of revenue sources. Sales tax makes up the bulk of the General Fund Revenue sources in most Arkansas cities, including Bryant. It is imperative there is a multifaceted approach to business retention, expansion, and recruitment to ensure our businesses are successful so that in turn the city is successful. It is only by doing this that the city can hope to maintain the levels of services to which its citizens have become accustomed and maintain a city workforce that is competitive in the employee market. In addition to this growth, other sources of General Fund revenue need to be explored and bolstered.

With growth comes opportunities, change, and challenges. The Mayor, Council and city employees look forward to 2023 and the continued service to you and this community. We are committed to ensuring at all times we are finding creative ways to make the most of the resources you have entrusted to us. We hope you find the following pages breaking down the Budget process, department accomplishments, goals, performance measures and accompanying resources to your satisfaction and that we are being the best stewards possible with the revenues we receive to operate the City of Bryant.

Sincerely, Joy Black City of Bryant, Finance Director

### Adding Transparency to the Budget Process

During the 2022 Budget Season the Finance Department sent out surveys to City Committee members from the responses to these surveys it was determined to schedule some Budget Workshops on Committee Meeting nights. This worked well for 2022 and the same format has been kept for 2023 with the Parks and Water/Wastewater budget workshops on the same nights that those committees would regularly meet during that month.





WWW.CITYOFBRYANT.COM

Your city budget is not just an accounting document. It is a management and planning tool for your community.

our city.



Because the City is limited by the amount of resources available, the Budget helps your city staff and officials in determining what projects or objectives have the HIGHEST priority and will produce the greatest positive impact on

City budgets are generally composed of an operating budget, showing expenditures, and a capital budget, which shows the financial plans for long-term capital improvements, facilities, and equipment.

#### In the City of Bryant, there are 3 Major Funds that are highlighted during the budget process.

General Fund which is supported by local sales tax and revenues generated by city processes. This fund is responsible for many of the items Bryant residents consider a quality of life benefit.

#### Street Fund:

his fund is set by Arkansas state law to account for noney to be spent on roads. This money can NOT be sed for any projects not pertaining to Streets.

#### Water/Wastewater:

his fund is made up of several different revenue treams and is used to account for items related to Vastewater (sewer) activities for the residents of ryant. These revenues are created by your utility bill charges and must pay not only for the daily upkeep of our water and wastewater system but also in the upgrades and repairs needed for aging infrastructure and needs placed on it by the rapid growth the city of Bryant.

Ś



### **Budget and Process Timeline**

The City of Bryant typically begins constructing the budget for the following year in August/September of the previous year. The Finance Director and Mayor meet with the Department Heads and make a listing of any anticipated notable large changes from one year to the next. The Finance Director opens up a draft in the city software and asks Department Heads to go in and input their budgets. Then the Finance Director pulls all of that detail out and puts it into a draft booklet for the Mayor and Department Heads to review. The Mayor and Department Heads make any adjustments and a draft is then presented to Council for adoption, typically at the last Council meeting of the year.

While the audited financial Statements of the City are prepared using an accrual method the budget is prepared using the cash method. The main difference between these two methods for the city of Bryant is the depiction of fixed assets and debt. Debt includes both principal and interest payments. For budgetary purposes fixed assets are shown as expenses that are approved by Council. These are shown as the 58XX series of accounts. However, in the audited financial Statements these, including debt principal and interest payments, are converted via adjustments to the balance sheet.

Prior to the 2018 Adopted Budget, the budget was adopted by line item which was very cumbersome. In 2018 Council adopted the budget by expense category in the major funds, keeping the limited number of Revenue lines still by line item. This year for 2022 we are also adopting the revenue lines by category. This was much easier and efficient to administer the work of the City. With this in mind this 2022 budget will be prepared and presented to Council for approval in that same fashion. This means that the budget can be amended along the same categories/lines that it was adopted for expenses/revenues. Between categories or between depts or funds requires bringing the adjustment back to be approved by City Council. Within the category with in the same department small adjustments can be made with the approval of the Finance Director and the Department Head.

With all the talk of transparency in recent years the Finance Department decided to give out a one page survey to the city committee members to find out how much of the budget process they were understanding and enjoying as citizens. The Finance Department was surprised to discover that many committee members that had served more than one year did not feel like they understood or felt involved in the budgetary process. For this reason we decided to hold more Focus Area Budgetary Meetings open to the public but also held on the normal committee meeting nights/times to encourage their understanding and involvement. The Finance Department also attended Fall Fest where they discussed the budget with citizens.

Budget	Time	line
200900		

Budget started in Springbrook (General Ledger Software the process with Payroll)	Weeks	8/22/22- 8/26/22		
Dept Head meetings to discuss 2023 Budget	Tuesday	9/14/2022		
Attended Fallfest with Budget Pamphlets and Materials	Saturday	9/24/2022		
Budget Workshop with Council and Committees	Parks	6pm	Monday	10/17/2022
	Admin	5:30pm	Tuesday	10/25/2022
	Public Safety	5:30pm	Tuesday	11/15/2022
	Public Works	6pm	Tuesday	12/6/2022
Fullfilling 14-58-201 Mayor to give Budget to Council by	Tuesday	11/15/2022		
Budget Adopted by Resolution at Council Meeting			Tuesday	12/13/2022

#### Budget/City Strategic Focus Areas

Since 2014 the Four Areas shown below have been the identified and pursued Strategic Focus Areas of the City of Bryant. In this document we have tried to align the Letter of Transmittal along these focus areas as well as all departmental goals, accomplishments and performance measures. Certain departments meet more than one of these goals and are listed as such. This format provides a clear framework around which Department Heads and Departments as a whole can organize their time and resources.

	Governmental	Enterprise W/WW	Gov Debt/ARPA Funding	W/WW Debt	Totals
Public Safety Fire, PD, Animal, Court	\$13,160,290	\$5,731,159		\$585 <i>,</i> 456	\$19,476,905
Health and Quality of Life for the Citizens and Visitors to Bryant Parks ARPA Funding - Meters	\$2,993,511	\$5,731,159	\$ 2,000,000	\$585,456	\$9,310,126
ARPA runuing - Meters			\$ 2,000,000		
Connectivity Street, MS4 (Stormwater) ARPA Funding	\$5,033,126		\$ 2,150,000		\$5,033,126
Smart Growth Admin, IT, Engineering Community Development	\$1,113,333 \$758,379				\$1,113,333
Totals	\$23,058,639	\$11,462,317	\$ 4,150,000	\$1,170,912	\$34,933,489

NOTE starting with the 2023 budget transfers were no longer planned for Water and Wastewater as new software allowed for separating out those two depts into two separate funds for budgeting purposes.

	General Fund	Street Fund	Water/WW Fund	Non Major Funds	Total Budgeted Funds
Revenues	18,025,513	4,394,467	11,092,359	0	33,512,339
Expenditures	18,025,513	5,033,126	11,462,317	0	34,520,956
Budgeted Change in Fund Balance	0	(638 <i>,</i> 659)	(369,958)	0	(1,008,617)

#### Capital Minus 2021 Encumbrances

	Fund 001 Only	Fund 080 Only	Funds 500/510 Only	002-068, 110-187, and 515-700	Totals
Cash Balance at 12/31/22					0
Change Proposed	0	(638,659)	(369,958)	0	(1,008,617)
Cash Balance at 12/31/23	0	(638,659)	(369,958)	0	(1,008,617)
			* • • • • • •		1

\* Not All projects are planned to complete in

2023. See page 76

#### **RESOLUTION NO. 2022 -XX**

#### A RESOLUTION PROVIDING FOR THE ADOPTION OF A BUDGET FOR THE CITY OF BRYANT, ARKANSAS FOR THE TWELVE MONTH PERIOD BEGINNING JANUARY 1, 2023 AND ENDING DECEMBER 31, 2023

WHEREAS, the City Council has reviewed the proposed budget submitted by the Mayor and;

**WHEREAS**, it is the finding and conclusion of the City Council that the schedules and exhibits of anticipated revenues and expenditures for the calendar year appear appropriate for budgetary purposes.

#### NOW, THEREFORE, BE IT RESOLVED BY THE CITY COUNCIL OF BRYANT, ARKANSAS THAT:

- This resolution shall be known as the budget resolution for the City of Bryant, Arkansas, for the twelve
   Section 1. (12) month period beginning January 1, 2023 and ending December 31, 2023. The attached budget, incorporated herein, reflects estimated revenues and expenditures as set forth on the succeeding pages.
- Section 2. The respective funds for each item of expenditure proposed in the budget for 2023 are hereby approved and adopted for the operation of the City of Bryant, Arkansas, by the City Council on this date and constitute an appropriation of funds which are lawfully applicable to the items contained with the budget.

The Mayor or her duly authorized representative may approve for payment, out of funds appropriated by this budget or otherwise approved by the City Council for that purpose or may disapprove any bills,

Section 3. debts, or liabilities asserted as claims against the City up to a maximum amount allowed by Arkansas law and the payment or disapproval of any bills, debts, or liabilities exceeding that amount shall require the confirmation of this governing body.

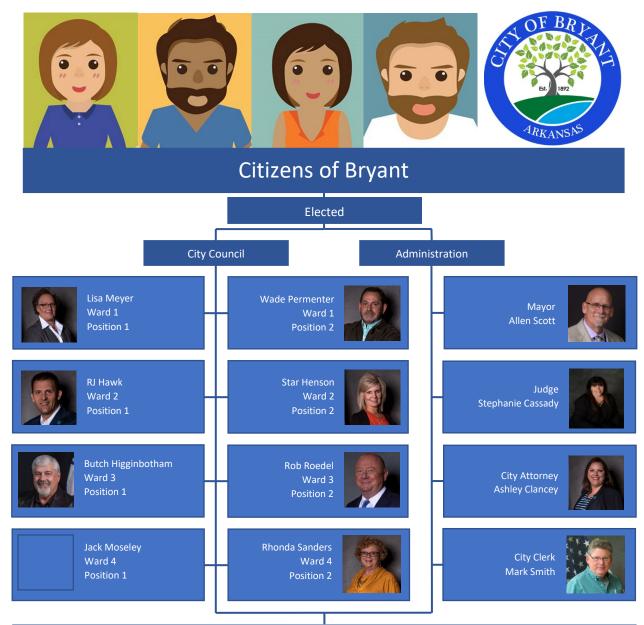
PASSED AND APPROVED this 13 day of December, 2022.

APPROVED: ne fee llen E. Scott, Mayor

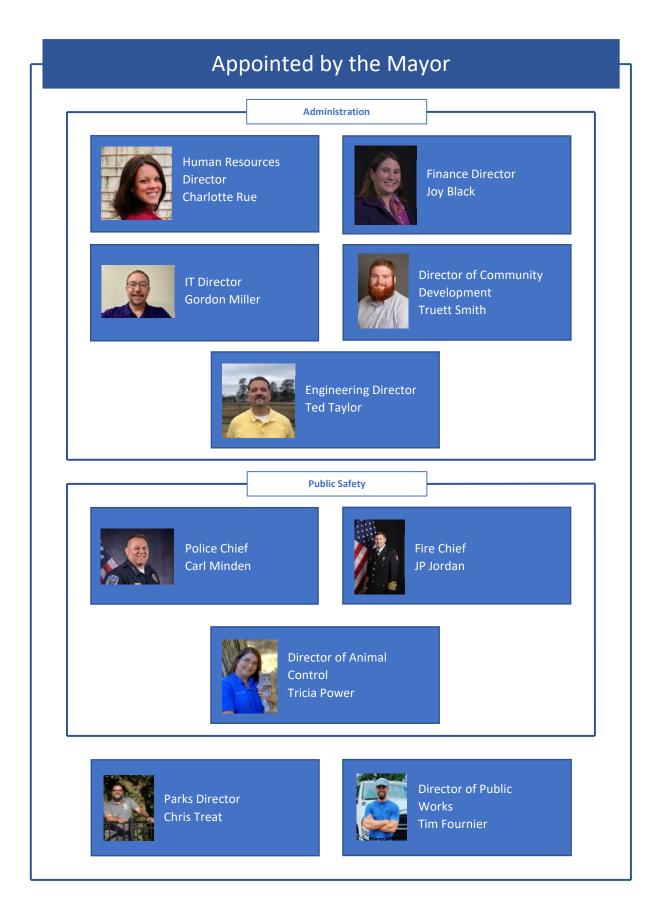
Sue Ashcraft, City C

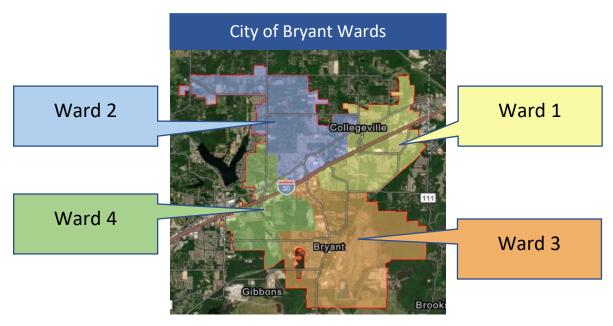


Government Finance Officers Association of the United States and Canada (GFOA) presented a Distinguished Budget Presentation Award to the City of Bryant, Arkansas, for its Annual Budget for the fiscal year beginning January 1, 2022. In order to receive this award, a governmental unit must publish a budget document that meets program criteria as a policy document, as a financial plan, as an operations guide, and as a communicative device. This award is valid for a period of one year only. We believe our current budget continues to conform to program requirements, and we are submitting it to GFOA to determine its eligibility for another award.



	Recommended by the Mayor & Approved by City Council							
Wa	rd 1	Wa	rd 2	Wa	rd 3	Ward 4		
Bryant Planning Commission		Bryant Planning Commission		Bryant Planning Commission		Bryant Planning Commission		
Lance Penfield	Jim Erwin	Walter Burgess Jake Arey		Andrea Hooten	Joe Statton	Amy Edwards	Rick Johnson	
Bryant Parks Committee		Bryant Parks Committee		Bryant Parks Committee		Bryant Parks Committee		
Amanda Jolly	Renee Curtis	Richard McKeown Lynn Farmer		Jason Whittington	Spencer McCorkel	Joyce Boswell	BJ May	
	Bryant Water/Wastewater Committee		Bryant Water/Wastewater Committee		Bryant Water/Wastewater Committee		Bryant Water/Wastewater Committee	
Alan Kays	Madison McEntire	Robert Griffin	Kathy Barber	rber Linda Levart David Hanna		Wade Boone	Vacant	





Find out what ward you are in by visiting the City of Bryant website

Ward 1						
Counci	il Members					
Lisa Meyer	lisa.meyer4bryant@gmail.com					
Wade Permenter	wade_permenter@yahoo.com					
Bryant Plann	ing Commission					
Lance Penfield	lancepenfield@bpmrealtors.com					
Jim Erwin	jimerwin@swbell.net					
Bryant Par	ks Committee					
Amanda Jolly	acjstylist@rocketmail.com					
Renee Curtis	rcurtis@bryantschools.org					
Bryant Water/Wastewater Committee						
Alan Kays	cakays1@yahoo.com					
Madison McEntire	wmmcentire@garverusa.com					
Wa	ard 3					
Counc	il Members					
Butch Higginbotham	butch4bryant@gmail.com					
Rob Roedel	roblovesbryant@gmail.com					
Bryant Plann	ing Commission					
Andrea Hooten	ahooten@aristotle.net					
Joe Statton	stattonj@gmail.com					
Bryant Parks Committee						
Jason Whittington	jason6800302@icloud.com					
Jason Whittington Spencer McCorkel	j <u>ason6800302@icloud.com</u> sdmccorkel@gmail.com					
Spencer McCorkel						
Spencer McCorkel	sdmccorkel@gmail.com					

Ward 2							
Council Members							
RJ Hawk	hawkr1026@gmail.com						
Star Henson	star2365@hotmail.com						
Bryant Planning Commission							
Walter Burgess	waburgess@powertechnology.com						
Jake Arey	jarey@eaglebank.mortgage						
Bryant	t Parks Committee						
Richard McKeown	richard@richardmckeown.com						
Lynn Farmer	farmer.lynn.1911@gmail.com						
Bryant Water/Wastewater Committee							
Robert Griffin	griffin8153@yahoo.com						
Kathy Barber	mammybarber1@gmail.com						
	Ward 4						
Co	uncil Members						
Jack Moseley	jackmoseley1956@yahoo.com						
Rhonda Sanders	rhosan1959@gmail.com						
Bryant Planning Commission							
Amy Edwards	amy.edwards0000@gmail.com						
Rick Johnson	rjcable@comcast.net						
Bryant	t Parks Committee						
Joyce Boswell	jboswell@boswelllaw.com						
BJ May	bj.may11@comcast.net						
Bryant Water	/Wastewater Committee						
Wade Boone	hwbclb@sbcglobal.net						
Vacant							

The City of Bryant have put in place several policies to promote compliance and integrity in accordance to Arkansas Code annotated.

As a municipality, the City of Bryant has an established system of internal control that provides reasonable assurance that objectives have been achieved in 1) the effectiveness and efficiency of operations, 2) the reliability of financial reporting and 3) compliance with applicable laws and regulations. The City of Bryant also has established an effective anti-fraud program that: 1) creates a culture of honesty, 2) evaluates the risks of fraud and implements the processes, procedures and controls needed to mitigate those risks and 3) develops an appropriate oversight process. It is the policy of the City of Bryant, to the extent that is reasonable, to conduct its contracting affairs in an open, competitive manner.

#### ACCOUNTING, AUDITING AND FINANCIAL REPORTING CITY POLICIES

The City's accounting and financial reporting systems will be maintained in conformance with Generally Accepted Accounting Principles (GAAP) and the standards set by the Governmental Accounting Standards Board (GASB) and the Government Finance Officers Association (GFOA).

An independent public accounting firm will perform an annual audit. The auditor's opinion will be included with the City's published Annual Financial Reports.

The City's Budget should satisfy criteria as a financial and programmatic policy document, as a comprehensive financial plan, as an operations guide for all organizational units and as a communications device for all significant budgetary issues, trends and resources.

Monthly Reports shall be prepared and presented to the Bryant City Council on a timely basis.

Balancing the budget - the state of Arkansas requires that a balanced budget be presented to Council by December 1st before the year of the budget proposed in State Statute 14-58-201.

Ordinance 2007-35, ACA 14-58-303 and ACA 14-58-306, outlines that the Mayor may sell city assets not exceeding \$6000 in fair market value without competitive bidding. The sale of city assets over \$6000 in fair market value must be brought to council for disposal approval and recommendations.

Ordinance 2014-01 ACA 14-43-501 provides for organization of the City Council meetings and approval of the financial report from the previous month as a new business item at each monthly council meeting.

Ordinance 2021-26 ACA 19-1-505 outlines investments for municipal governments and creates an Investment Advisory Board to oversee and make recommendations regarding investments of monies regulated by the policy.

Ordinance 2022-18 ACA 14-59-105 establishes best practices for internal controls to make electronic fund disbursements of municipal funds.

#### DEBT MANAGEMENT CITY POLICIES

The City will seek to maintain and, if possible, improve its current bond rating in order to minimize borrowing costs and preserve access to credit. The City will encourage and maintain good relations with financial bond rating agencies and will follow a policy of full and open disclosure.

Every future bond issue proposal will be accompanied by an analysis showing how the new issue combined with current debt impacts the City's debt capacity and conformance with City debt policies.

Financing shall not exceed the useful life of the asset being acquired.

The City will not use long-term debt to finance current operations.

The general policy of the City is to fund capital projects (infrastructure) with new, dedicated streams of revenue or voter approved debt. Nonvoter approved debt may be utilized when a dedicated revenue source other than general revenue can be identified to pay debt service expenses.

Interest earnings on bond proceeds will be limited to: 1) funding the improvements specified in the authorizing bond ordinance; or 2) payment of debt service on the bonds.

Utility rates will be set to ensure debt service coverage exceeds the bond indenture requirement of 110%.

The City shall comply with the Internal Revenue Code Section 148 - Arbitrage Regulation for all taxexempt debt issued.

Proceeds from debt will be used in accordance with the purpose of the debt issue. Funds remaining after the project is completed will be used in accordance with the provisions stated in the bond ordinance that authorized the issuance of the debt.

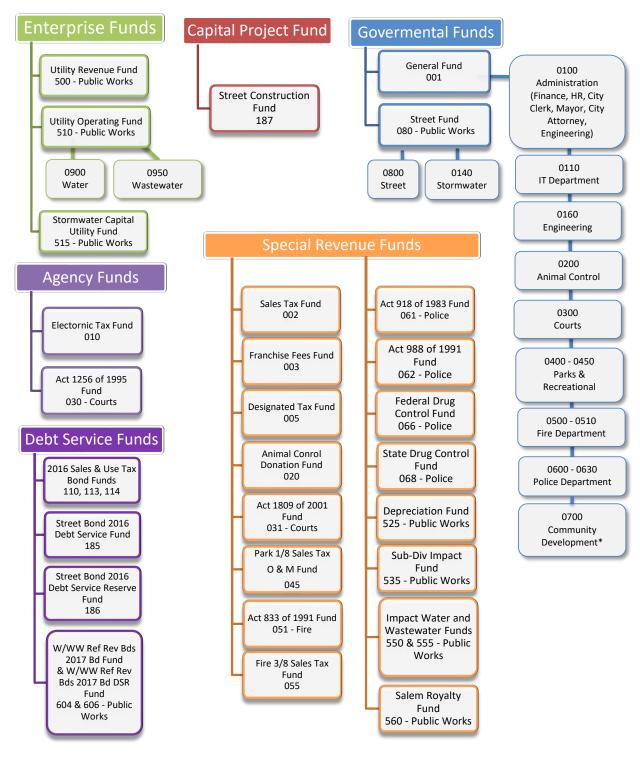
#### **CAPITAL MANAGEMENT CITY POLICIES**

A Capital Improvement Plan will be updated annually, including anticipated funding sources. Capital improvement projects are defined as infrastructure or equipment purchases or construction that results in a capitalized asset costing more than \$5,000 and having a useful life (depreciable life) of two (2) years or more, per Resolution 2021-03.

Proposed capital projects will be reviewed by a cross-departmental team for accurate costing (design, capital, and operating), congruence with City objectives and prioritized by a set of deterministic criteria. Financing sources will be sought for the highest-ranking projects.

Capital improvement operating budget impacts will be coordinated with the development of the annual operating budget. Future operating, maintenance, and replacements costs will be considered.

### FUND STRUCTURE ORGANIZATION CHART



\*Community Development was created after Planning and Code were combined in 2022

## **Govermental Funds**

General Fund (001) is the city's primary operating fund. It accounts for all financial resources of the general goverment except those required to be accounted for in another fund.

Street Fund (080) is a special revenue fund to account for all acitivities associated with maintaining and constructing streets. Arkansas statutes that provide funding for street and drainage projects require that these activities be accounted for separately. The Street fund is financed by state turnback funds, and a portion of a state-wide 1/2 cent saled tax approved by the voters in July 2013.

### **Capital Project Fund**

Street Construction Fund (187) were designated to be spent within three years of the 2016 Sales & Use Bond for park and street capital projects. Bond funds remaining in 2020 are encumbered for work in progress.

## Enterprise Funds

Utility Revenue Fund (500) is used to account for activities associated with collecting the revenues of water, wastewater, and stormwater via the monthly bill collections.

Utility Operating Fund (510) is used to account for activities associated with collecting, treating, and disposing sewage from customers in one department 0950 and the treatment and distribution of drinkable water to customers in another department 0900.

Stormwater Utility Fund (515) is used to account for activities associated with completing major capital stormwater projects.

## Agency Funds

Electronic Tax Fund (010) is used to house payroll associated liabilities and sales taxes as they come in from the state. Any funds left in this fund over a period belong to another entities such as the state or county or to employees, etc. This fund merely serves as a clearing fund.

Act 1256 of 1995 (030) Administration of Justice Fund - ACA 16-10-308 established that cities would receive a share of the uniform court costs and filing fees levied by the state law. These may be used to defray a part of the expenses of the administration of justice in the City. These funds are kept and spent from this fund.

#### **Special Revenue Funds**

Sales Tax Fund (002) is where the intial deposits of sales tax collections from the state before being distributed to other funds. For audit purposes it is shown with the General Fund (001).

Franchise Fees (003) is where the initial deposit of franchise fees collected from utiliy companies before being distributed to other funds. For audit purposes, it is shown with the General Fund (001).

Designated Tax Fund (005) Bryant Ordinance no. 1996-08 (March 25, 1996) provided for the levy of a one cent sales and use tax for the purpose of street improvements (30%), fire department (25%), police department (25%), city parks (10%), and animal control (10%).

Act 1809 of 2001 (031) District Court Automation Fund ACA 16-13-704 established that 1/2 of \$5 per month on each person in the court could only be used for court-related technology. These funds are kept and spent from this fund

Park 1/8 Sales Tax O & M (045) Bryant City Code 12.32.01 (2013) levied a .125% sales and use tax to be used to acquire, construct, improve, expand, equip, furnish, operate and maintain new or existing park and recreational facilities, including parking, landscaping, signage, lighting, concession, road and utility improvements, and to pay and secure the repayment of park and recreational bonds.

Animal Conrol Donation (020) Bryant City Code 6.12.01 (2013) via Ordinance 2011-24 established fund to receive donations for the animal control department to be used for any purpose reasonably related to the care, custody, and control of animals secured by the department including training, education, and assistance.

Act 833 of 1991 (051) Fire Equipment and Training fund is used to account for specific revenues per ACA 14-284-403, 404 which requires insurance premium tax funds to be distributed by the County to municipal fire departments for training, purchase and improvement of fire fighting equipment, initial capital construction or improvements of fire departments, insurance for buildings and utilities costs.

Fire 3/8 Sales Tax (055) Bryant City Code 2.36.07 (2013) levied a .375% sales and use tax to be used to operate and maintain; acquire apparatus and equipment, acquire, construct, improve, and expand facilities; to pay and secure repayment of fire department bonds

Act 918 of 1983 (061) ACA 12-41-701 established the ability of cities to receive a portion of fines and penalties from the Courts to be used for law enforcement purposes. These funds are kept and spent from this fund.

Act 988 of 1991 (062) ACA 27-22-103 established the ability of cities to receive the fine for citizens who fail to insure their motor vehicles and use those fines for the purchase and maintenance of rescue, emergency medical, and law enforcement vehicles, communication equipment, animals owned or used by law enforcement agencies, life saving medical apparatus, and law enforcement apparatus. These funds are kept and spent from this fund.

Federal Drug Control (066) and State Drug Control (068) established that asset forfeitures resulting from drug offense cases should go to the arresting agency. These revenues shall only be used for law enforcement purposes.

Depreciation WW (525) holds money set aside each month by the Customer Service Management Group per the Bond Debt Covenants.

Sub-Div Impact Fund (535) collected by Code Enforcement for Water and Wastewater.

Impact Water and Wastewater Funds (550 & 555) holds money collected by Code Enforcement as well approximately \$600 collected for Water and \$500 for Wastewater.

Salem Royalty Fund (560) holds charges on the Water and Wastewater bills then predetermined amounts based on zip codes are sent back to the Salem Water Group.

## Debt Service Funds

2016 Sales & Use Tax Bond Funds (110, 113, 114) These bonds were obtained to fund two Fire Stations, several Parks Projects and the Street connection from I30 to the Airport.

Street Bond 2016 Debt Service Fund (185) These bond funds were refunded in 2016 and the proceeds used to fund the on off ramp connecting I30 to the Street discussed above connecting I30 to the Airport and providing traffic relief along Reynolds Road.

Street Bond 2016 Debt Service Reserve Fund (186) is the Debt Bond Requirement for the 2016 Franchise Fee Funded Bonds.

W/WW Ref Rev Bds 2017 Bond Fund and W/WW Ref Rev Bond Debt Service Revenue Fund (604 & 606) hold money associated with the 2017 Water/Wastewater Revenue Bonds - Thse bonds have been refunded and used several times to fund various Water and Wastewater infrastructure needs.

	Summary of 2019	-2022 and Category	Totals for Major Funds
--	-----------------	--------------------	------------------------

		Sun	nmary o	01 2018 ·	-2022 a	nd Cate	egory i d	otais to	riviajor	Funds		
		Admin	Planning	Animal Control	Court	Park	Fire	Police	Code	General TOTAL	Street	Water/WW
Adopted 2019 Revenues		5,452,200	7,000	484,500	743,420	2,061,495	2,880,450	1,614,980	409,045	13,653,090	3,031,568	8,386,653
Adopted 2019 Expenses		934,405	321,732	448,711	460,748	2,510,195	4,004,408	4,587,375	383,943	13,651,517	3,302,697	12,285,972
Adopted 2019 Net		4,517,795	(314,732)	35,789	282,672	(448,700)	(1,123,958)	(2,972,395)	25,102	1,573	(271,129)	(3,899,319)
Adopted 2020 Revenues		5,749,000	7,000	511,500	743,420	2,165,495	3,060,950	1,585,480	550,755	14,373,600	3,132,833	8,067,892
Adopted 2020 Expenses		1,089,839	265,467	525,860	485,408	2,573,923	4,167,010	4,879,244	386,849	14,373,600	3,822,657	12,961,816
Proposed 2020 Net		4,659,161	(258,467)	(14,360)	258,012	(408,428)	(1,106,060)	(3,293,764)	163,906	(0)	(689,824)	(4,893,925)
Requested Revision I	Engineering	Admin	Planning	Animal Control	Court	Park	Fire	Police	Code	General TOTAL	Street	Water/WW
Proposed 2021 Revenues	0	5,925,004	7,000	554,004	743,420	2,209,495	3,243,454	1,914,984	532,870	15,130,231	3,862,833	17,992,735
Proposed 2021 Expenses	37,360	757,659	260,618	552,845	508,236	2,631,470	4,475,767	5,478,426	434,022	15,136,403	5,579,040	21,118,920
Proposed 2021 Net	(37,360)	5,167,345	(253,618)	1,159	235,184	(421,975)	(1,232,313)	(3,563,442)	98,848	(6,172)	(1,716,207)	(3,126,185)
									Community			
Requested Revision I	Engineering	Admin	Planning	Animal Control	Court	Park	Fire	Police	Development*	General TOTAL	Street	Water/WW
Proposed 2022 Revenues	0	6,987,736	0	629,334	743,420	2,390,621	3,767,410	2,087,064	566,120	17,171,705	4,332,276	18,609,235
Proposed 2022 Expenses	47,910	1,143,474	0	791,845	509,826	2,820,934	4,772,165	6,267,374	752,709	17,106,238	5,583,919	25,121,271
Proposed 2022 Net	(47,910)	5,844,262	0	(162,511)	233,594	(430,313)	(1,004,755)	(4,180,310)	(186,589)	65,467	(1,251,643)	(6,512,036)
			Community						Community			
Description of Description of		Admin	Development*	And and Compared	6	0	<b>5</b> 1	0-1	Development*	General TOTAL	<b>C</b> 1	14/
Requested Revision I	0	(includes Eng)	647.050	Animal Control 666,501	Court	Park	Fire 4,017,705	Police			Street 4,094,467	Water/WW/515 Storm
Proposed 2023 Revenues	U	7,359,408	617,250		743,420	2,441,247		2,179,982 6,597,139		18,025,513 17,865,513		11,007,359 10,995,331
Proposed 2023 Expenses Proposed 2023 Net	0	1,113,333 6,246,075	758,379 (141,129)	799,618 (133,117)	692,857 50,563	2,993,511 (552,264)	4,910,676 (892,971)	(4,417,157)	0	17,865,513	5,033,126 (938,659)	10,995,331
Payroll increases mostly	47,910	30,142	(758,379)		(183,031)	(172,577)	(138,511)	(329,765)	752,709	(759,275)	(938,039)	12,028
Taylon mereases mosely	47,510	50,142	(150,515)	(7,773)	(105,051)	(172,577)	(150,511)	(323,703)	752,705	(155,215)	49,310	
Revenues	%'s of Total											
Tax (shown as Transfs)	84%	7,357,408	90,000	631,001		1,419,752	3,999,455	1,577,502		15,075,118	3,717,002	
Other	16%	2,000	527,250	35,500	743,420	1,021,495	18,250	602,480		2,950,395	426,775	11,007,359
Total	100%	7,359,408	617,250	666,501	743,420	2,441,247	4,017,705	2,179,982	0	18,025,513	4,143,777	11,007,359
Expenses												
Personnel	77%	526,239	586,824	665,161	502,237	1,759,232	4,345,685	4,977,106		13,362,486	1,935,966	3,420,462
Building&Grounds	7%	49,746	8,705	46,696	23,646	762,284	176,238	126,714		1,194,029	104,705	733,068
Vehicle	3%	14,400	12,400	14,406		34,700	126,000	291,250		493,156	218,500	266,400
Supply	1%	12,900	4,500	21,950	11,000	70,200	68,900	61,600		251,050	388,952	1,859,600
Operations	1%	99,812	45,300	3,945	3,000	33,123	14,000	16,600		215,780	292,100	521,140
Professional Services	2%	96,290	57,700	35,000	5,500	236,720	2,100	12,450		445,760	328,500	194,400
Miscellaneous	3%	204,645	30,000	4,000	147,474	18,105	13,525	87,825		505,574	53,965	135,850
Contract/Donations/Overlay	1%	90,000						67,640		157,640	600,000	
Bonds/Leases	6%	19,000	12,650	7,680		68,800	113,148	851,916		1,073,194		204,822
Fixed Assets/Leases/Int Exp	0%	300	300	780		10,346	51,080	104,038		166,844	1,021,000	3,659,589
Total	102%	1,113,332	758,379	799,618	692,857	2,993,511	4,910,676	6,597,139	0	17,865,513	4,943,688	10,995,331

Each month the City receives 3% of sales tax back from the State of Arkansas. This 3% is mandated by the Citizens via vote to be spent on the following listed categories. You can see from the charts above and below what a large percentage Sales Taxes make up of the overall total Revenues for the General Fund.

			Stormwater Related Cap in Str	eet Fund also in 515 Fund	0
The chart below shows how the 3% sales ta	ax above is allocated	d and budgeted for 2023.		Street Cap	1,621,000 includes \$600K Overlays
	Monthly	Annually		Total	1,621,000 Non Cap
1% GF	525,834	6,310,008		Water Cap	650,000 includes \$217K Dep exp
1/8 Parks	65,729	788,751		WW Cap	2,922,000 includes \$XK Dep exp
3/8 Fire	197,188	2,366,253		Total W.WW	3,572,000 Estimates
4/8 Bond	262,917	3,155,004			
Animal 10%	52,583	631,001			
Parks 10%	52,583	631,001			
Fire 25%	131,459	1,577,502			
Police 25%	131,459	1,577,502			
Street 30%	157,750	1,893,002			
Total	1,577,502	18,930,024			
Divided by 3	525,834	6,310,008			

Plans for Fund Balances for the three major funds (General, Street, and Water/Wastewater) are shown above and on the Focus Area page 14. Street completed several projects in 2022. However, a few projects for both Street and Water/Wastewater were carried over via Purchase Order Encumbrances so separately adopted by Council and not in this budget. Any dipping into Fund Balances is the result of Capital Plans. Street adopted capital plans for \$1,823,000 (plus non cap overlays of \$600,000) in this budget and Water/Wastewater adopted plans for \$2,742,000 (plus \$1,000,000 of depreciation expense as well). While these plans were adopted in this budget in these amounts it is likely that they will be on going in part into 2024. These capital plans for Public Works (Street, Stormwater, and Water/Wastewater) will necessitate that the Finance Director and the Public Works Director work closely together to monitor and adjust as needed the cash flow plans. Note further that some one time capital projects. Council and the Administration has followed this process for the past several years.

#### \*Community Development was created after Planning and Code were combined in 2022

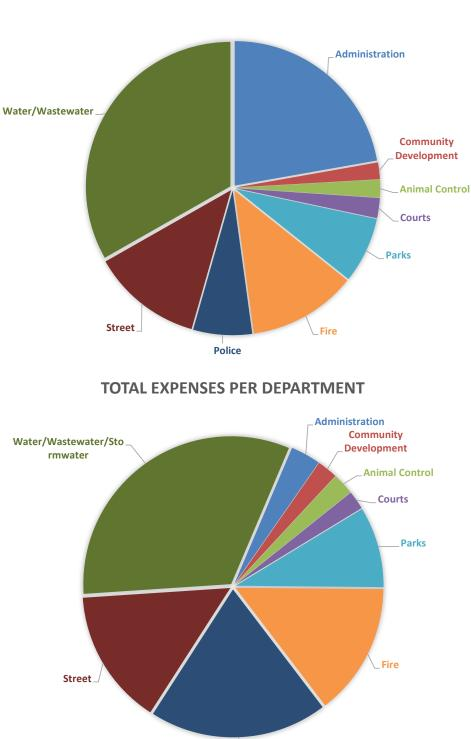
The City has been fortunate to have had at least a moderate increase in Sales Tax every year for the past decade. This is great but it has made it difficult for the Finance Department to convince Council and the citizens of the need to diversify our revenue streams. The nature of Sales tax is mercurial. Also cities in Arkansas are not given a great deal of minute detail on their Sales tax receipts from the State. With 2022 being an Election Year it will be difficult to push through any significant or controversial changes; however, starting again at the beginning of 2023 increased emphasis needs to be placed on increasing the city's millage rate, bringing back the A&P Tax and consideration of any needed Impact fees.

#### Sales Tax Decade Review and Summary

City Sales & Use Tax (Three Cent Sales Tax) January February March April May June July August September October November December 2011 838,829 1,036,222 750,597 , 789,903 882,126 852,639 876,781 882,602 874,371 888,881 884,298 846,277 2012 861.185 1.067.401 805.450 893,549 1.029.730 927.500 967.355 970.081 881.285 943,937 927.061 884.848 983,742 888,383 930,471 1,087,258 866,467 922,534 1,006,764 964,906 985,949 898,138 927,035 958,546 2013 2014 963.538 1.021.873 808.370 903.239 1.033.766 894.179 1.006.970 963.548 950.648 971.548 976.553 954.234 2015 901,56 1,162,729 817,653 956,557 1,103,469 1,043,758 1,098,929 1,118,196 1,075,314 1,120,300 1,074,631 1,012,371 1.035.963 2016 1.002.072 1.202.594 885.470 976.896 1.135.189 920.742 1.072.236 1.068.443 1.097.107 1.084.466 1.089.853 1,088,240 1,099,036 1,047,642 1,291,007 966,327 987,020 1,051,411 1,105,701 1,111,557 1,018,661 2017 1,129,225 1,166,069 1,088,135 1,179,113 2018 1,063,307 1,295,841 969,264 939,761 1,245,252 1,093,015 1,195,341 1,240,049 1,056,462 1,093,013 1,190,014 1,254,769 1,157,926 1,387,558 2019 1,162,181 1,323,467 1,043,677 1,027,608 1,205,192 1,258,250 1,257,197 1,140,531 1,243,134 1,155,335 2020 1,183,215 1,157,716 1,085,494 1,086,993 1,259,760 1,356,933 1,434,834 1,373,873 1,330,458 1,460,079 1,526,745 1,593,433 1,567,875 1,659,393 2021 1,384,300 1,648,283 1,323,761 1,149,770 1,663,928 1,570,489 1,457,964 1,442,486 1,461,326 1,472,039 2022 1,526,292 1,718,945 1,351,358 1,298,432 1,607,146 1,536,274 1,643,537 1,546,075 548,088 1.577.502 1.577.502 1.577.502 1.577.502 1.577.502 1,577,502 1.577.502 1.577.502 1.577.502 1,577,502 1,577,502 1.577.502 51,210 (141,443) 226,144 279,070 (29,644) 41,228 (15,931) (81,891) (66,035) 31,427 29,414 29,414 1.741.851.21 estimated last four months of the year

18,577,061 352,964.15 18,930,024.85

## Summary of 2020 -2022 and Category Totals for Major Funds

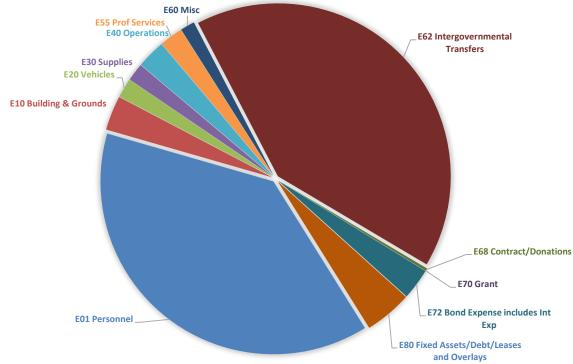


TOTAL REVENUE PER DEPARTMENT

Police

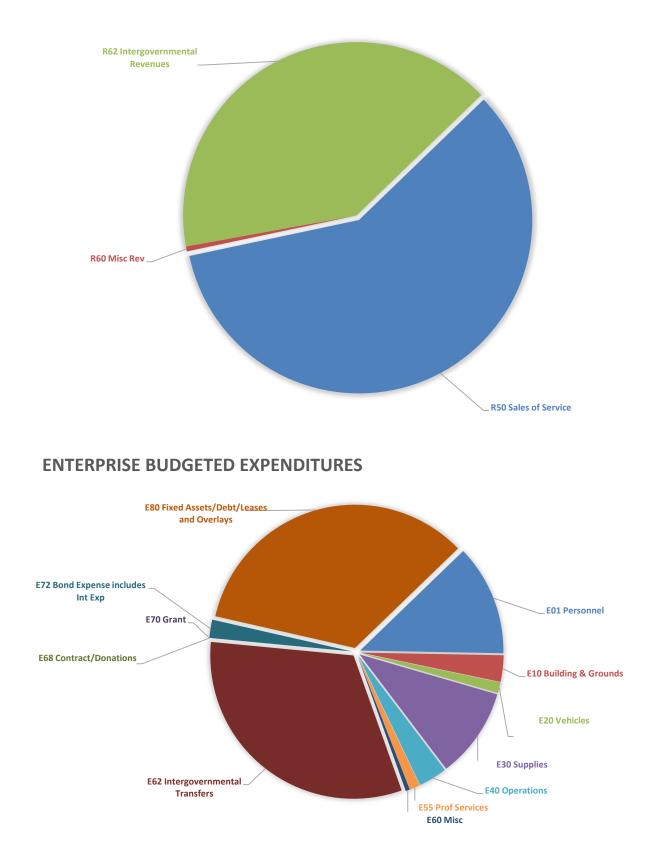
Category	Accounts	Budgeted Amounts	Enterprise/ Governmental
R50 Sales of Service	4504-4569	11,007,259.00	E
R60 Misc Rev	4600	85,100.00	E
R62 Intergovernmental Revenues	4625-4632	4,674,000.00	E
R64 Reimbursement	4640-4560	0.00	E
R66 Sale of Equipment	4900	0.00	E
R85 Interest Revenues	4850	0.00	E
E01 Personnel	5000-5070	3,419,862.00	E
	5102-5145	733,068.00	E
E10 Building & Grounds E20 Vehicles	5200-5225, 5240	266,400.00	E
	5300-5380		
E30 Supplies		1,859,600.00	E
E40 Operations E55 Prof Services	5405-5547	525,506.00	E
	5550-5593	194,400.00	E
E60 Misc	5600-5650	136,850.00	E
E62 Intergovernmental Transfers	5625-5642	4,674,000.00	E
E68 Contract/Donations	5680-5682	0.00	E
E70 Grant	5700-5705	0.00	E
E72 Bond Expense includes Int Exp	5722	380,000.00	E
E80 Fixed Assets/Debt/Leases and Overlays	5800-5910	5,722,000.00	E
R10 Taxes Sales	4656	16,321,020.00	G
R15 Taxes Property	4150-4152	2,316,100.00	G
R20 License, Permits and Fees	4200-4258	556,750.00	G
R30 Membership Fees	4300-4323	389,000.00	G
R33 Rental Fees	4332-4354	171,995.00	G
R36 Park Program	4259-4260, 4360, 4390	162,000.00	G
R40 Fines and Forfeitures	4400-4428	1,006,430.00	G
R50 Sales of Service	4500-4534	1,514,000.00	G
R60 Misc Rev	4600, 4602, 4394, 4650	307,770.00	G
R62 Intergovernmental Revenues (Sales Tax)	4626-4629	15,950,020.00	G
R64 Reimbursement	4640, 4560	1,178,000.00	G
R66 Sale of Equipment	4900	25,000.00	G
R68 Donation Revenue	4680, 4682	2,500.00	G
R70 Grant Revenues	4700-4705	33,700.00	G
R74 Sponsorship Revenues	4740-4742	127,500.00	G
R85 Interest Revenues	4850	1,775.00	G
E01 Personnel	5000-5070	15,467,085.00	G
E10 Building & Grounds	5102-5145	1,301,758.00	G
E20 Vehicles	5200-5225	725,856.00	G
E30 Supplies	5300-5380	674,402.00	G
E40 Operations	5405-5547	1,082,413.00	G
E55 Prof Services	5550-5593	874,510.00	G
E60 Misc	5600-5650	542,645.00	G
E62 Intergovernmental Transfers	5625-5642	16,599,020.00	G
E68 Contract/Donations	5680-5682	92,500.00	G
E70 Grant	5700-5705	4,500.00	G
E72 Bond Expense includes Int Exp	5722	1,177,188.00	G
E80 Fixed Assets/Debt/Leases and Overlays	5800-5910	1,790,250.00	G

### R64 Reimbursement \_R66 Sale of Equipment **R62 Intergovernmental Revenues (Sales Tax) R68 Donation Revenue R70 Grant Revenues R85 Interest Revenues R74 Sponsorship Revenues** R60 Misc Rev **R50 Sales of Service** R40 Fines and Forfeitures **R10 Taxes Sales** R36 Park Program **R33 Rental Fees** R20 License, R30 Membership Fees Permits and **R15 Taxes Property** Fees **GOVERNMENTAL BUDGETED EXPENDITURES** E60 Misc



### **GOVERNMENTAL BUDGETED REVENUES**

### **ENTERPRISE BUDGETED REVENUES**



The use of Long Term Debt or Bonds is an essential item to many municipalties to allow them to fund larger more costly projects. Similar to individual financing a car, bonding allows city's to spread the expense of an item over the life of the item. In many cases city's assets like roads and water plants have thirty plus year life spans.

TOTAL CITY DEBT PAYMENTS											
Year	Total Govt	Total Bus.	Total City								
Original Par	39,380,000	20,245,000	59,625,000								
2022	2,117,469	1,438,411	3,555,880								
2023	2,123,044	1,065,073	3,188,117								
2024	2,117,569	1,069,637	3,187,205								
2025	2,115,588	1,083,754	3,199,341								
2026	2,117,063	1,087,757	3,204,819								
2027	2,116,613	1,096,511	3,213,123								
2028	2,121,425	1,105,269	3,226,694								
2029	2,115,675	1,113,619	3,229,294								
2030	2,121,613	1,121,966	3,243,579								
2031	2,120,788	1,125,093	3,245,880								
2032	2,120,272	1,138,371	3,258,642								
2033	2,121,988	1,146,258	3,268,246								
2034	2,116,597	958,182	3,074,779								
2035	2,117,966	235,919	2,353,884								
2036	2,117,806	233,744	2,351,550								
2037	2,120,263	236,131	2,356,394								
2038	2,115,225	233,156	2,348,381								
2039	2,118,434		2,118,434								
2040	2,119,734		2,119,734								
2041	1,480,750		1,480,750								
2042	1,483,550		1,483,550								
2043	1,480,150		1,480,150								
2044	1,480,700		1,480,700								
2045	1,480,050		1,480,050								
2046	1,483,200		1,483,200								
Total	49,143,528	15,488,850	64,632,378								

Only the City's limited Amendment 78 Financing counts as General Obligation Debt limited by State Statute to 20% of the assessed value of the property located within the City.

The Enterprise Debt Issuances are Revenue Bond Debt. Prior to issuing enterprise fund bonds, an analysis of current revenues and expenses is conducted to determine the revenues required to support a bond issue. The City's two Governmental Debt Issuances are Special Obligation Debt which is limited by the maximum amount of the special source (such as Sales tax or Franchise Fee) can generate within terms of bond covenants.

Governmental Debt													
Series	2016					2016			Total Govt				
Туре	Sales and Use					Franchise Fee							
	Tax Bonds					Rev Impro							
	12/1/2016					3/31/2016							
Original Par	28,755,000					10,625,000			39,380,000				
	Annual Drin	Appual											
Veer	Annual Prin	Annual	Interest Date	Interest Tax-	Interest Taxable	Annual Prin	Interest	Interest					
Year	(12/1) Tax-		Interest Rate	Exempt	Interest Taxable	(2/1)	Rate	Interest					
	Exempt	Taxable											
2022		700,000	2.25%	686,931	92,044	360,000.00	2.250%	278,493.76	2,117,469				
2023		720,000	2.375%	686,931	76,294	370,000.00	2.500%	269,818.76	2,123,044				
2024		735,000	2.375%	686,931	59,194	375,000.00	2.000%	261,443.76	2,117,569				
2025		750,000	2.375%	686,931	41,738	385,000.00	3.000%	251,918.76	2,115,588				
2026		770,000	1.875%	686,931	23,925	395,000.00	2.500%	241,206.26	2,117,063				
2027	95,000	690,000	1.375%/3.5%	686,931	9,488	405,000.00	3.000%	230,193.76	2,116,613				
2028	800,000		3.50%	683,606		420,000.00	3.000%	217,818.76	2,121,425				
2029	825,000		3.75%			430,000.00	3.000%	205,068.76	2,115,675				
2030	860,000		3.75%	624,669		445,000.00	3.000%	191,943.76	2,121,613				
2031	890,000		4.00%			460,000.00	3.000%	178,368.76	2,120,788				
2032	925,000		4.00%			475,000.00	3.375%	163,453.13	2,120,272				
2033	965,000		4.00%			490,000.00	3.375%	147,168.75	2,121,988				
2034	1,000,000		3.125%			505,000.00	3.375%	130,378.13	2,116,597				
2035	1,030,000		3.125%	-		525,000.00	3.375%	112,996.88	2,117,966				
2036	1,065,000		3.125%	-		540,000.00	3.375%	95,025.00	2,117,806				
2037	1,100,000		3.125%			560,000.00	3.625%	75,762.50	2,120,263				
2038	1,130,000		3.125%	-		580,000.00	3.625%	55,100.00	2,115,225				
2039	1,165,000		3.125%			605,000.00	3.625%	33,621.88	2,113,223				
2035	1,205,000		3.125%	-		625,000.00	3.625%	11,328.13	2,119,734				
2040	1,240,000		3.00%			023,000.00	3.02370	11,520.15	1,480,750				
2041	1,280,000		3.00%	-					1,483,550				
2042	1,315,000		3.00%						1,480,150				
2043	1,355,000		3.00%	-									
2044			3.00%	-					1,480,700 1,480,050				
	1,395,000		3.00%										
2046	1,440,000	4 205 000	3.00%		202 (22	8 050 000		2 151 110	1,483,200				
Total	21,080,000	4,365,000		11,294,736	302,683	8,950,000		3,151,110	49,143,528				
Insurance	No					No							
Current Rating	A .					•							
	A+		Creasial Flastic	an 0/0/1C		A	0						
Call Schedule	12/1/2026		Special Election			8/1/2021 @ 10	0						
Purpose	63		Amendment 6			Street Impr							
Security	64	l. I.	Series A Taxable;			Franchise Fees							
Refundable	Advance Refunda		\$24.5 mil in proje	ect funds; Restruc	ctured 2006;2007	Advance Refun	dable						
City Fund #	110-114, 147, 157					185,186	1 51 51						
_	-	-			and Com Dev, Eng,	Animal, Parks a	nd Fire Flee	ets					
	mendment 78 Borr				-	2025	2020	202-	2000				
Year	2020	2021	2022	2023	2024		2026	2027	2028				
Police Fleet	356,000	*50,000	335,952	335,952	335,952			-	-				
PD Tower/Equip		464,662	464,662	464,662	464,662	425,940	0	0	(				
PD 911 Equip	0	0	200,406	0	100,203		0	0	(				
PD Training Fac		0	/	124,140	123,223	123,223	123,223	0	C				
Com Dev	0	0	12,600	12,950									
Engineering	0	0	15,295	19,300									
Fire Trucks	172,500	172,500	172,368	164,228	200,215	200,215	200,215	200,215	83,423				
Parks	67,000	67,000	67,032	79,146	63,190	63,190	63,190	0	C				
Animal Van	0	0	5,450	8,460	8,437	8,437	8,437	0	0				
						4 450 057	205 005		~~ ~~~				
Totals	634,222	704,162	1,273,765	1,208,838	1,295,882	1,156,957	395,065	200,215	83,423				

Series				Busin	ess Type/Ente	erprise Debt				
Series	2017			2011	,,,,,,,,,,,,,,,,,,,,,,,,,,,,,,,,,,,,,,,		2012			Total Bus
	Water and									
Туре	Sewer			Water			Wastewater			
71	Refunding									
	11/30/2017			10/15/2014			4/15/2015			
Original Par	5,245,000			6,500,000			8,500,000			20,245,000
Year	Annual Prin (12/1)	Interest Rate	Interest	Semi Annual (4/15, 10/15)	Interest and 1% Service Fee	Interest	Semi Annual (4/15, 10/15)	Interest and 1% Service Fee	Interest	
2022	515,000	2.10%	101,116	324,673	0.75	33,106	419,766	0.75	44,751	1,438,411
2023	145,000	2.10%	90,301	330,379	0.75	30,660	427,144	0.75	41,589	1,065,073
2024	145,000	2.50%	87,256	336,186	0.75	28,171	434,652	0.75	38,371	1,069,637
2025	155,000	2.50%	83,631	342,095	0.75	25,639	442,292	0.75	35,097	1,083,754
2026	155,000	2.75%	79,756	348,108	0.75	23,062	450,066	0.75	31,765	1,087,757
2027	160,000	2.75%	75,494	354,226	0.75	20,440	457,976	0.75	28,375	1,096,511
2028	165,000	3.00%	71,094	360,453	0.75	17,771	466,026	0.75	24,925	1,105,269
2029	170,000	3.00%	66,144	366,788	0.75	15,056	474,217	0.75	21,414	1,113,619
2030	175,000	3.125%	61,044	373,235	0.75	12,293	482,552	0.75	17,842	1,121,966
2031	175,000	3.125%	55,575	379,795	0.75	9,482	491,034	0.75	14,207	1,125,093
2032	185,000	3.25%	50,106	386,471	0.75	6,621	499,665	0.75	10,508	1,138,371
2033	190,000	3.25%	44,094	393,263	0.75	3,709	508,447	0.75	6,745	1,146,258
2034	200,000	3.50%	37,919	199,216	0.75	747	517,385	0.75	2,915	958,182
2035	205,000	3.50%	30,919							235,919
2036	210,000	3.625%	23,744							233,744
2037	220,000	3.625%	16,131							236,131
2038	225,000	3.625%	8,156							233,156
2039			,							
2040										
2041										
2042										
2043										
2044										
2045										
2046										
Total	3,395,000		982,480	4,494,889		226,756	6,071,222		318,503	15,488,850
Insurance	No			No			No			
Current Rating	Not Rated			Not Rated			Not Rated		Interest	1,527,739
Call Schedule	12/1/2022			10/15/2020						
Purpose	Current Refu	nd 2008A,B		Water			WW		Int % of Debt	0.10
Security	Water/WW	,		Water			WW			
Refundable	Not Advance	Refundable		Advance Refu	undable					
Vac Truck	2023	2024	2025	2026	2027					
Wastewater	105,839	105,839	105,839	105,839	105,839	529,193				

### HR, Personnel and JESAP Overview

The city of Bryant uses the Job Evaluation and Salary Administration Program known as JESAP to evaluate its overall Personnel costs. This system is provided by an independent vendor named JER HR Group. JER HR Group also provides these services for several other city's within Arkansas and for the Arkansas Municipal League. The system compares the City of Bryant with 12 of these data sources. For the last six years with the budget process the most currently available JESAP study is reviewed and accepted by Council as well. This budget document is no different; acceptance of this Budget Book is also the acceptance of the current JESAP Report. During the last eight years in every JESAP report the City of Bryant has been significantly below the market. The City used to request the JESAP study only every other year. In an attempt to help to mitigate personnel issues in a more timely manner the city now requests this review each year. See the most recent JESAP recommendations below:

Exhibit Eight: Recommendations

1. Increase performing employees under minimum to at least minimum and/or above. (There are 34 employees under minimum with the latest outside market update.)

2. Dise the recommended salary budget funds seven percent (7.0%) to provide a market and merit adjustment based on employee performance and where each employee is within their salary range.

3. It has been three years since the salary ranges have been updated and given the significant increases in entry level pay around the country and Arkansas, we are recommending the proposed new salary ranges for 2023. The City will need to increase their base salary budget as noted in 2. above to avoid losing ground with the area municipalities and other employers.

Note further that in the JESAP report found the City has only 3 employees in the 4th quartile and none over max anymore. The last few years of changes have contracted our bell curve and shifted it to the negative. The city had 12 employees in the 3rd quartile, 73 in the 2nd quartile, and 105 in the first quartile (with the 34 below min. discussed above) totaling 227 when the information was submitted for the report.

	uivalent Budgeted I		yees	<u>sy i u</u>			-	
Function/Program		2019	2020	2021	2022	2023	New/Propos ed/Change	Vacant or Frozen (Yellow)
—	Staff attorney	2019	-	-	2022	2023	0	
General government		1	0	0	0	0	0	
	Elected attorney	3	3	3	1	4	0	0
	Mayor 's office				4	-	-	0
	Human resources	3	3	3		3	0	
	Finance	4	4	4	5	5	0	1
	City clerk	1	1	1	1	1	0	
	Office of Technology	1	2	2	2	2	0	
	Engineering	0	4	4	4	4	1	
Code	Combined into one Dept	2	2	2	7	7	0	0
Planning	Com. Dev in 2022	5.5	5	5	0	0	0	
Animal Control		4	6	6	10	10	0	2
Court (includes the Judg	e who is paid by the County)	8	8	8	8	8	0	
Parks	Admin	4	3	2	2	2	0	
	Parks	14	13	17	16	16	0	0
	Recreation/Part Time Starting in 2021	3	4	10	10	10	0	
Public Safety - Fire	Uniform	48	49	49	49	49	0	
	Clerical	1	1	1	1	1	0	
Public Safety - Police	0600 Uniform	37	39	39	43	43	0	0
	0620 Uniform (SRO)	8	8	8	8	8	0	
	0610 Communication (Dispatch	10.5	10	10	12.5	10.5	-2	0
	0600 Clerical	1.5	2	2	2	2	0	
Public works	Admin (includes Customer Service 3 and Pumps&Controls 4)	12	12	12	13	11	0	2
	Stormwater (MS4)	3	3	3	3.5	2	0	2
	· · ·	3 14	13	3 13	 	2 13	5	0
Enternaria e fruede	Street and drainage			13	13.5	13	5	0
Enterprise funds	Water	5	7	1	1	1	1	4
<b>T</b> ( )	Wastewater	19	14	14	21	16	0	4
Total		213	217	226	246.5	235.5	6	13
SOURCE: HR		(A)	(B)	(C.)	(D)			

(A) For the 2019 Budget the temporary position in the Mayor's office was removed and a Part Time Code Enforcement Officer was proposed and a new SRO officer to be paid half from the school was added to PD.

(B)in 2020 the Staff Attorney position was combined with Elected City Attorney position. IT was hired in house with one staff. Engineering was moved out of Public Works to become its own four person department. Animal control added two new postions. Parks reduced its Admin by one position and moved one from Parks to Rec. The new Fire Marshal position was added in 2020. One SAT was added in PD along with a Public Information Officer and Administrative Assistant.

(C.) a more precise budgeting for Parks Part Time Position led to 10 being reflected here, see the Parks organization chart for further clarification. Police moved two SAT positions to K9.

(D) One position was added in the Mayor's office, a Facilities Manager. One position was added in the new Community Development dept, a Grants Manager and one position was added in Finance, a Purchasing Coordinator. 1 Proposed Animal Tech was added and two part time ones. 6.5 Positions were added to Police. A mistake was made last year and the Warrants officer was left off the org chart. A Partime and two full time positions in Dispatch. Corporals were removed from the Organization Structure and 4 Uniform positions were added. 8.5 Positions were added across Public Works mostly in

Wastewater.

In 2023 only one position has been added to the General Fund in Engineering and that position has been frozen for the first quarter in these budget numbers. Additionally the position added in 2022 in Finance for Purchasing is also frozen for the first quarter. The three requested in Finance were not budgeted in these numbers for 2023 for the entire year due to cash flow considerations. They will have to be revisited by Council at a later date. The Meter Tech for water is included in these 2023 budget numbers along with the positions for Street and Stormwater.

## Education and Certification Pay Budgeted by Function/Program

	-			
Function/Program		Education	Certifications	Total
General government	City attorney	4,692	0	4,692
	Mayor 's office	4,560	1,500	6,060
	Human resources	3,000	0	3,000
	Finance	3,000	1,200	4,200
	City clerk	1,542	0	1,542
	Office of Technology	0	600	600
	Engineering	1,200	9,000	10,200
	Com. Dev started in 2022	5,400	9,100	14,500
Animal Control		600	7,500	8,100
Court (includes the Judg	e who is paid by the County)	2,400	2,160	4,560
Parks	400 Dept	6,000	6,000	12,000
	430 Dept	4,400	8,100	12,500
Public Safety - Fire		11,400	69,280	80,680
Public Safety - Police	600 Dept General	13,800	48,436	62,236
	610 Dept Dispatch	600	0	600
	620 Dept SRO	0	7,515	7,515
Public works				
	Stormwater (MS4)	2,250	8,400	10,650
	Street and drainage	450	21,540	21,990
Enterprise funds	Water	2,250	16,500	18,750
	Wastewater	1,650	39,060	40,710
Total		69,194	255,891	325,085
SOURCE: Input into Spri	ngbrook GL Software Extended B	udgeting Module by	the HR Departme	ent Head.

Function/Program	Performance Measure	2019	2020	2021	2022	
	Focus Area - Smart Growt	h				
City attorney	# of Contracts Reviewed	NA	(B)	20		
	Verdicts Received/Cases Presided	NA	6740	6213		
Mayor 's office	# of Meetings Presided over	24	17	24	24	
Human resources	# of Intakes Processed	60	51	70		
	# of Exits Processed	46	55	61		
COVID increased need	WellnessFair/Clinics/On Boarding	1	1	9		
	New Hire Orientations	55-60	45-50	60-65		
	# of employees retained 5+ years	107	110	127		
Finance	# of Purchase Orders Processed	9814	8937	9011	7300	thru 10/10
	Audit Submissions Timely	Yes	Yes	Yes	Yes	
	Budget Book Award Received	Yes	Yes	Yes	Yes	
City clerk	# of Resolutions Processed	61	29	38	29	thru 10/10
	# of Ordinances Processed	32	27	33	27	thru 10/10
Office of Technology	# of Computer Deployed	19	41	15	8	thru 10/19
	# of Laptops Deployed	7	6	9	21	
Engineering	# of Projects Reviewed	NA	22	22	41	thru 10/10
	# of Prelim Plans/Plats Reviewed	NA	52	36	103	thru 10/10
Community Development	# of Business Licenses Issued		906	879		
	# of New residential Permits	130	115	128		
	# of New commercial Permits	17	15	22		
	Focus Area - Public Safet	y				
Animal Control	# of Animal Impounds	931	910	934	762	Thru 10/7/
	# of Animals Claimed	166	193	183	152	
	# of Adoptions	409	363	281	206	
	# of Pet Registrations	215	674	184	173	
	# of Special Events Held/Attended	17	14	12	9	
Courts	# of Cases Filed	10135	8150	9634		
	# of Dismissals	501	277	434		
	# of Guilty Pleas	4083	2326	1965		
	# of Bond Forfeits	2038	1240	41		
	# of Nol Prossed	1475	1661	1936		
	# of Finding Entered	291	1059	1982		
	# of Other	211	186	294		
	# of Cases Closed	8599	6749	6652		
	ISO Rating of a Class I, Reviewed					
	and awarded every four years last			Ň		
Public Safety - Fire	reviewed in 2021 # of Community Outreach Programs -	Yes	Yes	Yes		
	Fire Fest, Citizen Academy and	3	3	3		
	School Outreach					
*available by station	# of calls for Fire	126	99	107	113	Thru 9/19/
*available by station	# of Calls for Medical	1774	1881	2207	1598	
*available by station	# of Calls for Other Items	1024	813	1024	730	
Public Safety - Police	# of calls for service	22036	29773	24442		Thru 10/18
, -··	Other Calls	17386	26417	11088	13168	
	Accident Calls	1434	1171	1171	1086	
	Business Alarms	912	677	983	648	
	Residential Alarms	540	385	453	275	
	Breaking and Entering	236	224	296	143	
	Shoplifing	311	304	570	236	
	911 Hang Up Calls	1217	595	935	952	
	Extra Patrols	10924	11406	8946	8899	

PW Customer Service	# of Bills Processed					
and Pumps&Controls						
		111294	113129	111164		
(F	) # of Late Notices	20702	10034	16982		
	# of new acts processed	2149	2123	1964		
	# of Work Orders Completed	7612	6909	6781		
PW Water	Unaccounted for Water Loss Avg	25%	38%	20%		
PW Wastewater	Linear Feet of Pipe Bursting	900 ACT	2100 in house	3000 in house		
	Linear Feet of Open cuts	450	0	1070		
	# of Manhole rehabs/replacements	53	37	38		
	Focus Area - Connectivit	у				
PW Street and drainage	# of miles paved	(D)	(D)	6		
	# of Sidewalk repairs (linear feet)	(D)	(D)	100		
	Linear feet of culvert installs	(D)	(D)	525		
	Linear feet of swale rehabs	(D)	(D)	350		
PW Stormwater (MS4)	# of Outreach events	1	0	1		
	# of flood mitigation events	0	0	0		
Focus Area - Health and	Quality of Life	2019	2020	2021	2022	
Parks	# of Youth Participants	3015	1819	3283	3759	Thur 1
	# of Swim Lessons Provided	4158	1568	3385	5187	
	# of Youth Sports Tournaments	51	31	48	42	

10/1(

(A) Note that Water and Wastewater also play a large role in the Health and Quality of Life Focus Area. (B) only from Oct, Nov, and Dec of 2020 when the City Attorney began employment.

(C.) Police was only able to obtain this metric for the current year but will start tracking it now going forward.

(D) In 2021 a new Director for PW was hired. Previous numbers are not available.

(E.) Fire differences are due to inspections were greatly reduced because of COVID mitigation.

(F) Note that Late Notices were suspended from April to Sept of 2020 due to COVID.

## **Governmental Funds**

The City has two major Governmental Funds - the General Fund and the Street Fund. The General Fund includes the Sales Tax Fund 002, and the Franchise Fee Tax Fund 003 when it is shown in the audited financial statements. However, so that the individual budgeted lines can be viewed by Council those funds are broken out in this budget book and shown under the Non Major Governmental Funds section. General Fund includes the following departments as well. Administration which includes the Mayor, City Clerk, Office of Technology, Human Resources, and Finance. 0100 is this department's code. IT has a code of 0110. The new Engineering Department has a code of 0160. Animal Control is department 0200. The Court system is shown in department 0300. However, note that the Judge is elected and half of the Courts costs are borne by the city and half by the county. Parks and Recreation is shown by park in the following departments 0400 for Parks General, 0410 for Mills Park, 0420 for Midland Park, 0430 for Bishop Park and Center, 0440 for Alcoa Park and 0450 for Ashley Park. The city has a few more small parks but the expenses associated with these are shown under Parks General 0400. The Fire Department is in the General fund under 0500 and the reciprocal agreement the City has with Springhill Fire District is shown under department 0510. The Police Department is shown under Departments 0600 for General Patrol and Administration of PD. 0610 is the department that shows the costs and revenues associated with Dispatch and 911 calls. The 0620 department shows the costs and revenues associated with the School Resource Officer Program. The City and the School District split these costs. The K9 unit costs are shown under department 0630. The New Community Development Department is shown under department 0700. The General Fund accounts for all the City's financial resources of the general government except those required to be accounted for in another fund.

The Street Fund is 080 and is a special revenue fund used to account for all activities associated with maintaining and constructing streets. Arkansas statutes that provide funding for street and drainage projects require that these activities be accounted for separately. The Street Fund is financed by state turnback funds and a portion of a state wide 1/2 cent sales tax and 30% of the 1% Designated Tax.

While Street is a Governmental Fund it is managed under the Public Works Director with all the Enterprise Funds.

Other Governmental Funds are shown together and listed in this document as Non Major. These Non Major Funds include some Agency, Debt and Construction Funds.

# Elected Mayor (2019 - ) at City Hall - 210 SW 3rd St.



Mayor Allen Scott

The Mayor's office is responsible for overseeing departments and executing policies, including:

- Assuring that all City services are delivered to the citizens of Bryant in an effective, efficient, and equitable manner and in compliance with City Council policy
- Overseeing long-range planning and improvement of departmental management and service delivery
- Serving as a catalyst for developing community-wide goals and mobilizing the resources to attain them

Serving as the primary outreach arm of the City government to other cities the business community, and other government agencies.

#### 2022 Accomplishments:

1. Continued to monitor city spending to protect the financial security of the city.

2. Continued live streaming of council meetings and other public city meetings.

3. Received an additional \$3,000,000 in grants from Metroplan for Bryant Parkway construction. Total Grant funds are now \$7,000,000.

4. AWIN Tower now operational providing better radio coverage for Police and Fire.

5. Dontinued to make improvements to stormwater infrastructure to mitigate flooding.

6. ∎eceived a \$300,000 grant to improve drainage in the Raintree Area.

7. Continued to make improvements to the Water and Wastewater Infrastructure.

8. Evaluated three different water meter reporting systems to determine the best one to replace the existing system.

9. Continued to meet with local officials to build relationships and work together for the betterment of Bryant.

10.2 ontinued to update city policies and procedures for more effective operations.

11.Continued to work to increase pay to city employees to aid in retention and to make Bryant more competitive.

12.<sup>2</sup> ompletion of Police training facility.

13.Designed/added multipurpose trails to improve quality of life in Bryant.

14. In merous improvements to our Parks system to improve quality of life in Bryant.

15.Began the conversion of accounting software from Springbrook to Tyler.

2023 Goals:

1. Continue to Strengthen communication between the city administration, council, and residents.

- 2. Continue to collaborate with the Chamber of Commerce to attract new business and industry to Bryant.
- 3. Continue to update and improve city policies and procedures to enhance the efficiency of city government.
- 4. Continue with the construction of Bryant Parkway.
- 5. Continue to improve the city water and wastewater infrastructure.
- 6. Continue to improve connectivity to improve traffic flow through Bryant.
- 7. Continue to ensure public safety through continuous improvements in the police and fire departments.
- 8. Continue to improve the city stormwater system to mitigate flooding problems and improve property values.
- 9. Continue the multi-year improvements to the city park system to increase livability in Bryant.
- 10. Improve fiscal responsibility and community communication through the implementation of new software.
- 11. Continue to work with City Council to ensure the smooth running of the city government.
- 12. Work to increase bilingual access for our residents through the city website and interactions.

In addition to all the department heads reporting directly to the Mayor two other positions do as well, the Mayor's Assistant/Legal Assistant and Maintenance for City Hall.

Mayor's Secretary/Legal Assistant, Jordan Reynolds Facilities Manager, Josh Glenn

# Elected City Clerk at City Hall - 210 SW 3rd St.

Elected City Clerk, Mark Smith



The City Clerk is an elected official, who like the Mayor and Council, works for the citizens.

Mission Statement: To ensure the City's legislative processes are open and transparent by providing a bridge between citizens and government through the dissemination of information, and to ensure the preservation, access and integrity of records required to be stored for legal and business purposes.

The Clerk's office provides staff support for the City Council, preparing and maintaining the Council meeting minutes and maintaining public access of the Ordinance Manuals. The City Clerk is responsible for recording and publicizing the proceedings of the meetings, preparing the council approved ordinances and resolutions which are numbered, signed by the mayor and attested by the clerk and sealed. The Clerk is the legal custodian of the city's official records and city seal.

It is also the duty of the City Clerk to receive, file, and retain the Code of Ethics and Financial Disclosure Statements from appointed municipal commissioners and elected officials, including the mayor, aldermen, clerk, treasurer, city attorney, and municipal judge and to work in cooperation with the Saline County Election Commission to prepare for City Elections. The term of office for the City Clerk is four years.

# Elected City Attorney at City Hall - 210 SW 3rd St.

#### Ashley Clancy

Mission Statement: It is the mission of the City Attorney's Office to provide sound legal advice to the Mayor, City Council, City Departments, Commissions and Committees. It is also our mission to initiate and defend legal actions on behalf of the City, which may include City employment and personnel matters, condemnations, property issues, zoning issues, contract and lease disputes, and other causes of action in both State and Federal Courts.

Additionally, it is the mission of this office to prosecute in the criminal division of Bryant District Court misdemeanor offenses, traffic law and ordinance violations which occur within the city Limits in a thorough, efficacious, and equitable manner and to assist the authorized and assigned departments in the enforcement of laws and the protection of the health, safety, and welfare of the citizens of the City of Bryant.

Goals

1. To promote integrity in all facets of work and professional conduct.

2. To serve our community with competent professional legal representation.

3. To treat all persons with a professional, respectful and compassionate manner.

4. To be accountable for ensuring the policies of the office and the needs of the community are served.

5. To be open and forthright in our communications with all parties involved in any city legal related issues.

Legal Advice to the Public

The City Attorney is the attorney for the City of Bryant as represented by the elected Mayor and Council Members. Because of that relationship, the office cannot represent or provide legal advice to the public, individual citizens or private organizations.



## The Human Resources Department at City Hall

HR Manager, Alisha Runnells

HR Assistant, Osha Martin



Human Resources Director, Charlotte Rue

Charlotte started at the City in Oct of 2015.

Mission Statement: The City of Bryant Human Resources Department is committed to providing all of our employees a stable and safe work environment with equal opportunity for learning, professional and personal growth. We strive to support our City's mission through the development of programs designed to help us recruit and retain the best of the best to serve our City. Through effective and consistent HR processes we are able to provide essential services to our employees.

2022 Accomplishments:

- 1. Implemented the Certification Pay Program.
- 2. Began the process of software conversion for General Ledger Software.
- 3. Participated in the build out and updating of the City Website.
- 4. Continued to update policies for all departments.
- 5. Successfully on boarded 66 new employees (thru 10/10/22).
- 6. Implemented consistent City of Bryant employee Badges.

2023 Goals:

1. Continue to update policies and position descriptions to try to recruit and retain top employees.

2. Continue to work on the software transition to Tyler Incode General Ledger Software.

3. Continue to educate employees about aspects of their health benefits in an effort to reduce our insurance costs.

4. Establish a comprehensive and effective document retention program.

## The Finance Department at City Hall



Finance Director, Joy Black, joined the City of Bryant in August of 2014

Accounts Payable Technician, Tabatha Koder Finance Coordinator I, Crystal Winkler

Finance Coordinator II, Nichole Manley

OPEN - Purchasing Manager, approved in 2022, frozen in 2023 through first quarter.

Mission Statement: In the spirit of excellence, integrity, and dedication, the Finance Department is committed to providing timely, accurate, clear and complete information to other city departments, the Council, and the community.

2022 Accomplishments:

- 1. Completion of the 2021 Audit, submitted to Council at the Aug 31st 2022 Council meeting.
- 2. For the 5th year in a row obtained the GFOA Budget Book Award.
- 3. Assisted with the Bryant Parkway financial management.
- 4. Continued to adhere to the Record Retention and Destruction Policy.
- 5. Began the general ledger conversion process.
- 6. Trained and put procedures in place to have back ups in the Finance Department for key functions.

2023 Goals:

- 1. Complete the 2022 Audit on or before June 30th of 2023.
- 2. For the 6th year in a row obtain the GFOA Budget Book Award.
- 3. Continue to explore aligning the funding for fleet vehicles across the city.
- 4. Assist the Mayor in finding funding opportunities for the completion of the Bryant Parkway.

5. Continue to support the personnel in continuing their accounting and department education goals, including obtaining certificates.

- 6. Continue to work with the Department Heads on 5 year plans for Capital and Operations.
- 7. Continue the process of upgrading the General Ledger Software.
- 8. Work with the Mayor to develope the new Purchasing Position funded in this Budget Document.

## Information Technology (IT) Department - at City Hall



IT Director, Gordon Miller

Joined the City of Bryant in 2019

Systems Administrator, Stacy Reynolds

Mission Statement: The City of Bryant Information Technology Department is committed to providing timely technical support for all departments in the city. We are responsible for maintaining, updating, and growing the City's network, as well as keeping it secure. We assist all departments with finding technical solutions that fit their needs, and strive to keep up with the ever-changing technology advances.

2022 Accomplishments:

- 1. Ordered and installed new servers at City Hall
- 2. Aquired and configured new laptops for Police Department Patrol Vehicles
- 3. Implemented city-wide Wi-Fi at City Hall, Public Works, & Animal Control
- 4. Set up computer, web camera, and televisions in Public Works conference room
- 5. Assisted with the migration from Springbrook to Tyler Incode
- 6. Upgraded our electronic door access control system
- 7. Upgraded our server backup software and appliance
- 8. Upgraded our antivirus to include cybersecurity monitoring and mitigation services
- 9. Reduced the number of Comcast accounts used by the City, saving \$600 per month

2023 Goals:

- 1. Upgrade or decommission any servers that are running Operating system less than 2019.
- 2. Implement network wide web filtering
- 3. Complete the implementation of the city-wide Wi-Fi network
- 4. Upgrade / Replace all network infrastructure switches
- 5. Bring Courts' computers onto the City domain network

## Engineering Department - at City Hall

Previously (pre 2020) under the Public Works Area, Engineering was moved to Administration in order Engineering Department to be used by all departments not just Public Works going forward. Director, Ted Taylor Director effective 2020 Mission Statement: Provide a centralized department to design, review, and commission engineering and construction projects for the responsible growth of this City. To further institute construction practices and inspection standards to insure strong and well maintained city infastructure. Construction Proposed Designer NEW **Construction Project Construction Project** Funded in this Budget Project Coordinator, Coordinator, Coordinator, **Book Draft after the First** Scott Chandler Joe Henry Daran Robertson Quarter is complete 2022 Accomplishments: Completed Hilltop/Springhill Road Intersection Stormwater Construction Project. 2. Oversaw the design of the final section of the Bryant Parkway and awarded construction contract. 3. Oversaw and managed \$500k of Stormwater Projects within area of Raintree and Debswood. 4. Designed and managed construction of various parks projects - Alcoa 40 Pavilion, Mills Park Pavilion and Tennis Courts. 5. Managed construction and designed foundation for Bryant PD Modular Shooting Range.

- 6. Worked with regional (Saline County) agencies to advance securing an additional water supply for the city of Bryant.
- Worked with the Public Works Dept on future project to replace all water meters.
- 8. Managed and inspected 28 construction projects this year to date 10/12/22.

#### 2023 Goals:

- 1. Complete Bryant Parkway Phase 2 construction.
- 2. Oversee desgin of extension of waterline along new Parkway.
- 3. Transition city infrastructure asset information to new tracking software.
- 4. Maintain The City GIS and keep current.
- 5. Expand department to include more design capabilities.
- 6. Desgin new south water plain and water storage infrastructure.
- 7. Complete city wide stormwater management plan.

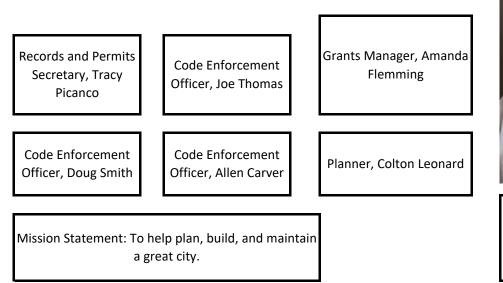
8. Continue to develop, design, and install stormwater mitigation projects.

	Administration														
	Revenues														
Cat.	Description	20	23 Requested		2022 Budget	2	022 Estimated		2021 Actuals						
R10	Taxes - Sale	\$	-	\$	-	\$	-	\$	-						
R15	Taxes - Property	\$	872,400.00	\$	872,400.00	\$	670,082.00	\$	918,268.00						
R20	Licenses Permits & Fees														
R30	Membership Fees														
R33	Rental Fees														
R36	Park Program Fees														
R40	Fines & Forfeitures														
R50	Sale of Services														
R60	Miscellaneous Revenue	\$	1,000.00	\$	1,000.00	\$	10,046.88	\$	20,318.00						
R62	Intergovernmental Tsfrs	\$	6,485,008.00	\$	6,113,336.00	\$	4,584,998.98	\$	4,975,000.00						
R64	Reimbursement														
R66	Sale of Equipment														
R70	Grant Revenue														
R74	Sponsorships														
R85	Interest Revenue	\$	1,000.00	\$	1,000.00	\$	-	\$	1,021.00						
B	Totals	\$	7,359,408.00	\$	6,987,736.00	\$	5,265,127.86	\$	5,914,607.00						

	Expenses												
Cat.	Description	20	2023 Requested 2022 Budget 20			20	22 Estimated	2021 Actuals					
E01	Personnel Expense	\$	526,238.87	\$	704,878.55	\$	487,224.05	\$	417,130.02				
E10	Building & Grounds Exp	\$	49,746.24	\$	57,478.89	\$	37,730.08	\$	53,616.18				
E20	Vehicle Expense	\$	14,400.00	\$	12,189.24	\$	12,108.01	\$	10,074.80				
E30	Supply Expense	\$	12,900.00	\$	16,700.00	\$	17,580.19	\$	13,735.37				
E40	Operations Expense	\$	99,812.00	\$	82,400.00	\$	14,674.77	\$	45,601.30				
E55	Professional Services	\$	96,290.00	\$	126,690.00	\$	71,703.10	\$	50,316.76				
E60	Miscellaneous Expense	\$	204,645.00	\$	224,920.00	\$	201,739.02	\$	130,074.35				
E62	Intergovernmental Tsfr												
E68	Donation Expense	\$	90,000.00	\$	90,000.00	\$	73,771.53	\$	90,000.00				
E70	Grant Expense												
E72	Bond Expense												
E80	Fixed Assets	\$	19,000.00	\$	226,460.00	\$	46,061.74	\$	15,327.66				
E85	Interest Expense	\$	300.00	\$	1,700.00	\$	-	\$	-				
	Totals	\$	1,113,332.11	\$	1,543,416.68	\$	962,592.49	\$	825,876.44				

# The Community Development Department

at City Hall





Director, effective 12.19.17, Truett Smith, overseeing new combined department starting 1/1/21.

#### 2022 Accomplishments:

- 1. Converted the dept to Tyler Energov System!
- 2. Proposed new sign ordinance.
- 3. Filled new grant coordinator position.
- 4. Made revisions to street and trails plans.
- 5. Received \$300K in grant funding for trails.

2023 Goals:

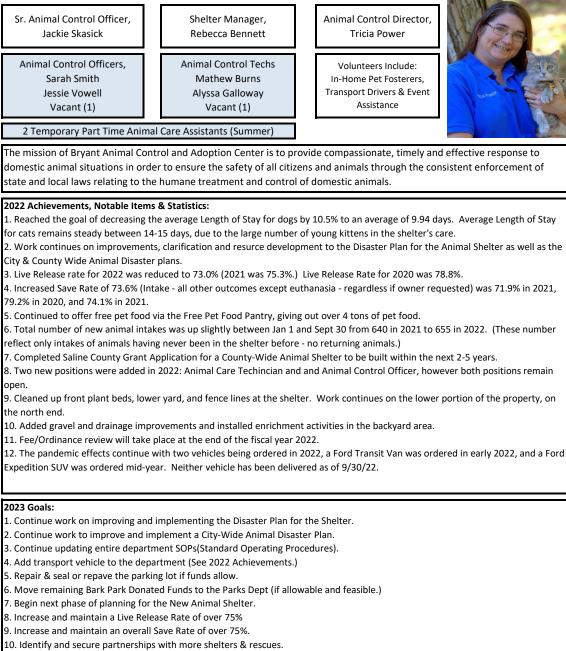
- 1. Implement new sign code.
- 2. Find and complete new grant opportunties.
- 3. Further cross train inspections personnel.
- 4. Optimize our new software to make our processes more efficient.

					-					1
			Community	De	velopment					ļ
			Rev							
Cat.	Description	202	23 Requested	2	022 Budget	20	22 Estimated	2	021 Actuals	
R10	Taxes - Sale	\$	90,000.00	\$	64,000.00	\$	72,290.17	\$	66,412.28	
R15	Taxes - Property							\$	44,475.73	in 456
R20	Licenses Permits & Fees	\$	527,250.00	\$	515,270.00	\$	369,188.32	\$	468,358.97	
R30	Membership Fees									
R33	Rental Fees									
R36	Park Program Fees									
R40	Fines & Forfeitures									
R50	Sale of Services									
R60	Miscellaneous Revenue	\$	-	\$	12,850.00	\$	3,326.97	\$	5,083.04	
R62	Intergovernmental Tsfrs									
R64	Reimbursement									
R66	Sale of Equipment									
R70	Grant Revenue									1
R74	Sponsorships									1
R85	Interest Revenue									1
	Totals	\$	617,250.00	\$	592,120.00	\$	444,805.46	\$	584,330.02	1

	Expenses											
Cat.	Description	202	23 Requested	2	022 Budget	20	22 Estimated	2	021 Actuals			
E01	Personnel Expense	\$	586,823.91	\$	562,924.13	\$	392,735.07	\$	265,735.89			
E10	Building & Grounds Exp	\$	8,705.00	\$	8,574.00	\$	5,696.56	\$	3,520.00			
E20	Vehicle Expense	\$	12,400.00	\$	11,599.57	\$	9,584.16	\$	13,659.93			
E30	Supply Expense	\$	4,500.00	\$	4,000.00	\$	1,943.59	\$	12,692.16			
E40	Operations Expense	\$	45,300.00	\$	42,300.00	\$	37,559.82	\$	15,734.96			
E55	Professional Services	\$	57,700.00	\$	62,700.00	\$	18,931.02	\$	28,145.00			
E60	Miscellaneous Expense	\$	30,000.00	\$	41,025.00	\$	4,069.74	\$	1,879.13			
E62	Intergovernmental Tsfr											
E68	Donation Expense											
E70	Grant Expense											
E72	Bond Expense											
E80	Fixed Assets	\$	12,650.00	\$	12,650.00	\$	9,035.68					
E85	Interest Expense	\$	300.00	\$	300.00	\$	-					
	Totals	\$	758,378.91	\$	746,072.70	\$	479,555.64	\$	341,367.07			

# Animal Control and Adoption Center

#### - located at 25700 Interstate 30



- 11. Complete Euthanasia Certification for all ACTs & ACOs.
- 12. Begin creating and plementing an in-house spay/neuter clinic for 2024.
- 13. Write and issue RFQs/RFPs for in-house veterinary care.





Animal Control performs a variety of functions, and hosts many events throughout the year. From Top Left, clockwise: ACOs Sarah Smith and Jackie Skasick work to socialize and exercise a dog at the shelter after snow blanketed the area. ACO Jessie Vowell carries in a goat that was brought to the shelter. Sr. ACO Skasick sets a trap for a group of skittish kitties. New gravel allows for rainwater run off in the outside exercise pens. An officer holds a rescued bird.







	Animal Control										
			Reve	nue	S						
Cat.	Description	202	23 Requested	20	022 Budget	20	22 Estimated	20	21 Actuals		
R10	Taxes - Sale										
R15	Taxes - Property										
R20	Licenses Permits & Fees	\$	29,500.00	\$	29,500.00	\$	21,374.87	\$	30,021.52		
R30	Membership Fees										
R33	Rental Fees										
R36	Park Program Fees										
R40	Fines & Forfeitures	\$	6,000.00	\$	6,000.00	\$	5,280.00	\$	8,155.00		
R50	Sale of Services										
R60	Miscellaneous Revenue										
R62	Intergovernmental Tsfrs	\$	631,001.00	\$	593,834.00	\$	445,374.00	\$ !	525,000.00		
R64	Reimbursement										
R66	Sale of Equipment										
R70	Grant Revenue										
R74	Sponsorships										
R85	Interest Revenue	\$	-	\$	-	\$	-	\$	-		
B	Totals	\$	666,501.00	\$	629,334.00	\$	472,028.87	\$	563,176.52		

			Expe	nse	S				
Cat.	Description	202	23 Requested	20	022 Budget	20	22 Estimated	20	021 Actuals
E01	Personnel Expense	\$	665,161.14	\$	637,347.78	\$	376,714.33	\$	425,210.20
E10	Building & Grounds Exp	\$	46,696.00	\$	65,176.00	\$	32,005.69	\$	42,398.14
E20	Vehicle Expense	\$	14,405.90	\$	14,576.93	\$	9,037.80	\$	7,258.19
E30	Supply Expense	\$	21,950.00	\$	20,900.00	\$	11,485.34	\$	14,896.43
E40	Operations Expense	\$	3,945.00	\$	15,945.00	\$	880.60	\$	3,247.00
E55	Professional Services	\$	35,000.00	\$	35,000.00	\$	21,668.60	\$	32,622.94
E60	Miscellaneous Expense	\$	4,000.00	\$	13,650.00	\$	13,570.80	\$	5,261.97
E62	Intergovernmental Tsfr								
E68	Donation Expense								
E70	Grant Expense								
E72	Bond Expense	\$	7,680.00	\$	4,800.00	\$	3,822.33	\$	-
E80	Fixed Assets	\$	-	\$	51,000.00	\$	3,836.19	\$	-
E85	Interest Expense	\$	780.00	\$	300.00	\$	396.16	\$	-
	Totals	\$	799,618.04	\$	858,695.71	\$	473,417.84	\$	530,894.87





Judge Stephanie Cassady

at City Hall 208 SW 3rd Street

Mission: To serve the people by efficient and accessible administration of justice for all, to treat everyone with integrity, fairness and respect.

Executive Assistant to the Judge, Debora Midget

District Court Clerk, Lindsey Dinwiddle Trial Coordinator, Jackie Lindsey Deputy Court Clerks: Deana Pankey Debra Styles Grace Buchanan

Ancillary District Court Clerk, Melanie Smith

In Arkansas, district courts were formerly known as municipal courts before the passage of Amendment 80 to the Arkansas Constitution in 2000. Act 3 and Act 627 of 2009 created 25 pilot district judgeships in the state, two of which are in Saline County. The Saline County District Courts exercise countywide jurisdiction over misdemeanor criminal cases, preliminary felony cases, and in certain types of civil cases in matters of less than \$25,000. There are no jury trials in district court. In a district court trial, the judge makes both findings of fact and rulings of law.

A small claims division of the Saline County District Court is administered by the Bryant Department and presided over by Judge Casady of the Bryant Department. This small claims division provides the citizens of Saline County a forum in which citizens may represent themselves to resolve minor civil matters. No attorneys may take part in litigation in the small claims division.

	Courts											
			Rever	nues								
Cat.	Description	202	23 Requested	2022 Budget	20	22 Estimated	2021 Actuals					
R10	Taxes - Sale											
R15	Taxes - Property											
R20	Licenses Permits & Fees											
R30	Membership Fees											
R33	Rental Fees											
R36	Park Program Fees											
R40	Fines & Forfeitures	\$	532,900.00	\$ 532,900.00	\$	370,247.07	\$ 537,418.17					
R50	Sale of Services											
R60	Miscellaneous Revenue	\$	50,520.00	\$ 50,520.00	\$	38,429.01	\$ 52,235.28					
R62	Intergovernmental Tsfrs											
R64	Reimbursement	\$	160,000.00	\$ 160,000.00	\$	173,130.76	\$ 175,867.43					
R66	Sale of Equipment											
R70	Grant Revenue											
R74	Sponsorships											
R85	Interest Revenue	\$	-	\$-	\$	-	\$-					
8	Totals	\$	743,420.00	\$ 743,420.00	\$	581,806.84	\$ 765,520.88					

	Expenses										
Cat.	Description	202	23 Requested	20	022 Budget	20	22 Estimated	20	021 Actuals		
E01	Personnel Expense	\$	502,237.10	\$-	462,240.15	\$	374,768.06	\$3	376,743.11		
E10	Building & Grounds Exp	\$	23,646.00	\$	23,646.00	\$	10,330.14	\$	19,726.54		
E20	Vehicle Expense										
E30	Supply Expense	\$	11,000.00	\$	11,000.00	\$	5,966.51	\$	10,612.79		
E40	Operations Expense	\$	3,000.00	\$	3,000.00	\$	1,608.08	\$	1,017.41		
E55	Professional Services	\$	5,500.00	\$	5,500.00	\$	3,651.16	\$	51.72		
E60	Miscellaneous Expense	\$	147,474.00	\$	4,440.00	\$	2,060.05	\$	3,056.70		
E62	Intergovernmental Tsfr										
E68	Donation Expense										
E70	Grant Expense										
E72	Bond Expense										
E80	Fixed Assets										
E85	Interest Expense										
	Totals	\$	692,857.10	\$	509,826.15	\$	398,384.00	\$	411,208.27		

Highlighted in Green above is the difference from the new County Jail Contract for \$143K.





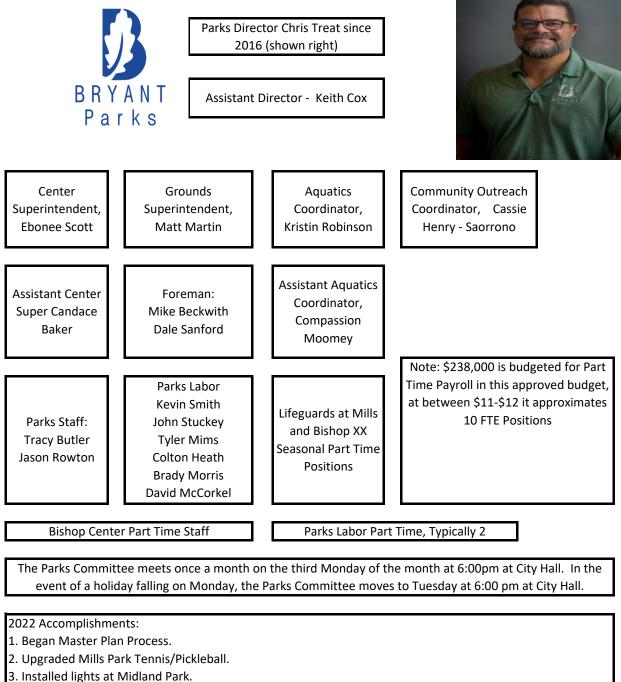






Bryant Parks & Recreaction Department exists to provide exceptional opportunities to enjoy the beauty of nature, the wonder of relationships, and experiences that remind us what it means to be human.

# Parks and Recreation Department



- 4. Rewrote Parks Committee Bylaws.
- 5. Created Parks Videos for website and social media.
- 6. Finished Alcoa 40 Pavilion and Restrooms.

#### 2023 Goals:

- 1. Finalize Parks Master Plan.
- 2. Work with community leaders to create funding mechanisms for capital improvement needs.
- 3. Complete Phase II of the Aquatics Center Upgrades, on the CIP Request list at the back of this document.
- 4. Complete Mills Park playground phase 2

		F	arks		
		Re	venues		
Cat.	Description	2023 Requested	2022 Budget	2022 Estimated	2021 Actuals
R10	Taxes - Sale				
R15	Taxes - Property				
R20	Licenses Permits & Fees				
R30	Membership Fees	\$ 389,000.00	\$ 370,000.00	\$ 165,238.55	\$ 169,280.13
R33	Rental Fees	\$ 153,995.00	\$ 150,995.00	\$ 106,851.00	\$ 96,745.00
R36	Park Program Fees	\$ 162,000.00	\$ 162,000.00	\$ 87,518.80	\$ 138,999.07
R40	Fines & Forfeitures				
R50	Sale of Services	\$ 184,000.00	\$ 102,000.00	\$ 86,194.75	\$ 152,480.87
R60	Miscellaneous Revenue	\$ 5,000.00	\$ 5,000.00	\$ 3,306.74	\$ 9,361.46
R62	Intergovernmental Tsfrs	\$ 1,419,752.00	\$ 1,336,126.00	\$ 1,002,096.00	\$ 1,149,996.00
R64	Reimbursement				
R66	Sale of Equipment				
R70	Grant Revenue				
R74	Sponsorships	\$ 127,500.00	\$ 177,500.00	\$ 109,902.21	\$ 127,029.00
R85	Interest Revenue				
	Totals	\$ 2,441,247.00	\$ 2,303,621.00	\$ 1,561,108.05	\$ 1,843,891.53

	Expenses											
Cat.	Description	202	23 Requested		2022 Budget	20	22 Estimated	2	021 Actuals			
E01	Personnel Expense	\$	1,759,232.23	\$	1,604,939.96	\$	1,242,305.35	\$	1,446,386.02			
E10	Building & Grounds Exp	\$	762,284.00	\$	727,514.00	\$	590,074.64	\$	735,189.81			
E20	Vehicle Expense	\$	34,700.00	\$	44,633.39	\$	34,800.90	\$	39,709.84			
E30	Supply Expense	\$	70,200.00	\$	73,600.00	\$	66,356.10	\$	68,131.60			
E40	Operations Expense	\$	33,123.40	\$	36,523.40	\$	25,038.78	\$	26,130.95			
E55	Professional Services	\$	236,720.00	\$	165,270.00	\$	129,917.02	\$	142,776.25			
E60	Miscellaneous Expense	\$	18,105.00	\$	18,105.00	\$	15,259.70	\$	20,594.82			
E62	Intergovernmental Tsfr											
E68	Donation Expense											
E70	Grant Expense											
E72	Bond Expense	\$	68,800.00	\$	71,993.08	\$	83,510.69	\$	64,434.81			
E80	Fixed Assets			\$	81,225.00	\$	518,881.95	\$	679,503.59			
E85	Interest Expense	\$	10,346.00	\$	4,538.88	\$	3,883.15	\$	2,721.28			
	Totals	\$	2,993,510.63	\$	2,828,342.71	\$	2,710,028.28	\$	3,225,578.97			

#### Fire Department Fire Station 1 at 312 Roya Lane Chief Jordan joined the Fire Chief, Fire Station 2 at 1601 S. Reynolds City in 2012 J.P. Jordan Fire Station 3 at 2620 Northlake Assistant Chief, Executive Assistant, **Brandon Futch Cindy Bell** Fire Marshal Battalion **Battalion Chief B Battalion Chief B** Battalion C Chief **Brian Watson** Alan Cabe Mike McFarland Tommy Hammond Training Officer Captain (4) Captain (4) Captain (4) David Slack Engineer (5) Engineer (5) Engineer (5) Firefighters (5) Firefighters (5) Firefighters (5) Mission:

\*Reduce and prevent the loss of life and property damage through adequate, efficient, and timly response

\*Continue to strive for excellence by providing the highest quality of customer service through continued training and education \*Provide timely and effective life and fire safety education throughout our community and schools

\*Adapt to the ever changing needs of our community

\*Adequately plan and have a vision for progressive growth of our Fire Department within the community

2022 Accomplishments:

1. Maintained ISO Rating

- 2. Continued to serve our stakeholders without any decline in service levels despite major increases in fuel prices,
- supply chain issues and challenging staffing conditions.
- 3. Placed order for a new fire apparatus, scheduled to arrive in the Spring of 2023.
- 4. Continued utilization of our fire training facility including training with outside stakeholders.
- 5. Made steps on a city level to the committment of retaining valued employees by implementing a 14 day pay cycle.

#### 2023 Goals:

1. Place new fire apparatus in service and sell a 1999 model reserve apparatus.

2. Continue to work with EMS/Ambulance Service provider towards Advanced Life Support level of care for FD personnel prior to ambulance arrival.

3. Identify location and pursue possible means to fund fire station 4 for the future in the Bryant Parkway/Hwy 5 area.

4. Maintain ISO rating

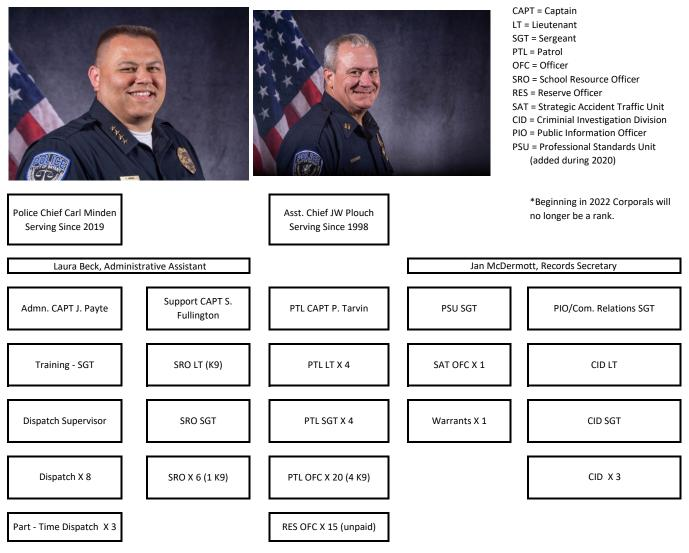
5. Continue to offer quality professional development and training opportunities to our personnel.

	Fire											
	Revenues											
Cat.	Description	202	23 Requested	2	2022 Budget	20	22 Estimated	2021 Actuals				
R10	Taxes - Sale											
R15	Taxes - Property	\$	55,700.00	\$	55,700.00	\$	34,440.48	\$	58,205.60			
R20	Licenses Permits & Fees											
R30	Membership Fees											
R33	Rental Fees	\$	18,000.00	\$	18,000.00	\$	9,240.00	\$	-			
R36	Park Program Fees											
R40	Fines & Forfeitures											
R50	Sale of Services											
R60	Miscellaneous Revenue	\$	250.00	\$	250.00	\$	3,469.48	\$	85,170.22			
R62	Intergovernmental Tsfrs	\$ 3	3,943,755.00	\$	3,711,460.00	\$	2,783,592.00	\$	3,187,500.00			
R64	Reimbursement											
R66	Sale of Equipment	\$	-	\$	21,900.00	\$	21,900.00	\$	-			
R68	Donation Revenue											
R70	Grant Revenue											
R74	Sponsorships											
R85	Interest Revenue											
	Totals	\$ 4	4,017,705.00	\$	3,807,310.00	\$	2,852,641.96	\$	3,330,875.82			

	Expenses												
Cat.	Description	202	23 Requested	2	022 Budget	2022 Estimated	2	021 Actuals					
E01	Personnel Expense	\$ 4	4,345,685.48	\$	4,106,248.37	\$2,935,266.73	\$	410,927.70					
E10	Building & Grounds Exp	\$	176,237.96	\$	177,017.14	\$117,687.39	\$	240,854.83					
E20	Vehicle Expense	\$	126,000.00	\$	133,547.06	\$93,297.53	\$	119,473.04					
E30	Supply Expense	\$	68,899.56	\$	201,440.00	\$34,376.36	\$	50,508.01					
E40	Operations Expense	\$	14,000.00	\$	14,000.00	\$3,257.73	\$	10,856.41					
E55	Professional Services	\$	2,100.00	\$	2,100.00	\$150.80	\$	1,408.42					
E60	Miscellaneous Expense	\$	13,525.00	\$	13,525.00	\$2,959.64	\$	14,184.67					
E62	Intergovernmental Tsfr												
E68	Donation Expense												
E70	Grant Expense												
E72	Bond Expense	\$	113,148.00	\$	169,696.51	\$126,920.47	\$	165,689.49					
E80	Fixed Assets	\$	-	\$	27,125.00	\$23,556.65	\$	-					
E85	Interest Expense	\$	51,080.00	\$	2,671.40	\$2,355.47	\$	6,721.19					
	Totals	\$	4,910,676.00	\$	4,847,370.48	\$ 3,339,828.77	\$	1,020,623.76					

Note highlighted above is a large difference due to \$150K of Turn out gear being bought in 2022.

# Police Department - station at 312 Roya Lane



Mission Statement: The mission of the Bryant Police Department is to work in harmony with all citizens of the community to create a safe and secure environment and to improve the quality of life for our residents with an emphasis on equality, fairness, integrity and professionalism.

2022 Accomplishments:

- 1. 40 hours of annual training per officer.
- 2. Revised agency rank structure.
- 3. Completed new training facility on Public Safety building grounds.

Added four Patrol officers and 3 K'9s.

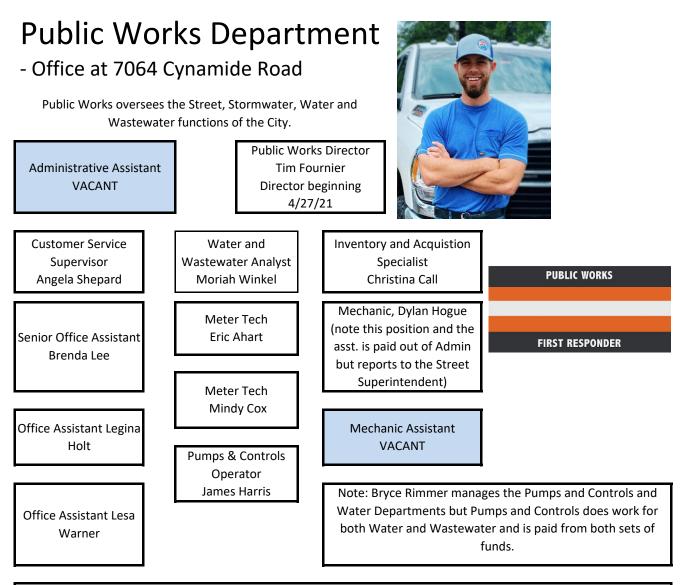
2023 Goals:

- 1. Purchase and install new in car and body camera system. Open to discuss funding with Amend 78 with Council, see CIP.
- 2. Increase use of force and deescalation training with the new training facility.
- 3. Long term goal of adding four more Patrol officers, one detective, and one SRO position, not funded in this 2023 budget.

	Police											
			Rev	<u>/en</u>	ues	-		-				
Cat.	Description	20	23 Requested	1	2022 Budget	20	022 Estimated	1	2021 Actuals			
R10	Taxes - Sale											
R15	Taxes - Property											
R20	Licenses Permits & Fees											
R30	Membership Fees											
R33	Rental Fees											
R36	Park Program Fees											
R40	Fines & Forfeitures	\$	780.00	\$	780.00	\$	604.26	\$	806			
R50	Sale of Services											
R60	Miscellaneous Revenue	\$	250,000.00	\$	250,000.00	\$	969,522.27	\$	408,196.11			
R62	Intergovernmental Tsfrs	\$	1,577,502.00	\$	1,484,584.00	\$	1,113,435.00	\$	1,312,500.00			
R64	Reimbursement	\$	293,000.00	\$	293,000.00	\$	296,350.00	\$	299,000.00			
R66	Sale of Equipment	\$	25,000.00	\$	25,000.00	\$	-	\$	-			
R70	Grant Revenue	\$	33,700.00	\$	33,700.00	\$	18,258.23	\$	30,724.07			
R74	Sponsorships											
R85	Interest Revenue	\$	-	\$	-	\$	-	\$	-			
	Totals	\$	2,179,982.00	\$	2,087,064.00	\$	2,398,169.76	\$	2,051,225.86			

	Expenses											
Cat.	Description	202	23 Requested	2	2022 Budget	20	22 Estimated	4	2021 Actuals			
E01	Personnel Expense	\$	4,977,106.23	\$	4,712,278.51	\$	3,703,000.51	\$	4,428,870.94			
E10	Building & Grounds Exp	\$	126,713.92	\$	135,212.11	\$	91,717.86	\$	150,390.77			
E20	Vehicle Expense	\$	291,250.00	\$	322,193.02	\$	249,911.36	\$	253,351.22			
E30	Supply Expense	\$	61,600.00	\$	88,153.49	\$	39,726.79	\$	72,477.86			
E40	Operations Expense	\$	16,600.00	\$	11,600.00	\$	13,107.15	\$	13,797.81			
E55	Professional Services	\$	12,450.00	\$	18,150.00	\$	9,556.22	\$	7,524.21			
E60	Miscellaneous Expense	\$	87,825.00	\$	87,825.00	\$	45,074.62	\$	37,271.34			
E62	Intergovernmental Tsfr											
E64	Reimbursement	\$	67,640.00	\$	67,640.00	\$	11,480.13	\$	64,835.69			
E70	Grant Expense	\$	31,200.00	\$	31,200.00	\$	17,815.87	\$	23,373.78			
E72	Bond Expense	\$	820,716.23	\$	901,266.71	\$	468,474.57	\$	418,867.50			
E80	Fixed Assets	\$	-	\$	1,063,478.58	\$	957,065.36					
E85	Interest Expense	\$	104,037.62									
	Totals	\$	6,597,139.00	\$	7,438,997.42	\$	5,606,930.44	\$	5,470,761.12			

Highlighted above is the Proceeds from Loan in 2022 and the Sale of Equipment. The equipment sold with Enterprise goes back to our Enterprise account.



Mission Statement: Provide quality of life to residents by building and maintaining Public Works infrastructure to protect the health and welfare of the city residents, businesses, and visitors along with the environment. We will also provide superior customer service in a timely and efficient manner. The department works to provide these services, as well as to support economic growth and development, with the teamwork and trust of highly qualified and skilled personnel.



	Certification	s/Licenses					
Employee	Water Distribution	Water Treatment	Wastewater Operator	CDL	CSI & CISEC	IMSA	I IMSA II
Ken Gorden		Class II		2			
David Stephens	Grade 2		Class I	А			
Robert Green				В			
Tim Price			Class II	В			
rankie Glover				А			
Bryce Rimmer			Class I				
osh Byrd	Grade 2		Class I				
eremy Cogburn	Grade 4		Class I				
Gregg Asher	Grade 4		Class IV				
Austin Anders			Class III				
lustin Causey			Class II	•			
Dale Watkins			Class I Class I	A A			
Gary Smith Fim Fournier			Class I	A	CISEC	х	
lamie Sledd				В	CISEC	^	
David Baker				A			
Nicholas Mitchell				A			
Charlie Drake				В			
Chad Moseley				В			
Ryan Ayres				B		х	х
Donald Tarvin				Ā			~~~~~~~~~~~~~~~~~~~~~~~~~~~~~~~~~~~~~~~
Christina Call				В			
Ben Wilson					CSI & CISEC		
ay Stake					CSI & CISEC		
Froy Ellis					CSI & CISEC	Х	
CSI stands for Cert	ified Stormwat	er Inspector	and CISEC for C	ertified Ins	pector for Sediment & Er	osion Control	
IMSA stands for In		-					

2022 Public Works Accomplishments:

1. Completed the Phase I of Stormwater Capital Improvement Study

2. CAO Accomplishments increased system efficiency.

3. Meter Pilot and Recommendation.

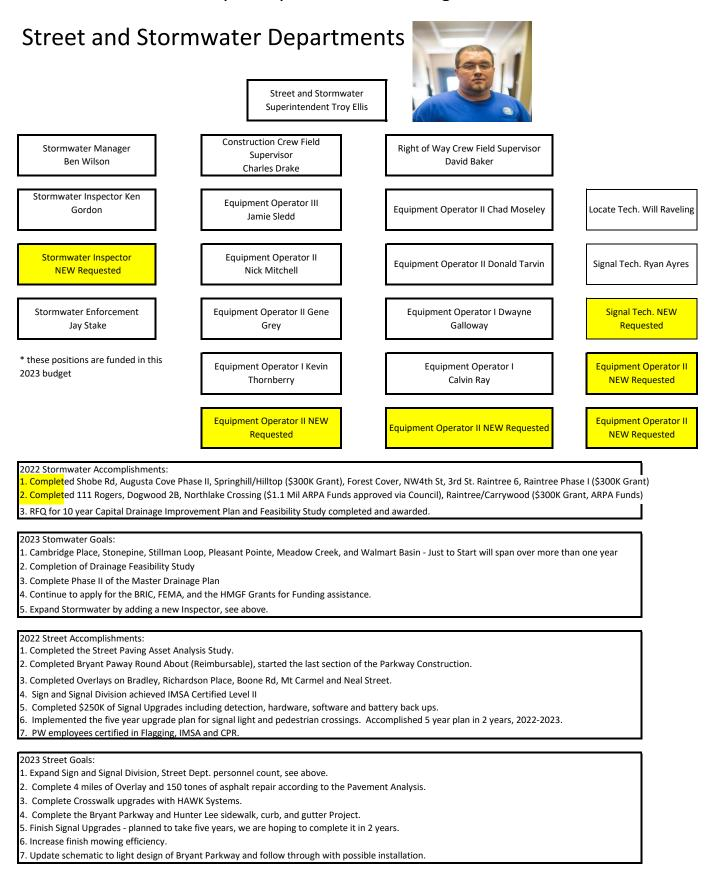
#### Public Works 2023 Goals:

1. Implementation of a New Meter Program.

2. Improvements to large sewer mains to continue responsible development.

3. Regional Detention.

4. Overlay 6 miles of road.



	Street												
	Revenues												
Cat.	Description	202	3 Requested	4	2022 Budget	2	022 Estimated	2021 Actuals					
R10	Taxes - Sale	\$	456,000.00	\$	456,000.00	\$	440,797.13	\$	481,014.21				
R15	Taxes - Property	\$ 1	,368,000.00	\$	1,468,000.00	\$	1,216,574.06	\$	1,502,761.39				
R20	Licenses Permits & Fees												
R30	Membership Fees												
R33	Rental Fees												
R36	Park Program Fees												
R40	Fines & Forfeitures												
R50	Sale of Services												
R60	Miscellaneous Revenue	\$	1,000.00	\$	9,867.05	\$	11,144.80	\$	314,030.89				
R62	Intergovernmental Tsfrs	\$ 1	,893,002.00	\$	1,781,501.00	\$	1,336,122.00	\$	1,500,000.00				
R64	Reimbursement	\$	425,000.00	\$	725,000.00	\$	223,456.34	\$	635,543.66				
R66	Sale of Equipment												
R70	Grant Revenue												
R74	Sponsorships												
R85	Interest Revenue	\$	775.00	\$	775.00	\$	-	\$	161.14				
P	Totals	\$4	,143,777.00	\$	4,441,143.05	\$	3,228,094.33	\$	4,433,511.29				

		Ex	penses		
Cat.	Description	2023 Requested	2022 Budget	2022 Estimated	2021 Actuals
E01	Personnel Expense	\$ 1,527,035.88	\$ 1,150,067.76	\$ 695,774.21	\$ 1,132,332.59
E10	Building & Grounds Exp	\$ 104,704.96	\$ 104,704.96	\$ 69,675.84	\$ 125,167.71
E20	Vehicle Expense	\$ 218,500.00	\$ 214,642.34	\$ 132,448.16	\$ 167,720.72
E30	Supply Expense	\$ 388,952.16	\$ 388,952.16	\$ 212,140.65	\$ 258,445.87
E40	Operations Expense	\$ 292,100.00	\$ 383,801.38	\$ 165,737.27	\$ 191,229.11
E55	Professional Services	\$ 328,500.04	\$ 406,857.02	\$ 197,099.85	\$ 252,466.56
E60	Miscellaneous Expense	\$ 53,965.00	\$ 22,285.00	\$ 12,590.09	\$ 40,734.29
E62	Intergovernmental Tsfr				
E68	Donation Expense				
E70	Grant Expense				
E72	Bond Expense				
E80	Fixed Assets	\$ 1,021,000.00	\$ 2,872,993.15	\$ 889,339.15	\$ 1,583,153.07
E85	Interest Expense				
E90	Construction Projects	\$ 600,000.00	\$ 740,170.45	\$ 292,459.97	\$ 463,610.21
	Totals	\$4,534,758.04	\$6,284,474.22	\$2,667,265.19	\$4,214,860.13

38' Trailer Mack Tandem Dump Truck Three Trucks (3 2500,1 5500) John Deere 26g Exc John Deere 333g Skidsteer	233,000 279,000 40,000	9-Hawk System 10 Signal Cabinet Cyber Lock System Hillfarm Signal D∈Eng/Des Springhill Signal Reynolds/5 Signal	160,000 10,000 55,000 22,000 22,000
GSG V3G Street Printer	52,000 752,000	-	0
			269,000
Total	1,021,000		

<b></b>	Stormwater										
	Revenues										
Cat.	Description	2023	Requested		2022 Budget	202	22 Estimated	20	21 Actuals		
R10	Taxes - Sale	\$	-	\$	-	\$	-	\$	-		
R15	Taxes - Property	\$	-	\$	-	\$	-	\$	-		
R20	Licenses Permits & Fees	\$	-	\$	-	\$	-	\$	-		
R30	Membership Fees	\$	-	\$	-	\$	-	\$	-		
R33	Rental Fees	\$	-	\$	-	\$	-	\$	-		
R36	Park Program Fees	\$	-	\$	-	\$	-	\$	-		
R40	Fines & Forfeitures	\$	-	\$	-	\$	-	\$	-		
R50	Sale of Services	\$	-	\$	-	\$	-	\$	-		
R60	Miscellaneous Revenue	\$	-	\$	-	\$	-	\$	-		
R62	Intergovernmental Tsfrs	\$	-	\$	-	\$	-	\$	-		
R64	Reimbursement	\$	-	\$	-	\$	-	\$	-		
R66	Sale of Equipment	\$	-	\$	-	\$	-	\$	-		
R70	Grant Revenue	\$	-	\$	-	\$	-	\$	-		
R74	Sponsorships	\$	-	\$	-	\$	-	\$	-		
R85	Interest Revenue	\$	-	\$	-	\$	-	\$	-		
r	Totals	\$	-	\$	-	\$	-	\$	-		

NOTE: All revenues derived from the current Stormwater charge are expended on Capital not operational needs.

			Ехр	ens	es				
Cat.	Description	202	23 Requested	2	022 Budget	20	22 Estimated	202	21 Actuals
E01	Personnel Expense	\$	408,929.87	\$	263,866.74	\$	238,585.34		
E10	Building & Grounds Exp	\$	3,024.00	\$	3,024.00	\$	2,519.39		
E20	Vehicle Expense	\$	21,200.00	\$	21,200.00	\$	14,032.30		
E30	Supply Expense	\$	20,040.00	\$	20,040.00	\$	9,458.81		
E40	Operations Expense	\$	6,200.00	\$	6,200.00	\$	3,591.18		
E55	Professional Services	\$	131,160.00	\$	131,160.00	\$	46,566.23		
E60	Miscellaneous Expense								
E62	Intergovernmental Tsfr								
E68	Donation Expense	\$	-	\$	-	\$	-	\$	-
E70	Grant Expense	\$	-	\$	-	\$	-	\$	-
E72	Bond Expense	\$	-	\$	-	\$	-	\$	-
<mark>E80</mark>	Fixed Assets	\$	62,000.00	\$	-	\$	-	\$	-
E85	Interest Expense	\$	-	\$	-	\$	-	\$	-
E90	Construction Projects	\$	-	\$	-	\$	-	\$	-
	Totals	\$	652,553.87	\$	445,490.74	\$	314,753.25	\$	-

\$62K is for one Ram 2500 a Trade In is Planned

#### Historical Review of 515 Stormwater Capital Enterprise Fund and ARPA Funding Out of 515 Stormwater Capital Fund

Out of 515 Stormwater Capital Fund										
	Budgeted/E stimated	Vendors/Engineers	Encumbered as of 12/2/22 in 515 Fund	Spent in 2017	Spent in 2018	Spent in 2019	Spent in 2020	Spent in 2021	Spent in 2022 thru 12/2	Total since 2017
5808 Vehicles and Equipment				68,101	29,000					97,101
August Cove	75,000			164,991					52,445	217,437
Bame to White Blossom	,					11,250	750		,	12,000
Boone estimated at \$600,000										0
Bridgeport						45,455				45,455
Cambridge				6,500						6,500
Carrywood/Raintree Acres Proj 2.6.8	3	Garver, Garnat, Scurloo	k, Jcon, LR WinWater			3,638	39,088	160,056		202,783
Debswood		JcCon						5,900		5,900
Dogwood	125,000	Redstone				73,849	4,290			78,139
Hanover/Other/Span Rd.		Gene Summers						71,997		71,997
Henson/Ozark		Redstone, McC, Jcon, S	curlock			10,578	64,459	15,531		90,568
Hidden Creek		McC					8,156			8,156
Hilltop/Springhill Intersection		Redstone, Garnat, Pina	cle				5,300	13,176	300,924	319,400
Jon Drive		Conso Pipe			12,370					12,370
Lexington					18,030	5,971				24,001
Mills Park Rd		McC					21,721	71,258		92,979
Monticello					1,415	147,759				149,174
Northlake	484,000	Township	1,100,000				3,900	19,900		23,800
Oak Glenn/Coral Tree/Rogers/Span								3,562		3,562
Raintree 2A		Garnat, Cisneros	553,322							0
Richland park				210,500	5,202					215,702
Robinwood		McC					134,326			134,326
Stillman Loop		McC				9,557	7,000			16,557
StoneyBrook					8,360	2,776				11,136
Target Parking Lot						17,289				17,289
Westpoint/Hensley						6,300	26,783			33,083
Woodland Park							8,313			8,313
Timbercreek							66,533			66,533
Totals	684,000		1,653,322	450,092	74,377	334,422	390,620	361,379	353,369	1,964,260
	(A)									
			2016				2020	2021	2022	
500-0140-4567 SW In Lieu			1,500.00	46,565.00	6,500.00	91,586.87	2,800.00	22,730.00	19,525.00	191,206.87
500-0140-4568 SW Residential			138,822.00	243,074.63	248,889.00	246,249.00	244,158.65	243,212.90	181,062.26	1,545,468.44
500-0140-4569 SW Business			17,130.00	32,500.00	32,412.00	42,018.00	44,365.80	44,850.00	33,748.63	247,024.43
515-0140-4850 SW Int			14.40	91.29	60.44	140.72	297.22	71.84	42.59	718.50
@			157,466.40	322,230.92	287,861.44	379,994.59	291,621.67	310,864.74	234,378.48	1,984,418.24
500-0140-5622 SW Transfer			132,865.00	344,276.63	264,515.00	379,307.87	291,246.45	309,041.00	208,823.73	1,930,075.68
@			24,601.40	(22,045.71)	23,346.44	686.72	375.22	1,823.74	25,554.75	54,342.56
515-0140-1000 just deposits			135,341.32	344,367.92	264,575.44	879,448.59	294,387.27	309,112.84	364,566.38	2,591,799.76
@			(2,476.32	(91.29)	(60.44)	(500,140.72)	(3,140.82)	(71.84)	(155,742.65)	(661,724.08)
							Transfer from GF		*\$150K Grant Re	
515-0140-5816 Infrastructure			0.00	381,991.78	45,376.56	334,422.10	390,620.32	361,379.32	353,369.30	1,867,159.38
515-0140-5808 Vehicles/Equip			0.00	68,100.62	29,000.00			0.01.000		97,100.62
Total Capital Spend			0.00	450,092.40	74,376.56	334,422.10	390,620.32	361,379.32	353,369.30	1,964,260.00
			157,466.40	29,604.92	243,089.80	788,662.29	689,663.64	639,149.06	520,158.24	659,307.30
Cash 1000			135,341.32	29,616.84	221,639.52	782,246.76	667,259.16	624,175.33	650,156.16	
@			22,125.08	(11.92)	21,450.28	6,415.53	22,404.48	14,973.73	(129,997.92)	

(A) Note that double these amounts are also budgeted in the Proposed 2023 budget under the Street Fund 080-0800-5828 with an additional \$232K for Northlake and note further that the city is exploring obtaining a grant to help fund this Northlake Project. Also historically double these amounts shown were spent on these projects because another half was spent out of the Street Fund.
 (B) Note that during 2022 it was approved by Council (Feb and Sept meetings) to fund three Stormwater Projects and one Water Project using the ARPA funds received by the city from the Federal Government. See details below on this.

February 2022 Council approved to spend September 2022 Council approved to spend September 2022 Council approved to spend	500,000on the Carrywood/Debswood Stormwater Project550,000on the Raintree Stormwater Project1,100,000on the Northlake Stormwater Project			
PENDING November 2022 Council approved to spend	2,000,000 on the Water Meter Replacement Project	Total Project is to be	3,500,000 over 4 months	875,000 Per month
Approximate received ARPA Funding Remaining	4,200,000 (50,000)			

## **Enterprise Funds**

The City has a major Enterprise Fund called the Utility Revenue Fund shown as number 0500. This fund started out housing the collections of the water payments on the utility bills; however, now both stormwater and wastewater funds are collected through this fund as well. Any Enterprise Fund revenues are collected through this fund and then distributed out to their separate funds via transfers. This began changing with a General Ledger Software Conversion in 2022. Going into 2023 it is planned for all of Water's revenues and expenses to be housed in Fund 0500 and all of Wastewater's related revenues and expenses to be housed in Fund 0500 and all of Wastewater's related revenues and expenses to be housed in 0510.

The water expenses are derived from the treatment and distribution of water to approximately 9000 customers. The Water department received its water from the Central Arkansas Water Authority in Little Rock, Arkansas. The expense to pay for the water is listed under the supplies category.

In 2016 the City added a new enterprise fund, 0515, one for Stormwater capital costs. The city collects on the Utility bills \$3.00 from all residential customers and \$6.00 from all commercial customers to help fund capital projects associated with stormwater issues. Because many Stormwater issues are related and in Streets the Stormwater Personnel and related operating costs continue to be paid out of the Street Fund, see those related pages in this Budget Book for a complete picture of Stormwater issues.

The Water and Wastewater Divisions had Twenty Year Master Plans completed by Crist Engineering in 2008. The Public Works and Finance Directors have been reviewing these documents for possible inclusion into this document as Appendices. We would like to have all the future plan documents in one place for easy reference. However, first we want to review these documents to see how our current 2021 outlook lines up with the estimates and projections and completion schedules within these documents.

Over the past couple of years our Public Works Department has been striving to move from using all contractors to doing some work "in house." The City has attempted to hire additional employees to do this work. See below a list of "in house" projects planned for the 2023 year.

#### Street/Stormwater

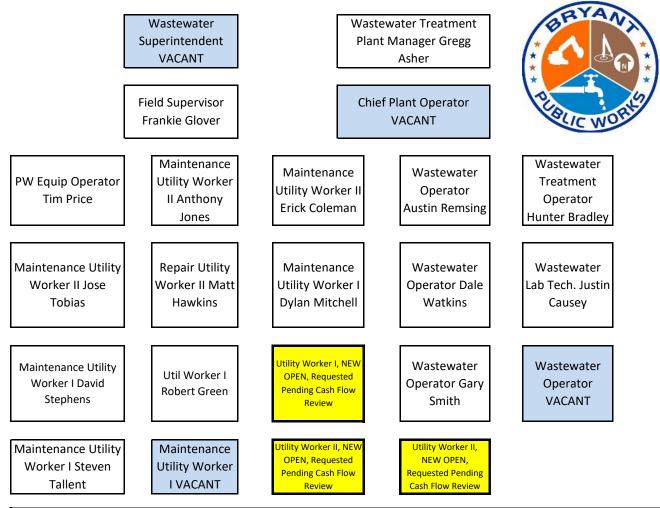
Cambridge Place "Walmart Basin" Oak Crossing – pending CIP recommendations Pleasant Point HAWK pedestrian crossings 5 miles of road rehab – pending pavement analysis Cox Canal sediment removal Boswell Bridge sediment removal Wastewater

+7000' Pipe Bursting – Basin 1,6, unmonitored 4 Manhole replacements – Basin 1, unmonitored 15' FM relocation from LS 5 under Bryant Parkway Bridge Leah Circle force main addition – pending ANRC funding LS 5 upgrade/rebuild – pending study

# Wastewater Department

- The Wastewater Plant is located at 7064 Cynamide Drive

The Water and Wastewater Committee (WSAC) meets on the first Tuesday of each month at 6:00 pm.



2022 Wastewater Accomplishments:

1. Completed over 1800 Work Orders with 74 being after hour callouts.

2. Processed 7.5 mil gallons of waste sludge (producing 1356 tons of dewatered cake disposal) thru 10/25/22.

3. Discharged over 828 mil gallons of effluent

4. Completed 5343 feet of pipebursting in the Stillman/Stivers Area.

- 5. Completed CAO Project, 2764' Dell Creek, replaced 10 inch line with 15 inch line and 3 manholes.
- 6. Inspected and cleaned over 120,000 feet of the collection system pipeline.
- 7. Completed a manhole replacement of 4 manholes at Whispering Pines.

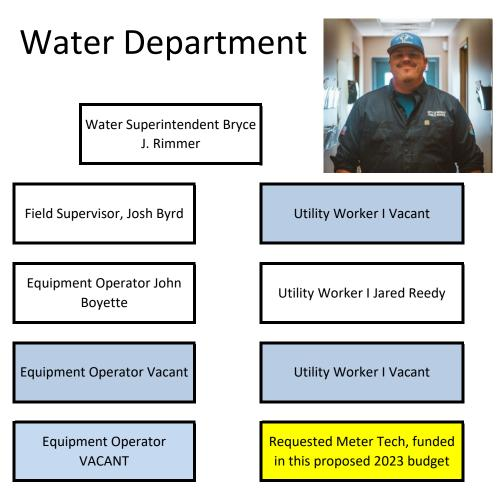
#### 2023 Wastewater Goals:

- 1. Lift Station 5 upgrades to wet wells.
- 2. Leah Circle force main upgrade (applying for Grant)
- 3. Springhill force main upgrade (applying for Grant)
- 4. Complete 7000' of pipebursting (South of Millspark, East of Reynolds, and North of Railroad)

5. Continue to achieve progress on CAO CIP for Wastewater Collections System.

6. Implement and update new Tyler Software Inventory Control Module to produce real time reports.

7. Update the 20 year Master Plan.



2022 Water Accomplishments:

1. Installed new 2" water line for NE 2nd St. Completing the loop and creating better water quality.

- 2. Upgraded blow offs to hydrants.
- 3. Initiated Meter Pilot Program.
- 4. Rerouted a 12" water line on A St.
- 5. Added a new 8" water main line loop on Katrina/Reynolds.
- 6. Updated GIS Infrastructure.
- 7. Added secondary emergency connection to water users.

#### 2023 Water Goals:

- 1. Eliminate 4" water line on Johnswood.
- 2. Begin waterline replacement for Cool Springs (Indian Springs).
- 3. Upgrade chlorinator @ Booster Station.
- 4. Install new meter system.
- 5. Conduct a South Plain Water Study.
- 6. Update the 20 year Master Plan.

			Water		
		R	evenues		
Cat.	Description	2023 Requested	2022 Budget	2022 Estimated	2021 Actuals
R10	Taxes - Sale				
R15	Taxes - Property				
R20	Licenses Permits & Fees				
R30	Membership Fees				
R33	Rental Fees				
R36	Park Program Fees				
R40	Fines & Forfeitures				
R50	Sale of Services	\$ 5,121,722.00	\$ 5,129,498.00	\$ 3,428,359.35	
R60	Miscellaneous Revenue		\$ 44,500.00	\$ 81,652.23	
R62	Intergovernmental Tsfrs				
R64	Reimbursement				
R66	Sale of Equipment				
R70	Grant Revenue				
R74	Sponsorships				
R85	Interest Revenue				
	Totals	\$ 5,121,722.00	\$ 5,173,998.00	\$ 3,510,011.58	\$-

	Expenses											
Cat.	Description	20	23 Requested		2022 Budget	20	022 Estimated		2021 Actuals			
E01	Personnel Expense	\$	1,359,298.65	\$	1,008,212.52	\$	728,229.38	\$	711,865.24			
E10	Building & Grounds Exp	\$	115,300.00	\$	140,777.12	\$	68,900.67	\$	95,043.15			
E20	Vehicle Expense	\$	104,100.00	\$	124,428.43	\$	67,750.13	\$	74,701.93			
E30	Supply Expense	\$	1,376,400.00	\$	1,835,723.96	\$	938,875.65	\$	1,611,524.84			
E40	Operations Expense	\$	465,360.00	\$	456,372.00	\$	294,732.28	\$	422,264.92			
E55	Professional Services	\$	84,800.00	\$	108,406.08	\$	59,405.40	\$	78,822.96			
E60	Miscellaneous Expense	\$	61,610.00	\$	54,430.00	\$	17,962.25	\$	59,118.40			
E62	Intergovernmental Tsfr											
E68	Donation Expense											
E70	Grant Expense											
E72	Bond Expense	\$	31,983.96	\$	48,999.96	\$	20,093.88	\$	48,155.29			
E80	Fixed Assets	\$	650,000.00	\$	499,908.75	\$	298,552.11	\$	175,305.20			
E85	Interest Expense											
E90	Construction Projects											
	Totals	\$	4,248,852.61	\$	4,277,258.82	\$	2,494,501.75	\$	3,276,801.93			

Capital Approved see page 66 for ARPA/Finance funded \$3.5 Mil for new Meters Also: Kill out 2" Johnswood (in house)

	Kill out 2" Johnswood (in house)	50,000
	Study of South Plain	100,000
	Single Axle 7 yd Dump Truck	103,000
	2 1500 Rams	95,000
	John Deere 35G Trade CAT 304	65,000
	Trailer (tilt 24')	20,000
	Diff of \$217K to Dep Exp Placeholder	433,000

		Wa	astewater		
		R	evenues		
Cat.	Description	2023 Requested	2022 Budget	2022 Estimated	2021 Actuals
R10	Taxes - Sale				
R15	Taxes - Property				
R20	Licenses Permits & Fees				
R30	Membership Fees				
R33	Rental Fees				
R36	Park Program Fees				
R40	Fines & Forfeitures				
R50	Sale of Services	\$ 5,577,637.00	\$ 5,577,537.00	\$ 3,917,856.41	
R60	Miscellaneous Revenue		\$ 50,100.00	\$ 40,685.80	
R62	Intergovernmental Tsfrs				
R64	Reimbursement				
R66	Sale of Equipment				
R70	Grant Revenue				
R74	Sponsorships				
R85	Interest Revenue				
	Totals	\$ 5,577,637.00	\$ 5,627,637.00	\$ 3,958,542.21	\$-

	Expenses											
Cat.	Description	20	23 Requested		2022 Budget	20	022 Estimated		2021 Actuals			
E01	Personnel Expense	\$	2,045,541.24	\$	1,934,857.51	\$	1,052,058.47	\$	1,254,183.97			
E10	Building & Grounds Exp	\$	617,768.00	\$	620,232.08	\$	404,773.98	\$	522,509.82			
E20	Vehicle Expense	\$	162,300.00	\$	161,836.61	\$	107,566.26	\$	128,000.13			
E30	Supply Expense	\$	483,200.00	\$	731,658.61	\$	426,313.34	\$	619,045.08			
E40	Operations Expense	\$	55,780.00	\$	224,144.00	\$	31,475.70	\$	43,165.21			
E55	Professional Services	\$	109,600.00	\$	89,500.00	\$	78,400.88	\$	71,189.46			
E60	Miscellaneous Expense	\$	74,240.00	\$	162,060.00	\$	96,181.50	\$	87,219.27			
E62	Intergovernmental Tsfr			\$	120,000.00	\$	99,693.77					
E68	Donation Expense											
E70	Grant Expense											
E72	Bond Expense	\$	172,838.47	\$	66,999.96	\$	45,413.42	\$	64,555.45			
E80	Fixed Assets	\$	2,922,000.00	\$	4,071,280.86	\$	423,565.83	\$	817,973.21			
E85	Interest Expense	\$	87,589.00	\$	226,808.00	\$	71,416.16	\$	179,491.00			
E90	Construction Projects											
	Totals	\$	6,730,856.71	\$	8,409,377.63	\$	2,836,859.31	\$	3,787,332.60			
		2 R	am 3500 each									
		\$6:	lκ						122,000			
		3 R	am 2500 each \$	601	<				180,000			
		Joh	in Deere 85G Ex	CAT 308		130,000						
		Joh	in Deere D896 E	Blad	e Attachment				8,000			
		Joh	n Deere HH60c	На	mmer Attachme	ent			17,000			
		Joh	in Deere PC7 Pla		8,000							
		4"	Godwin Dry Prir	ne	Pump				48,000			

20' Box Trailer, rep	olacement		12,000			
Push Camera (Ven	Push Camera (Vendor Unknown yet) Replace Henards					
Totals	Totals					
Consent Action Or	Consent Action Order Work required by the State					
Springhill Force Ma	Springhill Force Main					
Leah Circle upgrad	Leah Circle upgrade UP Bore					
Crist on call Contra	act		100,000			
P&C - Lift Station 5	5 Full Study and Upg	grade	500,000			
P&C - Lift Station 1	L8 Full Upgrade		30,000			
P&C - Lift Station 2	P&C - Lift Station 21 Full Upgrade					
P&C - Lift Station 2	P&C - Lift Station 23 Full Upgrade					
Totals	0		2,377,000			

Fund D		Account Depariation	Rudrat Line Description	2022 Dranacad	2022 Rudget	2021 Astucla
	ept Ac 200	4100 Designated Tax - AC	Budget Line Description	2023 Proposed \$631,001.00	2022 Budget \$593,834.00	2021 Actuals \$588,965.56
	400	4100 Designated Tax - Park		\$631,001.00	\$593,834.00	\$588,965.56
	500	4100 Designated Tax - Fire		\$1,577,502.00	\$1,484,584.00	\$1,472,413.94
	600	4100 Designated Tax - Police		\$1,577,502.00	\$1,484,584.00	\$1,472,413.94
	800	4100 Designated Tax - Street		\$1,893,002.00	\$1,781,501.00	\$1,766,896.65
2	100	4105 One Cent Sales Tax		\$6,310,008.00	\$5,938,336.00	\$5,889,655.65
45	400	4110 Park 1/8 Sales Tax		\$788,751.00	\$742,292.00	\$736,206.97
55	500	4120 Fire 3/8 Sales Tax		\$2,366,253.00	\$2,226,876.00	\$2,208,620.84
51	500	4150 State Turnback	funds received from Act 833 program	\$20,000.00	\$20,000.00	\$26,526.37
62	600	4402 Act 988 of 1991 Revenue		\$12,000.00	\$12,000.00	\$7,757.62
30	300	4404 Act 1256 Civil Division		\$71,250.00	\$71,250.00	\$42,051.00
30	300	4406 Act 1256 District Court Rev		\$330,000.00	\$330,000.00	\$281,991.97
	300	4408 Act 1809 of 2001 Revenue		\$36,000.00	\$29,426.00	\$33,813.00
	600	4410 Admin of Justice Revenue		\$15,000.00	\$15,000.00	\$16,111.68
	600	4418 Drug Seizure Revenue		\$0.00	\$0.00	\$26,903.79
	600	4418 Drug Seizure Revenue		\$2,500.00	\$2,500.00	\$822.56
	100	4502 AT&T / SW Bell Franchise Fee		\$150,000.00	\$150,000.00	\$80,235.76
	100	4506 Centerpoint Energy Franchise Fee		\$200,000.00	\$200,000.00	\$225,337.34
	100 100	4508 Fidelity Franchise Fee		\$15,000.00	\$15,000.00 \$75,000.00	\$18,930.90
	100	4510 Comcast Cable Franchise Fee 4526 Entergy Franchise Fee		\$75,000.00 \$600,000.00	\$75,000.00	\$82,703.28 \$617,964.81
	100	4528 First Electric Franchise Fee		\$275,000.00	\$275,000.00	\$414,816.49
	100	4564 Windstream Franchise Fee		\$15,000.00	\$15,000.00	\$14,498.92
	100	4610 Loan Proceeds from Sales Tax	Sales Tax from State 4/8	\$0.00	\$2,969,168.00	\$2,944,827.83
	100	4623 Xfer from Other Fund		\$0.00	\$375,000.00	\$375,198.03
114	0	4623 Xfer from Other Fund		\$0.00	\$0.00	\$375,000.10
604	0	4623 Xfer from Other Fund		\$0.00	\$575,000.00	
515	140	4640 Xfer from Water Revenue Fund	State Reimbursement for the RainTree Project	\$300,000.00	\$308,000.00	\$309,041.00
525	950	4625 Xfer from Water	Dep \$20K a Month from Angela 2019 avg of Depreciation Transfer	\$217,000.00	\$217,000.00	
550	900	4625 Xfer frWaterOrd1997-3, 2010-18	equals customer service xfer from fund 500 above Water Impact	\$35,000.00	\$35,000.00	
555	950	4625 Xfer from Water Ord 1997-03	Sewer Impact Fees	\$50,000.00	\$50,000.00	
185	800	4627 Xfer from Other	From Franchise Fee Fund 003	\$0.00	\$649,000.20	\$640,004.21
20	200	4680 Donation Revenue Ord 2011-24		\$2,500.00	\$2,500.00	\$1,914.56
	500	4680 Donation Revenue		\$0.00	\$0.00	\$0.00
	200	4682 Donation Dog Park -Ord 2011-24		\$0.00	\$0.00	\$0.00
	100	4850 Interest Revenue		\$0.00	\$250.00	\$250.20
	100	4850 Interest Revenue		\$0.00	\$300.00	\$274.85
	100	4850 Interest Revenue		\$0.00	\$700.00	\$171.14
	200 300	4850 Interest Revenue		\$0.00	\$5.00	\$4.91
	400	4850 Interest Revenue 4850 Interest Revenue		\$0.00 \$0.00	\$20.00 \$30.00	\$6.77 \$40.05
	500	4850 Interest Revenue		\$0.00	\$0.00	\$0.00
	500	4850 Interest Revenue		\$0.00	\$15.00	\$7.64
	500	4850 Interest Revenue		\$0.00	\$100.00	\$19.42
	600	4850 Interest Revenue		\$0.00	\$10.00	\$3.43
	600	4850 Interest Revenue		\$0.00	\$10.00	\$3.57
66	600	4850 Interest Revenue		\$0.00	\$0.00	\$0.88
68	600	4850 Interest Revenue		\$0.00	\$5.00	\$2.36
114	400	4850 Interest Revenue		\$0.00	\$0.00	\$428.43
10	0	5058 Taxable Clothing Expense		\$0.00	\$0.00	\$0.00
	300	5072 Act 1256 Judge Retirement		\$5,200.00	\$5,200.00	\$4,738.08
	300	5400 Act 316 of 1991 Expense		\$250.00	\$250.00	\$217.44
	500	5410 Act 833 Expense		\$20,000.00	\$63,620.00	\$13,734.20
	300	5415 Act 918 of 1983 Expense		\$17,500.00	\$17,500.00	\$16,111.68
	600	5420 Act 988 Expense		\$12,000.00	\$12,000.00	\$0.00
	300	5425 Act 1256 Co Admin of Justice		\$140,500.00	\$140,500.00	\$128,899.20
	300	5430 Act 1256 Court Costs		\$15,250.00	\$15,250.00	\$14,172.48
	300 300	5435 Act 1256 City Attorney 5440 Act 1256 DFA (State)		\$28,500.00 \$167,250.00	\$28,500.00 \$167,250.00	\$26,288.16 \$106,987.62
	300	5445 Act 1256 Ordinance 89-15		\$26,000.00	\$26,000.00	\$100,987.02
	300	5445 Act 1256 Ordinance 89-15 5495 Act 1256 Intoximeter Expense		\$28,000.00	\$26,000.00	\$23,599.20 \$805.68
	200	5580 AC Donation Expense	Used Primarily for Out of State Transport Costs	\$2,500.00	\$5,000.00	\$1,919.90
	500	5580 Donations Expense Fire	donations received from public	\$1,000.00	\$1,000.00	\$0.00
	600	5600 Miscellaneous Expense		\$15,000.00	\$15,010.00	\$0.00
	600	5600 Miscellaneous Expense		\$0.00	\$0.00	\$0.00
	600	5600 Miscellaneous Expense	State Drug Account	\$2,500.00	\$2,505.00	\$988.85
700	150	5600 Miscellaneous Expense	Old AP Money carried over waiting on Alcoa 40 Pav/Restrooms	\$0.00	\$232,000.00	\$217,194.93
31	300	5608 Software - New & Renewals		\$36,000.00	\$40,000.00	\$43,902.65
	100	5620 Xfer to General		\$6,310,008.00	\$5,938,336.00	\$5,000,004.00
	100	5620 Xfer to General		\$175,000.00	\$175,000.00	\$175,000.00
	200	5620 Xfer to General - AC		\$631,001.00	\$593,834.00	\$525,000.00
5	400	5620 Xfer to General - Park		\$631,001.00	\$593,834.00	\$525,000.00

			Difference	\$1,106,899.80	(\$359,622.80)	\$2,646,620.70
			Total Expenses	\$17,089,370.20	\$22,197,753.00	\$18,615,183.28
			Total Revenues	\$18,196,270.00	\$21,838,130.20	\$21,261,803.98
187	800	5900 Construction Projects	Bryant Parkway 2016 Sales and Use Bond Project	\$0.00	\$2,000,000.00	\$247,730.08
114	0	5850 Interest Expense	Paid by Regions Trustee amt off budget book debt schedule	\$0.00	\$778,975.00	\$736,403.14
515	140	5816 Fixed Assets - Infrastructure	50% ST Projects	\$0.00	\$684,000.00	\$361,379.32
185	800	5750 Interest Expense	First Security Bond Schedule in budget book	\$0.00	\$278,493.76	\$286,043.76
604	0	5724 Bond Fees	\$166.67 each month to First Security	\$0.00	\$2,000.04	
185	800	5724 Bond Fees	First Security	\$0.00	\$1,008.00	\$999.96
114	0	5724 Bond Fees	\$950 to Friday, Eldridge and Clark	\$0.00	\$950.00	\$3,100.00
185	800	5722 Bond Principal Pmt	First Security Bond Schedule in budget book	\$0.00	\$360,000.00	\$350,000.00
114	0	5722 Bond Principle Pmt	Paid by Regions Trustee amt off budget book debt schedule	\$0.00	\$700,000.00	\$2,165,000.00
604	0	5626 Xfer to Other		\$0.00	\$575,000.00	
114	400	5626 Xfer to other fund		\$0.00	\$375,000.00	\$375,000.00
5	800	5622 Xfer to Street		\$1,893,002.00	\$1,781,501.00	\$1,500,000.00
3	800	5622 Xfer to Fund 185	Debt Payments to First Security Trust for Street Debt	\$649,000.20	\$649,000.20	\$639,966.95
55	500	5620 Xfer to General		\$2,366,253.00	\$2,226,876.00	\$1,875,000.00
45	400	5620 Xfer to General		\$788,751.00	\$742,292.00	\$624,996.00
5	600	5620 Xfer to General - Police		\$1,577,502.00	\$1,484,584.00	\$1,312,500.00
5	500	5620 Xfer to General - Fire		\$1,577,502.00	\$1,484,584.00	\$1,312,500.00

#### Major Vendor List

- Ark Departments of Finance. Health and Transportation etc.
- Ark Municipal League for Various Items and Programs Ark Public Employees Retirement System (APERS) AR on site
- AT&T for PD Phone and Bryant Parkway D Action Electric ACIC (Arkansas Crime Information Center)
  - Advanced Security Amazon Prime Business
- American Fidelity Atco International Axon – Tasers
- \*D Bonds Regions, First Security
- D Boston Mutual
- Boys & Girls Club
- Baptist Health Clinic for Physicals
- \* D Blue Fin for Utility Payments on Credit Cards Bulkhalter
- Canon for Copiers DeLage Landen Fin Services
- \*D Centerpoint for Gas
- CDW Sole Source for IT
- \*D Central Arkansas Water Utility Billing Services
- Chamber of Commerce Bryant
- Civic Rec replaced Activenet in 2018 CJI (Criminal Justice Institute) **Clarity Pools**
- D Clearent
- Clifford (for Generator Maintenance)
- Comcast for TV and back up Internet D
- Commercial Air **Complete Computing** Consolidated Pipe
- Cranford Bid Out no other Respondents for Street Asphalt Crews
- CRIMESTOPPERS
- **Crist Engineering**
- Cruse Uniforms (PD) **Custom Advertising**
- DB Squared JESAP
- DeGray Water Agreement USACE Finance Center
- Dell for IT
- DNT for the City Website (replaced CivicPLus in 2022)
- Dusty Mop
- Eagle Electric
- ELC and Espino Lawn Care (Parks and Street) Eliant Solutions Inc. for IT
- **Employment Solutions**
- Employee Assistance Plan
- Enterprise for Vehicles
- \*D Entergy Everett
- \*D Fidelity for Internet
- \*D First Electric
- Friday, Eldridge & Clark for Bond Counsel Garnat
- Garver Engineering
- Gary Williams
- Granite Mountain Bid Out no Bid Gravel, Ballast, etc. Greenway John Deere - PW Gene Summers Construction GovDeals Gym Masters Harcros
- D Heartland Clark
- Historic Society Homemark
- \* Humane Society of Saline County
- \* Iworqs Work Orders for Code, PW, Animal and Planning Note: State Statute (A.C.A 14-58-303)b)(2)(B) says that bids are not required on motor fuels, oil, asphalt, asphalt oil, natural gas and in some cases on motor vehicles

\* Under Contract, Sole Source, State Bid Contract Pricing, TIPS/TAPS, etc. D = paid by DRAFT. Note Ordinance 2022-18 was approved by Council in July of 2022 and denotes that items on DRAFT will be brought once a year to Council during the budgeting process and many vendors on this list will not be brought back to Council for approval because of ealier approvals in many forms.

- In Traffic
- IT on the Go (Courts)
- D Itransact
- D Internal Revenue Service (IRS)
  - \* Jack Tyler Engineering for WWTP Sole Source Jacor
    - Jebidiah Sawyer Tree Services
    - JCI
  - \* Jcon BID OUT Concrete \* JWCK for Audit Services, Merged and renamed ATA in 2022
  - Landscape Structures \* Laserfiche R&D Computer Systems for City Clerk
  - Linage for Utility Billing
- D Local Fire and Police Retirement System (LOPFI) \*D Leases - First Security, Regions, Kansas State Bank for Fire
  - LeadsOnline
  - LESO (Law Enforcement Support Organization)
  - LR Winwater
  - Martin Marietta
  - Metro Plan
  - McClelland Engineering
  - McGeorge for Bryant Parkway
  - Middleton Heat & Air HVAC Services
- \* Motorola for PD
- \* MSI for Courts
- \* Mueller for Water.WW
- **Municipal Emergency Services**
- \* NationWide for Retirement Options
- \* Northern Oil
- \* Open Gov for Finance
- \* Pepsi Cola for Parks
- Pettus Office Products
- \* Pitney Bowes for Postage machine
- PM AM HCM (Human Capital Mgn for PD)
- \* Pro Chem certain items on contract, certain sole source Red River Dodge for the PW Rams to keep Fleet Uniform
- \*D Regions Credit Cards and Banking Services Republic Services for Sanitation for Certain Depts Revcord for PD **Riggs** Cat
  - ROCIC (Regional Organized Crime Information Center)
  - \* SAF Coat for Parks Regional Sole Source
- \*D Salem Water for Fire Station
  - Saline County Public Water Authority, Regional Solid Waste and Treasurer **Special Elections** Saline Courier
  - \* Senior Center
  - \* Shred It
  - \* Sir Speedy Newsletter
  - \* Skybox White River (9/2019 started) for Landline Phone Services
  - \* Spillman for Public Safety
  - Springbrook/Accela General Ledger Software
  - \* State Sales Tax and Surcharge
  - \* Stephens Stribling
  - \* SunBelt
  - \* Symmetry for Parks Bulk Natural Gas
  - Teeco Safety
  - \* Thomas & Thomas for Arbitrage (now Landmark) Thomson Reuters (CLEAR)
  - TLO
  - \* Tyler for General Ledger Software

WatchGuard for PD \* West Law for Legal and PD

75

- \*D Valero Gas Cards for all City Vehicles, Wright Express
- \* Verizon for Cell phones and internet Virtual Academy Walden Chemicals Waste Management for Sanitation for Certain Depts

#### Salaries, Wages, Benefits Allocation Review

It is a very common practice for shared cost centers in Administration or a general fund of a city to be allocated out to other funds. In the case of the City of Bryant services provided by the departments outlined below - Finance, HR, Attorney, Mayor, City Clerk, Information Technology, and Engineering - are provided to the other departments but the costs associated with their payroll are housed in Administration. To more accurately reflect these costs where they are utilized the Salaries, Wages, and Benefits Calculation is performed each budget season and an agreed upon amount is charged back to the other departments to reflect these costs/usages.

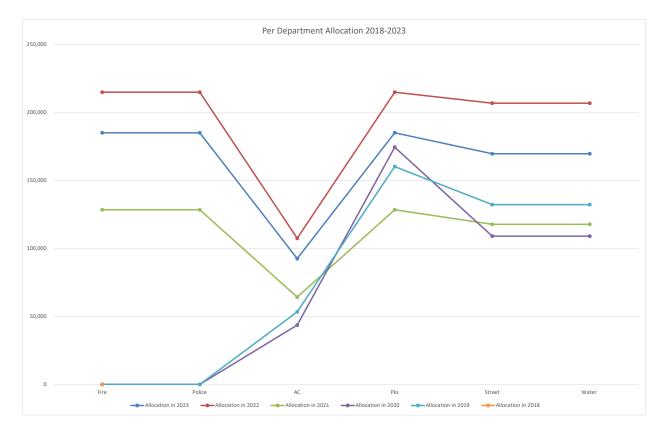
#### SWB Allocation Review (Salaries, Wages, and Benefits of Admin Staff)

In October of 2020 Department Heads from the seven depts shown below across the top of the chart from Admin were asked to divide 100% of their time amongst all the depts.

		FIN	HR	ATT	MAY	CC	IT	ENG	total	Div by 7				Rounded
100	Admin	5.00	10	20.00	10.00	25.00	11.00	5.00	86.00	12.29				
120	Community Development	2.00	5	10.00	10.00	15.00	3.00	10.00	55.00	7.86	40.00	39.71	Govt Des Tax Allocat	ed
200	Animal	5.00	5	5.00	10.00	10.00	6.00	2.00	43.00	6.14				107,426
300	Courts	4.00	5	20.00	10.00	5.00	1.00	2.00	47.00	6.71				
400+	Parks	10.00	10	10.00	10.00	10.00	10.00	10.00	70.00	10.00				214,853
500+	Fire	10.00	15	5.00	10.00	10.00	14.00	7.00	71.00	10.14				214,853
600+	Police	10.00	15	5.00	10.00	10.00	40.00	4.00	94.00	13.43	27.00	26.86	Unallocated	214,853
800+140	Street and Storm	18.00	15	5.00	10.00	5.00	5.00	20.00	78.00	11.14	33.00	33.43	PW %	206,796
900	Water	18.00	10	15.00	10.00	5.00	5.00	20.00	83.00	11.86				206,796
950	WW	18.00	10	5.00	10.00	5.00	5.00	20.00	73.00	10.43				206,796
-	Total	100	100	100	100	100	100	100	700	100				1,372,373

1,879,962.47 Accounts 5000-5057 no travel/train is included

	620,388 751,985 507,590	fire,pd,pks each		206,796 214,853	620,388 644,559	animal	107,426
	,,			1,372,373	Representi	ng salaries only	
	Allocation in 2023	Allocation in	Allocation	Allocation in	Allocation	Allocation in	
	Allocation in 2023	2022	in 2021	2020	in 2019	2018	
Fire	214,853	184,986	214,853	128,400	0	0	
Police	214,853	184,986	214,853	128,400	0	0	
AC	107,426	92,493	107,426	64,200	43,600	53,375	
Pks	214,853	184,986	214,853	128,400	174,400	160,125	
Street	206,796	169,571	206,796	117,700	109,000	132,167	
Water	206,796	169,571	206,796	117,700	109,000	132,167	
WW	206,796	169,571	206,796	117,700	109,000	132,166	
Total	1,372,373	1,156,165	1,372,373	802,500	545,000	610,000	



The City of Bryant started applying for the GFOA Budget Book Award in 2017. The City first received the Award for their 2018 Budget Book. Planning and long term goal setting have always taken place within the city but with the submission of the budget book these processes have begun to be more fully documented by the present City Finance Department.

The 2016 \$26 million dollar Bond issuance was under taken in part to fund two Fire Stations and several parks projects that had been planned for some time and in part were discussed in conjunction with a 2020 plan. These are all now complete except for the Bryant Parkway Street Project which was delayed by several external factors.

It was planned in both 2020 and 2021 to hold several joint meetings to begin to solidify a 2040 Plan between the City Chamber and the City's offices; however, because of COVID these meetings have been put on indefinite hold. On the City's side to start an informal process of listing items considered for General Fund for the next 20 years the Department heads were polled. Some of the items listed came from the feedback received from Department heads. We have been included this listing in the Budget Books for 2020, 2021 and now 2022.

The State of Arkansas mandates that General Funds be budgeted balanced each year excluding capital projects. In order for this to be clearly and transparently accomplished each year the Council has chosen to adopt the regular budget in December and then come back and adopt any capital in January or in later months.

This appendix for General Fund is not intended to provide for precise budgeting. The costs are estimates. Annually in the Budgeting process updates to the plan, deletions, additions, delays or other revisions may occur which will reflect changing community needs and resources. Only after incorporation in successive budgets or as approved separately by the City Council will these items be considered funded.

Some of the items contained here in this appendix will require on going operational costs and in some cases produce operational savings. However, given the speculative nature of these items these operational additional costs or savings have not been estimated at this time.

Some of the items discussed for the 2040 plan may require additional review or approval by the various city committees/commission including but not limited to Water/Wastewater, Parks, Community Development and Review, Planning Commission and also review or discussion or reciprocal agreements with the County or State. Additionally some may require public hearings.

E year capital and maintenance plan					I		1	
5 year capital and maintenance plan	Budgeted amount in 2022, thru 9/19						Proposed Funding Sources (Grant, Bond, Amend78, Donations,	2022 Actual Thru
Description		2023	2024	2025	2026	2027	Savings)	9/19
Bishop Park, dept 0430								
Aquatic Center								
Ozone & Pool Chemistry Upgrades			140,000				GF Savings	
Engineering/Design/Bidding/Inspection			20,000				GF Savings	
Humidifyer	58,725						GF Savings	62,266
Flooring/Painting		25.000					GF Savings	35,761
Mechanical Additions (Heaters & Circulation) was Q322		25,000					GF Savings	
Splash Pad Upgrades was Q322 Bishop Grounds & Center		80,000					Possible Grant	
Boone Rd cross walk and sidewalk, half in Street	7,500						GF Savings	6,859
A complex restroom	7,500		150,000				GF Savings	0,000
Festival restroom				225,000			GF Savings	
Asphalt Main Yard			150,000	-,			GF Savings	
Lake Charles Expansion/Storm Water Mgmt. est needed						150,000	GF Savings	
Sleepy Village Drive Connection						400,000	GF Savings	
Engineering/Design/Bidding/Inspection					40,000		GF Savings	
Reynolds Property Acquisition				300,000			GF Savings	
New irrigation system for ball fields was Q322		100,000					GF Savings	
(A) complex backstop netting was Q322		20,000					GF Savings	
Finish LED upgrade Sr. Adult Center/BGC was Q322		50,000					GF Savings	
Reline parking lot was Q322	in (Can fan tha n	15,000					GF Savings	
Ashley Park Maintenance, dept 0450, nothing planned over \$5K in Ma	and cap for the r	iext 5 years.						
Alcoa 40 Park Upgrades, dept 0440								
אונטע איז רמוא טאפומעבא, עבאר טאאט	232000							
	Remaining AP						Advertising and	
Bathrooms and Pavilion, in progress, COVID Delays - AP, rolled to 2022	Funds						Promotion Tax	43,396
Engineering on trail connecting to Mills, McClelland							GF Savings	5,274
Fields							Ŭ	· · · ·
Expand Green Space				150,000			GF Savings	
Fencing & Field Repair			50,000				GF Savings	
Engineering/Design/Bidding/Inspection								
Dog Park Shade Structure		25,000					GF Savings	
Skate Park		500,000					Possible Grant	
Midland Park Upgrades, dept 0420								
Field Lighting, \$71K approved out of AP Funds	344,500						AP Funds	344,496
Sign				50.000			GF Savings	7,250
Long Range Planning (Architecture) for Park Expansion Mills Park Upgrades, dept 0410				50,000			GF Savings	
Will's Park Opgrades, dept 0410								
Playground Phase 2 was Q322 50% Grant possible		175,000					Grant, GF Savings	
Courts Basketball Resurface was Q322		25,000					Amend 78	
Expanded tennis/pickleball courts 3 \$100K a piece	375,000						Amend 78	
Playground Parking Lot Expansion was Q322		75,000					GF Savings	
Pavilion Refurbish & Electrical							Ĭ	
Trails - Asphalt ongoing resurfacing (not funded in 2022)	0	20,000	20,000	20,000	20,000	20,000	GF Savings	
Springhill Park Upgrade								
Fencing, rolled to 2022							GF Savings	
Bathrooms				150,000			GF Savings	
Engineering/Design/Bidding/Inspection			_	6,000			GF Savings	
Park Sign			5,000				GF Savings	
Midtown Parks					40.00-		67 G	
Engineering & Design					10,000		GF Savings	
Fire Chief Park Engineering & Design				10,000			GF Savings	
Parks General dept 0400				10,000			Gi Savings	
Zero Turn Mower	15,000						GF Savings	14,572
Bryant City Hall (Admin - HR, Fin, Eng, Mayor, City Clerk, etc.) Animal	,	IT, and Com De	ev				C. Surings	14,372
New City Hall	,					3,000,000	BOND	
						.,,	GF Savings/Partner	
New Animal Control Facility Architecture Costs		60,000					Split	
New Animal Control Facility					5,000,000		Bond/Grant	
Reseal and paint Parking Lot (at Animal Control)	ļ	7,580					GF Savings	
Finance/Water Billing Building Improvements		30,000					Undetermined	
NEW Security Access and Fobs through IT for City Wide	70,000				-		GF Savings	
NEW Back up Appliance in City Hall for City Wide IT	22,000						GF Savings	22,107
New Server at City Hall	108,000						GF Savings	
Network Infrastructure Upgrade, Switches and Routers, Replacement 6-	]	80.000					GE Souir as	
8 years City Hall Improvements at the Water Window Area	13,500	80,000					GF Savings GF Savings	13,500
Bryant Fire	13,500						Gi Savings	15,500
SCBA Cascade Compressor (\$63K HQ and \$20K to move exist to Stat 2)		83,000					GF Savings	
12 AEDs and a Trainer (12 at 3K and trainer 2K non capital)	1	38,000					GF Savings	
HVAC for Chief's office	1	8,000					GF Savings	
		0,000					0. 00011180	

Rope Rescue Equipment (non cap)		9,500					GF Savings	
Rescue Task force PPE (non cap)		13,000					GF Savings	
Outfit Training Room with AV System		60,000					GF Savings	
Hwy 5/Hilltop RD Area Fire Station					3,000,000		BOND	
Equipment for Hwy 5/Hilltop RED Area Fire Station					1,000,000		BOND	
5 year cycle adding to our fire apparatus fleet		900,000					Amend 78	
Next in 2028 replace our big platform ladder truck and it will be								
minimum 1.5M							Amend 78	
							GF Savings and 833	
49 sets of Turnout Gear	150,000						Money	135,322
Overhead Speaker and Radio System at HQ	24,000						GF Savings	
Replace roof on the PS Building at Roya Lane Split with Police -								
Insurance	400						Insurance	400
Reseal and paint Parking Lot (Split with Police)		6,853					GF Savings	
Bryant Police								
Replace body Armor 5 year expiration some each year		20,000	20,000	15,000	15,000	15,000	Grants/GF Savings	
Last Payment on Tower from 2019 Amendment 78	199,198						Amend 78	199,198
Polaris on PO from 2021 to 2022	36,381						GF Savings	36,381
							Donation/GF	
NEW K9 Dogs some from Donation	28,400						Savings	28,400
New Police Headquarters						4,000,000	BOND	
Training facility (two lane range and simulator)	585,000						Amend 78	523,322
Reseal and paint Parking Lot (Split with FIRE)		6,853					GF Savings	
Replace aging Watchguard Units		625,000					Amend 78	
Replace the AC/Heat in 911	20,000						GF Savings	
Replace roof on the PS Building at Roya Lane Split with Fire - Insurance	400						Insurance	400
City Wide General Fund Totals	2,058,004	3,057,786	555,000	926,000	9,085,000	7,585,000	683,312	1,478,905

Three of the largest capital projects on the horizon in the next decade are a New or Significantly Improved City Hall, a new Fire Station up North and a New Animal Control Facility. It is likely the three of these items together will total over \$10million and will necessitate the issuance of Bonds to pay for them. Starting December 1, 2026 is the first time the Sales and Use Bond from 2016 can be called and/or considered for refinancing. It is possible we could go to a vote of the people at that time for refinancing this debt and pull out money and extend the Sales Tax to pay for these large improvements. This is something Council

Bryant PW Infrastructure								
Bryant Street								
Description	2022	2023	2024	2025	2026	2027	Proposed Funding Sources (Grant, Bond, Amend78, Donations, Savings)	2022 Actual Thru 9/19
Street 2022 Projects	744,887							72,038
9 HAWK System		160,000						
10 Signal Cabinet Cyber Lock System		10,000						
Hillfarm Signal Detection		55,000						
Springhill Signal		22,000						
Reynolds Signal		22,000						
Totals								
Stormwater	1,593,446							322,209
Stormwater and Street 50/50 Split - Engineering each half is \$101K in	_,,110							
5571 Act		25.000						
RJN Feasibility Study		35,000						
Garver Ph 1 Master Drainage Garver Ph 2Master Drainage		62,000	170,000					
		75.000	170,000					
Garnat on Call Contract		75,000						
MB Inter. On call Contract Garver on call contract		10,000 20,000						
Stormwater and Street 50/50 Split - Projects each half is \$310K		20,000						
Dogwood 2B			275,000					
Stonepine			50,000					
Raintree Proj 1 \$423K-\$300K Grant leaving \$135K			135,000					
Stillman Loop			160,000					
Feb 2022 Council Approved Carrywood/Debswood		500,000					ARPA Funding	
Sept 2022 Council Approved Raintree		550,000					ARPA Funding	
Sept 2022 Council Approved Northlake		1,100,000					ARPA Funding	
Bryant Water								
Water 2022 Projects	499,909							298,552
Indian Springs Phase 1 and 2			2,100,000					
Kill out 2" Johnswood (inhouse)		50,000						
Meters		3,500,000					ARPA/Amend 78	
Study of South Plain		100,000						
Bryant Wastewater								
Wastewater 2022 Projects	2,788,281							322,369
Consent Action Order Work required by the State		250,000	250000	250,000	250,000	250,000	Bonds? Savings?	
Misc. Upgrades to WWTP	6,200							4,374
Springhill Force Main		500,000	500,000					
Leah Circle upgrade UP Bore		957,000	143,000					
Crist on call Contract		100,000						
P&C - Lift Station 5 Full Study and Upgrade		500,000	500,000					
P&C - Lift Station 18 Full Upgrade		30,000						

P&C - Lift Station 21 Full Upgrade		20,000					
P&C - Lift Station 23 Full Upgrade		20,000					
Totals	5,632,723	8,648,000	4,283,000	250,000	250,000	250,000	3,977,353
Total Street and Stormwater	2,338,334	2,621,000	790,000	0	0	0	2,833,519
Total Water	499,909	3,650,000	2,100,000	0	0	0	1,143,834
Total Wastewater	2,794,481	2,377,000	1,393,000	250,000	250,000	250,000	
Check Digit Line	\$0.00	\$0	\$0.00	\$0.00	\$0.00	\$0.00	

Note also that the following three large Water/WW projects were removed from the 2022 budget and left out of the 2023 budget as well as of 11.3.22. PW leadership is applying for funding as of 11.3.22.

Upgrade/Relocate Springhill & Northlake forcemain (capacity limitations) 2022 \$2,497,950.00

Develop interconnection of water supply with Benton 2022 \$800,000.00

Additional water main crossing of I-30 at Springhill Road. Engineering Complete 2022 \$800,000.00

	nt Fleet Overview and five year plan								
Brya	nt General Fund Departments - including Enterprise Leases	D							2022 4 4 4 4 1 7 4
		Budget in 2022 thru 9/20/22	2023	2024	2025	2026	2027	Tatala	2022 Actual Thr
Info	mation Technology - dept 0110	thru 9/20/22	2023	2024	2025	2026	2027	Totals	9/1
mo	mation recimology - dept 0110							0	
Com	munity Development - dept 0120							0	
		12,650	12,650					25,300	7,854
Engi	neering - dept 0160		,						
		19,000	19,000					38,000	8,843
Anin	nal Control - dept 0200								
		11,000	0					11,000	3,30
	New Animal Control Transport Van - Amendment 78	40,000	0					40,000	
	4 Vehicle Replacements Amend 78 (est \$45K a piece)			180,000				180,000	
Park	s - depts 0400-0450								
		8,000	0					8,000	7,17
Fire	- depts 0500-0510								
		3,125	0					3,125	3,06
Polic	e - depts 0600-0630								
		194,500	287,350	400.000				481,850	145,76
Denie	General Fund Totals	288,275	319,000	180,000	0	0	0	787,275	176,007
Бгуа	nt Public Works Departments	Budget in 2022							2022 Actual Thr
	Description	thru 9/20/22	2023	2024	2025	2026	2027	Totals	2022 Actual 111 9/1
Stre	et - fund 080 depts 0800 and storm 0140	unu 3/20/22	2023	2024	2025	2026	2027	Totals	9/1
Jue	Kenworth 2022 Grapple Truck	191.924							191,92
	KM 8000 4 ton asphalt hotbox diesel fired hydraulic dump trailer	34,707							34,70
	Plate compactor PP3200-QS60-T2 for 314 Wheeled Excavator	10,118							10,118
	Grade Rod for 308 Excavator VIN 06761. Sole Source	5,358							5,358
	9 foot dump body, 16 inch side and 20 inch tailgate, Hi-Tensile	45,715							45,715
	Bucket for wheeled excavator VIN 01015. Vendor is sole source	11,045							11,045
	2022 RAM 5500 VIN 71327 government pricing, trade in	53,970							53,97
	Articulating Telescopic Aerial Device model AT37G government pricing	122,997							
	2024 MV607 SBA construction dump truck. Government pricing	141,189							
	2022 Mack Truck single axle with 10foot dump body, central hydraulics	177,731							
	Ram 2500 Trade In's planned		124,000						
1	Ram 5500 Trade in planned		155,000						
	Mack Tandem Dump		233,000						
	John Deere 26g Execavator		40,000						
	John Deere 333g Skidsteer		106,000						
	Trail Boss 38' Trailer		42,000						
Char	GSG V3G Street Printer		52,000						
	nwater - funds 080 and 515 and Dept 0140 Ram 2500 Trade In's planned		62,000						
	er - fund 0500 dept 0900		62,000						
wat	Keiser Compressor	20,000							29,00
	Ram 5500 with Service Body will replace 2014 Ford F350	63,170							81,970
	6" Godwin dry prime pump	50,000							01,57
	Single Axle 7 yd Dump Truck	50,000	103,000						
2	1500 Ram (one for Pumps and Controls Manager at \$45K)		95,000						
	Service Body		10,000						
	Vac Truck (Service Equip. of America) vendor? Considering over 5 yr								
	payout, on hold pending financing arrangement		595,000						
	John Deere 35G trade CAT 304		65,000						
	Trailer (tilt 24')		20,000						
Was	tewater - fund 0510 dept 0950								
	Sourcewell Government Pricing - John Deere 50G Compact Excavator.	76,000							
	22 Dodge RAM 3500 Tradesman Crew Cab Dually 4x4 Sole source,gove	63,200							
	Sourcewell Government Pricing - John Deere 333G Compact Track Load	23,300			-				
	35 Foot Goose Neck Trailer	26,300							26,22
	Plate compactor for Cat 308, nixed for camera of \$3K more	13,000							
	John Deere 333 Skid Steer New Vac Truck (vendor undecided) will replace 2009 VacCon	75,000 500,000			-				
2	Ram 3500 each \$61K	500,000	122,000						
<u>د</u>	Ram 3500 each \$61K Ram 2500 each \$60K		122,000						
5	John Deere 85G Excavator to replace the CAT 308		130,000						
	John Deere D896 Blade Attachment		8,000						
	John Deere HH60c Hammer Attachment		17,000						
	John Deere PC7 Plate Compactor		8,000						
	4" Godwin Dry Prime Pump		48,000						
	20' Box Trailer, replacement		12,000						
	Push Camera (Vendor Unknown yet) Replace Henards		20,000						

<table-row><table-row><table-row><table-row><table-row><table-row><table-row><table-container><table-container><table-container><table-container><table-container><table-container></table-container></table-container></table-container></table-container></table-container></table-container></table-row></table-row></table-row></table-row></table-row></table-row></table-row>			Appendix 4 - C	City Fee Schedule
	Dept	Fee/Permit Description		
DataNameNameNameNameControlNameNa				
CarbonNameNon-NetworkName </td <td>Com Dev</td> <td></td> <td></td> <td></td>	Com Dev			
	Com Dev			
GambaNon-YorkNon-York State Add 				
GATASABATASA MULTA YARAAAAAAAAAAAAAAAAAAAAAAAAAAAAAAAAAA				
CarbonControl (Control Control Contr	Com Dev	Business Permit - Temporary - Application Fee	Fee, 001-0120-4250	25
Carbon         Non-Control Status (Control Status (Control Status )         Control Status (Control Status )           Carbon         Status (Control Status )         Control Status (Control Status )         Control Status (Control Status )         Control Status )           Carbon         Status (Control Status )         Control Status )         Control Status )           Carbon         Status (Control Status )         Control Status )         Control Status )           Carbon         Status (Control Status )         Control Status )         Control Status )           Carbon         Status (Control Status )         Control Status )         Control Status )           Carbon         Status (Control Status )         Control Status )         Control Status )           Carbon         Status (Control Status )         Control Status )         Control Status )           Carbon         Status (Control Status )         Control Status )         Control Status )           Carbon         Status (Control Status )         Control Status )         Control Status )           Carbon         Status (Control Status )         Control Status )         Control Status )           Carbon         Status (Control Status )         Control Status )         Control Status )           Carbon         Status (Control Status )         Control Status )         Control Sta	-			
GenebControl to Autoromy dens decomposition of a product o				
<table-row><table-row></table-row><table-row><table-row></table-row><table-row><table-row></table-row><table-row></table-row><table-row></table-row></table-row></table-row><table-row></table-row><table-row></table-row></table-row>				
citable definitioncitable definitionresult </td <td></td> <td></td> <td></td> <td></td>				
GeneNote: Advances of the Section of Advances	Com Dev		Fee, 001-0120-4214	14 Cents a Square Foot. \$35 Minimum
all deficiency, during fragman         and (1)5-511         appendix at 270 holh spectra at 35           GR V         Second Seco	Com Dev		Fee, 001-0120-4214	\$35 Plus \$30 Each Additional System
mich and methods         mich all all all all all all all all all al		Wind Generators, (Enter # of systems)		
<table-row><table-row><table-row><table-row><table-row><table-row><table-container><table-container><table-container><table-container><table-container><table-container><table-container><table-container><table-container><table-container><table-container><table-container><table-container></table-container></table-container></table-container></table-container></table-container></table-container></table-container></table-container></table-container></table-container></table-container></table-container></table-container></table-row></table-row></table-row></table-row></table-row></table-row>	Com Dev		Fee, 001-0120-4214	2 Inspections are \$70. Each Inspection after is \$35.
appendixappendixappendixappendixAppendixAppendixAppendixappendixAppendixAppendix <td>Com Dev</td> <td></td> <td>Fee. 001-0120-4214</td> <td>35</td>	Com Dev		Fee. 001-0120-4214	35
GamboPartial Part Part Part Part Part Part Part Part		Upgrades		
GeneKalk SaleKalk SaleKalk SaleGeneSale SaleKalk SaleKalk SaleGeneSale SaleSale SaleSale SaleGeneSale SaleSale SaleSale SaleGeneSale SaleSale SaleSale SaleGeneSale SaleSale SaleSale SaleGeneSale SaleSale Sale SaleSale Sale SaleGeneSale Sale SaleSale Sale SaleSale Sale SaleGeneSale Sale SaleSale Sale Sale SaleSale Sale SaleGeneSale Sale Sale Sale Sale Sale Sale Sale				
Gene Mathem         Number Mathem         Number Mathem         Number Mathem           Gene Markement Mathem         Aukama Marka Mathem         Markama Marka Mathem           Gene Markama Markama         Aukama Marka Mathem         Markama Marka Mathem           Gene Markama Markama         Aukama Marka Marka Marka Mathema Marka Mark				
Gen Box         Bar Serve (see Fee Meeting from York Bayos)         Pee DB 628 3222         DB FER MUTUR           Gen Box         Spec Marchard, meeting Server Server Bayos         Adaba York FL, KB (J 223 425)         SP FER MUTUR           Gen Box         Spec Marchard, meeting Server Server Bayos         Adaba York FL, KB (J 223 425)         SP FER MUTUR           Gen Box         Spec Marchard, Marchard York Server Bayos         Adaba York FL, KB (J 223 425)         SP FER MUTUR         SP FER MUTUR           Gen Box         Spec Marchard, Marchard York Server Bayos         Adaba York FL, KB (J 223 425)         SP FER MUTUR MARCHARD, MERCINA SERVER PARAMENA           Gen Box         Spec Marchard, Marchard York Server Bayos         SP FER MUTUR MARCHARD, MERCINA SERVER PARAMENA         SP FER MUTUR MARCHARD, MERCINA SERVER PARAMENA           Gen Box         Spec Marchard, Marchard York Server Paramena         SP FER MUTUR MARCHARD, MERCINA SERVER PARAMENA         SP FER MUTUR MARCHARD, MERCINA SERVER PARAMENA           Gen Box         Marchard, Marchard York Server Paramena         SP FER MUTUR MARCHARD, MERCINA SERVER PARAMENA         SP FER MUTUR MARCHARD, MERCINA SERVER PARAMENA           Gen Box         Marchard, Marchard Marchard, MERCINA SERVER PARAMENA         SP FER MUTUR MARCHARD, MERCINA SERVER PARAMENA           Gen Box         Marchard, Marcharand, Marcharand, Marchard, Marcharand, Marchard, Marchard, Marcha				
And Proceedings         Aduate Present Spatial Science         Aduate Present Science         Aduate		Gas - Serve Line Per Meter (Enter # of Meters)	Fee, 001-0120-4232	\$35 PER METER
Constructional Print Spithogen Spice of Spi	Com Dev	Large Attendance Facility Permit	Alcohol Permit Fee, 001-0120-4258	1000
Constructional Print Spithogen Spice of Spi	Com Dev	Liquor Manufacturing Permit- Vinous Liquors	Alcohol Permit Fee, 001-0120-4258	250
Accord         Accord<				
<table-row><table-container><table-container><table-container><table-container><table-container><table-container><table-container><table-container><table-container><table-container><table-container><table-container><table-container><table-container><table-container><table-container></table-container></table-container></table-container></table-container></table-container></table-container></table-container></table-container></table-container></table-container></table-container></table-container></table-container></table-container></table-container></table-container></table-row>	Com Dev	Liquor Manufacturing Permit-Spirituous Liquors	Alcohol Permit Fee, 001-0120-4258	500
<table-row><table-row><table-row><table-row><table-row><table-row><table-container><table-container><table-container><table-container><table-container><table-container><table-container><table-container></table-container></table-container></table-container></table-container></table-container></table-container></table-container></table-container></table-row></table-row></table-row></table-row></table-row></table-row>	Com Dov	Mechanical - Boilers (Entor # of Poilors)	Fee	\$70 for the first system \$75 for each after
i w Synami         i e Soutie Sou				
Con. Dec.         Mohaniz. Hearing & Conferg Queen frame executations         Percent Queen Part Network and Conferg 3 200 Monume.           Additional. Frame data constructions         Fig.03 200 202 202         Part Part Network 3 200 Monume. Site Fig. Additional Additional Part Part Network 3 200 Monume.           Con Dec.         Mohanizal. Frame data constructions, Representations, Representatio Representations, Represent		# of Systems)		
eleftine, and eccentry handingene (01 a) (0.4.09)Of the first insteam S.S. for each start.(m) NoNoNoNoNoNoNoNoNoNo(m) NoNoNoNoNo(m)				
Con DecMediatiMediatiMediation (Survey Control 1)Store web styces 350 seats also.MethodMethodMethod (Survey Control 1)NoCon DecMethodMethod (Survey Control 1)NoCon DecMethodMethod (Survey Control 1)NoCon DecMethod (Survey Control 1)NoNoCon DecMetho	com Dev		ree, 001-0120-4220	14 Cents a square Foot Heated and Cooled. \$70 Minimum
Content - Amount - Amo	Com Dev		Fee, 001-0120-4220	\$70 for the first system. \$35 for each after.
<table-row><table-row><table-row><table-row><table-row><table-row><table-container><table-container><table-container><table-container><table-container><table-container><table-container><table-container><table-container><table-container><table-container><table-container><table-container></table-container></table-container></table-container></table-container></table-container></table-container></table-container></table-container></table-container></table-container></table-container></table-container></table-container></table-row></table-row></table-row></table-row></table-row></table-row>			Fee, 001-0120-4220	
Contor         Workshin Jaw         Field (USA Hard Jaw)         Field (USA Hard Jaw)         Field (USA Hard Jaw)           Contor         Field (USA Hard Jaw)         Field (USA Hard Jaw)         Field (USA Hard Jaw)           Contor         Field (USA Hard Jaw)         Field (USA Hard Jaw)         Field (USA Hard Jaw)           Contor         Field (USA Hard Jaw)         Field (USA Hard Jaw)         Field (USA Hard Jaw)           Contor         Field (USA Hard Jaw)         Field (USA Hard Jaw)         Field (USA Hard Jaw)           Contor         Field (USA Hard Jaw)         Field (USA Hard Jaw)         Field (USA Hard Jaw)           Contor         Field (USA Hard Jaw)         Field (USA Hard Jaw)         Field (USA Hard Jaw)           Contor         Field (USA Hard Jaw)         Field (USA Hard Jaw)         Field (USA Hard Jaw)           Contor         Field (USA Hard Jaw)         Field (USA Hard Jaw)         Field (USA Hard Jaw)           Contor         Field (USA Hard Jaw)         Field (USA Hard Jaw)         Field (USA Hard Jaw)           Contor         Field (USA Hard Jaw)         Field (USA Hard Jaw)         Field (USA Hard Jaw)           Contor         Field (USA Hard Jaw)         Field (USA Hard Jaw)         Field (USA Hard Jaw)           Contor         Field (USA Hard Jaw)         Field (USA Hard Jaw)         Field (US				
Gen Der Mach Verlag         Merch Verlag         Jahr 25, 00:120-956.         Jahr 25, 00:120-956.           Gen Der Mach Verlag         Off-mense Clarent Permit         Alsoho Permit 4er, 00:1201-201         30           Con Der Mach Verlag         Off-mense Clarent Permit         Alsoho Permit 4er, 00:1201-201         Sonard Garanty surder 100 equals 5500. Over 100 is 51000           Con Der Mach Verlag         Alsoho Permit 4er, 00:1201-201         The number of forams is under 100 equals 5500. Over 100 is 51000           Con Der Mach Verlag         Alsoho Permit 4er, 00:1201-201         The number of forams is under 100 equals 5500. Over 100 is 51000           Con Der Mach Verlag         Alsoho Permit 4er, 00:1201-201         So Alsonard Fare           Con Der Mach Verlag         Alsoho Permit 4er, 00:1201-201         So Alsonard Fare           Con Der Mach Verlag         Alsoho Permit 4er, 00:1201-201         So Alsonard Fare           Con Der Mach Verlag         Mach Statt 1er         So Alsonard Fare         So Alsonard Fare           Con Der Mach Verlag         Mach Tart 1er, 00:1201-201         So Alsonard Fare         So Alsonard Fare           Con Der Mach Cla Network Verlag         So Alsonard Fare         So Alsonard Fare         So Alsonard Fare           Con Der Mach Cla Network Verlag         So Alsonard Fare         So Alsonard Fare         So Alsonard Fare           Con Der Mach Cla Network				
Gen Dec         Next Construction         Pee         Second procession           Construction         Reference Construction         Adval Herrat Fee, 00:212-243         Second procession of the second procession of t				
Construction         One Presides Cataunytion Fermit - Restaurant         Adorb Fermit Fes, 001 2129-4258         Setting Capacity is under 100 equals 5500. Over 100 is 5100           Cons Der         Presides Cataunytion Fermit - Restaurant         Adorb Fermit Fes, 001 2129-4258         En rumber of fixons is under 100 equals 5500. Over 100 is 5100           Cons Der         Presides Cataunytion Fermit - Restaurant         Fes, 001 2129-4258         En rumber of fixons is under 100 equals 5500. Over 100 is 5100           Cons Der         Presides Cataunytion Fermit - Restaurant         Fes, 001 2129-4258         En rumber of fixons is under 100 equals 5500. Over 100 is 5100           Cons Der         Presides Cataunytion Fermit - Restaurant         Fes, 001 2129-4252         En rumber of fixons is under 100 equals 5500. Over 100 is 5100           Cons Der         Presides Cataunytion Fermit - Restaurant         Fes, 001 2129-4252         En rumber of fixons is under 100 equals 5500. Over 100 is 5100           Cons Der         Presides Cataunytion Fermit - Restaurant         Fes, 001 2129-425         En rumber of fixons is under 100 equals 5500. Over 100 is 5100           Cons Der         Presides Cataunytion Fermit - Restaurant         Fes, 001 2129-425         En rumber of fixons is under 100 equals 5500. Over 100 is 5100           Cons Der         Presides Cataunytion Fermit - Restaurant         Fes, 001 2129-425         Fermit - Restaurant         Fermit - Restaurant           Cons Der         Fes,				
Cons Dev         On-Premises Consumption-Hotel, Model         Anotal Premi R-e, 00: 0120-428         The number of Rooms is under 100 equals 500 Over 100 s.0000           Cons Dev         Presider Sout 0120-4280 and is der Aubel. 312.         OP.0.0120-4282         Sinternat of Ree.           Cons Dev         Presider Sout 0120-4280 and is der Aubel. 312.         OP.0.0120-4282         Sinternat of Ree.           Cons Dev         Presider Sout 0120-4280 and is der Aubel. 312.         Sinternat of Ree.         Sinternat of Ree.           Cons Dev         Presider Sout 100 equals 500 Over 100 s.0100-4282         Sinternat of Ree.         Sinter Sout 100 equals 500 Over 100 s.0100-4282           Cons Dev         Presider Sout 100 equals 500 Over 100 s.0100-4282         Sinter 100 equals 500 Over 100 s.0100-4282         Sinter 100 equals 500 Over 100 s.0100-400           Cons Dev         Preside Sout 100 equals 500 Over 100 s.0100-400         Sinter 100 equals 500 Over 100 equals 400 Over 100 equals 400 Over 100 equals 4	Com Dev	Off-Premises Caterer Permit	Alcohol Permit Fee, 001-0120-4258	250
Cons Dev         On-Premises Consumption-Hotel, Model         Anotal Premi R-e, 00: 0120-428         The number of Rooms is under 100 equals 500 Over 100 s.0000           Cons Dev         Presider Sout 0120-4280 and is der Aubel. 312.         OP.0.0120-4282         Sinternat of Ree.           Cons Dev         Presider Sout 0120-4280 and is der Aubel. 312.         OP.0.0120-4282         Sinternat of Ree.           Cons Dev         Presider Sout 0120-4280 and is der Aubel. 312.         Sinternat of Ree.         Sinternat of Ree.           Cons Dev         Presider Sout 100 equals 500 Over 100 s.0100-4282         Sinternat of Ree.         Sinter Sout 100 equals 500 Over 100 s.0100-4282           Cons Dev         Presider Sout 100 equals 500 Over 100 s.0100-4282         Sinter 100 equals 500 Over 100 s.0100-4282         Sinter 100 equals 500 Over 100 s.0100-400           Cons Dev         Preside Sout 100 equals 500 Over 100 s.0100-400         Sinter 100 equals 500 Over 100 equals 400 Over 100 equals 400 Over 100 equals 4	Com Dov	On Promises Concumption Permit Pertourant	Alcohol Permit Foo, 001 0120 4258	Septing Constituir under 100 equals \$500. Quer 100 is \$1000
Com         Parally Fee, 001:012-0280s mit, after March 31st         00:0120-4208         25 Percent of Fee           Com Der         Parally Fee, 001:012-0420s         50:0120-4208         50:0120-4208         50:0120-4208           Com Der         Parally Fee, 001:0120-4208         55         55           Com Der         Parally Fee, 001:0120-4208         55           Com Der         Parally Fee, 001:0120-4208         55           Com Der         Parally Fee, 001:0120-4208         56           Com Der         Parally Fee, 001:0120-4208         24           Com Der         Parally Fee, 001:0120-4208         24           Com Der         Parally Fee, 001:0120-4208         24           Com Der         Parally Fee, 001:0120-4208         236:0120 Percet           Com Der         Parally Fee, 001:0120-4208         236:0125 per cet           Com Der         Parally Fee, 001:0120-4208         230:015 per cet           Com Der         Re-Hat-Bereer 100:0120-0420         250:015 per cet           Com Der         Re-Hat-Bereer 100:0120-0420         250:015 per cet           Com Der         Re-Hat-Bereer 100:0120-0420         250:015 per cet           Com Der         Re-Hat-Bereer 10:01:020-0420         20:0120-0420         250:015 per cet           Com Der	Com Dev	On-Premises Consumption Permit - Restaurant	Alconol Permit Fee, 001-0120-4258	Seating Capacity is under 100 equals \$500. Over 100 is \$1000
Gene material         Result of an any and set of a	Com Dev	On-Premises Consumption-Hotel, Motel	Alcohol Permit Fee, 001-0120-4258	The number of Rooms is under 100 equals \$500. Over 100 is \$1000
Gene material         Result of an any and set of a				
Cond Dov         Puncting-Permit Fee         Fee, 001-0120-432         St           Com Dov         Puncting-Permit Fee         Fee, 001-0120-4132         St           Com Dov         Puncting-Permit Fee         Fee, 001-0120-4134         St           Com Dov         Puncting-Permit Fee         State Tax, 000-0120-4136         St           Com Dov         Puncting-Permit Fee         State Tax, 000-0120-4136         St           Com Dov         Retria Resore Fee: 00120-2436         St         St           Com Dov         Retria Resore Fee: 00120-2430         Fee, 001-0120-4138         St         St           Com Dov         Retria Resore Fee: 00120-2430         Fee, 001-0120-4138         St         St         St           Com Dov         Retria Resore Fee: 00120-2436         St         St         St         St           Com Dov         Retria Resore Fee: 0014020-4538         St         St         St         St           Com Dov         Retria Resore Retria ContRote Retria Retria Retria Retria Ret				
Com Dev         Philosing Transmis (restore of intures)         Fee, 00.1 0.20-322         S FRI KTULE           Com Dev         Philosing System of reve construction, additions and accounty Fee, 00.1 0.20-323         S com Dev         Philosing Water releaser finder of a vater heaters)         Fee, 00.1 0.120-4230         S com Dev           Com Dev         Philosing Water releaser finder of a vater heaters)         Fee, 00.1 0.120-4230         S com Dev         S com Dev         Philosing Water releaser finder of a vater heaters)         Fee, 00.1 0.120-4230         S com Dev         S com Dev         Philosing Water releaser finder of a vater heaters)         Fee, 00.1 0.120-4260         S com Dev         S com Dev         Philosing Water releaser and Light World Permit Fee, 00.1 0.120-4250         S com Dev	com Dev	Permit for work in the street Right-OI-way of City Easement	ree, 001-0120-4230	So. Onless company has Franchise ree Agreement
Gamba of the second s	Com Dev		Fee, 001-0120-4232	35
buildingbuildingbuildingombevProde Cub Monthy Sales Tax 65Fee, 00 120 42325Com DevProde Cub Monthy Sales Tax 55Sales Tax, 00 120 426605 of TOTA, ALCONO, SALESCom DevProde Cub Monthy Sales Tax 457Sales Tax, 60 120 42424750Com DevProde Cub Monthy Sales Tax 161 Fee, 00 120 4234535Com DevRefaits Fee of Inspection)Fee, 00 120 42424535Com DevRefaits Fee of Inspection)Fee, 00 120 42424535Com DevRefaits Feer of Inspection)Alcohol Permit Fee, 00 1202 4256520 for the First St000 in Sales. 55 for Every 1000 Arter.Com DevRefaits Feer and Light Wine on Premises PermitAlcohol Permit Fee, 00 120 4254520 for the First St000 in Sales. 55 for Every 1000 Arter.Com DevRefait Berr and Light Wine on Premises PermitAlcohol Permit Fee, 00 120 4256425Com DevRefait Sterran Light Wine on Premises PermitAlcohol Permit Fee, 00 120 4256520 for the First St00 Thousand in Sales. 55 for Every 1000 Arter.Com DevRefait Berr and Light Wine on Premises PermitAlcohol Permit Fee, 00 120 4256520 for the First St00 Thousand in Sales. 55 for Every 1000 Arter.Com DevRefait Start Tot Of FeeningFee, 00 120 425052Com DevRefait Refait Tot Of FeeningFee, 00 120 425052Com DevStart Tot Of FeeningFee, 00 120 425052Start Tot Of FeeningFee, 00 120 425050Com DevStart Tot Of FeeningFee, 00 120 425050Com DevStart Tot				
Com Dev         Pikunbig: Varke Heater (fiether of water heater)         6ex, 00.024-222.         55.4           Com Dev         Pikate Cub Monthy Siles Tax Life Fe         Sale TaX, 00.1024-655.         55.4           Com Dev         Pikate Cub Monthy Siles Tax Life Fe         Sale TaX, 00.1024-655.         55.4           Com Dev         Pikate Cub Monthy Siles Tax Life Fe         Solo 1024-055.         750           Com Dev         Pikate Cub Monthy Siles Tax Life Fe         Solo 1024-055.         750           Com Dev         Pikate Solo Ker Fe, 00.10220-052.         Solo 1024-052.         Solo 1024-052.           Com Dev         Pikate Solo Ker Fe, 00.1020-052.         Solo Fermi Fe, 00.1020-052.         Solo Monthy Siles. So for Every S1000 After.           Com Dev         Pikati Beter and Light Wine on Permise Permit         Alcohol Permit Fe, 00.1020-052.         Solo Fermi Fice Solo Solo Solo Solo Solo Solo Solo Sol	Com Dev		Fee, 001-0120-4232	14 Cents a Square Foot Heated and Cooled. \$40 Minimum
Com Dev         Private Cub Monthy Sales Tax Sife         Sales Tax, 00:102:04:563         Dif 0 TVTALAUDC SALES           Com Dev         Private Cub Monthy Sales Tax Liste Fee         Sales Tax, 00:102:04:253         Formation Sales Tax Fee           Com Dev         Alex Cub Monthy Sales Tax Liste Fee         Alcohol Permit Fee, 00:102:04:253         Formation Sales Tax Fee           Com Dev         Alex Faecew Fee, 00:10:20:42:20         Fee, 00:10:20:42:20         Sale Sale Sale Tax Tax Fee           Com Dev         Alex Ber and Light Wine Clif Femines Permit         Alcohol Permit Fee, 00:10:20:42:25         Sale for Fae Tox	Com Dev		Fee, 001-0120-4232	35
Con Dev         Private Cub Permit         Alkohol Permit Fee, 001-0120-4258         750           Com Dev         Re-Inspection (Enter # of Inspection)         Fee, 001-0120-4250         535 Jus 51 per 104           Com Dev         Re-Int Selver (Fee, 001-0120-4250         525 Jus 51 per 104           Com Dev         Re-Inspection (Enter # of Inspection)         Alkohol Permit Fee, 001-0120-4250         520 for the First 300 in Sales. 55 for Every Thousand After.           Com Dev         Retail Beer and Light Wine Of Premises Permit         Alkohol Permit Fee, 001-0120-4250         520 for the First Two Thousand in Sales. 55 for Every Thousand After.           Com Dev         Retail Quor Off-Premise Permit         Alkohol Permit Fee, 001-0120-4250         40           Com Dev         RetZoing - Application Fee (List/JBKodz, 2*Meett/Bound)         Private Cub 200         40           Com Dev         Star PERMIT         Fee, 001-0120-4230         40           Com Dev         Star Retail Retain Permit         Fee, 001-0120-4230         40           Com Dev         Star Retail Retain Permit         Fee, 001-0120-4230         40           Com Dev         Star Retail Retain Permit         Star Retain Permit Retail Re				
Com DevImpection [Inter # of Inspections]Fec, 001-020-42453Com DevReFBit - Reveiw Fec - 001-020-425052 plots 3 per LotCom DevRefBit erand tig Wine of Premises PermitAlcohol Permit Fec, 001-020-4258520 for the First 3200 Dis Sales. 55 for Every S1000 After.Com DevRefail Bear and Light Wine on Premises PermitAlcohol Permit Fec, 001-020-4258520 for the First You Thousand In Sales. 55 for Every Thousand After.Com DevRefail Bear and Light Wine on Premises PermitAlcohol Permit Fec, 001-020-4258425Com DevPs-2nine - Application Fec [1-Lot/Block, 2-Meett/Bound)- 001.001-020-4256425Com DevStelefite Catering PermitAlcohol Permit Fec, 001-020-423040Com DevStelefite Catering PermitAlcohol Permit Fec, 001-020-423025Com DevStelefite Catering PermitAlcohol Permit Fec, 001-020-423025Com DevStelefite Catering PermitAlcohol Permit Fec, 001-020-423025Com DevStelefite Catering PermitAlcohol Permit Fec, 001-020-423050Com DevStelefite Catering PermitFec, 001-020-423050 </td <td></td> <td></td> <td></td> <td></td>				
Com Dev         Re-Pait - Review Fee-001-012-04230         Fee.001-012-04230         S25 plor tot           Com Dev         Retal Beer and Light Wine off-Premise Permit         Alcoho Permit Rec_001-012-04230         S20 for the First S200 in Siles. S5 for Every S1000 After.           Com Dev         Retal Beer and Light Wine off-Premise Permit         Alcoho Permit Rec_001-012-04230         S20 for the First Two Thousand In Siles. S5 for Every Thousand After.           Com Dev         Retal Ger and Light Wine off-Premise Permit         Alcoho Permit Rec_001-012-04230         S20 for the First Two Thousand In Siles. S5 for Every Thousand After.           Com Dev         Retal Reconing - Application Fee (1=Lot/Rilock, 2=Meety/Bounds): 00         Di-1012-04206         S20 for Heinst Two Thousand In Siles. S5 for Every Thousand After.           Com Dev         Safe Termits         Fee, 001-012-04206         Alcoho Permit Rec_0012-012-028         S20 for Heinst Two Thousand Siles. S5 for Every Thousand After.           Wastender         Sever Connection Fee, also supplied by Angela         Sever Inspact Fee, 001-012-04200         S50 Sole Siles.         Scole Siles.           Wastender         Sever Connection Fee, also supplied by Angela S00-0550-6431         Sever Inspact Tee, Sole Siles.         Scole Sile Sole Siles.         Scole Siles.           Wastender         Sever Inspact Fee, Sole Siles.         Scole Siles.         Scole Siles.         Scole Siles.         Scole Siles.         Scole S	Com Dev	Private Club Permit	Alconol Permit Fee, 001-0120-4258	750
Com Dev         Retail Beer and Light Wine Off-Premises Permit.         Alcohol Permit Fee, 001-0120-4258.         S20 for the First \$2000 in Sales, 55 for Every S1000 After.           Com Dev         Retail Uger and Light Wine on Premises Permit.         Alcohol Permit Fee, 001-0120-4258.         S20 for the First You Thousand in Sales, 55 for Every S1000 After.           Com Dev         Retail Uger off-Premises Permit.         Alcohol Permit Fee, 001-0120-4258.         425           Com Dev         Alcohol Permit Fee, 001-0120-4258.         Alcohol Permit Fee, 001-0120-4258.         101 and Block is \$40. Meets and Bounds is \$125.           Com Dev         SAIATIAION FERMIT         Fee, 001-0120-4269.         125           Com Dev         SAIATIAION FEMAIT         Fee, 001-0120-4269.         125           Com Dev         Saletlife Cateing Permit         Alcohol Permit Fee, 001-0120-4289.         125           Com Dev         Saletlife Cateing Permit         Alcohol Permit Fee, 001-0120-4280.         125           Saletlife Cateing Permit         Fee, 001-0120-4280.         120         120           Saletlife Cateing Permit         Fee, 001-0120-4280.         120         120           Com Dev         Sign Variance Fee, 001-0120-4290.         500         120         120           Com Dev         Sign Variance Fee, 001-0120-4290.         500         120         120	Com Dev	Re-Inspection (Enter # of Inspections)	Fee, 001-0120-4234	\$35
Com Dev         Retail Beer and Light Wine on Premises Permit         Alcohol Permit Fee, 001-01204238         S20 for the First Wo Thousand in Sales. S5 for Every Thousand After.           Com Dev         Retail Equan (Light Wine on Premises Permit         Alcohol Permit Fee, 001-01204238         425           Com Dev         Re-Zoning - Application Fee (1stot/Block, 2=Meets/Bounds) - 00:         001-0120-4230         40           Com Dev         SEX EXEMIT         Fee, 001-0120-4230         40           Com Dev         SEX EXEMIT         Fee, 001-0120-4230         25           Com Dev         SEX EXEMIT         Fee, 001-0120-4230         25           Com Dev         SEX EXEMIT         Fee, 001-0120-4230         25           Wastewater         Sewer Impact and Connection, 500-         150           Com Dev         SIGM PEMMIT         Fee, 001-0120-4242         35           Com Dev         SIGM PEMMIT         Fee, 001-0120-4242         35           Com Dev         SIGM PEMMIT         Fee, 001-0120-4242         35           Com Dev         SIGM PEMMIT         Fee, 001-0120-4243         35           Com Dev         SIGM PEMMIT         Fee, 001-0120-4250         100           Com Dev         SIGM PEMMIT         Fee, 001-0120-4250         500           Summater				
Com         Netal Lugor Of Premises Permit         Alcohol Permit Fee, 001-0120-4258         425           Com Dev         Re-Zoning - Application Fee [1+Lot/Block, 2=Meets/Bounds] - 000.         001-0120-4230         40           Com Dev         SAMTATION PERMIT         Fee, 001-0120-4230         40           Com Dev         SAMTATION PERMIT         Fee, 001-0120-4240         25           Com Dev         Satellite Catering Permit         Alcohol Permit Fee, 001-0120-4258         250           Vastewater         Sever Connection, Fee, also supplied by Angela         Sever Impact Fae, 2010-0120-4240         250           Vastewater         Sever Impact Fae, 2010-0120-4250         150         500           Com Dev         SiGN PERMIT         Fee, 001-0120-4258         350           Com Dev         SiGN PERMIT         Fee, 001-0120-4250         150           Com Dev         SIGN PERMIT         Fee, 001-0120-4250         150           Com Dev         SIGN PERMIT         Fee, 001-0120-4210         5           Com Dev         SIGN PERMIT	Com Dev	Retail Beer and Light Wine Off-Premises Permit	Alcohol Permit Fee, 001-0120-4258	\$20 for the First \$2000 in Sales. \$5 for Every \$1000 After.
Com         Netal Lugor Of Premises Permit         Alcohol Permit Fee, 001-0120-4258         425           Com Dev         Re-Zoning - Application Fee [1+Lot/Block, 2=Meets/Bounds] - 000.         001-0120-4230         40           Com Dev         SAMTATION PERMIT         Fee, 001-0120-4230         40           Com Dev         SAMTATION PERMIT         Fee, 001-0120-4240         25           Com Dev         Satellite Catering Permit         Alcohol Permit Fee, 001-0120-4258         250           Vastewater         Sever Connection, Fee, also supplied by Angela         Sever Impact Fae, 2010-0120-4240         250           Vastewater         Sever Impact Fae, 2010-0120-4250         150         500           Com Dev         SiGN PERMIT         Fee, 001-0120-4258         350           Com Dev         SiGN PERMIT         Fee, 001-0120-4250         150           Com Dev         SIGN PERMIT         Fee, 001-0120-4250         150           Com Dev         SIGN PERMIT         Fee, 001-0120-4210         5           Com Dev         SIGN PERMIT	Com Dev	Retail Beer and Light Wine on Premises Permit	Alcohol Permit Fee, 001-0120-4258	\$20 for the First Two Thousand in Sales. \$5 for Every Thousand After.
Com Dev         Re-Zoning- Application Fee [1-Lot/Block, 2=Meet/Bounds]- 021-020-4206         Cot and Block is \$40. Meets and Bounds is \$125.           Com Dev         BAY ERMIT         Fee, 001-0120-4230         40           Com Dev         SANTATION PERMIT         Fee, 001-0120-4230         25           Com Dev         Satellite Catering Permit         Rev 001-0120-4230         25           Com Dev         Satellite Catering Permit         Rev 001-0120-4230         250           Vastewater         Sever Consection Fee, also supplied by Angela         Sever Impact and Connection, 500         050           Vastewater         Sever Impact Fee, supplied abo by Angela 500-0950-4531         Sever Impact fee, 500-0120-4242         35           Com Dev         SIGN PERMIT         Fee, 001-0120-4242         35           Com Dev         SIGN ERMIT         Fee, 001-0120-4242         35           Com Dev         SIGN ERMIT         Fee, 001-0120-4242         35           Sumwater         Stortwater fee: 001-0120-4250         150           Sumwater         Sumwater Detention and Drainage Plan         500-0120-4242         35           Sumwater         Sumwater Detention and Drainage Plan         500-0120-4243         35           Sumwater         Sumwater Detention and Drainage Plan         500-0120-4243         250				
0120-2060120-206Com Dev82 FERMITFee. 001-0120-424025Com DevSANITATON FERMITFee. 001-0120-424025Com DevSatellite Catering PermitAlcohol Permit Fee. 001-0120-4250250WastewaterSever Connection Fee, also supplied by AngelaSever Impact and Connection, 500-150Obsol-45580950-45580950-45580050-0050-0050-0050WastewaterSever Impact Tee, 001-0120-4250500100Sign Variance Fee - 001-0120-4250Fee 001-0120-424235Com DevSIGN FERMITFee, 001-0120-424415Com DevSULCITATION FERMITFee, 001-0120-424415SormwaterSormwater Intel Fee500-0140-4567250StormwaterCommercial-small -stormwater Detention and Drainage Plan Review500-0140-4567250StortSREET CLARANCE FEMMITFee, 001-0120-423050StormwaterSubdivision Final Plat - Wastewater Flushing FeeFee, 500-930-463150StormwaterSubdivision Final Plat - Wastewater Flushing FeeFee, 500-930-463150WastewaterSubdivision Final Plat - Wastewater Flushing FeeFee, 500-930-463150WastewaterSubdivision Final Plat - Wastewater Detention and Drainage Plan ReviewFee, 500-930-463150WastewaterSubdivision Final Plat - Wastewater Flushing FeeFee, 500-930-463150WastewaterSubdivision Final Plat - Wastewater Flushing FeeFee, 500-930-4632Number of Lots * 50WastewaterSubdivision	Com Dev	Retail Liquor Off-Premises Permit	Alcohol Permit Fee, 001-0120-4258	425
0120-2060120-206Com Dev82 FERMITFee. 001-0120-424025Com DevSANITATON FERMITFee. 001-0120-424025Com DevSatellite Catering PermitAlcohol Permit Fee. 001-0120-4250250WastewaterSever Connection Fee, also supplied by AngelaSever Impact and Connection, 500-150Obsol-45580950-45580950-45580050-0050-0050-0050WastewaterSever Impact Tee, 001-0120-4250500100Sign Variance Fee - 001-0120-4250Fee 001-0120-424235Com DevSIGN FERMITFee, 001-0120-424415Com DevSULCITATION FERMITFee, 001-0120-424415SormwaterSormwater Intel Fee500-0140-4567250StormwaterCommercial-small -stormwater Detention and Drainage Plan Review500-0140-4567250StortSREET CLARANCE FEMMITFee, 001-0120-423050StormwaterSubdivision Final Plat - Wastewater Flushing FeeFee, 500-930-463150StormwaterSubdivision Final Plat - Wastewater Flushing FeeFee, 500-930-463150WastewaterSubdivision Final Plat - Wastewater Flushing FeeFee, 500-930-463150WastewaterSubdivision Final Plat - Wastewater Detention and Drainage Plan ReviewFee, 500-930-463150WastewaterSubdivision Final Plat - Wastewater Flushing FeeFee, 500-930-463150WastewaterSubdivision Final Plat - Wastewater Flushing FeeFee, 500-930-4632Number of Lots * 50WastewaterSubdivision	Com Dev	Re-Zoning - Application Fee (1=1 ot/Block, 2=Meets/Bounds) - 001-	001-0120-4206	Lot and Block is \$40. Meets and Bounds is \$125.
Com Dev         SANTATION PERMIT         Fee, 001-0120-4240         25           Com Dev         Satellite Catering Permit         Alcohol Permit Fee, 001-0120-4258         250           Wastewater         Sever Connection Fee, also supplied by Angela         Sever Impact and Connection, 500- 0350-4558         150           Wastewater         Sever Impact Fee, supplied also by Angela 500-0950-4631         Sever Impact and Connection, 500- 0350-4558         500           Com Dev         SiGN PERMIT         Fee, 001-0120-42420         35           Com Dev         Sign Variance Fee -001-0120-4250         Fee 000-1020-42420         35           Com Dev         SIGN TERLITI         Fee, 001-0120-42420         35           Sommater         Soluritation Fee, 100-1020-4244         15           Com Dev         SIGN TRAINT INEAFE         Solo 0140-4567         5500-3300 based on acreage, calculated by STORMWATER           Stormwater         Commercial-large -Stormwater Detention and Drainage Plan Review         Solo 0140-4567         250           Storewater         Subdivision Final Plat - Wastewater Impact Fee         Fee, 500-0900-4631         Sol           Wastewater         Subdivision Final Plat - Wastewater Impact Fee         Fee, 500-0900-4632         Sol           Water         Subdivision Final Plat - Wastewater Impact Fee - 500-0900-4632         Number of				
Com Dev         Satellite Catering Permit         Alcohol Permit Fee, 001-012-04258         250           Wastewater         Sewer Connection Fee, also supplied by Angela         Sewer Impact and Connection, 500- 0950-4558         150           Wastewater         Sewer Impact Fee, Supplied also by Angela 500-0950-4631         Sewer Impact and Connection, 500- 0950-4558         500           Com Dev         SIGM Prance Fee- 001-012-04250         Fee 001-102-04250         500           Com Dev         Sign Variance Fee- 001-012-04250         Fee 001-0120-4250         100           Com Dev         SITE CLEARANCE PERMIT         Fee 001-0120-4250         15           Com Dev         SUCITATION PERMIT         Fee 001-0120-4250         15           Stormwater         Stormwater In-Lieu Fee         500-0140-4557         5500-53000 based on acreage, calculated by STORMWATER           Stormwater         Commercial-Large - Stormwater Detention and Drainage Plan Review         S00-0140-4557         250           Stormwater         Commercial-Small - Stormwater Detention and Drainage Plan Review         S00-0140-4557         250           Storet         STREELT CUT         Fee, 001-0120-4230         S0           Wastewater         Subdivision Final Plat - Wastewater Flushing Fee         Fee, 500-0950-4631         Fee, 500-0950-4631           Waster         Subdivision				
Mastewater         Sewer Connection Fee, also supplied by Angela         Sewer Impact and Connection, 500- 0950-4558           Wastewater         Sewer Impact Fee, supplied also by Angela 500-0950-4631         Sewer Impact and Connection         500           Com Dew         SiGN PERMIT         Fee, 001-0120-4242         35           Com Dew         Sign Variance Fee - 001-0120-4250         Fee, 001-0120-4250         100           Com Dew         Sign CERAINER PERMIT         Fee, 001-0120-4242         15           Com Dew         Sign CLICITANCE PERMIT         Fee, 001-0120-4242         15           Com Dew         SUCITATION PERMIT         Fee, 001-0120-4244         15           Stormwater         Connecid-arge- Stormwater Detention and Drainage Plan         500-0140-4567         2500           Stormwater         Commercial-Inger - Stormwater Detention and Drainage Plan         500-0140-4567         250           Stormwater         Subdivision Final Plat - Wastewater Flushing Fee         Fee, 500-0950-4631         50           Stareet         Stareet Cut Meeter         Fee, 500-0950-4631         50           Wastewater         Subdivision Final Plat - Wastewater Impact Fee - 500-0950-4631         50           Wastewater         Subdivision Final Plat - Wastewater Impact Fee - 500-0950-4631         50           Wastewater				
Instantial0950-4558WastewaterSewer Impact Fee, supplied also by Angela 500-0950-4631Sewer Impact Angela 500-0950-4631Sewer Impact Angela 500Com DevSigN PERMITFee, 001-0120-424235Com DevSign Variance Fee - 001-0120-4250Fee 001-0120-424235Com DevSIGI TECLERANCE PERMITFee, 001-0120-42125Com DevSULCITATION PERMITFee, 001-0120-42125StormwaterStormwater In-Liu Fee500-0140-45675500-53000 based on acreage, calculated by STORMWATERStormwaterCommercial-large - Stormwater Detention and Drainage Plan500-0140-4567250StormwaterCommercial-large - Stormwater Detention and Drainage Plan500-0140-4567250StreetSTREET CUTFee, 001-0120-423050WastewaterSubdivision Final Plat - Wastewater Flushing FeeFee, 500-0950-4631S0WastewaterSubdivision Final Plat - Wastewater Impact Fee - 500-0950-4631S0S0WaterSubdivision Final Plat - Wastewater Impact Fee - 500-0950-4631Number of Lots * 50WaterSubdivision Final Plat - Wastewater Impact Fee - 500-0950-4631S0WaterSubdivision Final Plat - Wastewater Impact Fee - 500-0950-4631S0WaterSubdivision Final Plat - Wastewater Impact Fee - 500-0950-4631S0WaterSubdivision Final Plat - Wastewater Flushing FeeFee, 500-0950-4631WaterSubdivision Final Plat - Wastewater Flushing FeeFee, 500-090-4632S0WaterSubdivision Final Plat - Wastewater Flushing Fee <td>Com Dev</td> <td>Satemite Catering Permit</td> <td>Aconol Permit Fee, 001-0120-4258</td> <td>022</td>	Com Dev	Satemite Catering Permit	Aconol Permit Fee, 001-0120-4258	022
Wastewater         Sever Impact Fee, supplied also by Angela 500-0950-4631         Sever Impact and Connection         500           Com Dev         SIGN PERMIT         Fee, 001-0120-4250         100           Com Dev         SIGN CLEARANCE PERMIT         Fee, 001-0120-4250         100           Com Dev         SIC CLEARANCE PERMIT         Fee, 001-0120-4212         5           Com Dev         SUCICITATION PERMIT         Fee, 001-0120-4214         15           Stormwater         Stormwater In-Lieu Fee         500-0140-4567         \$500-\$3000 based on acreage, calculated by STORMWATER           Stormwater         Commercial-Small-Stormwater Detention and Drainage Plan Review         500-0140-4567         250           Stores         Stormwater In-Lieu Fee         500-0140-4567         250           Stores         Commercial-Small-Stormwater Detention and Drainage Plan Review         500-0140-4567         250           Stores         Stores         Stores         500-0140-4567         50           Street         STREET CUT         Fee, 001-0120-4230         50           Waterwater         Subdivision Final Plat - Wastewater Impact Fee - 500-900-4631         Number of Lots * 50           Water         Subdivision Final Plat - Water Flushing Fee         Fee, 500-900-4632         Number of Lots * 50           Water <td>Wastewater</td> <td>Sewer Connection Fee, also supplied by Angela</td> <td>Sewer Impact and Connection, 500-</td> <td>150</td>	Wastewater	Sewer Connection Fee, also supplied by Angela	Sewer Impact and Connection, 500-	150
Com Dev       SIGN PERMIT       Fee, 001-0120-4224       35         Com Dev       Sign Variance Fee - 001-0120-01200       Fee 001-0120-4224       100         Com Dev       SUITE CLEANANCE PERMIT       Fee, 001-0120-4212       5         Com Dev       SUITE CLEANANCE PERMIT       Fee, 001-0120-4214       15         Stormwater       Stormwater In-Lieu Fee       500-0140-4567       2500-53000 based on acreage, calculated by STORMWATER         Stormwater       Commercial-Large - Stormwater Detention and Drainage Plan Review       500-0140-4567       250         Storet       STREET CUT       Fee, 001-0120-4210       50         Review       Stordivision Final Plat - Wastewater Flushing Fee       Fee, 001-0120-4230       50         Wastewater       Subdivision Final Plat - Wastewater Flushing Fee       Fee, 500-0950-4631       50         Water       Subdivision Final Plat - Wastewater Flushing Fee       Fee, 500-0950-4631       S0         Water       Subdivision Final Plat - Wastewater Flushing Fee       Fee, 500-0900-4632       Number of Lots * 50         Water       Subdivision Frielminary Plat - Stormwater Detention and Drainage       Fee, 001-0120-4250       Number of Lots * 50         Water       Subdivision Frielminary Plat - Stormwater Detention and Drainage       Fee, 001-0120-4250       Number of Lots * 50 <tr< td=""><td>Mash</td><td></td><td></td><td></td></tr<>	Mash			
Com Dev         Sign Variance Fee : 001-0120-4250         Fee : 001-0120-4250         100           Com Dev         STE CLEARANCE PERMIT         Fee : 001-0120-4214         15           Com Dev         Stormwater         Stormwater In-Lieu Fee         500-0140-4567         5500-53000 based on acreage, calculated by STORMWATER           Stormwater         Commercial-Large - Stormwater Detention and Drainage Plan Review         500-0140-4567         250           Stormwater         Commercial-Small - Stormwater Detention and Drainage Plan Review         500-0140-4567         250           Stormwater         Commercial-Small - Stormwater Detention and Drainage Plan Review         500-0140-4567         250           Street         STREET CUT         Fee, 001-0120-4230         50           Wastewater         Subdivision Final Plat - Wastewater Flushing Fee         Fee, 500-0950-4631         50           Wastewater         Subdivision Final Plat - Wastewater flushing Fee         Fee, 500-0950-4631         S0           Water         Subdivision Final Plat - Water Flushing Fee         Fee, 500-0900-4632         Number of Lots * 50           Water         Subdivision Friend Preliminary Plat - Review Fee - 001-0120-4250         Fee, 500-0900-4632         Number of Lots * 3 + 300           Com Dev         Subdivision Friend Preliminary Plat - Naterer Fee - 500-0900-4632         Fee, 500-0910-4637				
Com Dev         SITE CLEARANCE PERMIT         Fee, 001-0120-4212         5           Com Dev         SOLICITATION PERMIT         Fee, 001-0120-4214         15           Stormwater         Stormwater In-Lieu Fee         S00-0140-4567         S500-\$3000 based on acreage, calculated by STORMWATER           Stormwater         Commercial-Large - Stormwater Detention and Drainage Plan Review         S00-0140-4567         250           Stormwater         Commercial-Small - Stormwater Detention and Drainage Plan Review         S00-0140-4567         250           Storet         STRETC UT         Fee, 001-0120-4230         50           Storet         STRETC UT         Fee, 001-0120-4230         50           Wastewater         Subdivision Final Plat - Wastewater Flushing Fee         Fee, 500-0950-4631         50           Wastewater         Subdivision Final Plat - Wastewater Impact Fee - 500-0900-4632         Fee, 500-0900-4632         S0           Water         Subdivision Frienlanzy Plat - Review Fee - 001-0120-4250         Fee, 001-0120-4250         Number of Lots * 50           Water         Subdivision Preliminary Plat - Review Fee - 001-0120-4250         Fee, 001-0120-4250         Number of Lots * 3 + 300           Com Dev         Subdivision Preliminary Plat - Review Fee - 001-0120-4250         Fee, 001-0120-4250         S25 per lot. \$250 Minnimum           Plan Revie				
Stormwater         Stormwater In-Lieu Fee         S00-0140-4567         S500-\$3000 based on acreage, calculated by STORMWATER           Stormwater         Commercial-large - Stormwater Detention and Drainage Plan Review         S00-0140-4567         250           Stormwater         Commercial-Small - Stormwater Detention and Drainage Plan Review         S00-0140-4567         250           Stormwater         Commercial-Small - Stormwater Detention and Drainage Plan Review         S00-0140-4567         250           Street         STREET CUT         Fee, 001-0120-4230         50           Subdivision Final Plat - Wastewater Flushing Fee         Fee, 500-0950-4631         50           Wastewater         Subdivision Final Plat - Wastewater Inpact Fee - 500-0950-4631         Number of Lots * 50           Water         Subdivision Frian Plat - Water Inpact Fee - 500-0900-4632         Fee, 500-0900-4632         Number of Lots * 50           Water         Subdivision Friani Plat - Water Impact Fee - 500-0900-4632         Fee, 500-0900-4632         Number of Lots * 30           Water         Subdivision Frienimary Plat - Review Fee - 001-0120-4250         Fee, 500-0900-4632         Number of Lots * 30           Gom Dev         Subdivision Frienimary Plat - Sormwater Detention and Drainage Plan Review - 500-0140-4567         \$25 per lot. \$250 Minnimum           Gom Dev         Stytem Dev. Charge, also supplied by Angela         Water I		SITE CLEARANCE PERMIT	Fee, 001-0120-4212	5
Stormwater         Commercial-Large - Stormwater Detention and Drainage Plan Review         Sto0-140-4567         250           Stormwater         Commercial-Small - Stormwater Detention and Drainage Plan Review         Sto0-140-4567         250           Storet         STRETC UT         Fee, 001-0120-4230         50           Watewater         Subdivision Final Plat - Wastewater Flushing Fee         Fee, 500-0950-4631         50           Watewater         Subdivision Final Plat - Wastewater Impact Fee - 500-0950-4631         Fee, 500-0950-4631         50           Watewater         Subdivision Final Plat - Wastewater Impact Fee - 500-0950-4631         Fee, 500-0900-4632         50           Water         Subdivision Final Plat - Wastewater Impact Fee - 500-0900-4632         Fee, 500-0900-4632         50           Water         Subdivision Preliminary Plat - Review Fee - 001-0120-4250         Fee, 001-0120-4250         Number of Lots * 50           Com Dev         Subdivision Preliminary Plat - Review Fee - 001-0120-4250         Fee, 001-0120-4250         Number of Lots * 3 + 300           Com Dev         Subdivision Preliminary Plat - Stormwater Detention and Drainage         S00-0140-4567         \$25 per lot. \$250 Minnimum           Plan Review - 500-0140-4567         Fee, 001-0120-4252         Fee, 001-0120-4252         Fee, 001-0120-4252           Com Dev         System Dev. Charge, also supplied by Ang				
Review         Review         Image: Commercial-Small - Stormwater Detention and Drainage Plan Review         Stormwater Detention and Drainage Plan         StorD - 140-4557         Stormwater Subdivision Final Plat - Wastewater Flushing Fee         Fee, 001-1120-4230         So           Street         STREET CUT         Fee, 001-1020-4230         So         So           Wastewater         Subdivision Final Plat - Wastewater Flushing Fee         Fee, 500-0950-4631         So           Wastewater         Subdivision Final Plat - Wastewater Impact Fee - 500-0950-4631         Number of Lots * 50           Water         Subdivision Final Plat - Waster Mign Fee         Fee, 500-0950-4632         Number of Lots * 50           Water         Subdivision Final Plat - Water Impact Fee - 500-0900-4632         Fee, 500-0900-4632         Number of Lots * 50           Water         Subdivision Freilminary Plat - Review Fee - 001-0120-4250         Fee, 500-0900-4632         Number of Lots * 50           Water         Subdivision Freilminary Plat - Stormwater Detention and Drainage Plan Review - 500-0140-4567         S25 per lot. S250 Minnimum           Com Dev         SWitMMING POOL         Fee, 001-0120-4252         60           Water         System Dev. Charge, also supplied by Angela         Water Impact and Connection, 500- 000-4540         150           Com Dev         Variance - Application Fee (1=Lot/Block, 2=Meets/Bounds) - 001				
Stormwater       Commercial-Small - Stormwater Detention and Drainage Plan Review       S00-0140-4567       250         Street       STRET CUT       Fee, 001-0120-4230       50         Wastewater       Subdivision Final Plat - Wastewater Flushing Fee       Fee, 500-0950-4631       50         Wastewater       Subdivision Final Plat - Wastewater Insubing Fee       Fee, 500-0950-4631       S0         Water       Subdivision Final Plat - Waster Impact Fee - 500-0950-4631       Number of Lots * 50         Water       Subdivision Final Plat - Water Impact Fee - 500-0900-4632       S0         Water       Subdivision Preliminary Plat - Review Fee - 001-0120-4250       Fee, 500-0900-4632       Number of Lots * 50         Water       Subdivision Preliminary Plat - Review Fee - 001-0120-4250       Fee, 500-0900-4632       Number of Lots * 3 + 300         Com Dev       Subdivision Preliminary Plat - Stormwater Detention and Drainage       500-01120-4250       Number of Lots * 3 + 300         Com Dev       SWIMMING POOL       Fee, 001-0120-4250       60         Water       System Dev. Charge, also supplied by Angela       Water Impact and Connection, 500- 0900-4540       150         Com Dev       Variance - Application Fee (1=Lot/Block, 2=Meets/Bounds) - 001       001-0120-4206       Lot and Block is 540. Meets and Bounds is \$125.	Jumwater		500-0140-430/	230
Review         Review         Review           Street         STREET CUT         Fee, 001-0120-4230         50           Wastewater         Subdivision Final Plat - Wastewater Flushing Fee         Fee, 500-0950-4631         S0           Wastewater         Subdivision Final Plat - Wastewater Inshing Fee         Fee, 500-0950-4631         Number of Lots * 50           Water         Subdivision Final Plat - Water Flushing Fee         Fee, 500-0900-4632         S0           Water         Subdivision Final Plat - Water Impact Fee - 500-0900-4632         Fee, 500-0900-4632         Number of Lots * 50           Water         Subdivision Final Plat - Water Impact Fee - 500-0900-4632         Fee, 500-0900-4632         Number of Lots * 50           Water         Subdivision Preliminary Plat - Review Fee - 001-0120-4250         Fee, 500-0900-4632         Number of Lots * 3 + 300           Com Dev         Subdivision Preliminary Plat - Stormwater Detention and Drainage         500-0900-4632         S25 per lot. 5250 Minnimum           Plan Review - 500-0120-4257         Fee, 001-0120-4252         60         60           Water         System Dev. Charge, also supplied by Angela         Water Impact and Connection, 500         150           Com Dev         Variance - Application Fee (1=Lot/Block, 2=Meets/Bounds) - 001         001-0120-4205         Lot and Block is 540. Meets and Bounds is \$125. <td>Stormwater</td> <td></td> <td>500-0140-4567</td> <td>250</td>	Stormwater		500-0140-4567	250
Watewater         Subdivision Final Plat - Wastewater Flushing Fee         Fee, 500-0950-4631         50           Watewater         Subdivision Final Plat - Wastewater Impact Fee - 500-0950-4631         Fee, 500-0950-4631         Number of Lots * 50           Water         Subdivision Final Plat - Water Flushing Fee         Fee, 500-0950-4632         So           Water         Subdivision Final Plat - Water Impact Fee - 500-0900-4632         So           Water         Subdivision Final Plat - Water Impact Fee - 500-0900-4632         Number of Lots * 50           Water         Subdivision Final Plat - Review Fee - 001-0120-4250         Number of Lots * 3 - 300           Com Dev         Subdivision Preliminary Plat - Stormwater Detention and Drainage         500-0140-4567           Com Dev         SWIMMING POQL         Fee, 001-0120-4252         60           Water         System Dev. Charge, also supplied by Angela         Water Impact and Connection, 500- 000-4540         150           Com Dev         Temporary Business License Fee         001-0120-4205         Double Business License Fee           Com Dev         Variance - Application Fee (1=Lot/Block, 2=Meets/Bounds) - 001         010-0120-4206         Lot and Block is \$40. Meets and Bounds is \$125.	-	Review		
Wastewater         Subdivision Final Plat - Wastewater Impact Fee - 500-0950-4631         Fee, 500-0950-4631         Number of Lots * 50           Water         Subdivision Final Plat - Water Impact Fee - 500-0900-4632         Fee, 500-0900-4632         So           Water         Subdivision Final Plat - Water Impact Fee - 500-0900-4632         Fee, 500-0900-4632         Number of Lots * 50           Water         Subdivision Final Plat - Water Impact Fee - 500-0900-4632         Fee, 500-0900-4632         Number of Lots * 50           Water         Subdivision Preliminary Plat - Review Fee - 001-0120-4250         Fee, 500-0900-4632         Number of Lots * 3 + 300           Com Dev         Subdivision Preliminary Plat - Stormwater Detention and Drainage         500-0102-04250         Sper lot. 5250 Minnimum           Com Dev         SWIMINING POOL         Fee, 001-0120-4252         60           Water         System Dev. Charge, also supplied by Angela         Water Impact and Connection, 500         150           Com Dev         Variance - Application Fee (1=Lot/Block, 2=Meets/Bounds) - 001         001-0120-4205         Lot and Block is \$40. Meets and Bounds is \$125.				
Nater     Subdivision Final Plat - Water Flushing Fee     Fee, 500-0900-4632     50       Water     Subdivision Final Plat - Water Flushing Fee     Fee, 500-0900-4632     Number of Lots * 50       Water     Subdivision Freliminary Plat - Review Fee - 001-0120-4250     Fee, 500-0900-4632     Number of Lots * 3 + 300       Com Dev     Subdivision Preliminary Plat - Stormwater Detention and Drainage     500-0140-4567     \$25 per lot. \$250 Minnimum       Com Dev     SWIMMING POOL     Fee, 001-0120-4252     60       Vater     System Dev. Charge, also supplied by Angela     Water Impact and Connection, 500- 0900-4540     150       Com Dev     Variance - Application Fee (1=Lot/Block, 2=Meets/Bounds) - 001     001-0120-4206     Lot and Block is \$40. Meets and Bounds is \$125.				
Water         Subdivision Final Plat - Water Impact Fee - 500-0900-4632         Fee, 500-0900-4632         Number of Lots * 50           Water         Subdivision Preliminary Plat - Review Fee - 001-0120-4250         Fee, 500-0900-4632         Number of Lots * 3 + 300           Com Dev         Subdivision Preliminary Plat - Stormwater Detention and Drainage Plan Review - 500-0140-4567         \$25 per lot. \$250 Minnimum           Com Dev         SWIMINING POLI         Fee, 001-0120-4250         60           Water         System Dev. Charge, also supplied by Angela         Water Impact and Connection, 500- 000-4540         150           Com Dev         Temporary Business License Fee         001-0120-4205         Double Business License Fee           Com Dev         Variance - Application Fee (1=Lot/Block, 2=Meets/Bounds) - 001         001-0120-4206         Lot and Block is \$40. Meets and Bounds is \$125.			,	
Water         Subdivision Preliminary Plat - Review Fee - 001-0120-4250         Fee, 001-0120-4250         Number of Lots * 3 + 300           Com Dev         Subdivision Preliminary Plat - Stormwater Detention and Drainage         500-0140-4567         \$25 per lot. \$250 Minnimum           Com Dev         SWIMMING POOL         Fee, 001-0120-4252         60           Vater         System Dev. Charge, also supplied by Angela         Water Impact and Connection, 500- 0900-4540         500           Com Dev         Variance - Application Fee (1=Lot/Block, 2=Meets/Bounds) - 001-         001-0120-4205         Lot and Block is \$40. Meets and Bounds is \$125.	Water			
Com Dev         Subdivision Preliminary Plat - Stormwater Detention and Drainage         500-0140-4567         \$25 per lot. \$250 Minnimum           Plan Review - 500-0140-4567         60         60           Water         System Dev. Charge, also supplied by Angela         Water Impact and Connection, 500- 0900-4540         150           Com Dev         Temporary Business License Fee         001-0120-4208         Double Business License Fee           Com Dev         Variance - Application Fee (1=Lot/Block, 2=Meets/Bounds) - 001         01-0120-4206         Lot and Block is \$40. Meets and Bounds is \$125.	Water			
Plan Review - 500-0140-4567         Plan Review - 500-0140-4567           Com Dev         SWIMMING POOL         Fee, 001-0120-4252         60           Water         System Dev. Charge, also supplied by Angela         Water Impact and Connection, 500- 0900-4540         150           Com Dev         Temporary Business License Fee         001-0120-4208         Double Business License Fee           Com Dev         Variance - Application Fee (1=Lot/Block, 2=Meets/Bounds) - 001         01-0120-4206         Lot and Block is \$40. Meets and Bounds is \$125.				
Com Dev         SWIMMING POOL         Fee, 001-0120-4252         60           Water         System Dev. Charge, also supplied by Angela         Water Impact and Connection, 500- 0900-4540         150           Com Dev         Temporary Business License Fee         010-1020-4208         Double Business License Fee           Com Dev         Variance - Application Fee (1=Lot/Block, 2=Meets/Bounds) - 001- 01-0120-4206         01-0120-4206         Lot and Block is \$40. Meets and Bounds is \$125.	Com Dev		500 0140 4507	
Op00-4540         Op00-4540           Com Dev         Temporary Business License Fee         001-0120-4208         Double Business License Fee           Com Dev         Variance - Application Fee (1=Lot/Block, 2=Meets/Bounds) - 001 - 0120-4206         Lot and Block is \$40. Meets and Bounds is \$125.		SWIMMING POOL		
Com Dev         Temporary Business License Fee         001-0120-4208         Double Business License Fee           Com Dev         Variance - Application Fee (1=Lot/Block, 2=Meets/Bounds) - 001-         001-0120-4206         Lot and Block is \$40. Meets and Bounds is \$125.	Water	System Dev. Charge, also supplied by Angela		150
Com Dev Variance - Application Fee (1=Lot/Block, 2=Meets/Bounds) - 001- 001-0120-4206 Lot and Block is \$40. Meets and Bounds is \$125.	Com Dev	Temporary Business License Fee		Double Business License Fee

14/-4			
Water	Water Connection Fee, also supplied by Angela	Water Impact and Connection, 500-	245
	Weber Dersente	0900-4556	CO.
Water Water	Water Deposit Water Impact Fee, supplied also by Angela, 500-0900-4629	Water Impact and Connection Water Impact and Connection	60 600
Com Dev	Wholesale Beer and Light Wine Permit	Alcohol Permit Fee, 001-0120-4258	125
Com Dev	Wholesale Liquor Permit	Alcohol Permit Fee, 001-0120-4258	500
Com Dev Animal Control	Work Commencing before permit issuance (Enter Fee)	Fee, 001-0120-4230 Per Animal, Per incident, Ord 2015-19,	DOUBLE THE PERMIT FEE
Animal Control	1st Impound/pickup - licensed/sterilized	001-0200-4420	20
Animal Control	1st impound - not licensed or vaccinated	Per Animal, Per incident, Ord 2015-19,	30
		001-0200-4420	
Animal Control	2nd impound	Per Animal, Per incident, Ord 2015-19,	60
	3rd impound	001-0200-4420	420
Animal Control	sra impouna	Per Animal, Per incident, Ord 2015-19, 001-0200-4420	120
Animal Control	4th and Subsequent impounds	Per Animal, Per incident, Ord 2015-19,	240
		001-0200-4420	
Animal Control	After- hours impound fee, in addition to regular	Per Animal, Per incident, Ord 2015-19,	50
	Impound/Boarding Fees. Also applies to reclaim after hours.	001-0200-4420	
Animal Control	Emergency Boarding	Per Animal, Per incident, Ord 2015-19,	0
, unindi concion	Energency boarding	001-0200-4420	
Animal Control	Boarding	Per Animal, Per incident, Ord 2015-19,	10
		001-0200-4420	
Animal Control	Quarantine/Prosecution (Includes police impoundment.)	Per Animal, Per incident, Ord 2015-19,	20
Animal Control	Puppies/Kittens Impounded with Mother	001-0200-4420 Per Animal, Per incident, Ord 2015-19,	5
, unindi concion	r uppies / neeens impounded with motifer	001-0200-4420	
Animal Control	Bath	Per Treatment Ord 2015-19, 001-0200-	10
		4222	
Animal Control	Flea/Tick Treatment/Preventative	Per Treatment Ord 2015-19, 001-0200- 4222	10
Animal Control	Vaccination	4222 Per Treatment Ord 2015-19, 001-0200-	5
		4222	
Animal Control	Dangerous Dog Permit	Monthly Monitoring Fee Ord 2015-19,	30
Animal Carl	Misious Dee Deed Deed're Court	001-0200-4224	500
Animal Control	Vicious Dog Bond - Pending Court	1 Time Fee, Refundable if court ordered Ord 2015-19, 001-0200-4224	500
		010212013-13, 001-0200-4224	
Animal Control	Emergency Veterinary Care	Based on Animal Needs, 001-0200-	Varies
		4224	
Animal Control	Adoption	Per Animal , Ord 2015-19, 001-0200-	15
Animal Control	Medical Care, Misc.	4202 Per Animal , Ord 2015-19, 001-0200-	20
Animal control		4222	20
Animal Control	Spay/Neuter	Per Animal , Ord 2015-19, 001-0200-	60
		4246	
Animal Control	Adoption - Small Animals	Per Animal , Ord 2015-19, 001-0200-	5
Animal Control	Adoption- Exotics	4202 Per Animal , Ord 2015-19, 001-0200-	Set by Director
Animal control	Adoption- Exotics	4202	Set by Director
Animal Control	Adoption - Misc.	Per Animal , Ord 2015-19, 001-0200-	Set by Director
		4202	
Animal Control	Adoption - Discount	Per Animal , Ord 2015-19, 001-0200-	Set by Director
Animal Control	Adoption - Senior Discount	4202 Per Animal , Ord 2015-19, 65 year of	minus \$5
Animarcontrol	Adoption - Schor Discount	age or older, 001-0200-4202	
Animal Control	Euthanasia 0-50 lbs.	Per Animal , Ord 2015-19, 001-0200-	30
		4222	
Animal Control	Euthanasia 51-100 lbs.	Per Animal , Ord 2015-19, 001-0200-	40
Animal Control	Euthanasia 101-150 lbs. (Needs updated)	4202 Per Animal , Ord 2015-19, 001-0200-	60
		4202	
Animal Control	Euthanasia 150 - 200 lbs (Needs updated)	Per Animal , Ord 2015-19, 001-0200-	80+\$2 per lb. over - Needs to be increased to 90+\$2 per lb over 150 lbs
		4202	
Animal Control	Private Cremation with Return of Cremains (Prices set at: 0-25 lbs; 25.01 - 50 lbs; 50.01 - 150 lbs; 150 lbs + Not available.)	Per Animal , Ord 2015-19, 001-0200- 4202	\$175/\$195/\$225 - Needs increased to 180/195/230
	23.01 - 30 lbs, 30.01 - 130 lbs, 130 lbs + Not available.)	4202	
Animal Control	Cremation without Return (Prices set at 0 - 25 lbs; 25.01 - 50 lbs;	Per Animal , Ord 2015-19, 001-0200-	\$35/\$45/\$55 - Needs Increased to 40/50/60
	50.01 - 199.9 lbs; 200 lbs + Not Available - Refer to Livestock and	4202	
Autor 10	Poultry.)	Buckshoel of terms of the second	
Animal Control	Urn or Remains Container	Per Animal , Ord 2015-19, 001-0200- 4202	Cost
Animal Control	Semi- Private Cremation with Return (Prices set at: 0-25 lbs; 25.01 -	4202 Per Animal , Ord 2015-19, 001-0200-	\$125
	50 lbs; 50 lbs + Not Available, Must be Private.)	4202	
Animal Control	Pet Memorial Service	Per Item, 001-0200-4222	TBD
Animal Control	License - 1 year	Annually , 001-0200-4224	5
Animal Control	License - 3 year (Deleted - Outdated)	Triennial, 001-0200-4224	15
	(Deleted - Outdated)		
Animal Control	License - Registered Therapy, Assistance Animal and Law	No Fee	0
	Enforcement/Military Animals		
Animal Control	Lifetime Pet License	One Time , 001-0200-4224	50
Animal Control Animal Control	Active/Military Senior Discount Wild Animal Permit	Per Pet License, 001-0200-4224 Annually , 001-0200-4224	(\$2) 100
Animal Control	Animal Establishment Permit - Private Kennels/Catteries	Annually , 001-0200-4224	25
Animal Control	Animal Establishment Permit - Grooming, Boarding Kennels	Annually , 001-0200-4224	25
Animal Control	Animal Establishment Permit - Pet Shops	Annually , 001-0200-4224	40
Parks	Fee Name Mombarching		Fee Price
Parks Parks	Memberships Senior Annual	001-0430-4300	\$120
	Senior Monthly	001-0430-4300	\$15
Parks	Senior 3 Month	001-0430-4300	\$40
Parks Parks		001-0430-4300	\$75
Parks Parks Parks	Senior 6 Month		
Parks Parks Parks Parks	Senior 6 Month Senior 10 Pass	001-0430-4300	\$30
Parks Parks Parks Parks Parks	Senior 6 Month Senior 10 Pass Family Annual	001-0430-4300 001-0430-4300	\$420
Parks Parks Parks Parks Parks Parks	Senior 6 Month Senior 10 Pass Family Annual Family Monthly	001-0430-4300 001-0430-4300 001-0430-4300	\$420 \$45
Parks Parks Parks Parks Parks	Senior 6 Month Senior 10 Pass Family Annual	001-0430-4300 001-0430-4300	\$420
Parks Parks Parks Parks Parks Parks Parks Parks Parks	Senior 6 Month Senior 10 Pass Family Annual Family Monthly Family 3 Month Family 6 Month Additional Youth Annual	001-0430-4300 001-0430-4300 001-0430-4300 001-0430-4300 001-0430-4300 001-0430-4300	\$420 \$45 \$125 \$240 \$75
Parks Parks Parks Parks Parks Parks Parks Parks Parks Parks Parks	Senior 6 Month Senior 10 Pass Family Annual Family Monthly Family 6 Month Additional Youth Annual Additional Adult Annual	001-0430-4300 001-0430-4300 001-0430-4300 001-0430-4300 001-0430-4300 001-0430-4300 001-0430-4300	\$420 \$45 \$125 \$240 \$75 \$175
Parks Parks Parks Parks Parks Parks Parks Parks Parks Parks Parks Parks	Senior 6 Month Senior 10 Pass Family Annual Family Monthly Family 3 Month Family 6 Month Additional Youth Annual Additional Adult Annual Additional Youth Monthly	001-0430-4300 001-0430-4300 001-0430-4300 001-0430-4300 001-0430-4300 001-0430-4300 001-0430-4300 001-0430-4300 001-0430-4300	\$420 \$45 \$125 \$240 \$75 \$175 \$6
Parks Parks Parks Parks Parks Parks Parks Parks Parks Parks Parks Parks	Senior 6 Month Senior 10 Pass Family Annual Family Monthly Family 6 Month Additional Youth Annual Additional Adult Annual	001-0430-4300 001-0430-4300 001-0430-4300 001-0430-4300 001-0430-4300 001-0430-4300 001-0430-4300	\$420 \$45 \$125 \$240 \$75 \$175

Parks	Additional Adult 3 Month	001-0430-4300	\$48
Parks	Adult Annual	001-0430-4300	\$280
Parks	Adult Monthly	001-0430-4300	\$30
Parks	Adult 3 Month	001-0430-4300	\$80
Parks	Adult 6 Month	001-0430-4300	\$150
Parks	Adult 10 Pass	001-0430-4300	\$45
Parks	Student Annual	001-0430-4300	\$150
Parks	Student Monthly	001-0430-4300	\$20
Parks	Student 3 Month	001-0430-4300	\$50
Parks	Student 6 Month	001-0430-4300	\$80
Parks	Student 10 Pass	001-0430-4300	\$30
Parks	Disability Annual	001-0430-4300	\$120
Parks	Disability Monthly	001-0430-4300	\$15
Parks	Disability 3 Month	001-0430-4300	\$40
Parks		001-0430-4300	
	Disability 6 Month		\$75
Parks	Disability 10 Pass	001-0430-4300	\$30
Parks	Corporate Adult	001-0430-4300	\$20
Parks	Corporate Senior	001-0430-4300	\$10
Parks	Corporate Family	001-0430-4300	\$30
Parks	Child Annual	001-0430-4300	\$100
Parks	Child Monthly	001-0430-4300	\$10
Parks	Child 3 Month	001-0430-4300	\$25
Parks	Child 6 Month	001-0430-4300	\$45
Parks	Adult Day pass	001-0430-4514	\$5
Parks	Youth Day pass	001-0430-4514	\$5
Parks	Mills Day pass	001-0410-4532	\$5
Parks	Activities		
Parks	Youth Basketball Individual	001-0430-4364	\$85
Parks	Youth Basketball Team	001-0430-4364	\$300
Parks	Youth Volleyball Individual	001-0430-4364	\$45
Parks	Youth Volleyball Team	001-0430-4364	\$200
Parks	BASS Swim Gold	001-0430-4366 - monthly	\$75
Parks	BASS Swim Gold BASS Swim Silver	001-0430-4366 - monthly	\$66
Parks	BASS Swim Bronze	001-0430-4366 - monthly	\$66
	AAU kit	001-0430-4366 - monthly 001-0430-4366	
Parks			\$50
Parks	Master Swim	001-0430-4366 - monthly	\$30
Parks	Swim Meet	001-0430-4340 - hourly rate	\$100
Parks	Water Aerobics Non Members/Members	001-0430-4382 - monthly/class	25 and 10
Parks	Group Swim Lessons	001-0430-4382	\$66
Parks	Private Swim Lessons	001-0430-4382	\$100
Parks	Semi- Private Swim Lessons	001-0430-4382	\$70
Parks	Swim Babies	001-0430-4382	\$55
Parks	Facility Rentals	(Indoor)	
Parks	Senior Adult Center	001-0430-4332 - hourly rate	\$20
Parks	Red Room	001-0430-4332 - hourly rate	\$20
Parks	Green Room	001-0430-4332 - hourly rate	\$20
Parks		001-0430-4332 - hourly rate	\$40
rd1K5	Red/Green Room		
Parks Parks	Red/Green Room Blue Room		\$50
		001-0430-4332 - hourly rate 001-0430-4332 - hourly rate	
Parks Parks	Blue Room Purple Room Half	001-0430-4332 - hourly rate 001-0430-4332 - hourly rate	\$50 \$35
Parks	Blue Room Purple Room Half Purple Room Full	001-0430-4332 - hourly rate	\$50
Parks Parks Parks Parks	Blue Room Purple Room Half Purple Room Full Extra hour room fee	001-0430-4332 - hourly rate 001-0430-4332 - hourly rate 001-0430-4332 - hourly rate 001-0430-4332	\$50 \$35 \$50 \$40
Parks Parks Parks Parks Parks	Blue Room Purple Room Half Purple Room Full Extra hour room fee Reservation Late Fee	001-0430-4332 - hourly rate 001-0430-4332 - hourly rate 001-0430-4332 - hourly rate 001-0430-4332 001-0430-4332 - hourly rate	\$50 \$35 \$50 \$40 \$25
Parks Parks Parks Parks Parks Parks	Blue Room Purple Room Half Purple Room Full Extra hour room fee Reservation Late Fee Event Room Media	001-0430-4332 - hourly rate 001-0430-4332	\$50 \$35 \$50 \$40 \$25 \$50
Parks Parks Parks Parks Parks Parks Parks	Blue Room Purple Room Half Purple Room Full Extra hour room fee Reservation Late Fee Event Room Media Vendor Fee	001-0430-4332 - hourly rate 001-0430-4332 - hourly rate	\$50 \$35 \$40 \$25 \$25 \$50 \$50
Parks Parks Parks Parks Parks Parks Parks Parks	Blue Room Purple Room Half Purple Room Full Extra hour room fee Reservation Late Fee Event Room Media Vendor Fee Late Check-out fee	001-0430-4332 - hourly rate 001-0430-4332 - hourly rate	\$50 \$35 \$50 \$40 \$25 \$50 \$50 \$50 \$50
Parks Parks Parks Parks Parks Parks Parks Parks Parks	Blue Room Purple Room Half Purple Room Full Extra hour room fee Reservation Late Fee Event Room Media Vendor Fee Late Check-out fee Blue/Purple Room	001-0430-4332 - hourly rate 001-0430-4332 - hourly rate 001-0430-4332 - hourly rate 001-0430-4332 - hourly rate 001-0430-4332 - hourly rate 001-0430-4332 001-0430-4332 - hourly rate 001-0430-4332	\$50 \$35 \$40 \$40 \$50 \$50 \$50 \$50 \$50 \$50 \$50 \$5
Parks Parks Parks Parks Parks Parks Parks Parks Parks Parks Parks	Blue Room Purple Room Half Purple Room Full Extra hour room fee Reservation Late Fee Event Room Media Vendor Fee Late Check-out fee Blue/Purple Room Gymnasium	001-0430-4332 - hourly rate 001-0430-4332 - 001/0430-4302 - 001/0430-4302 - 001/0430-430 - 001/0430-4302 - 001/0430-4302 - 001/0430-4302 - 001/0430-4302 - 001/0430-4302 - 001/0430-4302 - 001/0430-4300-4300-4300-4300-4300-4300-4300	\$50           \$35           \$50           \$40           \$25           \$50
Parks Parks Parks Parks Parks Parks Parks Parks Parks Parks Parks Parks	Blue Room           Purple Room Half           Purple Room Full           Extra hour room fee           Reservation Late Fee           Event Room Media           Vendor Fee           Late Check-out fee           Blue/Purple Room           Gymnasium           Bishop Tournament Court	001-0430-4332 - hourly rate 001-0430-4332 - hourly rate	\$50 \$35 \$50 \$40 \$50 \$50 \$50 \$50 \$50 \$50 \$50 \$5
Parks Parks Parks Parks Parks Parks Parks Parks Parks Parks Parks Parks Parks	Blue Room Purple Room Half Purple Room Full Extra hour room fee Reservation Late Fee Event Room Media Vendor Fee Late Check-out fee Blue/Purple Room Gymnasium Bishop Tournament Court Bishop Basketball Court	001-0430-4332 - hourly rate 001-0430-4332 - hourly rate	\$50         \$35         \$50         \$40         \$25         \$50
Parks	Blue Room Purple Room Half Purple Room Full Extra hour room fee Reservation Late Fee Event Room Media Vendor Fee Late Check-out fee Blue/Purple Room Gymnasium Bishop Tournament Court Bishop Basketball Court Bishop Basketball Half Court	001-0430-4332 - hourly rate 001-0430-4332 - daily rate 001-0430-4332 - hourly rate 001-0430-4332 - hourly rate	\$50         \$35         \$50         \$40         \$25         \$50         \$52
Parks	Blue Room         Purple Room Half         Purple Room Full         Extra hour room fee         Reservation Late Fee         Event Room Media         Vendor Fee         Late Check-out fee         Blue/Purple Room         Gymnasium         Bishop Tournament Court         Bishop Basketball Court         Bishop Basketball Half Court         Fitness Room	001-0430-4332 - hourly rate 001-0430-4332 - hourly rate 001-0430-4332 - hourly rate 001-0430-4332 - hourly rate 001-0430-4332 001-0430-4332 - hourly rate 001-0430-4332 - hourly rate	\$50         \$35         \$50         \$40         \$25         \$50         \$50         \$50         \$50         \$50         \$50         \$50         \$50         \$50         \$50         \$50         \$50         \$50         \$50         \$50         \$50         \$50         \$50         \$52         \$25         \$26         \$27         \$28         \$29         \$20
Parks	Blue Room Purple Room Half Purple Room Full Extra hour room fee Reservation Late Fee Event Room Media Vendor Fee Late Check-out fee Blue/Purple Room Gymnasium Bishop Tournament Court Bishop Basketball Court Bishop Basketball Half Court Fitness Room Stage Pieces	001-0430-4332 - hourly rate 001-0430-4332 - hourly rate	\$50         \$35         \$50         \$40         \$25         \$50         \$52         \$52         \$50         \$50         \$50         \$50         \$50         \$50         \$50         \$50         \$50         \$50         \$50         \$50         \$50
Parks	Blue Room           Purple Room Half           Purple Room Full           Extra hour room fee           Reservation Late Fee           Event Room Media           Vendor Fee           Late Check-out fee           Blue/Purple Room           Gymnasium           Bishop Tournament Court           Bishop Tournament Court           Bishop Basketball Half Court           Fitness Room           Stage Pieces           Baseball Parking Lot	001-0430-4332 - hourly rate 001-0430-4332 - hourly rate	\$50         \$35         \$50         \$40         \$25         \$50         \$50         \$50         \$50         \$50         \$50         \$50         \$50         \$50         \$50         \$50         \$50         \$50         \$52         \$52         \$52         \$52         \$52         \$50         \$50         \$50         \$50         \$50
Parks	Blue Room           Purple Room Half           Purple Room Full           Extra hour room fee           Reservation Late Fee           Event Room Media           Vendor Fee           Late Check-out fee           Blue/Purple Room           Gymnasium           Bishop Tournament Court           Bishop Basketball Court           Bishop Basketball Court           Bishop Basketball Room           Stage Pieces           Baseball Parking Lot           Full Lap Pool	001-0430-4332 - hourly rate 001-0430-4332 - hourly rate 001-0430-4332 - hourly rate 001-0430-4332 - hourly rate 001-0430-4332 001-0430-4332 001-0430-4332 - hourly rate 001-0430-4332 - hourly rate	\$50         \$35         \$50         \$40         \$52         \$50         \$
Parks	Blue Room Purple Room Half Purple Room Full Extra hour room fee Reservation Late Fee Event Room Media Vendor Fee Late Check-out fee Blue/Purple Room Gymnasium Bishop Basketball Court Bishop Basketball Half Court Fitness Room Stage Pieces Baseball Parking Lot Full Lap Pool Individual Lanes	001-0430-4332 - hourly rate 001-0430-4332 - hourly rate 001-0430-4330 - hourly rate	\$50         \$35         \$50         \$40         \$25         \$50         \$51
Parks	Blue Room           Purple Room Half           Purple Room Full           Extra hour room fee           Reservation Late Fee           Event Room Media           Vendor Fee           Late Check-out fee           Blue/Purple Room           Gymnasium           Bishop Tournament Court           Bishop Basketball Court           Bishop Basketball Half Court           Fitness Room           Stage Pieces           Baseball Parking Lot           Full Lap Pool           Individual Lanes           Therapy Pool	001-0430-4332 - hourly rate 001-0430-4332 - hourly rate 001-0430-4340 - hourly rate 001-0430-4340 - hourly rate	\$50         \$35         \$50         \$40         \$25         \$50         \$51         \$100         \$15         \$100
Parks	Blue Room         Purple Room Half         Purple Room Full         Extra hour room fee         Reservation Late Fee         Event Room Media         Vendor Fee         Late Check-out fee         Blue/Purple Room         Gymnasium         Bishop Tournament Court         Bishop Tournament Court         Bishop Basketball Court         Fitness Room         Stage Pieces         Baseball Parking Lot         Full Lap Pool         Individual Lanes         Therapy Pool         Racer's Party Room	001-0430-4332 - hourly rate 001-0430-4332 - hourly rate 001-0430-4332 - hourly rate 001-0430-4332 - hourly rate 001-0430-4332 001-0430-4332 001-0430-4332 001-0430-4332 - hourly rate 001-0430-4332 - hourly rate 001-0430-4340 - hourly rate	\$50         \$35         \$50         \$40         \$25         \$50         \$100         \$120
Parks	Blue Room           Purple Room Half           Purple Room Full           Extra hour room fee           Reservation Late Fee           Event Room Media           Vendor Fee           Late Check-out fee           Blue/Purple Room           Gymnasium           Bishop Tournament Court           Bishop Tournament Court           Bishop Basketball Half Court           Fitness Room           Stage Pieces           Baseball Parking Lot           Full Lap Pool           Individual Lanes           Therapy Pool           Racer's Party Room           Splash Pad	001-0430-4332 - hourly rate 001-0430-4332 - hourly rate 001-0430-4340 - hourly rate 001-0430-4340 - hourly rate	\$50         \$35         \$50         \$40         \$25         \$50         \$51         \$100         \$15         \$100
Parks	Blue Room           Purple Room Half           Purple Room Full           Extra hour room fee           Reservation Late Fee           Event Room Media           Vendor Fee           Late Check-out fee           Blue/Purple Room           Gymnasium           Bishop Tournament Court           Bishop Basketball Court           Fitness Room           Stage Pieces           Baseball Parking Lot           Full Lap Pool           Individual Lanes           Therapy Pool           Racer's Party Room           Splash Pad           Outdoor Rentals	001-0430-4332 - hourly rate 001-0430-4332 - hourly rate 001-0430-4332 - hourly rate 001-0430-4332 001-0430-4332 001-0430-4332 001-0430-4332 001-0430-4332 001-0430-4332 - hourly rate 001-0430-4332 - hourly rate 001-0430-4340 - hourly rate	\$50         \$35         \$50         \$40         \$25         \$50         \$50         \$50         \$50         \$50         \$50         \$50         \$50         \$50         \$50         \$50         \$50         \$50         \$52         \$52         \$50         \$50         \$50         \$50         \$50         \$510         \$510         \$100         \$120         \$50         \$50         \$50         \$120         \$50         \$50         \$50         \$50         \$50         \$50         \$510         \$52         \$50         \$50         \$50         \$50         \$50         \$50         \$50         \$50         \$50         \$50         \$50         \$50
Parks	Blue Room           Purple Room Half           Purple Room Full           Extra hour room fee           Reservation Late Fee           Event Room Media           Vendor Fee           Late Check-out fee           Blue/Purple Room           Gymnasium           Bishop Tournament Court           Bishop Tournament Court           Bishop Basketball Half Court           Fitness Room           Stage Pieces           Baseball Parking Lot           Full Lap Pool           Individual Lanes           Therapy Pool           Racer's Party Room           Splash Pad	001-0430-4332 - hourly rate 001-0430-4332 - hourly rate 001-0430-4332 - hourly rate 001-0430-4332 - hourly rate 001-0430-4332 001-0430-4332 001-0430-4332 001-0430-4332 - hourly rate 001-0430-4332 - hourly rate 001-0430-4340 - hourly rate	\$50         \$35         \$50         \$40         \$25         \$50         \$100         \$120         \$60         \$120         \$50         \$120         \$50         \$120         \$50         \$120         \$50         \$120         \$13         \$14         \$15         \$15         \$16
Parks	Blue Room           Purple Room Half           Purple Room Full           Extra hour room fee           Reservation Late Fee           Event Room Media           Vendor Fee           Late Check-out fee           Blue/Purple Room           Gymnasium           Bishop Tournament Court           Bishop Basketball Court           Fitness Room           Stage Pieces           Baseball Parking Lot           Full Lap Pool           Individual Lanes           Therapy Pool           Racer's Party Room           Splash Pad           Outdoor Rentals	001-0430-4332 - hourly rate 001-0430-4332 - hourly rate 001-0430-4332 - hourly rate 001-0430-4332 001-0430-4332 001-0430-4332 001-0430-4332 001-0430-4332 001-0430-4332 - hourly rate 001-0430-4332 - hourly rate 001-0430-4340 - hourly rate	\$50         \$35         \$50         \$40         \$25         \$50         \$50         \$50         \$50         \$50         \$50         \$50         \$50         \$50         \$50         \$50         \$50         \$50         \$52         \$52         \$50         \$50         \$50         \$50         \$50         \$510         \$510         \$100         \$120         \$50         \$50         \$50         \$120         \$50         \$50         \$50         \$50         \$50         \$50         \$510         \$52         \$50         \$50         \$50         \$50         \$50         \$50         \$50         \$50         \$50         \$50         \$50         \$50
Parks	Blue Room         Purple Room Half         Purple Room Full         Extra hour room fee         Reservation Late Fee         Event Room Media         Vendor Fee         Late Check-out fee         Bike/Purple Room         Gymnasium         Bishop Tournament Court         Bishop Tournament Court         Bishop Basketball Half Court         Fitness Room         Stage Pieces         Baseball Parking Lot         Full Lap Pool         Indrivdual Lanes         Therapy Pool         Racer's Party Room         Splash Pad         Outdoor Rentals         Mills Pavilion 1	001-0430-4332 - hourly rate 001-0430-4332 - hourly rate 001-0430-4332 - hourly rate 001-0430-4332 - hourly rate 001-0430-4332 001-0430-4332 001-0430-4332 001-0430-4332 - hourly rate 001-0430-4332 - hourly rate 001-0430-4340 - hourly rate 001-0430-4340 - hourly rate 001-0430-4340 - 2 hour block 001-0430-4340 - 2 hour block 001-0430-4340 - 2 hour block	\$50         \$35         \$50         \$40         \$25         \$50         \$100         \$120         \$60         \$120         \$50         \$120         \$50         \$120         \$50         \$120         \$50         \$120         \$13         \$14         \$15         \$15         \$16
Parks	Blue Room           Purple Room Half           Purple Room Full           Extra hour room fee           Reservation Late Fee           Event Room Media           Vendor Fee           Extra hour room fee           Blue/Purple Room           Gymnasium           Bishop Tournament Court           Bishop Tournament Court           Bishop Basketball Half Court           Fitness Room           Stage Pieces           Baseball Parking Lot           Full Lap Pool           Individual Lanes           Therapy Pool           Racer's Party Room           Splash Pad           Outdoor Rentals           Mills Pavilion 1           Mills Pavilion 2	001-0430-4332 - hourly rate           001-0430-4332 - hourly rate           001-0430-4332 - hourly rate           001-0430-4332 - hourly rate           001-0430-4332           001-0430-4340           001-0430-4340           001-0430-4340           001-0430-4340           001-0430-4340           001-0430-4340           001-0430-4340           001-0430-4340           001-0430-4340           001-0430-4340           001-0430-4340           001-0430-4340           001-0430-4340           001-0430-4340 <td>\$50         \$35         \$50         \$40         \$25         \$50         \$50         \$50         \$50         \$50         \$50         \$50         \$50         \$50         \$50         \$50         \$50         \$50         \$25         \$50         \$50         \$50         \$52         \$50         \$50         \$50         \$50         \$50         \$515         \$10         \$10         \$10</td>	\$50         \$35         \$50         \$40         \$25         \$50         \$50         \$50         \$50         \$50         \$50         \$50         \$50         \$50         \$50         \$50         \$50         \$50         \$25         \$50         \$50         \$50         \$52         \$50         \$50         \$50         \$50         \$50         \$515         \$10         \$10         \$10
Parks	Blue Room           Purple Room Half           Purple Room Full           Extra hour room fee           Reservation Late Fee           Event Room Media           Vendor Fee           Late Check-out fee           Blue/Purple Room           Gymnasium           Bishop Tournament Court           Bishop Dasketball Court           Bishop Basketball Half Court           Fitness Room           Stage Pieces           Baseball Parking Lot           Full Lap Pool           Individual Lanes           Therapy Pool           Racer's Party Room           Splash Pad           Outdoor Rentals           Mills Pavilion 1           Mills Pavilion 3           Bishop Tasket Pavilion 4	001-0430-4332 - hourly rate 001-0430-4332 - hourly rate 001-0430-4334 - hourly rate 001-0430-4340 - hourly rate 001-0430-4340 - 2 hour block 001-0430-4340 - 2 hour block 001-0430-4354 - hourly rate 001-0430-4554 - hourly rate 001-0430-4554 - hourly rate	\$50         \$35         \$50         \$40         \$25         \$50         \$50         \$50         \$50         \$50         \$50         \$50         \$50         \$50         \$50         \$50         \$50         \$52         \$50         \$52         \$50         \$52         \$50         \$52         \$50         \$51         \$52         \$50         \$51         \$50         \$52         \$50         \$51         \$52         \$50         \$51         \$52         \$52         \$50         \$51         \$52         \$50         \$51         \$52         \$50         \$51         \$52
Parks	Blue Room           Purple Room Half           Purple Room Full           Extra hour room fee           Reservation Late Fee           Event Room Media           Vendor Fee           Late Check-out fee           Blue/Purple Room           Gymnasium           Bishop Tournament Court           Bishop Dasketball Court           Fitness Room           Stage Pieces           Baseball Parking Lot           Full Lap Pool           Individual Lanes           Therapy Pool           Racer's Party Room           Splash Pad           Outdoor Rentals           Mills Pavilion 1           Mills Pavilion 2           Mills Pavilion 3           Bishop Park Pavilion	001-0430-4332 - hourly rate           001-0430-4334 - hourly rate           001-0430-4324 - hourly rate </td <td>\$50         \$35         \$50         \$40         \$25         \$50         \$51         \$100         \$10         \$10         \$10         \$10         \$25         \$25</td>	\$50         \$35         \$50         \$40         \$25         \$50         \$51         \$100         \$10         \$10         \$10         \$10         \$25         \$25
Parks	Blue Room           Purple Room Half           Purple Room Full           Extra hour room fee           Reservation Late Fee           Event Room Media           Vendor Fee           Late Check-out fee           Blue/Purple Room           Gymnasium           Bishop Tournament Court           Bishop Tournament Court           Bishop Basketball Court           Bishop Basketball Court           Baseball Parking Lot           Fitness Room           Stage Pieces           Baseball Parking Lot           Therapy Pool           Racer's Party Room           Splash Pad           Outdoor Rentals           Mills Pavilion 1           Mills Pavilion 3           Bishop Park Paseball Field	001-0430-4332 - hourly rate 001-0430-4332 - hourly rate 001-0430-4332 - hourly rate 001-0430-4332 - hourly rate 001-0430-4332 001-0430-4332 001-0430-4332 001-0430-4332 - hourly rate 001-0430-4332 - hourly rate 001-0430-4340 - hourly rate 001-0430-4340 - hourly rate 001-0430-4340 - hourly rate 001-0430-4340 - hourly rate 001-0430-4343 - hourly rate 001-0430-4354 - hourly rate 001-0430-4354 - hourly rate 001-0430-4354 - hourly rate 001-0430-4360 - 1.5 hour block	\$50         \$35         \$50         \$40         \$25         \$50         \$510         \$52         \$510         \$510         \$510         \$510         \$510         \$510         \$52         \$52         \$52         \$52
Parks	Blue Room           Purple Room Half           Purple Room Full           Extra hour room fee           Reservation Late Fee           Event Room Media           Vendor Fee           Extra hour room fee           Bue/Purple Room           Gymnasium           Bishop Tournament Court           Bishop Tournament Court           Bishop Dasketball Court           Bishop Basketball Half Court           Fitness Room           Stage Pieces           Baseball Parking Lot           Full Lap Pool           Individual Lanes           Therapy Pool           Racer's Party Room           Splash Pad <b>Outdoor Rentals</b> Mills Pavilion 1           Mills Pavilion 2           Mills Pavilion 3           Bishop Park Pavilion           Ashley Park Baseball Field           Akcaa 40 Multipurpose Field	001-0430-4332 - hourly rate 001-0430-4332 - hourly rate 001-0430-4340 - hourly rate 001-0430-4340 - hourly rate 001-0430-4340 - 2 hour block 001-0430-4534 - hourly rate 001-0430-4534 - hourly rate 001-0450-4560 - hourly rate 001-0450-4260 - hourly rate	\$50         \$35         \$50         \$40         \$25         \$50         \$50         \$50         \$50         \$50         \$50         \$50         \$50         \$50         \$50         \$50         \$23         \$50         \$50         \$52         \$20         \$50         \$50         \$51         \$52         \$50         \$51         \$50         \$51         \$50         \$51         \$52         \$53         \$54         \$55         \$56         \$10         \$10         \$12         \$25         \$25         \$25         \$25         \$25         \$25         \$25         \$25         \$25         \$25         \$25         \$25         \$25         \$25         \$
Parks	Bue Room           Purple Room Half           Purple Room Full           Extra hour room fee           Reservation Late Fee           Event Room Media           Vendor Fee           Late Check-out fee           Blue/Purple Room           Gymnasium           Bishop Tournament Court           Bishop Dasketball Court           Fitness Room           Stage Pieces           Baseball Parking Lot           Full Lap Pool           Individual Lanes           Therapy Pool           Splash Pad           Outdoor Rentals           Mills Pavilion 1           Mills Pavilion 2           Mills Pavilion 3           Bishop Park Pavilion           Ashley Park Pavilion           Ashley Park Pavilion           Ashley Park Davilion 1	001-0430-4332 - hourly rate           001-0430-4320 - hourly rate           001-0430-4320 - hourly rate </td <td>\$50         \$35         \$50         \$40         \$25         \$50         \$50         \$50         \$50         \$50         \$100         \$1,000         \$40         \$51         \$52         \$53         \$54         \$55         \$55         \$55         \$55         &lt;</td>	\$50         \$35         \$50         \$40         \$25         \$50         \$50         \$50         \$50         \$50         \$100         \$1,000         \$40         \$51         \$52         \$53         \$54         \$55         \$55         \$55         \$55         <
Parks	Blue Room           Purple Room Half           Purple Room Full           Extra hour room fee           Reservation Late Fee           Event Room Media           Vendor Fee           Extra hour room fee           Biku/Purple Room           Symnasium           Bishop Tournament Court           Bishop Basketball Court           Bishop Basketball Half Court           Fitness Room           Stage Pieces           Baseball Parking Lot           Full Lap Pool           Individual Lanes           Therapy Pool           Racer's Party Room           Splash Pad           Outdoor Rentals           Mills Pavilion 1           Mills Pavilion 3           Bishop Park Pavilion           Ashley Park Raseball Field           Alcoa 40 Softball Field           Alcoa 40 Softball Field           Midland Soccer Field	001-0430-4332 - hourly rate 001-0430-4332 - hourly rate 001-0430-4340 - hourly rate 001-0430-4354 - hourly rate 001-0430-4354 - hourly rate 001-0430-4354 - hourly rate 001-0430-4350 - 1.5 hour block 001-0440-4260 - hourly rate 001-0440-4260 - hourly rate	\$50         \$35         \$50         \$40         \$25         \$50         \$50         \$50         \$50         \$50         \$50         \$50         \$50         \$50         \$50         \$52         \$50         \$52         \$50         \$52         \$50         \$51         \$50         \$50         \$51         \$50         \$52         \$50         \$51         \$50         \$52         \$50         \$51         \$50         \$52         \$51         \$100         \$10         \$10         \$25         \$25         \$25         \$25         \$25         \$25         \$25         \$25         \$25         \$25         \$25         \$25         \$25         \$25
Parks	Blue Room           Purple Room Half           Purple Room Full           Extra hour room fee           Reservation Late Fee           Event Room Media           Vendor Fee           Extra hour room fee           Beservation Late Fee           Event Room Media           Vendor Fee           Bue/Purple Room           Gymnasium           Bishop Tournament Court           Bishop Dasketball Hourt           Fitness Room           Stage Pieces           Baseball Parking Lot           Full Lap Pool           Individual Lanes           Therapy Fool           Racer's Party Room           Splash Pad           Outdoor Rentals           Mills Pavilion 1           Mills Pavilion 2           Mills Pavilion 3           Bishop Park Pavilion           Actoa 40 Multipurpose Field           Alcoa 40 Softball Field           Alcoa 40 Softball Field           Mills Paviloo Rool Party	001-0430-4332 - hourly rate           001-0430-4340 - hourly rate           001-0430-4340 - hourly rate           001-0430-4354 - hourly rate           001-0430-4354 - hourly rate           001-0430-4354 - hourly rate           001-0430-4360 - hourly rate           001-0430-4360 - hourly rate           001-0430-4260 - hourly rate           001-0440-4260 - hourly rate           001-0440-4260 - hourly rate           001-0440-4260 - hourly rate </td <td>\$50         \$35         \$50         \$40         \$25         \$50         \$50         \$50         \$50         \$50         \$50         \$50         \$50         \$50         \$50         \$50         \$50         \$50         \$50         \$52         \$52         \$50         \$52         \$50         \$50         \$50         \$50         \$50         \$51         \$510         \$510         \$10         \$10         \$10         \$25         \$25         \$25         \$25         \$25         \$25         \$25         \$25         \$25         \$25         \$25         \$25         \$25         \$25         \$25         \$25         \$25         \$25         \$25         <td< td=""></td<></td>	\$50         \$35         \$50         \$40         \$25         \$50         \$50         \$50         \$50         \$50         \$50         \$50         \$50         \$50         \$50         \$50         \$50         \$50         \$50         \$52         \$52         \$50         \$52         \$50         \$50         \$50         \$50         \$50         \$51         \$510         \$510         \$10         \$10         \$10         \$25         \$25         \$25         \$25         \$25         \$25         \$25         \$25         \$25         \$25         \$25         \$25         \$25         \$25         \$25         \$25         \$25         \$25         \$25 <td< td=""></td<>
Parks	Blue Room           Purple Room Half           Purple Room Full           Extra hour room fee           Reservation Late Fee           Event Room Media           Vendor Fee           Late Check-out fee           Blue/Purple Room           Gymnasium           Bishop Tournament Court           Bishop Tournament Court           Bishop Basketball Court           Fitness Room           Stage Pieces           Baseball Parking Lot           Fuil Lap Pool           Individual Lanes           Therapy Pool           Racer's Party Room           Splash Pad           Outdoor Rentals           Mills Pavilion 1           Mills Pavilion 2           Mills Pavilion 3           Bishop Park Pavilion           Ashley Park Pavilion           Ashley Park Pavilion           Actoa 40 Multipurpose Field           Alcoa 40 Softball Field           Mills Park Pool Party           Bishop RV Storball Field           Milla Park Pool Party	001-0430-4332         hourly rate           001-0430-4340         hourly rate           001-0430-4340         hourly rate           001-0430-4340         hourly rate           001-0430-4354         hourly rate           001-0430-4354         hourly rate           001-0430-4360         hourly rate           001-0430-4560         hourly rate           001-0430-4560         hourly rate	\$50         \$35         \$50         \$40         \$25         \$50         \$50         \$50         \$50         \$50         \$50         \$50         \$50         \$50         \$100         \$1,000         \$40         \$50         \$25         \$26         \$50         \$510         \$52         \$52         \$52         \$52
Parks	Blue Room           Purple Room Half           Purple Room Full           Extra hour room fee           Reservation Late Fee           Event Room Media           Vendor Fee           Iate Check-out fee           Blue/Purple Room           Gymnasium           Bishop Tournament Court           Bishop Tournament Court           Bishop Basketball Court           Bishop Basketball Half Court           Fitness Room           Stage Pieces           Baseball Parking Lot           Full Lap Pool           Individual Lanes           Therapy Pool           Racer's Party Room           Splash Pad           Outdoor Rentals           Mills Pavilion 1           Mills Pavilion 1           Mills Pavilion 3           Bishop Park Pavilion           Ashley Park Pavilion           Ashley Park Pavilion           Ashley Park Pavilion           Mills Pavilion 3           Bishop Park Pavilion           Mills Park Pool Party           Bishop RV Site - weekend rate           Bishop RV Site - weekend rate           Bishop RV Site - weekend rate	001-0430-4332 - hourly rate           001-0430-4334 - hourly rate           001-0430-4332 - hourly rate           001-0430-4334 - hourly rate           001-0430-4334 - hourly rate           001-0430-4334 - hourly rate           001-0430-4534 - hourly rate           001-0430-4534 - hourly rate           001-0430-4534 - hourly rate           001-0430-4534 - hourly rate           001-0430-4504 - 1.5 hour block           001-0440-4200 - hourly rate           001-0440-4200 - hourly rate           001-0440-4200 - hourly rate	\$50         \$35         \$50         \$40         \$25         \$50         \$50         \$50         \$50         \$50         \$50         \$50         \$50         \$50         \$50         \$50         \$50         \$52         \$52         \$52         \$50         \$52         \$52         \$52         \$50         \$52         \$53         \$54         \$55         \$56         \$515         \$510         \$100         \$110         \$120         \$56         \$120         \$56         \$120         \$51         \$120         \$52         \$120         \$52         \$120         \$52         \$120         \$130         \$14         \$15         \$15         \$16         \$17
Parks	Bue Room           Purple Room Half           Purple Room Full           Extra hour room fee           Reservation Late Fee           Event Room Media           Vendor Fee           Late Check-out fee           Blue/Purple Room           Gymnasium           Bishop Tournament Court           Bishop Tournament Court           Bishop Basketball Court           Fitness Room           Stage Pieces           Baseball Parking Lot           Full Lap Pool           Indriviaul Lanes           Therapy Pool           Racer's Party Room           Splash Pad           Outdoor Rentals           Mills Pavilion 1           Mills Pavilion 2           Mills Pavilion 3           Bishop Park Pavilion           Ashey Park Baseball Field           Alcoa 40 Softball Field           Mills Pavilion Ro Stree Field           Millor Softball Field           Bishop RV Site - weekend rate           Bishop RV Site - weekend rate           Bishop Softball Field           Bishop Softball Field	001-0430-4332 - hourly rate           001-0430-4334 - hourly rate           001-0430-4260 - hourly rate           001-0430-4260 - hourly rate           001-0430-4260 - hourly rate           001-0430-4323 - hourly rate           001-0430-4332 - hourly rate           001-0430-4332 - hourly rate </td <td>\$50         \$35         \$50         \$40         \$25         \$50         \$50         \$50         \$50         \$50         \$50         \$50         \$50         \$50         \$50         \$50         \$50         \$50         \$60         \$50         \$50         \$50         \$50         \$50         \$50         \$50         \$50         \$50         \$50         \$50         \$50         \$50         \$50         \$50         \$50         \$50         \$50         \$51         \$100         \$120         \$50         \$51         \$10         \$10         \$25         \$25         \$25         \$25         \$25         \$25         \$25         \$25         \$25         <td< td=""></td<></td>	\$50         \$35         \$50         \$40         \$25         \$50         \$50         \$50         \$50         \$50         \$50         \$50         \$50         \$50         \$50         \$50         \$50         \$50         \$60         \$50         \$50         \$50         \$50         \$50         \$50         \$50         \$50         \$50         \$50         \$50         \$50         \$50         \$50         \$50         \$50         \$50         \$50         \$51         \$100         \$120         \$50         \$51         \$10         \$10         \$25         \$25         \$25         \$25         \$25         \$25         \$25         \$25         \$25 <td< td=""></td<>
Parks	Blue Room           Purple Room Half           Purple Room Full           Extra hour room fee           Reservation Late Fee           Event Room Media           Vendor Fee           Late Check-out fee           Blue/Purple Room           Symnasium           Bishop Tournament Court           Bishop Basketball Half Court           Bishop Basketball Half Court           Fitness Room           Stage Pieces           Baseball Parking Lot           Full Lap Pool           Individual Lanes           Therapy Pool           Racer's Party Room           Splash Pad           Outdoor Rentals           Mills Pavilion 1           Mills Pavilion 3           Bishop Park Pavilion           Ashley Park Baseball Field           Alcoa 40 Softball Field           Alcoa 40 Softball Field           Mils Park Pavilion           Bishop Park Pavel Party           Bishop Softball Field           Bishop Softball Field           Bishop Witipurpose Field           Alcoa 40 Softball Field           Bishop Bark = weekend rate           Bishop Bark = ball Field           Bishop Bark = ball Field	001-0430-4332 - hourly rate           001-0430-4334 - hourly rate           001-0430-4332 - hourly rate           001-0430-4334 - hourly rate           001-0430-4334 - hourly rate           001-0430-4334 - hourly rate           001-0430-4534 - hourly rate           001-0430-4534 - hourly rate           001-0430-4534 - hourly rate           001-0430-4534 - hourly rate           001-0430-4504 - 1.5 hour block           001-0440-4200 - hourly rate           001-0440-4200 - hourly rate           001-0440-4200 - hourly rate	\$50         \$35         \$50         \$40         \$25         \$50         \$50         \$50         \$50         \$50         \$50         \$50         \$50         \$50         \$50         \$50         \$50         \$52         \$52         \$52         \$50         \$52         \$52         \$52         \$50         \$52         \$53         \$54         \$55         \$56         \$510         \$100         \$110         \$120         \$60         \$10         \$10         \$10         \$10         \$11         \$12         \$25         \$25         \$25         \$25         \$25         \$25         \$25         \$25         \$25         \$25         \$25         \$25         <
Parks	Blue Room           Purple Room Half           Purple Room Full           Extra hour room fee           Reservation Late Fee           Event Room Media           Vendor Fee           Event Room Media           Vendor Fee           Event Room Media           Vendor Fee           Blue/Purple Room           Gymnasium           Bishop Tournament Court           Bishop Dasketball Court           Bishop Basketball Half Court           Fitness Room           Stage Pieces           Baseball Parking Lot           Full Lap Pool           Individual Lanes           Therapy Pool           Racer's Party Room           Splash Pad <b>Outdoor Rentals</b> Mills Pavilion 1           Mills Pavilion 2           Mills Pavilion 3           Bishop Park Pavilion           Ashley Park Baseball Field           Akcoa 40 Softball Field           Akcoa 40 Softball Field           Mills Park Pool Party           Bishop RV Site - weekend rate           Bishop Suft Park Pool Party           Bishop Suft Field           Milshark Pool Party           Bishop Sothal	001-0430-4332 - hourly rate           001-0430-4334 - hourly rate           001-0430-4260 - hourly rate           001-0430-4260 - hourly rate           001-0430-4260 - hourly rate           001-0430-4323 - hourly rate           001-0430-4332 - hourly rate           001-0430-4332 - hourly rate </td <td>\$50         \$35         \$50         \$40         \$25         \$50         \$50         \$50         \$50         \$50         \$50         \$50         \$50         \$50         \$50         \$50         \$50         \$50         \$50         \$50         \$50         \$50         \$52         \$20         \$50         \$50         \$51         \$50         \$50         \$50         \$50         \$50         \$50         \$50         \$50         \$50         \$50         \$50         \$50         \$10         \$10         \$10         \$25         \$25         \$25         \$25         \$25         \$25         \$25         \$25         \$25         \$25         \$25         \$</td>	\$50         \$35         \$50         \$40         \$25         \$50         \$50         \$50         \$50         \$50         \$50         \$50         \$50         \$50         \$50         \$50         \$50         \$50         \$50         \$50         \$50         \$50         \$52         \$20         \$50         \$50         \$51         \$50         \$50         \$50         \$50         \$50         \$50         \$50         \$50         \$50         \$50         \$50         \$50         \$10         \$10         \$10         \$25         \$25         \$25         \$25         \$25         \$25         \$25         \$25         \$25         \$25         \$25         \$
Parks	Bue Room         Purple Room Half         Purple Room Full         Extra hour room fee         Reservation Late Fee         Event Room Media         Vendor Fee         Late Check-out fee         Blue/Purple Room         Gymnasium         Bishop Tournament Court         Bishop Tournament Court         Bishop Basketball Court         Fitness Room         Stage Pieces         Baseball Parking Lot         Full Lap Pool         Individual Lanes         Therapy Pool         Racer's Party Room         Splash Pad         Outdoor Rentals         Mills Pavilion 1         Mills Pavilion 2         Mills Pavilion 3         Bishop Park Pavilion         Ashley Park Pavilion         Ashley Park Pavilion         Ashley Park Pavilion         Akcoa 40 Softball Field         Mills Pavilion 2         Mills Pavilion 3         Bishop Outprope Field         Bishop Softball Field         Mills Pavilion 3         Bishop Softball Field         Mills Pavilion 3         Bishop Softball Field         Mills Pavilion 1	001-0430-4332 - hourly rate           001-0430-4334 - hourly rate           001-0430-4334 - hourly rate           001-0430-4334 - hourly rate           001-0430-4332 - hourly rate           001-0430-4332 - hourly rate           001-0430-4353 - hourly rate </td <td>\$50         \$35         \$50         \$40         \$25         \$50         \$10         \$10         \$10         \$11         \$12         \$25         \$25         \$25         \$25         \$25         \$25         \$25         \$25         \$25         \$25         \$</td>	\$50         \$35         \$50         \$40         \$25         \$50         \$10         \$10         \$10         \$11         \$12         \$25         \$25         \$25         \$25         \$25         \$25         \$25         \$25         \$25         \$25         \$
Parks	Blue Room           Purple Room Half           Purple Room Full           Extra hour room fee           Reservation Late Fee           Event Room Media           Vendor Fee           Iate Check-out fee           Blue/Purple Room           Gymnasium           Bishop Tournament Court           Bishop Dasketball Court           Bishop Basketball Court           Bishop Basketball Half Court           Fitness Room           Stage Pieces           Baseball Parking Lot           Full Lap Pool           Individual Lanes           Therapy Pool           Racer's Party Room           Splash Pad           Outdoor Rentals           Mills Pavilion 1           Mills Pavilion 2           Bishop Park Pavilion           Ashley Park Pavilion           Ashley Park Pavilion           Ashley Park Pavilion           Mish Pavilion 3           Bishop Park Pavilion           Midand Soccer Field           Midand Soccer Field           Midand Soccer Field           Bishop Softball Field           Bishop Multipurpose Field           Bishop Softball Field           Bishop So	001-0430-4332 - hourly rate           001-0430-4334 - hourly rate           001-0430-4332 - hourly rate           001-0430-4334 - hourly rate           001-0430-4334 - hourly rate           001-0430-4334 - hourly rate           001-0430-4334 - hourly rate           001-0430-4332 - hourly rate           001-0430-4334 - hourly rate           001-0430-4334 - hourly rate           001-0430-4332 - hourly rate           001-0430-4332 - hourly rate           001-0430-4332 - hourly rate </td <td>\$50         \$35         \$50         \$40         \$25         \$50         \$50         \$50         \$50         \$50         \$50         \$50         \$50         \$50         \$50         \$50         \$50         \$50         \$50         \$50         \$52         \$52         \$53         \$54         \$55         \$50         \$52         \$52         \$53         \$54         \$55         \$50         \$50         \$51         \$52         \$53         \$54         \$50         \$10         \$10         \$10         \$10         \$10         \$11         \$12         \$25         \$25         \$25         \$25         \$25         \$25         \$25         \$25         \$</td>	\$50         \$35         \$50         \$40         \$25         \$50         \$50         \$50         \$50         \$50         \$50         \$50         \$50         \$50         \$50         \$50         \$50         \$50         \$50         \$50         \$52         \$52         \$53         \$54         \$55         \$50         \$52         \$52         \$53         \$54         \$55         \$50         \$50         \$51         \$52         \$53         \$54         \$50         \$10         \$10         \$10         \$10         \$10         \$11         \$12         \$25         \$25         \$25         \$25         \$25         \$25         \$25         \$25         \$
Parks	Bue Room         Purple Room Half         Purple Room Full         Extra hour room fee         Reservation Late Fee         Event Room Media         Vendor Fee         Late Check-out fee         Blue/Purple Room         Gymnasium         Bishop Tournament Court         Bishop Tournament Court         Bishop Basketball Court         Fitness Room         Stage Pieces         Baseball Parking Lot         Full Lap Pool         Individual Lanes         Therapy Pool         Racer's Party Room         Splash Pad         Outdoor Rentals         Mills Pavilion 1         Mills Pavilion 2         Mills Pavilion 3         Bishop Park Pavilion         Ashley Park Pavilion         Ashley Park Pavilion         Ashley Park Pavilion         Akcoa 40 Softball Field         Mills Pavilion 2         Mills Pavilion 3         Bishop Outprope Field         Bishop Softball Field         Mills Pavilion 3         Bishop Softball Field         Mills Pavilion 3         Bishop Softball Field         Mills Pavilion 1	001-0430-4332 - hourly rate           001-0430-4334 - hourly rate           001-0430-4334 - hourly rate           001-0430-4334 - hourly rate           001-0430-4332 - hourly rate           001-0430-4332 - hourly rate           001-0430-4353 - hourly rate </td <td>\$50         \$35         \$50         \$40         \$25         \$50         \$10         \$10         \$10         \$11         \$12         \$25         \$25         \$25         \$25         \$25         \$25         \$25         \$25         \$25         \$25         \$</td>	\$50         \$35         \$50         \$40         \$25         \$50         \$10         \$10         \$10         \$11         \$12         \$25         \$25         \$25         \$25         \$25         \$25         \$25         \$25         \$25         \$25         \$

#### Historical Review of 187 Bryant Parkway Capital Fund and Completion Plan

Vendors/Engineers	Remaining on Contract at 12/5/22	Spent in 2017	Spent in 2018	Spent in 2019	Spent in 2020	Spent in 2021	Spent in 2022 thru 8/8	Total since 2017
Rasbury Surveying		11,000			6,000			17,000
Garver Project 1 Shobe to I30 1 mile		294,797	211,967	345,524	11,380	5,625		869,293
Garver Project 2 Shobe to Reynolds 2.3 Miles	1,342,025	62,509	366,273	709,758	476,751	298,365	394,725	2,308,380
Ark Demo Gaz			279					279
Bernhard TME LLC			4,500					4,500
Cranford			328					328
Crist			3,460					3,460
Entergy			82,055	259,753		(58,893)	189,160	472,075
FNT			454,157					454,157
Garnat			3,680		24,375			28,055
Granite			690					690
National Flood Ins Crooked Creek			6,500					6,500
Redstone			2,644,396	1,627,094	254,584			4,526,074
Ark Up				351				351
Asphalt				24,030				24,030
AT&T				170,149			12,422	182,571
Consolidated Pipe				5,373				5,373
Eagle				4,644				4,644
Ferguson				703				703
LEG				111,014	515,887			626,901
Union Pacific	82,429			8,327	360	2,633	22,602	33,921
ARDOT					1,000			1,000
BXS							1,355	1,355
Saline County							637,340	637,340
Streamworks							52,727	52,727
McGeorge	19,270,278						1,507,641	1,507,641
First Electric	69,104							0
	70,000							0
Totals	20,833,836	0 368,306	3,778,286	3,266,720	1,290,337	247,730	2,817,971	11,769,348
Funding		29,531,986.06						
2016 Bond	15,037,646							
2016 Bond Interest Thru 8/8/22	582,813							
STP Grant 2021	4,000,000							
STP Grant 2022	3,000,000							
Total Funding Secured	22,620,459							

Total Funding Needed to Complete

This number is the \$11 mil spent to date plus the \$20.7 mil under contract with McG minus the \$1.5 already paid to them. Plus the remaining contract amounts for Garver, UP, First Electric, and a change order of \$70K.

32,603,185 (9,982,727) Pending determining funding division between Street Savings, Bonding, etc.

Difference to Obtain

# **Glossary:**

ACIC stands for 'Arkansas Crime Information Center' and is used by the Police Department.

Accrual - revenue and expenses are recorded when they are incurred.

Act 474 Sur Charge is paid by the Code Department to the State.

ADFA stands for the Arkansas Department of Finance and Administration.

Ad Valorem - a basis for levy of taxes upon property based on value.

Agency Fund - a fund consisting of resources received and held by the govermental unit as an agent for others.

ANRC - Arkansas Natural Resource Commission

APERS stands for the Arkansas Public Employees Retirement System.

Arbitrage - the simultaneous buying and selling of securities, currency, or commodities in different markets or in derivative forms in order to take advantage of differing prices for the same asset.

Audit - an official inspection of an individual's or organization's accounts, typically by an independent body.

AWWA stands for the American Water Works Association.

Balanced Budget - a budget balanced by fund, means the total anticipated revenues are equal to or exceed the budgeted expenditures for that fund.

B&G stands for Building and Grounds.

BAC stands for Blood Alchol Content.

BOND: (Debt Instrument): A written promise to pay a specified sum of money (called the principal amount or face value) at a specified future due date (called the maturity date) along with periodic interest paid at a specified percentage of the principal (called the interest rate). Bonds are typically used for long-term debt to pay for specific capital expenditures. The difference between a note and a bond is that the latter is issued for a longer period (over 10 years) and requires greater legal formality.

Budget - an annual or other regular estimate of revenues and expenditures put forward by the government, often including details of changes in taxation or other revenue sources.

Capital Expenditures - as also described for this particular Entity/City on page 13 are reviewed starting at \$5000 with a life of two or more years and the common definition is money spent by a business or organization on acquiring or maintaining fixed assets, such as land, buildings, and equipment.

Capital Projects Fund - A fund created to account for all resources to be used for the acquisition or construction of designated fixed assets.

CAPPD stans for Central Arkansas Planning Development District. This District works with the City of Bryant to acquire grants.

CAW stands for Central Arkansas Water Authority. The City of Bryant currently receives their Water via a Contract with CAW.

CIP - Capital Improvement Plan or Program.

COE stands for the Corp of Engineers. The City of Bryant has a contract with the COE for future water access from Lake DeGray.

Debt Service Fund - A governmental type fund used to account for accumulations of resources that are restricted, committed, or assigned to expenditures for principal and interest.

Depreciation - a reduction in the value of an asset with the passage of time, due in particular to wear and tear.

A Dewatering Facility is a Wastewater Treatment Plant option. The City of Bryant implemented this option in 2018.

EMT - Emergency Medical Technician

Enterprise Fund - A Fund established to finance and account for the acquisition, operations, and maintenance of governmental facilities and services which are entirely or predominantly self - supporting by user charges. The Federal Drinking Water Loan Program is operated by the Arkansas Natural Resources Commission.

FICA is a payroll cost and stands for the Federal Insurance Contributions Act.

Franchise Fee - a fee paid by public service businesses for use of city streets, alleys, and property in providing their services to the citizens of a community, included but not limited to electricity, telephone, natural gas and cable television.

Full - Time Equivalent Position (FTE) - A part time position converted to the decimal equivalent of a full time position based on 2080 per year. For example, a summer lifeguard working for four months, or 690 hours, would be equivalent to .33 of a full time position.

FUND: An accounting entity with a self-balancing set of accounts containing its own assets, liabilities and fund balance. A fund is established for the purpose of carrying on specific activities or attaining certain objectives in accordance with special regulations, restrictions or limitations.

Fund Balance - is when liabilities are subtracted from assets, there is a fund balance. A positive fund balance means there are more assets than liabilities; a negative fund balance means just the opposite. Fund balance can be complicated by the fact that part of the fund balance is reserved and part unreserved.

GAAP - Generally Accepted Accounting Principles

GASB - Government Accounting Standards Board

Governmental Fund - A generic classification of funds used to account for activities primarily supported by taxes, grants, and similar revenues sources.

GFOA stands for the Govermental Finance Officers Association.

GIS stands for the geographic information system and is a system designed to capture, store, manipulate, analyze, manage, and present all types of spatial or geographical data.

GO Bond or Debt - General Obligation Bond or Debt.

I&I stands for Inflow and Infiltration. Inflow is storm water that enters into the sanitary sewer system. Infiltration is groundwater that enters into the sanitary sewer system.

JESAP - Job Evaluation and Salary Administration Program for evaluating wages in relation to the nation and the surrounding areas.

LOPFI - Local Fire and Police Retirement System administered by the State of Arkansas.

Major Funds are defined as those funds whose revenues, expenditures/expenses, assets or liabilities are at least 10 percent of the total for their fund category (governmental or enterprise) and 5 percent of the aggregate of all governmental and enterprise funds in total and Non Major Funds are all others.

MSI/Virtual Justice is computer software used by the Courts system.

M&R stands for Maintenance and Repair.

NOC - Network Operations Center used by the Construction/Project Management division of the Public Works Department.

OCL - Out of City Limits

PRAC stands for the Parks and Recreation Alliance Council and was established during the 2017 by the Parks

Profit Star is computer software used for the Water, Wastewater and Stormwater bills.

RFP or RFQ - Request for Proposal or Request for Quotes, regarding purchasing.

ROCIC is a government company used by Police Department for intelligence gathering and equipment loans.

SCADA stands for the supervisory control and data acquisition and is a system that operates with coded signals over communication channels so as to provide control of remote equipment (using typically one communication channel per remote station).

Special Revenue Fund - A fund established to account for revenues from specific taxes or other earmarked SRO - School Resource Officer

Trust

Watchguard is the Police Department's software for the in car video.

WEA stands for the Water Environmental Association.

WEFTEC stands for the Water Environment Federation Technical Conference.

#### **CONTRACT FOR SERVICES**

This Contract is made and entered into by and between the City of Bryant, Arkansas, a municipal corporation (hereinafter, "THE CITY") and the Bryant Youth Association, D/B/A Boys and Girls Club of Bryant, an Arkansas nonprofit corporation (hereinafter "BGC"), by and through their respective duly authorized officers and for valuable consideration, the sufficiency and receipt of which is hereby acknowledged:

WHEREAS, THE CITY has an interest in the well-being and successful development of its youth;

WHEREAS, Bryant citizens passed a Bond and tax initiative for the construction of

Bishop Park;

**WHEREAS**, CITY wishes to contract with BGC to provide financial support of its activities designed to benefit and enrich the lives of 1000+ young people each year;

**WHEREAS,** BGC provides regular and ongoing after school, summer and league sports, services and youth programs for the City's youth;

**WHEREAS**, the City benefits from such services in that they provide educational, developmental, recreational, and mentoring functions for the City's youth; and

**WHEREAS,** BGC intends to continue providing such services and youth programs for the benefit of the City's youth.

#### NOW THEREFORE, THE PARTIES AGREE AS FOLLOWS:

1. The City wishes to contract with the BGC to provide financial support of its activities designed to benefit and enrich the lives of over 1000 young people that it serves. The City shall make a pledge of \$50,000 in four quarterly installments, due the 1<sup>st</sup> of each quarter.

2. In exchange for this compensation, the BGC agrees to use these funds for the purpose of promoting civic pride, academic success, healthy lifestyles, and good character and citizenship among THE CITY's youth who participate in the programs and services.

3. This Contract for financial support shall be in effect from January 1, 2023, through December 31, 2023, and is anticipated to renew assuming that THE CITY continues to need youth programs and services and that the BGC continues providing those services and programs that meet the necessary needs of the CITY and its governmental functions for providing such services and programs. This Contract's funding is on an annual basis and future funding is at the sole discretion of the City Council of the City of Bryant based on the financial needs of the City

Exhibit A to Ordinance No. 2022-\_\_\_\_

and its financial obligations. However, this Contract shall be executed in advance of any fiscal year funding and shall be executed by November of the preceding fiscal year. Further, if during a term of this Contract, the City suffers a fiscal shortfall, the City reserves the right to delay, cancel or otherwise modify the quarterly payments provided for herein as necessary to meet the obligations of the City to provide necessary services.

4. Notwithstanding any of the provisions of this Contract, it is agreed that the City has no financial interest in the business of the BGC and shall not be liable for any debts or obligations incurred by the BGC, nor shall the City be deemed or construed to be a partner, joint venture or otherwise interested in the assets of the BGC, or profits earned or derived by the BGC, nor shall BGC at any time or times use the name or credit of THE CITY in purchasing or attempting to purchase any equipment, supplies, or other thing or things whatsoever.

5. BGC, in the performance of its operation and obligations hereunder, shall be deemed to be an independent contractor in every respect and shall take all steps at its own expense as THE CITY may from time to time request to indicate that it is an independent contractor. THE CITY does not and will not assume any responsibility for the means by which or manner in which services by BGC shall be wholly responsible therefore.

6. BGC hereby agrees to comply strictly with all Federal, State and local laws while performing under the terms of this contract, including but not limited to the Arkansas Freedom of Information Act. Furthermore, BGC agrees, that in the performance of its duties, under this contract, that it will do so in compliance with all anti-discrimination laws, regulations, and executive orders applicable to it by virtue of the funding provided for herein.

7. BGC and THE CITY agree that either party may terminate this contract with a 90 day written notice for default by the other. A representative of the two parties shall be entitled to a hearing with the City Council to work out the best outcome if requested.

 BGC agrees to furnish THE CITY with an annual report illustrating the positive impact of the BGC on the youth of the City of Bryant, each fiscal year, but no later than December
 Further, BGC agrees to furnish the City with its annual audited financial statement within 90 days of such audit being completed.

9. **Insurance Requirements**: BGC shall maintain general liability insurance and agrees to indemnify and hold harmless THE CITY from any claims, lawsuits, judgments, or settlements brought as a result of the performance of this Contract or BGC's provision of services hereunder.

10. **Severability**: In the event that any provision of this Contract shall be held invalid or unenforceable by any Court of competent jurisdiction, such holding shall not invalidate or render unenforceable any other provision hereof.

11. Disputes arising under this Contract: The parties agree that any disputes arising under

this agreement shall be governed by the laws of the state of Arkansas. Jurisdiction of any disputes shall properly be in the Circuit Court of Saline County, Arkansas.

#### IN WITNESS WHEREOF, THE PARTIES TO THESE PRESENTS HAVE EXECUTED

THIS AGREEMENT, THIS THE \_\_\_\_\_ DAY OF \_\_\_\_\_, 2022.

#### CITY OF BRYANT, ARKANSAS BOYS' AND GIRLS' CLUB OF BRYANT

Mayor Allen Scott

President of Board of Directors

Attest:

Sue Ashcraft, City Clerk Suzanne Passmore, Executive Director

#### Bryant Parks and Recreation Department 2023 Program Agreement

THIS AGREEMENT made and entered into on the \_\_\_\_\_ day of \_\_\_\_\_, 2022 by and between the City of Bryant Parks and Recreation Department, a department of the City of Bryant doing business at 210 S.W. 3<sup>rd</sup> Street, Bryant, Arkansas (hereinafter called "THE CITY"), and Bryant Youth Association, D/B/A Bryant Boys and Girls Club, P.O. Box 129, Bryant, Arkansas (hereinafter called "BGC").

#### WITNESSETH

WHEREAS, THE CITY owns property at Bishop Park on Boone Road in Bryant, Arkansas, and;

WHEREAS, The use of said property for the purpose of a youth program has been considered the best use of this property for recreational purpose to better service the citizens of Bryant, Arkansas; the property is the 12,000 square feet on the first and second floor of the North Section of the Community Center and #2 & #3 basketball courts.

WHEREAS, THE CITY provides and maintains certain recreational programs, facilities and parks in Bryant, and;

WHEREAS, BGC provides program administration and operations of the youth program in Bryant;

NOW, THEREFORE, in consideration of mutual covenants and promises set forth herein, the parties agree as follows:

THE CITY agrees to grant use of certain areas of the Bryant Community Center as outlined herein to BGC for the operation of youth programming beginning on January 1, 2023 and ending on December 31, 2023. The named property will be used by BGC for programs and events provided to the City and its youth.

1. For a period not to exceed fifty years, BGC shall be permitted to use, upon payment of an annual fee of \$1.00 which also covers the cost of monthly utilities (i.e. electricity and water/sewer expense), said facilities in sole consideration for the programs and services BGC provides to the City's youth and to provide programs and services for its members. Such Programs and services shall be operated in accordance with such guidelines as BGC shall determine to be appropriate. THE CITY will provide maintenance of the facilities in like manner and consistent with the support extended to other associations operating on City property and for performance of programs and services, including building maintenance for normal wear and tear to the area of the Community Center utilized by BGC, the City agrees to allow BGC use of specified areas of the Community Center at Bishop Park, including utilities associated with said usage. Building maintenance by the City does not include repairs for property damage caused by BGC or its members.

- 2. Notwithstanding the foregoing, however, the annual use of the premises shall continue until notification as provided in Section 15 below is given to end the terms of this agreement.
- 3. BGC agrees to furnish the City with an annual report when requested illustrating the activities of the BGC on behalf of the City, no later than December 31, 2023. This report will illustrate and demonstrate how THE CITY funds have been utilized in furtherance of the programs of BGC.
- 4. BGC agrees to furnish the City with its annual audited financial statement within 30 days of the annual financial statement's completion, per fiscal year this agreement is in place.
- 5. Notices and reports required or permitted herein shall be in writing to the Mayor or City Council and shall be deemed delivered when actually received by the parties at the addresses described below:

i.Mayor, City of Bryant, 210 S.W.3<sup>rd</sup> Street, Bryant, AR 72022;

ii.Executive Director, Boys and Girls Club of Bryant, P.O. Box 129, Bryant, AR 72089.

- 6. BGC shall maintain insurance in amounts required by federal or state laws and hereby agrees to indemnify and hold harmless the City from any claims, lawsuits, judgments, or settlements brought as a result of the performance of this Agreement or BGC's provision of services hereunder.
- 7. The parties agree that THE CITY shall have no authority to direct the day-to-day activities of any BGC's employees, shall have no authority over BGC's personnel decision, or the conduct of the services and programs provide to the youth of Bryant.
- 8. It is agreed that THE CITY has no financial interest in the business of BGC and shall not be liable for any debts or obligations incurred by BGC, nor shall THE CITY be deemed or construed to be a partner, joint venture or otherwise interested in the assets of the BGC, or profits earned or derived by the BGC, nor shall BGC at any time or times use the name or credit of THE CITY in purchasing or attempting to purchase any equipment, supplies, or other thing or things whatsoever.
- 9. BGC, in the performance of its operation and obligations hereunder, shall be deemed to be an independent contractor in every respect and shall take all steps at its own expense as THE CITY may from time to time request to indicate that BGC is an independent contractor. THE CITY does not and will not assume any responsibility for the means by which or manner in which service by BGC shall be wholly responsible therefore.
- 10. In the event any clause, phrase, provision, sentence, or part of this Contract or the application of the same to any person or circumstance shall for any reason be adjudged invalid or held unconstitutional by a court of competent jurisdiction, it shall not affect, impair, or invalidate this Use Agreement as a whole or any part or provision hereof other than the part declared to be invalid or unconstitutional.

11. In the event of any ambiguity in any of the terms of this Agreement, it shall not be construed for or against any party hereto on the basis that such party did or did not author the same.

The general conditions of this program agreement will be:

- 1. BGC will operate programs in accordance to nondiscrimination requirements of *Title VI* of the 1964 Civil Rights Act.
- 2. It is agreed that the program for which this agreement is written must be made available to the general public to join and participate in. It is also agreed that the party sponsoring any community recreation program will furnish and supply all expendable materials necessary for conducting the program.
- 3. It is further agreed that program personnel must adhere to all provisions of the Americans with Disabilities Act (ADA) that apply to a particular program.
- 4. Program personnel and participants agree to abide by all Federal, State, and Local laws in addition to the policies of THE CITY pertaining to parks and facilities.
- 5. It is understood that THE CITY will not be liable for any injuries incurred by participants who are participating in activities on or in THE CITY facility. BGC shall indemnify and hold THE CITY, the City of Bryant, and all of its employees harmless against losses, claims, causes of action, and liabilities on account of damage to property or injury to or death of persons arising out of negligent acts by BGC, its agents, employees, or program participants
- 6. It is agreed that the named facility, area, or property may not be assigned, subleased, rented, reserved or loaned to any other group, business, individual, or entity by BGC without prior approval by THE CITY for any rental, assignment or subleased for any period longer than five (5) hours.
- 7. No alterations, changes, or modifications to change the intended use may be made to facilities by BGC, without first receiving written approval from THE CITY. The BGC must submit a detailed request in writing to THE CITY.
- 8. BGC assumes full responsibility and liability for damage caused by participants of their programs. Any damage caused will be fixed by BGC. If the repair is neglected for a long period of time THE CITY will make the necessary repairs and bill BGC.
- 9. BGC must inspect facilities prior to each use. If damage is discovered to equipment or the facility that poses an immediate hazard or danger then BGC must immediately notify THE CITY. Damaged equipment or facility that does not pose a danger or hazard should be discussed with THE CITY. BGC must report any vandalism or theft to THE CITY within 24 (twenty-four) hours or next business day.
- 10. Two keys will master keys be given to the Director of the BGC. The BGC will provide the parks director with door codes and key fobs.
- 11. BGC agrees to return this agreement signed by the appropriate persons, and any and all additional requested material.

- 12. BGC agrees to provide a list of any bulk chemicals used and/or stored at the facility during their program agreement if applicable. This list must include a MSDS for each chemical listed and BGC must insure that each chemical is properly stored according to MSDS specifications. THE CITY must be made aware of the intention to use any form of chemical prior to its use or storage in the facility.
- 13. Additional conditions to be agreed upon not previously listed:
  - A. BGC will control all litter by picking up litter their program creates. The litter must be placed in the proper receptacle by BGC and then be removed on a regular basis by THE CITY contracted trash service. If excessive litter must be picked up after 24 hours of the program by THE CITY, BGC will be charged \$10 for each individual man hour worked.
  - B. BGC will provide proper insurance for the programs they will be operating on city property. Proof of insurance must be attached to this program agreement. BGC understands that their program participants are in no way covered by insurance by THE CITY.
  - C. BGC will pay for weather damage to water lines, pumps, etc. if the BGC requests that the water be turned on before THE CITY deems acceptable due to weather conditions.
  - D. BGC must contact THE CITY prior to any digging in the park area. The extensive underground wiring must be marked by THE CITY and One Call before any digging can begin. If this procedure is not followed and as a result any lines in the park are damaged, BGC will be responsible to pay for the cost of any and all repairs to the damaged lines.
  - E. Bishop Park plans to be Arkansas Parks and Tourism Department Grant Park and all APTD Guidelines must be followed for improvements, preparations, etc. for special events and must be approved by the Director of THE CITY after approval from THE CITY of Parks and Tourism, prior to any alteration of the park.
  - F. BGC will submit contact person(s) for after-business-hour emergencies. List responsibility of the person submitted.
  - G. At the request of THE CITY, BGC will remove all their equipment at the completion of this agreement period.
  - H. BGC will insure that their employees or participants do not attempt to operate equipment belonging to THE CITY.
  - I. THE CITY will provide the BGC with Field B1 from August 1, 2023 November 31<sup>st</sup>, 2023 (Monday Friday 5:30pm-8:30pm).
  - J. THE CITY will notify the BGC 10 days prior to events scheduled during BGC programming hours that require courts #2 & #3.
  - K. The BGC will give THE CITY 10 day notice when requesting using other space not outlined in this agreement.
  - L. THE CITY will be responsible for clearing courts #2 & #3 for BGC programming. The BGC will assist THE CITY in set up of courts #2 & #3 for Parks Department programming at the conclusion of BGC programming.

- M. Either Party may terminate this Use Agreement by providing a 60 day written notice of its intent to not renew this agreement. Any such notice must be made 60 days but no more than 90 days prior to the end of any annual term of this agreement. Thus the period to notify a party's intent to cancel this agreement must be submitted in October of the calendar year for which the party wishes to terminate the agreement for the following fiscal year.
- 14. Other specific agreements or assurance:
  - A. Permanent improvements to facilities and fields will become property of THE CITY. Permanent fixtures include, but are not limited to all: concrete work, fences, underground installations, sprinkler heads, structural work, lighting fixtures, etc...
  - B. Non-permanent improvements will be retained by BGC and include: appliances, equipment, concession equipment, portable buildings, and etc... which were purchased by BGC.
- 15. For Annual Programs-
  - A. A program agreement must be signed annually in order to guarantee use of a facility or area. THE CITY will provide at least a 60 day notice prior to the end of the term of this agreement of the City's intent to cancel, modify or otherwise change the terms of this Use Agreement. Any changes in programs of uses by BGC will be provided to THE CITY via a written notice provided at least 30 days prior to any such change in program or use of the facilities governed under this Use Agreement. BGC shall notify THE CITY no later than 60 days nor more than 90 days prior to the end of any annual term of this agreement of BGC's intent to discontinue use of the facilities and/or its intent to vacate the facilities provided for herein.
  - B. Either party may amend this agreement when deemed necessary, but any amendment, alteration or change in this agreement, other than as provided for in paragraph 15 above, will only be affective by the mutual assent of both parties and will be effective when reduced to writing signed by both parties and attached to this original agreement.

**IN WITNESS WHEREOF** the parties hereto have caused this Agreement to be executed in their behalf and supersede any and/or all previous agreements, contracts, or leases.

Mayor Allen Scott

President,

Attest:

Mark Smith, City Clerk

Suzanne Passmore, Executive Director

#### Bryant Parks and Recreation Department 2022 Program Agreement

THIS AGREEMENT made and entered into on \_\_\_\_\_\_\_, 2022 by and between the City of Bryant Parks and Recreation Department, a department of the City of Bryant doing business at 210 S.W. 3<sup>rd</sup> Street, Bryant, Arkansas (hereinafter called "THE CITY"), and Bryant Historic Society, 200 SW 3rd, Bryant, Arkansas (hereinafter called "BHS").

#### WITNESSETH

WHEREAS, THE CITY owns property at 200 SW 3<sup>rd</sup> St. Bryant, Arkansas, and;

WHEREAS, the use of said property for the purpose of a historical museum has been considered the best use of this property for recreational purpose to better service the citizens of Bryant, Arkansas.

WHEREAS, THE CITY provides and maintains certain recreational programs, facilities and parks in Bryant, and;

WHEREAS, BHS provides program administration and operations of the historical education programs in Bryant;

NOW, THEREFORE, in consideration of mutual covenants and promises set forth herein, the parties agree as follows:

THE CITY agrees to grant use of 200 SW 3rd as outlined herein to BHS for the operation of historical education programming beginning on January 1, 2023 and ending on December 31, 2023. The named property will be used by BHS for programs and events provided to the City.

- 1. For a period not to exceed fifty years, BHS shall be permitted to use, upon payment of an annual fee of \$1.00 which also covers the cost of monthly utilities (i.e. electricity and water/sewer expense), said facilities in sole consideration for the programs and services BHS provides to the City. Such Programs and services shall be operated in accordance with such guidelines as BHS shall determine to be appropriate. THE CITY will provide maintenance of the facilities in like manner and consistent with the support extended to other associations operating on City property and for performance of programs and services, including building maintenance for normal wear and tear to 200 SW 3<sup>rd</sup>, the City agrees to allow BHS use of 200 SW 3rd, including utilities associated with said usage. Building maintenance by the City does not include repairs for property damage caused by BHS or its visitors.
- 2. Notwithstanding the foregoing, however, the annual use of the premises shall continue until notification as provided in Section 15 below is given to end the terms of this agreement.
- 3. BHS shall maintain insurance in amounts required by federal or state laws and hereby agrees to indemnify and hold harmless the City from any claims, lawsuits, judgments, or settlements brought as a result of the performance of this Agreement or BHS's provision of services hereunder.
- 7. The parties agree that THE CITY shall have no authority to direct the day-to-day activities of any BHS's employees, shall have no authority over BHS's personnel decision, or the conduct of the services and programs provided.
- 8. It is agreed that THE CITY has no financial interest in the business of BHS and shall not be liable for any debts or obligations incurred by BHS, nor shall THE CITY be deemed or construed to be a partner, joint

Page 1 of 4 City of Bryant and Bryant Historical Society Use Agreement EXHIBIT "A" to Resolution 2020-\_\_\_\_ venture or otherwise interested in the assets of the BHS, or profits earned or derived by the BHS, nor shall BHS at any time or times use the name or credit of THE CITY in purchasing or attempting to purchase any equipment, supplies, or other thing or things whatsoever.

- 9. BHS, in the performance of its operation and obligations hereunder, shall be deemed to be an independent contractor in every respect and shall take all steps at its own expense as THE CITY may from time to time request to indicate that BHS is an independent contractor. THE CITY does not and will not assume any responsibility for the means by which or manner in which service by BHS shall be wholly responsible therefore.
- 10. In the event any clause, phrase, provision, sentence, or part of this Contract or the application of the same to any person or circumstance shall for any reason be adjudged invalid or held unconstitutional by a court of competent jurisdiction, it shall not affect, impair, or invalidate this Use Agreement as a whole or any part or provision hereof other than the part declared to be invalid or unconstitutional.
- 11. In the event of any ambiguity in any of the terms of this Agreement, it shall not be construed for or against any party hereto on the basis that such party did or did not author the same.

The general conditions of this program agreement will be:

- 1. BHS will operate programs in accordance to nondiscrimination requirements of *Title VI* of the 1964 Civil Rights Act.
- 2. It is agreed that the program for which this agreement is written must be made available to the general public to join and participate in. It is also agreed that the party sponsoring any community recreation program will furnish and supply all expendable materials necessary for conducting the program.
- 3. It is further agreed that program personnel must adhere to all provisions of the Americans with Disabilities Act (ADA) that apply to a particular program.
- 4. Program personnel and participants agree to abide by all Federal, State, and Local laws in addition to the policies of THE CITY pertaining to parks and facilities.
- 5. It is understood that THE CITY will not be liable for any injuries incurred by participants who are participating in activities on or in THE CITY facility. BHS shall indemnify and hold THE CITY, the City of Bryant, and all of its employees harmless against losses, claims, causes of action, and liabilities on account of damage to property or injury to or death of persons arising out of negligent acts by BHS, its agents, employees, or program participants
- 6. It is agreed that the named facility, area, or property may not be assigned, subleased, rented, reserved or loaned to any other group, business, individual, or entity by BHS without prior approval by THE CITY for any rental, assignment or subleased for any period longer than five (5) hours.
- 7. No alterations, changes, or modifications to change the intended use may be made to facilities by BGC, without first receiving written approval from THE CITY. The BHS must submit a detailed request in writing to THE CITY.
- 8. BHS assumes full responsibility and liability for damage caused by participants of their programs. Any

Page 2 of 4 City of Bryant and Bryant Historical Society Use Agreement EXHIBIT "A" to Resolution 2020-\_\_\_\_ damage caused will be fixed by BHS. If the repair is neglected for a long period of time THE CITY will make the necessary repairs and bill BHS.

- 9. BHS must inspect facilities prior to each use. If damage is discovered to equipment or the facility that poses an immediate hazard or danger then BHS must immediately notify THE CITY. Damaged equipment or facility that does not pose a danger or hazard should be discussed with THE CITY. BHS must report any vandalism or theft to THE CITY within 24 (twenty-four) hours or next business day.
- 10. Two keys will master keys be given to the Director of the BHS. The BHS will provide the parks director with door codes and key fobs.
- 11. BHS agrees to return this agreement signed by the appropriate persons, and any and all additional requested material.
- 12. BHS agrees to provide a list of any bulk chemicals used and/or stored at the facility during their program agreement if applicable. This list must include a MSDS for each chemical listed and BHS must insure that each chemical is properly stored according to MSDS specifications. THE CITY must be made aware of the intention to use any form of chemical prior to its use or storage in the facility.
- 13. Additional conditions to be agreed upon not previously listed:
  - A. BHS will control all litter by picking up litter their program creates. The litter must be placed in the proper receptacle by BHS and then be removed on a regular basis by THE CITY contracted trash service. If excessive litter must be picked up after 24 hours of the program by THE CITY, BHS will be charged \$10 for each individual man hour worked.
  - B. BHS will provide proper insurance for the programs they will be operating on city property. Proof of insurance must be attached to this program agreement. BHS understands that their program participants are in no way covered by insurance by THE CITY.
  - C. BHS will pay for weather damage to water lines, pumps, etc. if the BHS requests that the water be turned on before THE CITY deems acceptable due to weather conditions.
  - D. BHS must contact THE CITY prior to any digging in the park area. The extensive under ground wiring must be marked by THE CITY and One Call before any digging can begin. If this procedure is not followed and as a result any lines in the park are damaged, BHS will be responsible to pay for the cost of any and all repairs to the damaged lines.
  - E. BHS will submit contact person(s) for after-business-hour emergencies. List responsibility of the person submitted.
  - F. At the request of THE CITY, BHS will remove all their equipment at the completion of this agreement period.
  - G. BHS will insure that their employees or participants do not attempt to operate equipment belonging to THE CITY.

Page **3** of **4** City of Bryant and Bryant Historical Society Use Agreement EXHIBIT "A" to Resolution 2020-\_\_\_

- 14. Either Party may terminate this Use Agreement by providing a 60 day written notice of its intent to not renew this agreement. Any such notice must be made 60 days but no more than 90 days prior to the end of any annual term of this agreement. Thus the period to notify a party's intent to cancel this agreement must be submitted in October of the calendar year for which the party wishes to terminate the agreement for the following fiscal year.
- 15. Other specific agreements or assurance:

A. Permanent improvements to facilities and fields will become property of THE CITY. Permanent fixtures include, but are not limited to all: concrete work, fences, underground installations, sprinkler heads, structural work, lighting fixtures, etc...

B. Non-permanent improvements will be retained by BHS and include: appliances, equipment, concession equipment, portable buildings, and etc... which were purchased by BHS.

- 16. For Annual Programs-
  - A. A program agreement must be signed annually in order to guarantee use of a facility or area. THE CITY will provide at least a 60 day notice prior to the end of the term of this agreement of the City's intent to cancel, modify or otherwise change the terms of this Use Agreement. Any changes in programs of uses by BHS will be provided to THE CITY via a written notice provided at least 30 days prior to any such change in program or use of the facilities governed under this Use Agreement. BHS shall notify THE CITY no later than 60 days nor more than 90 days prior to the end of any annual term of this agreement of BHS's intent to discontinue use of the facilities and/or its intent to vacate the facilities provided for herein.
  - B. Either party may amend this agreement when deemed necessary, but any amendment, alteration or change in this agreement, other than as provided for in paragraph 15 above, will only be affective by the mutual assent of both parties and will be effective when reduced to writing signed by both parties and attached to this original agreement.

**IN WITNESS WHEREOF** the parties hereto have caused this Agreement to be executed in their behalf and supersede any and/or all previous agreements, contracts, or leases.

CITY OF BRYANT, ARKANSAS Bryant Historical Society

Mayor Allen Scott

President,

Attest:

Mark Smith, City Clerk

Page **4** of **4** City of Bryant and Bryant Historical Society Use Agreement EXHIBIT "A" to Resolution 2020-\_\_\_

#### RESOLUTION NO. 2022 -\_\_\_\_

#### A RESOLUTION AUTHORIZING THE MAYOR TO EXECUTE A PROGRAM AGREEMENT WITH BRYANT SENIOR ADULT CENTER, AND FOR OTHER PURPOSES

**WHEREAS,** The City of Bryant owns property at Bishop Park on Boone Road in Bryant, Arkansas;

**WHEREAS,** The City of Bryant provides recreational facilities in Bryant for the City's senior adults;

**WHEREAS,** The Bryant Senior Adult Center provides program administration and operation of numerous senior adult programs in Bryant;

**WHEREAS,** Providing recreational activities and services for the senior adults of the City of Bryant is an appropriate governmental function;

**WHEREAS,** The Bryant Senior Adult Center's access to the recreational facilities at Bishop Park on Boone Road to provide senior adult services and programs on behalf of the City of Bryant is an appropriate and beneficial use of that space and facilities to further the City's governmental interest and senior adult programs;

**WHEREAS,** The Bryant Senior Adult Center and the City's utilization and maximization of the space described in the attached Program Agreement (see Exhibit "A" attached hereto) benefits the City by maximizing senior adult access and senior adult activities with the least economic costs to the City.

## NOW THEREFORE BE IT RESOLVED BY THE CITY COUNCIL FOR THE CITY OF BRYANT, ARKANSAS THAT:

**Section 1.** The Mayor and City Clerk are hereby authorized by the City Council for the City of Bryant, Arkansas to execute the attached Program Agreement for the Bryant Senior Adult Center, (see Exhibit "A") for the purposes stated in such agreement.

Section 2. In the event any title, section, paragraph, item, sentence, clause, phrase, or word of this resolution is declared or adjudged to be invalid or unconstitutional, such declaration or adjudication shall not affect the remaining portions of the resolution which shall remain in full force and effect as if the portion so declared or adjudged invalid or unconstitutional was not originally a part of the resolution.

**Section 3.** All resolutions and other matters in conflict with this resolution are hereby repealed to the extent of any inconsistency.

PASSED AND APPROVED this \_\_\_\_\_ day of \_\_\_\_\_, 2022.

APPROVED:

Allen Scott, Mayor

ATTEST:

Mark Smith, City Clerk

#### Bryant Parks and Recreation Department 2023 Program Agreement

THIS AGREEMENT made and entered into on \_\_\_\_\_\_, 2022 by and between the CITY OF BRYANT PARKS AND RECREATION DEPARTMENT, doing business at 6401 Boone Road, #2, Bryant, Arkansas (hereinafter called "THE CITY"), and Bryant Senior Adult Center, doing business at 6401Boone Road, Number 3, Bryant, Arkansas 72022 (hereinafter called "BSAC").

WITNESSETH WHEREAS, THE CITY owns property at Bishop Park on Boone Road in Bryant, Arkansas, and;

WHEREAS, the use of said property for the purpose of senior adult activities has been considered the best use of this property for recreational purpose to better service the citizens of Bryant, Arkansas;

WHEREAS, THE CITY provides RECREATIONAL facilities in Bryant, and;

WHEREAS, BSAC provides program administration and operations of the senior adult activities in Bryant;

NOW, THEREFORE, in consideration of mutual covenants and promises set forth herein, the parties agree as follows:

THE CITY agrees to grant use of certain areas of the Bryant Community Center as outlined here, and pursuant to the terms contained in the separate contract entered into by the parties hereto, to BSAC for the operation of senior adult activities beginning on January 1, 2023 and ending on December 31, 2023.

The named property will be used by BSAC for special events and services for senior adults on the dates and times listed on the schedules as submitted to the BRYANT PARKS AND RECREATION DEPARTMENT (hereinafter, "the Department") by BSAC.

The general conditions of this program agreement will be:

- 1. BSAC will operate programs in accordance with nondiscrimination requirements of Title VI of the 1964 Civil Rights Act.
- 2. It is agreed that the program for which this agreement is written must be made available to the general public to join and participate in. It is also agreed that the party sponsoring any community recreation program will furnish and supply all expendable materials necessary for conducting the program.
- 3. It is further agreed that program personnel must adhere to all provisions of the Americans with Disabilities Act (ADA) that apply to a particular program.

- 4. Program personnel and participants agree to abide by all Federal, State, and Local laws in addition to all applicable policies of THE CITY.
- 5. It is understood that THE CITY will not be liable for any injuries incurred by participants who are participating in activities on or in THE CITY facility. BSAC shall indemnify and hold, the City of Bryant, its Departments, and all of its employees and officials harmless against losses, claims, causes of action, and liabilities on account of damage to property or injury to or death of persons arising out of negligent acts by BSAC, its agents, employees, or program participants.
- 6. It is agreed that the named facility, area, or property may not be assigned, subleased, rented, reserved or loaned to any other group, business, individual, or entity by BSAC without prior approval by THE CITY. No alterations, changes, or modifications to change the intended use may be made to facilities by BSAC, without first receiving written approval from THE CITY. BSAC must submit a detailed request in writing to the Department.
- 7. BSAC assumes full responsibility and liability for damage caused by participants of their programs. Any damage caused will be fixed by BSAC. If the repair is neglected for a long period of time, as determined solely by THE CITY, THE CITY will make the necessary repairs and bill BSAC.
- 8. BSAC must inspect facilities prior to each use. If damage is discovered to equipment or the facility that poses an immediate hazard or danger then BSAC must immediately notify the Department. Damaged equipment or facility that does not pose a danger or hazard should be discussed with the Department. BSAC must report any vandalism or theft to the Department within 24 (twenty-four) hours or next business day.
- 9. BSAC agrees to provide the Department with a schedule of any dates their participants will be at the named site. This schedule must include times and dates of the following: daily use, special events, work dates, etc. Dates and times must not conflict with the Community Center schedule.

Normal operation hours for the Department are: 8:00 AM – 5:00 PM Monday – Friday

Hours of the Bryant Community Center are: 6:00 AM - 8:00 PM Monday – Friday 8:00 AM – 6:00 PM Saturday 12:00 NOON – 6:00 PM Sunday

10. Two keys will be given to the Director of the BSAC. Duplicate keys shall only be given to responsible staff.

- 11. If requested by the Bryant Parks and Recreation Committee, BSAC agrees to provide a financial statement of the program(s) that this program agreement is written for if requested in writing separately of this agreement.
- 12. BSAC agrees to return this agreement signed by the appropriate persons, and any and all additional requested material.
- 13. BSAC agrees to provide a list of any bulk chemicals used and/or stored at the facility during their program agreement. This list must include a MSDS for each chemical listed and BSAC must insure that each chemical is properly stored according to MSDS specifications. The Department must be made aware of the intention to use any form of chemical prior to its use or storage in the facility.
- 14. The DEPARTMENT reserves the right to utilize the facility outside of the BSAC hours of operation and programming. During these hours the DEPARTMENT will be allowed to use BSAC tables and chairs. The DEPARTMENT will prepare the space for normal BSAC programing after utilizing the space.

15. Additional conditions to be agreed upon not previously listed:

A. BSAC will control all litter by picking up litter their program creates. The litter must be placed in the proper receptacle by BSAC and then be removed on a regular basis by a contracted trash service. If excessive litter must be picked up after 24 hours of the program by THE CITY, BSAC will be charged \$10 for each individual man hour worked.

B. BSAC will provide proper insurance for the programs they will be operating on city property. BSAC understands that their program participants are in no way covered by insurance by THE CITY. Proof of insurance shall be provided to THE CITY upon request.

C. BSAC are responsible for payment of all utilities (for budgetary purposes the utilities cost shall stay at the current level that the BSAC is using at their previous facility).

D. BSAC must contact the Department prior to any digging in the park area. The extensive underground wiring must be marked by the Department and One Call before any digging can begin. If this procedure is not followed and as a result any lines in the park are damaged, BSAC will be responsible to pay for the cost of any and all repairs to the damaged lines.

E. Bishop Park plans to be an Arkansas Parks and Tourism Department Grant Park and all APTD Guidelines must be followed for improvements, preparations, etc. for special events and must be approved by the Director of the Department after approval from the Department of Parks and Tourism, prior to any alteration of the park.

F. BSAC will submit contact person(s) for after-business-hour emergencies. List responsibility of the person submitted.

- G. At the request of CITY, BSAC will remove all their equipment at the completion of this agreement period.
- H. BSAC will insure that their employees or participants do not attempt to operate equipment belonging to THE CITY.

Other specific agreements or assurance:

Permanent improvements to facilities and fields will become property of THE CITY. Permanent fixtures include, but are not limited to all: concrete work, fences, underground installations, sprinkler heads, structural work, lighting fixtures, etc.

Non-permanent improvements will be retained by BSAC and include: appliances, equipment, concession equipment, portable buildings, and etc... which were purchased by BSAC.

For Annual Programs-

A program agreement must be signed annually in order to guarantee use of a facility or area. The signing of such agreement in no way binds the Parks and Recreation Department to notify BSAC of the need for a program agreement in the future. The responsibility to obtain an agreement to secure use of a particular facility and/or area for a specific time remains with the organization, group, or person wishing to use Parks and Recreation owned facilities and/or properties.

Bryant Parks and Recreation Department reserves the right to amend this agreement when it deems it necessary. BSAC may amend this agreement by the mutual assent of both parties. If this agreement is amended, it will be written and signed by both parties, and attached to this original agreement.

IN WITNESS WHEREOF the parties hereto have caused this Agreement to be executed in their behalf and supersede any and/or all previous agreements, contracts, or leases.

Dated this \_\_\_\_\_ day of \_\_\_\_\_\_, 2022. City of Bryant,

A municipal Corporation, First Party, \_\_\_\_\_, Mayor Allen Scott

Bryant Senior Adult Center, Second Party,

\_\_\_\_\_, Executive Director

THIS AGREEMENT made and entered into on \_\_\_\_ day of \_\_\_\_\_, 2022, by and between the CITY OF BRYANT, doing business at 210 S.W. 3rd Bryant Arkansas, 72022 (hereinafter called "THE CITY"), and Bryant Senior Adult Center Council, doing business at 6401Boone Road, Number 3, Bryant, Arkansas 72022 (hereinafter called "BSACC").

#### WITNESSETH

WHEREAS, THE CITY maintains property at Bishop Park Aquatic Center in Bryant, Arkansas (Hereinafter referred to as "Facilities"); and

WHEREAS, the use of said Facilities for the purpose of the BSACC has been considered the best use of this property for recreational purposes and to better service the citizens of Bryant, Arkansas.

WHEREAS, THE PARTIES agree that additional funding is necessary to support the Bryant Senior Adult Center's operations at the Bishop Park Community Facilities.

WHEREAS, THE CITY has authorized the payment of thirty-thousand dollars (\$30,000.00) to be paid from CITY's General Account to support and provide additional funding to BSACC to further their mission of supporting the activities at the Facilities.

WHEREAS, BSACC agrees to accept the funding authorized by the CITY in exchange for assurances that such funding will be utilized solely at the Facilities and to further the programs, mission, purposes, and activities at the Facilities and within the City of Bryant, Arkansas.

NOW, THEREFORE, in consideration of mutual covenants and promises set forth herein, the parties agree as follows:

THE CITY will pay to BSACC thirty-thousand dollars (\$30,000.00) for fiscal year 2023 to further the programs, mission, purposes, and activities of BSACC at the Facilities and within the City of Bryant, Arkansas. The City will remit \$7,500 quarterly.

BSACC will provide written documentation when requested by THE CITY showing the expenditures paid directly by BSACC to further the activities, programs and mission of BSACC at the Bryant Facilities and within the City of Bryant, Arkansas.

BSACC will provide a final accounting of the expenditures, payments, reimbursements or otherwise paid by it from the funds provided by the CITY herein.

BSACC assures and agrees that all expenditures authorized by it from the monies provided by the CITY will be used solely for the activities, programs, expenses and mission at the Facilities in Bryant and within the City of Bryant.

IN WITNESS WHEREOF the parties hereto have caused this Agreement to be executed in their behalf on BSACC.

\_\_\_\_\_,

CITY OF BRYANT,

Allen Scott, Mayor

Attest:

Mark Smith, City Clerk

Recipient Organization,

Bryant Senior Adult Center Council

Dated this \_\_\_\_\_ day of \_\_\_\_\_, 2022

#### ORDINANCE No. 2022 - \_\_\_\_

#### AN ORDINANCE AUTHORIZING A CONTRACT FOR SERVICES WITH THE BRYANT SENIOR ADULT CENTER COUNCIL; WAIVING COMPETITIVE BIDDING; DECLARING AN EMERGENCY; AND FOR OTHER PURPOSES.

**WHEREAS,** The City Council has previously appropriated funds for recreational activities within the City; and

**WHEREAS,** the Bryant Senior Adult Center Council of Bryant is an Arkansas nonprofit corporation created for the purpose of providing recreational activities; and

**WHEREAS,** the Bryant Senior Adult Center Council of Bryant is in a unique position to assist in the provision such activities on behalf of the City of Bryant; and

**WHEREAS,** Ark. Code Ann. §§ 14-47-138 and 14-58-303 provide that the City may, by ordinance, waive the requirements of competitive bidding in exceptional situations where such procedure is found to be not feasible or practicable.

**NOW, THEREFORE, BE IT ORDAINED** by the City Council of the City of Bryant Arkansas:

#### Section 1. Authority To Execute Contract

The Council hereby approves a contract between the City of Bryant Arkansas and the Bryant Senior Adult Center Council of Bryant in the amount of \$30,000 to provide public recreational services, in addition to those enumerated in and provided in consideration for the contract for use of the Bishop Park facilities, for the seniors of Bryant during the 2023 calendar year. The Mayor is hereby authorized to enter into a "Contract for Services" with the Bryant Senior Adult Center Council of Bryant, wherein the Council agrees to provide certain recreational activities on behalf of the City of Bryant, Arkansas during 2023, in exchange for, *inter alia*, payment in the amount of \$30,000, payable in the manner specified in the Contract attached hereto as Exhibit A.

#### Section 2. Waiver of Competitive Bidding

Given the variety of services offered by the Bryant Senior Adult Center Council of Bryant, the City Council for the City of Bryant Arkansas hereby finds that circumstances exist which constitute an exceptional situation where competitive bidding is not feasible or practical and waives the requirements of formal competitive bidding.

#### Section 3. Severability

The provisions of this Ordinance are separable and in the event that any section or part hereof shall be held to be invalid, such invalidity shall not affect the remainder of this Ordinance.

#### Section 4. General Repealer

All ordinances and resolutions and parts thereof in conflict herewith are hereby repealed to the extent of such conflict.

#### Section 5. Emergency Clause

The City Council wishes to avoid any interruption to the services provided by the Bryant Senior Adult Center Council of Bryant and hereby declares an emergency, placing this Ordinance in full force and effect immediately upon its passage and approval.

PASSED and APPROVED this \_\_\_\_\_ day of \_\_\_\_\_, 2022.

Attest:

Mayor, Allen Scott

Mark Smith, City Clerk

#### RESOLUTION NO. 2022-\_\_\_\_

#### A RESOLUTION TO NAME THE COURTS AT WILBUR D. MILLS PARK LOCATED AT 1003 MILLS PARK ROAD IN BRYANT, AR TO THE JOYCE BOSWELL COURTS AT MILLS PARK

**WHEREAS**, Restoration of the tennis and pickle pall courts are being designed at Wilbur D. Mills Park located at 1003 Mills Park Road in Bryant, AR;

WHEREAS, Joyce Boswell has been a resident of Bryant for 83 years and has been a passionate and active member of the community; and;

WHEREAS, Joyce Boswell served on the Parks Committee for many years and is now a Member Emeritus; and;

**WHEREAS**, Joyce Boswell has made a significant impact in Bryant and has been instrumental in building the parks system; and;

**NOW, THEREFORE, BE IT RESOLVED** by the City Council of the City of Bryant, Arkansas:

The City of Bryant hereby names the courts at Wilbur D. Mills Park to The Joyce Boswell Courts at Mills Park.

PASSED AND APPROVED this \_\_\_\_\_ day of December, 2022.

**APPROVED:** 


Allen E. Scott, Mayor

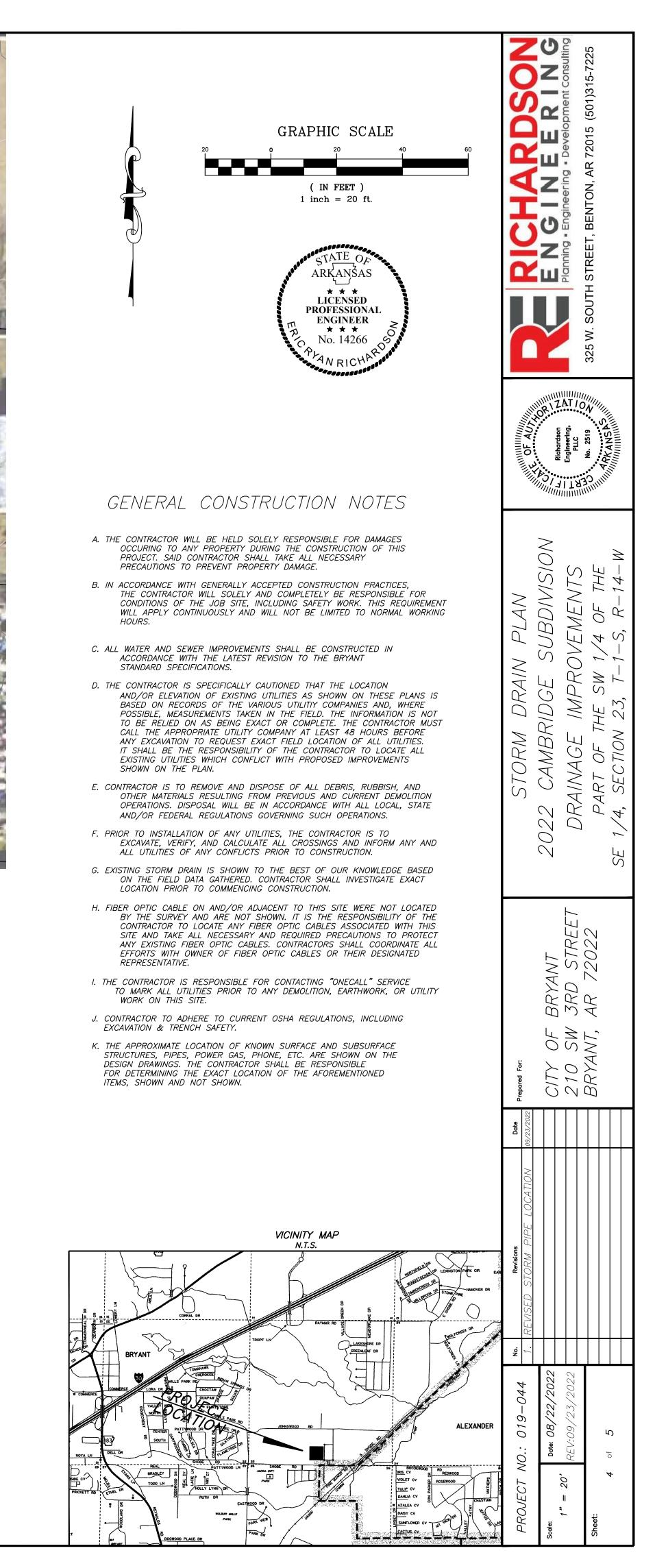
ATTEST:

Mark Smith, City Clerk



## PROPOSED STORM DRAIN PROFILE





#### **BID FORM Cambridge Storm Drain Relocate** Bryant, Arkansas September 2022

TEM NO.	DESCRIPTION	QTY UNIT	UNIT PRICE	AMOUNT
	DEMO	22222000	God	7970
1.	Demo Existing 36" CPM Culvert	40 lf	10	5/10
	Demo Existing 18" CPM Culvert	92 lf	384	3476
	Demo Existing Area Drain	2 ea	600 -	12000
	Plug Existing 36" CPM Culvert	1 ea .	500	6010 2
	Fill Existing 36" CMP w/ Flowable Fill	42 cy	210 = 1	8020 2
	<ul> <li>A second statement of the second statemen</li></ul>		A	17 936
	TOTAL (DEMO)			11, 100
	DRAINAGE		12000 ac	13600
	Concrete Area Drain (7' Diameter)	2 ea	0000	12,000
	Concrete Area Drain (7' Diameter) (Doghouse)	1 ea	6000°	6000
	Concrete Junciton Box (7' Diameter)	1 ea	8800°	0000
	Install 51" x 31" RCP, Complete	307 lf	Q	20,060
	Install 24" ADS N-12, Complete	15 lf	-75	_610
•	Install 24" ADS N-12 FES, Complete	1 ea	300	28420
	Connect to Existing Discharge Structure	32 lf	100	20000
	Concrete Raod Repair	32 lf	150 S1)a	1300
	Concrete Sidewalk Repair	4 lf	7,7,00	2510
0.	Relocate Existing Water Meter	2 ea	A. C. H.	200
	TOTAL (DRAINAGE)		A.	59501
tine nine te districte	TOTAL (DIGHNAGE)		St r	77 4:21
		PROJECT TOTAL	, 17	+ 101
			Λ	
	actor agrees to construct this Project	141	-/)	11 0
n acc	cordance with the project design documents,	1 Joed	Ka -	11- 21
and n	neet all required Specifications.	And	Mm	11
		Contractor's Authorized	Representative	Date
*Cont	ractor shall provide warranty for	A+M	) 11	ſ
mater	ials and workmanship for the period of	Company Name	h	2

materials and workmanship for the period of one (1) year.

**Company Name** 

#### ORDINANCE NO. 2022 - \_\_\_\_\_

#### AN ORDINANCE TO WAIVE THE COMPETITIVE BIDDING PROCESS FOR REPAIR/INSTALLATION OF A REPLACEMENT STORM DRAIN SYSTEM WITHIN THE CAMBRIDGE SUBDIVISION

**WHEREAS**, there exists drainage issues within the Cambridge Place Subdivision ("Cambridge") such that several homes (3-5) periodically flood and that these homes become inhabitable; and

**WHEREAS**, there is currently a development ("Autumn Hills") that is under construction "upstream" of Cambridge that will have a stormwater outfall that will enter Cambridge near the areas of worst flooding; and

**WHEREAS**, the Developer of Autumn Hills has worked with the City of Bryant ("City") to alleviate stormwater runoff volumetric rates to even below the Pre-Development conditions such that they are constructing a stormwater collection and detention system that exceeds the City's stormwater requirements at no cost to the City; and

**WHEREAS**, the construction of the stormwater outfall from Autumn Hills will require the connection and improvement of the drainage system within Cambridge; and

**WHEREAS**, the City desires to enter into a Cost Sharing agreement with the Developer of Autumn Hills to include improvements to the existing drainage system within Cambridge,

## NOW, THEREFORE, BE IT ORDAINED BY THE CITY COUNCIL OF THE CITY OF BRYANT, SALINE COUNTY, ARKANSAS:

**Section 1**. Pursuant to Arkansas Code Annotated Section 14-58-303, the City of Bryant City Council makes the finding that exceptional circumstances exist and the bidding process is hereby deemed not feasible or practical.

**Section 2.** The City Council waives competitive bidding relating to the installation and repair of a portion of the Cambridge stormwater system. The City of Bryant City Council has determined that it is necessary to waive competitive bidding.

**Section 3.** The Mayor is authorized to execute all contracts necessary to complete the portion of the Cambridge drainage improvement project as presented in Exhibit 1. The Cost Sharing portion of the project is an estimated cost of the project, including taxes and insurance is \$77,437.00, as presented in Exhibit 2.

**Section 4.** The Mayor is authorized to execute all contracts to secure the improvements up to the amount contained in this ordinance. The contract is D&D Homes, LLC, P.O Box 1065 Bryant, AR 72089. In addition, the Mayor and the City Attorney are authorized to finalize all negotiations relating to execute the contract.

**Section 5.** If, for any reason, any portion of this ordinance is held to be invalid, such invalidity shall in no way affect the remaining portions thereof, which are valid, but such valid portions shall be and remain in full force and effect.

Section 6. All ordinances or parts of ordinances in conflict herewith are hereby repealed.

**Section 7. Emergency Clause**. This is an exceptional situation and expiration date of the quote is quickly approaching. It is in the best interest of the personnel of the City of Bryant and Citizens of the City of Bryant, Saline County, Arkansas, that an Emergency is Declared; and this Ordinance shall be effective from and after its date of passage.

PASSED AND APPROVED this \_\_\_\_\_\_ day of December, 2022

Allen E. Scott, Mayor

ATTEST:

Approved as to Form:

Mark Smith, City Clerk

Ashley Clancy, City Attorney

#### RESOLUTION NO. 2022 -

#### RESOLUTION APPROVING EXPENSES ASSOCIATED WITH PROPERTY CLEAN UP UNDER ORDINANCE NO.: 2012-30

**WHEREAS**, the City of Bryant enacted Ordinance No. 2012-30 for the purpose of establishing procedures and processes to clean up unsightly and unsanitary conditions of real property;

**WHEREAS**, the City of Bryant has certain properties located within its corporate limits that are in need of clearance of unsightly and unsanitary conditions;

WHEREAS, the City of Bryant Code enforcement has taken all steps required under Ordinances and State Law to provide notice to interested parties to certain real property that is unsightly and unsanitary, and has provided sufficient notice of Hearing before the City Council; and

**WHEREAS,** the City of Bryant has taken steps to remedy the below listed properties of their unsightly and unsanitary conditions, and in so doing has incurred certain expenses that are hereby affirmed as true and correct expenses incurred by the City of Bryant associated with each below listed property.

WHEREAS, notice of a public hearing was provided to interested parties in the below listed properties, such hearing being held on December 13, 2022 that the regularly scheduled City Council Meeting, and the City Council finds that the procedural requirements have been met, the property owners given the appropriate opportunity to remedy the locations, and therefore finds that the costs identified herein were incurred by the City to remediate the unsightly and unsanitary conditions and therefore Directs that the appropriate steps be taken to list these amounts owed to the City of Bryant as a lien on the below listed properties.

## NOW, THEREFORE, BE IT RESOLVED BY THE CITY COUNCIL OF THE CITY OF BRYANT, ARKANSAS:

**SECTION 1.** The City of Bryant confirms the City incurred the following expenses for each described property or address provided herein below:

Property address, or legal description Gayla Goshien	Cost of Cleanup	Date Performed
840-05044-000		
411 SW 4TH	\$547.50	10/20/2022

**SECTION 2.** The City of Bryant, through its City Council confirms that the above listed expenses were incurred on the dates provided in service of cleaning unsightly and unsanitary properties located within the City of Bryant's corporate limits.

**SECTION 3.** The City of Bryant desires to place a lien on the above listed properties for the work and expenses incurred in correcting the unsightly and unsanitary conditions thereon.

**SECTION 4.** The City of Bryant seeks to have the affirmed lien amount approved herein pursued by filing a lien with the County Tax Collector plus Ten percent (10%) penalty or via foreclosure in the Circuit Court of Saline County.

**SECTION 5.** Any resolution, resolution section, policy or directive in conflict with this Resolution is repealed or amended to reflect and achieve the purposes stated herein.

#### PASSED AND APPROVED this \_\_\_\_\_ day of December 13, 2022

ATTEST:

APPROVED:

Mark Smith, City Clerk

Allen Scott, Mayor

# ORDINANCE NUMBER 2022-\_\_\_

AN ORDINANCE AMENDING THE SIGN CODE ORDINANCE 2012-29 OF THE CITY OF BRYANT.

WHEREAS, the City of Bryant established the Bryant Sign Regulations under Ordinance 2012-29 dated September 27,2012; and

WHEREAS, the City of Bryant Arkansas desires to promote beautification efforts and promote the use of signs in the city which are safe, aesthetically pleasing, compatible with their surroundings and legible in circumstances in which they are seen; and

WHEREAS, the City of Bryant recognizes the need for a well-maintained and attractive physical appearance of the community and the need for adequate business identification for the conduct of competitive commerce; and

WHEREAS, the Bryant Planning Commission has prepared new regulations to implement the needed changes to the Sign Regulations; and

WHEREAS, the Planning Commission of the City of Bryant, Arkansas conducted a duly advertised public hearing concerning the proposed regulations, subsequent to which they credited the proposed regulation to the City Council for its adoption.

# NOW, THEREFORE, BE IT ORDIANED BY THE CITY COUNCIL OF THE CITY OF BRYANT ARKANSAS:

#### Section 1. Adoption

The City of Bryant does hereby adopt the attached sections of the Sign Regulations of the City of Bryant shall be amended by reference as a technical code amendment pursuant to A.C.A. 14-55-207.

#### Section 2. Codification

The City of Bryant City Council does hereby direct the Planning and Community Development Director to codify and organize these adopted sections.

#### Section 3. General Repealer

All laws, ordinances, resolutions, or parts of the same, which are inconsistent or in conflict with the provisions of this Ordinance, are hereby repealed to the extent of such inconsistency or conflict.

#### Section 4. Severability

Should any title, section, paragraph, item, sentence, clause, or phrase of this Ordinance be declared or adjudged invalid or unlawful by a court of competent jurisdiction, such declaration or adjudication shall not affect the remaining portions of the Ordinance which shall remain in full force and effect as if the portion so declared or adjudged or unconstitutional was not originally a part of the Ordinance.

PASSED AND APPROVED this \_\_\_\_\_ day of December, 2022.

Approved: \_

Mayor Allen E. Scott

Attest: \_\_\_\_\_

Mark Smith, City Clerk

#### Section One: Purpose and Scope

- 1.01 Intent, Scope, and Applicability
- 1.02 Purpose
- 1.03 Authority

#### **Section Two: General Provisions**

- 2.01 General
- 2.02 Signs Prohibited
- 2.03 Permit Requirement and Application
- 2.04 Signs Not Requiring Permits

#### Section Three: Policies, Rules of Interpretation, and Standards

- 3.01 Message Neutrality
- 3.02 On-Premise/Off-Premise Distinction
- 3.03 Sign Area Measurement
- 3.04 Height
- 3.05 Setback Requirements
- 3.06 Lighting
- 3.07 Changeable Copy
- 3.08 Sign Projections from Buildings
- 3.09 Sign Similarity to Official Signs
- 3.10 Obstruction of Vision
- 3.11 Interference with Utilities
- 3.12 Maintenance Standards
- 3.13 Abandonment

#### Section Four: Specific Requirements by Sign Type and Zoning District

4.01 - Signs Allowed in PUDs or Other Special Districts

- 4.02 Aesthetic Corridors and Interstate Sign Zone
- 4.03 Temporary Sign Table
- 4.04 Sign Table
- 4.05 Signs in Airport Industrial District

#### Section Five: Non-Conforming Signs

5.01 – Determination of Legal Nonconformity

## 5.02 – Loss of Legal Nonconforming Status

#### Section Six: Administration and Enforcement

- 6.01 Administrative Official
- 6.02 Variances
- 6.03 Alternative Signage Plans
- 6.04 Violations
- 6.05 Removal of Signs by the Administrative Official
- 6.06 Penalties

#### Section Seven: Conflict, Severability and Effective Date

- 7.01 Conflict
- 7.02 Severability
- 7.03 Effective Date

### I. Section One: Purpose and Scope

#### 1.01 – Intent, Scope, and Applicability

The scope of this Ordinance shall be to regulate signs intended to be viewed from any vehicular or pedestrian public right-of-way or public/private fire apparatus road. These regulations are intended to regulate signs in a manner that balances the right of free speech through sign display against the competing public and governmental interests in community aesthetics, safety, prevention of sign clutter and visual pollution, and other negative effects associated with excessive and/or improper signage.

These regulations shall be supplemented by additional ordinances and regulations established by the City of Bryant including the: Heart of Bryant Area Development Code and any other applicable ordinances as may be established. In the event of a conflict between these regulations and others, the most stringent regulations shall apply.

#### 1.02 - Purpose

Signs are an important and necessary means of communication. When properly regulated, signs can serve as a great economic and aesthetic asset. This Article provides standards for the installation and maintenance of signs. All signs shall be installed and maintained in accordance with this Article, as applicable. The general purpose of these standards is to promote, preserve, and protect the health, safety, general welfare, convenience, and enjoyment of the public as well as to prevent the degradation of the aesthetic quality of Bryant, and to achieve the following:

#### A. Safety

To promote the safety of persons and property by providing that signs:

- 1. Do not create a hazard due to collapse, fire, collision, decay, abandonment, or other safety considerations;
- 2. Do not obstruct firefighting, police, and private security surveillance;
- 3. Do not create traffic hazards by confusing or distracting motorists;
- 4. Do not impair the motorist's ability to see pedestrians, obstacles, other vehicles, or to read traffic signs and signals;
- 5. Do not cause hazardous or unsafe driving conditions for motorists due to their lighting or visual motion; and,
- 6. Do not otherwise interfere with or detract from the safety of persons or property.

#### B. Communications Efficiency

To promote the efficient transfer of information in sign messages providing that:

- 1. Customers and other persons may identify and locate a business, establishment, or service;
- 2. No person or group is arbitrarily denied the use of the sight lines from the public right-of-way for communication purposes; and,
- 3. The messages in signs may otherwise be communicated efficiently.

C. Landscape Quality and Preservation

To protect the public welfare and to enhance the appearance and economy of the city, by providing signs that:

- 1. Do not unreasonably interfere with scenic views;
- 2. Do not create a nuisance to persons using the public rights-of-way;
- 3. Do not constitute a nuisance to occupancy of adjacent property by their brightness, light glare and reflection, size, height, movement, or visual movement;
- 4. Are not detrimental to land or property values;
- 5. Do not overwhelm people by the number of messages presented, and do not interfere with the exercise of freedom of choice to observe or ignore said messages, according to the observer's purpose;
- 6. Do not create or worsen visual clutter or visual blight;
- 7. Do not cover or blanket any prominent view of a structure or façade of historical or architectural significance;
- 8. Do not obstruct views of users of adjacent buildings to side yards, front yards, or to open space;
- 9. Are compatible with the fabric of existing neighborhoods and do not impose a foreign or inharmonious element to an existing skyline;
- 10. Contribute to the special character of particular areas or districts within the city, helping the observer to understand the city and be oriented within it;
- 11. Protect and preserve a quality landscape in the city; and
- 12. Otherwise enhance the appearance and economy of the city.

#### 1.03 - Authority

This Ordinance is adopted under the authority conferred on the City of Bryant by the General Assembly of the State of Arkansas by the A.C.A. § 14-56-401 through § 14-56-426.

#### II. Section Two: General Provisions

#### 2.01 - General

It shall be illegal for a person or entity to install, place, modify, move, or maintain a sign within the City of Bryant except in accordance with the regulations of this Ordinance. These regulations establish the minimum standards for the installation, construction, and maintenance of signage. The number and area of signs as outlined in these regulations are intended to be maximum standards. These regulations shall not apply to any signage which is not directly viewable from a public street, alley, trail, or publicly accessible fire-apparatus road. Signs shall only be permitted upon lots/parcels or buildings which are not vacant and occupied by a conforming or nonconforming primary use.

#### 2.02 - Signs Prohibited - The following types of signs are prohibited in all districts:

- A. Abandoned signs.
- B. Signs imitating or resembling official traffic or government signs or signals.
- C. Signs imitating warning signals.
- D. Signs within Right-of-Way. No sign whatsoever, whether temporary or permanent, except erected by an official governmental agency is permitted within any street or highway right-of-way or City of Bryant public easement.

- E. No signs may be painted on or attached to trees, rocks, or other natural formations, fence posts, utility poles, public benches, streetlights, or building roofs.
- F. Portable signs. A portable sign is any sign designed to be moved easily and not permanently affixed to the ground or to a structure or building.
- G. Off-premise/off-site signs, except as permitted by Bryant Billboard Ordinance No. 2006-42.
- H. Signs that are mounted, attached, or painted on trailers, boats or vehicles when parked to be used as additional signage on or near a business premises; and similar signs.
  - 1. No vehicle or trailer with advertising message mounted or painted thereon may be parked continuously for more than fifteen (15) consecutive calendar days in any zoning district, so that it becomes an advertising sign.
  - 2. Exception Such vehicles or trailers parked on active construction sites or within a commercial zoning district with an approved temporary business permit for the vehicle or trailer are exempt from this regulation.

#### 2.03 – Permit Requirement and Application

Except where explicitly exempted from permitting requirements by this Ordinance, no sign may be erected, transferred, rebuilt, changed, or structurally altered unless a permit has been issued by the Administrative Official or his/her designee. Addition or modification of illumination of any existing sign which changes the form or intensity of the sign's lighting shall require a sign permit.

Maintenance of existing signs, including change of copy, painting of support structures, and same for same exchange of lighting elements shall not require a sign permit. Sign design changes or structural alteration of a sign or sign support structure shall not be considered maintenance.

#### A. Applications

Application for a sign permit shall be made by means provided by the City of Bryant and shall contain at least the following:

- 1. Applicant Information. Name and address of the applicant and/or contractor.
- 2. Location Information. Street address and/or location of the property where the signage will be located.
- 3. Property Owner/Authorized Agent. Name and address of the property owner of the sign location along with proof the applicant is an authorized agent of the property owner, if the applicant is not the property owner.
- 4. Scaled Site Plan. A scaled site plan showing the location(s) of the signage on the property or building and showing street right-of-way, property lines, and easements as well as relationship to major site features such as buildings, parking, etc. For wall signs, provide dimension of walls and all walls signs (including windows) on the affected building elevation(s).
- 5. Scaled Sign Drawing. A scaled drawing(s) of the signage showing the design and including dimensions of the sign height, area, design, content, and dimensions of the sign as well as the design and dimensions of any measures used to support the sign or used to affix the sign to a wall, window or the ground.
- 6. Materials List and Illumination Design. Indication of materials used for the signage along with details/design on how the sign will be illuminated.

- 7. Sign Calculations. Computation of the total sign area, the area of each individual sign, the height of each sign, and the total number and size of existing and proposed signs on the site or structure.
- 8. Structural Plans. Structural design plans developed by a licensed professional engineer shall be required for any sign with a support structure exceeding twenty (20) feet tall.
- 9. Other Information. Other information as required by the Administrative Official or his/her designee that is reasonably necessary to demonstrate compliance with these regulations.

#### B. Application Approval and Issuance

The Administrative Official or his/her designee shall be charged with review of all sign permit applications based upon provisions of this Ordinance and other applicable regulations. Review shall be completed within thirty (30) days from receipt of the completed application, including all fees. A decision must be rendered to approve, deny, or provide notice of deficiencies in the application by the end of this thirty (30) day review period. A notice of deficiencies in the application will be provided in writing to the applicant. Any application which is amended or corrected within sixty (60) days of receipt of a notice of deficiencies in the application shall not be charged an additional sign review fee. An application shall only be approved when full compliance of the application with these regulations is demonstrated. False statements or misrepresentations of facts in the application may constitute grounds for denial of an application. For any application which is denied, a written explanation of denial will be provided to the applicant upon request.

#### <u>C. Fee</u>

Fees shall be submitted and paid prior to review of the application. All fees are non-refundable. The fee shall be set in accordance with a schedule of fees adopted by the City Council. If no schedule of fees is adopted, following adoption of these regulations, the fee shall be fifty dollars (\$50) per sign. Unpermitted work completed prior to approval of a sign permit shall be assessed a one-hundred fifty-dollar (\$150) fee payable prior to issuance of a sign permit for any subsequent work. All fees shall be in addition to any applicable state trade fees.

#### D. Inspection and Expiration

The person or contractor completing the work covered under the permit shall notify the Administrative Official or his/her designee after completion of work. A final inspection, in addition to any footing or electrical inspections, shall be required to confirm compliance with the terms of the sign permit. All work covered under a sign permit shall be completed within twelve (12) months of the date of issuance of the permit, or the permit shall become void and null. The Administrative Official may revoke any permit or order any sign removed upon notice and for cause as set out in this Ordinance.

**2.04 - Signs Not Requiring Permits** - The following types of signs are exempt from the permit requirements but must be in conformance with all other requirements of the ordinance:

- A. Temporary Signs.
- B. Signs less than two (2) square feet in size that are non-illuminated and attached to a building or structure or supported by a post and arm structure, limited to one (1) per building.

- C. Governmental signs and official public signs, including but not limited to, wayfinding signs, public notice signs, required postings by state/federal/local law, safety signs, danger signs, or traffic signs.
- D. Window signs.
- E. Incidental signs less than four (4) square feet in size.
- F. Markers located at historic sites which are recognized by local, state, or federal authorities.
- G. A-Frame signs.
- H. Signs created by landscaping and comprised only of vegetation.
- I. Handheld signs displaying protected noncommercial messages.

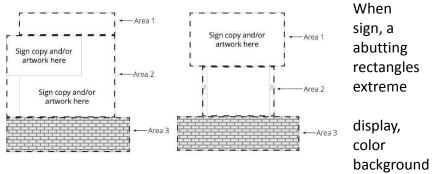
### III. Section Three: Policies, Rules of Interpretation, and Standards

**3.01 – Message Neutrality** - This Ordinance is not intended to regulate signs in a manner that favors commercial speech over noncommercial speech. A noncommercial message may, in whole or in part, substitute a commercial message on any sign, provided all requirements of this Ordinance and other applicable regulations are met. This Ordinance is not intended in any way to regulate the message or content of any form of temporary signage.

**3.02 – On-Premise/Off-Premise Distinction -** The distinction between on-premise and off-premise signage applies only to permanent signage with a commercial message. It does not apply to noncommercial messages or temporary signs.

#### 3.03 – Sign Area Measurement -

calculating the surface area of any maximum of three (3) distinct and "Areas" made up of squares or may be used to encompass the limits of the writing, representation, emblem, or other together with any material or forming an integral part of the



of the display or used to differentiate the sign from the backdrop or structure against which it is placed. The minimum size for an "Area" is one square foot. Calculations shall be based upon measuring the largest sign face. No more than two (2) sign faces shall be permitted. Calculations shall not include the pole support structure for signs exceeding ten (10) feet in height.

**3.04 – Height** - When determining height, the average established ground level beneath the sign shall be used for measurement. Where the elevation of a street curb or sidewalk is higher than the average established ground level, height shall be measured from the elevation of the street curb or sidewalk. Any berm or fill greater than one (1) foot tall placed at the base of the sign shall not be considered the average established ground level.

#### 3.05 - Setback Requirements

- A. No Sign shall be erected or maintained except in conformity with the following setback requirements:
  - 1. Front: Signs shall be set back a minimum of ten (10) feet from back of curb, edge of roadway surface, or street right- of-way, whichever is greater.

- 2. Side: All signs shall be set back a minimum of ten (10) feet from the nearest side property line
- B. Exceptions: The above setback requirements shall not apply to those signs mounted on building walls lawfully sited within the setback space, when such signs otherwise conform to the provisions of this ordinance.
- C. No sign shall block sidewalk, multi-use trail, or pedestrian pathway.

## 3.06 - Lighting

- A. Unless otherwise prohibited by this Ordinance, all signs may be illuminated. No illuminated sign shall be permitted within which faces the front, side, or rear lot lines of any residential lot regardless of zoning district and is located within fifty (50) feet thereof.
- B. Every part of the light source of any illuminated sign shall be concealed from view from vehicular traffic in the public right-of-way or adjacent property. The light shall not travel from the light source directly to vehicular traffic in the public right-of-way or adjacent property, but instead shall be visible only from a reflecting or diffusing surface.
- C. This provision shall not apply to neon tube lighting or electronic message centers operating in accordance with this Ordinance.
- D. Backlit Illuminated Awnings- Unless expressly provided otherwise in this Ordinance, awning signs may be illuminated, including without limitation by backlighting.

**3.07** - Changeable Copy - Unless otherwise specified by this Ordinance, any sign herein allowed may use manual changeable copy or electronic message centers as follows:

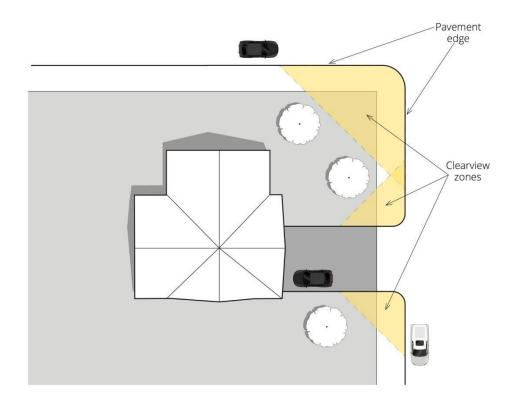
- A. Electronic message centers in C-2 Commercial Zoning Districts may display animation so long as flashing is not utilized.
- B. Electronic message centers are not allowed in any residential zoning district.
- C. All electronic message centers must be equipped with automatic dimming technology which automatically adjusts the sign's brightness in direct correlation with natural ambient light conditions.
- D. No electronic message center shall exceed a brightness level of 0.3 foot candles above ambient light as measured using a foot candle (Lux) meter at a distance set by the industry standard as defined by the Outdoor Advertising Association of America.

**3.08** - **Sign Projections from Buildings** - Signs attached to and wholly supported by a building shall not project more than eight (8) feet from any building and the bottom of such sign shall not be less than ten (10) feet above the sidewalk or fourteen (14) feet above a vehicular right of way and shall not project into the public right- of-way.

**3.09** - **Sign Similarity to Official Signs** - No sign may be placed or designed so as to simulate or interfere with traffic control devices or official highway signs.

**3.10** - **Obstruction of Vision** - No sign or sign landscaping may be installed in a manner to obstruct vision of pedestrian and vehicular traffic at street intersections, driveways, alleys, or publicly accessible fire apparatus roads.

No sign or sign landscaping in excess of two (2) feet in height may be installed in a clear view zone. Clear view zones areas are measured from the point of intersection of lines that extend along the edge of pavement at intersections between streets or publicly accessible fire apparatus roads and another street, another publicly accessible fire apparatus road, driveway, or alley. See clear view zone figure. The measurements for clear view zones shall be as follows:



- A. Street/publicly accessible fire apparatus road to street/publicly accessible fire apparatus road intersections: Thirty (30) feet.
- B. Driveway/alley and street/publicly accessible fire apparatus road: Twenty (20) feet.

**3.11 - Interference with Utilities -** No part of any sign shall be located within or over the designated safety zone of any City of Bryant water, sewer, and drainage easement.

**3.12 – Maintenance Standards** - Every sign, including those specifically exempt from this ordinance in respect to permits and permit fees, and all parts, portions, and materials shall meet these maintenance standards.

- A. All sign(s)/sign support structures and premises surrounding the same shall be maintained in a clean, sanitary condition free and clear of all rubbish and weeds.
- B. All sign(s)/sign support structures shall be kept in compliance with all building and electrical codes, in conformance with the requirements of this Ordinance.
- C. All sign(s)/sign support structures shall be kept free of deterioration, breakage, termite damage, rot, corrosion, rust, or loosening. All paint and materials shall be kept free of cracking, peeling, or fading.

**3.13 – Abandonment** - Abandoned signs shall be required to be removed. For signs which are legally permitted and conforming, removal shall consist of removal of any sign message. Signs which are legally nonconforming or otherwise nonconforming, removal shall consist of total removal of the sign including all sign support structures.

Excluding billboards, a sign shall be considered abandoned when the building or lot/parcel upon which the sign is located is no longer occupied and vacant or actively being marketed for sale or lease for a period of more than ninety (90) consecutive days.

## IV. Section Four: Specific Requirements by Sign Type and Zoning District

**4.01** – **Signs Allowed in Planned Unit Developments or Other Special Districts** - Sign requirements for districts not covered by these regulations including Planned Unit Developments (PUDs) and other forms of special zoning shall be established by the document or regulations created for the development or district. If not established for the development or in the regulations pertaining to the special district, an applicant may petition for the development or district to be treated similarly to one or more of the districts contained in this Ordinance. The Administrative Official shall make a written determination pertaining to the request based on the similarity of the development or district(s) to one or more of the districts in this Ordinance. If the Administrative Official denies the petition, the applicant may request an appeal of a decision of the Administrative Official.

#### 4.02 – Aesthetic Corridors and Interstate Sign Zone

A. <u>Aesthetic Corridors</u>

Freestanding or pole signs that are constructed, removed, destroyed or replaced shall be replaced only with a monument or ground-mounted sign when the building or parcel/lot is located with lot frontage and/or obtains access via driveway or publicly accessible fire apparatus road along the roadways listed below. Such signs shall meet all other regulations.

- 1. Springhill Road
- 2. Hilldale Road
- 3. Bryant Parkway
- 4. Woodland Park
- 5. Springhill Overpass to Woodland Park
- 6. Prickett Road from Woodland Park to Reynolds Road
- 7. Prickett Road
- 8. Boone Road
- 9. Reynolds Road from Mills Park Road, South to City Limits line.
- 10. Mt. Carmel Road
- 11. Brandon Road

#### B. Interstate Sign Zone

- 1. Freestanding or pole signs must be located in C-3 zoning and be 100 feet from the residentially zoned property.
- 2. Freestanding or pole signs within five hundred (500) feet of the centerline of the median of Interstate 30 shall not exceed seventy-five (75) feet in height and two hundred (200) square feet in size.
- 3. Freestanding or pole signs within seven hundred fifty (750) feet of the centerline of the median of Interstate 30 shall not exceed fifty (50) feet in height and one hundred fifty (150) square feet in size.

#### 4.03 – Sign Table

4.03 – 3igii					
Sign Type	Form	Limitations (Where Permitted)	Residential Zoning Districts - R- 1, R-1.S, R-2, R-E, R-M	Residential Zoning District - Multi-Family Development	
Address Sign			P	P	
Address Sign		Max.1 freestanding sign per			
Free Standing Signs		frontage.			
			Р	Р	
			Max. 1 sign per frontage external to the subdivions or neighborhood.	Max. 1 sign per frontage external to the multi-family development.	
	Monument/		Max. Size 48 sq. ft.,		
	Ground-mounted Signs		Max. Height 6 ft.	Maximum Size and Height: 36 sq. ft. each and 6 ft. tall.	
			Setback: May be placed at the property line, provided it does not extend into the clear view zone or easement.		
	Pole Signs		Х	Х	
		*See Section 3.07			
	Changeable Copy (Electronic Message Centers)	See Section 5.07	x	Х	
	Shopping Center Directory Signs		x	×	
Wall- Attached Signs					
		Number allowed: No Limit,			
		provided area requirements are met.			
		(Area includes wall signs, awning signs, under			
	Facade Signs	canopy signs, canopy	Х	х	
		signs, projecting signs, and	~		
		window signs).			
		Other: Allowed on each			
		building elevation for			
		primary/principal buildings.			
		Number allowed: No Limit, provided area requirements			
		are met.			
	Awning Signs		Х	х	
		(Area includes wall signs, awning signs, under			
		canopy signs, canopy			
		signs, projecting signs, and			
		window signs).			
		Number allowed: No Limit, provided area requirements			
		are met.			
	Canopy Signs		Х	х	
		(Area includes wall signs, awning signs, under			
		canopy signs, canopy			
		······································			

		signs, projecting signs, and window signs).		
		Number allowed: No Limit, provided area requirements are met.		
	Window Signs	(Area includes wall signs, awning signs, under canopy signs, canopy signs, projecting signs, and window signs).	x	x
		Number Allowed: 1 per occupancy.		
		Other: May not project more than 8 ft. from the side of the building.		
	Projecting Signs (Blade Signs)	Clearance Requirements: 10 ft. above sidewalk grade and 14 ft. vehicular way grade.	x	x
		(Area includes wall signs, awning signs, under canopy signs, canopy		
		signs, projecting signs, and window signs).		
		Number Allowed: No limit, provided area requirements are met.	Р	Р
Incidental Sign		Maximum Size: 4 sq. ft. per sign, 16 sq. ft. per occupancy.		

## Sign Table Cont.

Residential Zoning District - Non- Residential Use	Office and Quiet Commercial District O-1	Low Intensity Commercial District C-1	General Commercial Zoning District C-2	Outdoor Display Commercial District C-3	
Р	P	Р	Р	Р	
Р	Р	Р	Р	P	
Max. 1 Sign, Maximum Size and Height: 48 sq. ft. and 6 ft.	Max Size 64	Max Size 64	Max. Size 80	Max. Size 96 sq. ft.	
tall,	sq. ft. Max.	sq. ft. Max.	sq. ft. Max.	Max. Height 12 ft.	
Setback: May be placed at the property line, provided it does not extend into the clear view zone or easement.	Height 8 ft.	Height 8 ft.	Height 10 ft.		
Х	Х	Х	Р	Р	
			Maximum Size and Height	Maximum Size and Height	
			Aesthetic Corridor: 80 sq. ft. each and 10 ft. tall.	Aesthetic Corridor: 96 sq. ft. each and 12 ft. tall.	
			All Others: 100 sq. ft. each and 25 ft. tall.	All Others: 120 sq. ft. each and 30 ft. tall.	
Х	Х	Х	P	P	
			Electronic Message Centers: establishments may utilize up to 40% of the sign area or 48 sq. ft., whichever is less.	Electronic Message Centers: establishments may utilize up to 40% of the sign area or 64 sq. ft., whichever is less.	
Х	Х	Р	Р	Р	
		Max. 1 per Coordinated Shopping Center.	Max. 1 per Coordinated Shopping Center.	Max. 1 per Coordinated Shopping Center.	
		Max Height 35 ft.	Max Height 35 ft.	Max Height 35 ft.	
Max. 1 Sign, Max Area: 1 sq. per 1 linear ft of building frontage on elevation where the sign is installed.					
Р	Р	Р	Р	Р	
	Max Area: 1 sq. per 1 linear ft of building frontage on elevation where the sign is installed.	Max Area: 1 sq. per 1 linear ft of building frontage on elevation where the sign is installed.	Max Area: 2 sq. per 1 linear ft of building frontage on elevation where the sign is installed.	Max Area: 2 sq. per 1 linear ft of building frontage on elevation where the sign is installed.	
Р	Р	Р	Р	Р	
	Max Area: 1 sq. per 1 linear ft of building frontage on elevation where the sign is installed.	Max Area: 1 sq. per 1 linear ft of building frontage on elevation where the sign is installed.	Max Area: 2 sq. per 1 linear ft of building frontage on elevation where the sign is installed.	Max Area: 2 sq. per 1 linear ft of building frontage on elevation where the sign is installed.	

Р	D D	D	<b>D</b>	D
II P	Р	Р	Р	Р
	Max Area: 1 sq. per 1	Max Area: 1 sq. per 1	Max Area: 2 sq. per 1 linear	Max Area: 2 sq. per 1 linear ft of
	linear ft of building	linear ft of building	ft of building frontage on	building frontage on elevation
	frontage on elevation	frontage on elevation	elevation where the sign is	where the sign is installed.
	where the sign is installed.	where the sign is	installed.	-
		installed.		
Р	Р	Р	Р	Р
	·	·	·	·
	Max Area: 1 sq. per 1	Max Area: 1 sq. per 1	Max Area: 2 sq. per 1 linear	Max Area: 2 sq. per 1 linear ft of
	linear ft of building	linear ft of building	ft of building frontage on	building frontage on elevation
	frontage on elevation		elevation where the sign is	<b>°</b>
	ů, na stalo		U	where the sign is installed.
where the sign is installed.		where the sign is installed.	installed.	
P	Р	Р	Р	Р
	Max Area: 1 sq. per 1 linear	Max Area: 1 sq. per 1	Max Area: 2 sq. per 1 linear	Max Area: 2 sq. per 1 linear ft of
	ft of building frontage on	linear ft of building frontage	ft of building frontage on	building frontage on elevation
	elevation where the sign is	on elevation where the	elevation where the sign is	where the sign is installed.
	installed.	sign is installed.	installed.	Ĵ
Р	Р	P	Р	Р

## 4.04 – Temporary Sign Table

Sign Type	Form	Limitations (Where Permitted)	Residential Zoning Districts - R-1, R- 1.S, R-2, R-E, R-M	Residential Zoning District - Multi- Family Development	Residential Zoning District - Non- Residential Use	Office and Quiet Commercial District O-1	Low Intensity Commercial District C-1	General Commercial Zoning District C-2	Outdoor Display Commercial District C-3
Temporary Signs									
	Construction Signs	When a building or parcel/lot is under construction or renovation	P Max. 2 per Building or Parcel/Lot, Max. area: 48 sq. ft. each	P Max. 2 per Building or Parcel/Lot, Max. area: 48 sq. ft. each	P Max. 4 per Building or Parcel/Lot, Max. area: 64 sq. ft. each				
	Real-Estate Signs	Number Allowed: 1 per frontage and/or 1 per tenant lease space	P 1 additional sign allowed for no more than 36 hours when the property is open to the public. 6 sq. ft. Max. area, Max Height: 6ft	P 1 additional sign allowed for no more than 36 hours when the property is open to the public. 6 sq. ft. Max. area, Max Height: 6ft	Ρ	Ρ	Ρ	Ρ	Ρ
	Temporary Signs During Election	Display Time Duration: 70 calendar days prior or 7 days following any federal, state, or local election authorized by	Ρ	Ρ	Ρ	Ρ	Ρ	Ρ	Ρ

 	the Celine							
	the Saline County Election							
	Commission and							
	held in the City							
	of Bryant.							
	Number	Р	Р	Р	Р	Р	Р	Р
	Allowed: 1 per							
	frontage.							
	Installation:							
Garage, Yard,	Ground mounted on a							
or Estate Sale	stake or wire							
Signs	frame.							
	indifie.							
	Maximum Size							
	and Height: 6							
	sq. ft. and 4 ft.							
	tall.							
	Time Dunation							
	Time Duration: No more than							
	48 hours.							
	Number	х	х	Р	Р	Р	Р	Р
	Allowed: 1 per	~	~					-
	building.							
A-frame Signs	Maximum Size							
<b>j</b>	anu neight. 0							
	sq. ft. and 3ft. tall.							
	ldii.							
	Must maintain a							
	5 ft. clearance							
	for pedestrians.							
	Number	Х	Х	Р	Р	Р	Р	Р
	Allowed: 1 per							
	building or							
	parcel/lot.							
	Maximum Size							
General	and Height: 32							
Temporary	sq. ft. and 6 ft.							
Signs	tall.							
	Signs such as							
	banners,							
	pennants, and							
	posters are considered							
	temporary							
	signs.							
	signs.							

#### 4.05 - Signs in the Airport Industrial District

Signs in the Airport Industrial District are governed by the regulations established specifically for that district.

### V. Section Five: Non-Conforming Signs

#### 5.01 - Determination of Legal Nonconformity

- A. A nonconforming sign is any permanent sign that was legally established and maintained in compliance with the provisions of all applicable laws in effect at the time of original installation but that does not comply with the provisions of this sign ordinance as of the date this ordinance is adopted.
- B. A nonconforming sign, as defined above, shall be allowed continued use, except that the sign shall not be expanded, moved, or relocated, except in the case of street relocation. A nonconforming sign shall be allowed continued use even if ownership of the property changes.
- **5.02 Loss of Legal Nonconforming Status** A legal nonconforming sign shall lose this designation in the following instances:
  - A. When the sign is intentionally damaged or destroyed or fails to observe the following restrictions in cases of unintentional damage or destruction:
    - 1. If the sign face is unintentionally damaged or destroyed, the face may be replaced. The sign face supporting structure may be temporarily placed on the ground in order to replace the sign face or service the structure.
    - 2. If the structural components of the sign including the face structure is damaged or destroyed, the structure and face may be replaced with a new face and structure not to exceed the size, height or location of the established nonconforming sign.
  - B. When the size of the sign is altered in any way, except toward compliance with this ordinance, it will lose its legal nonconforming status. This does not refer to change of copy, face of the sign, or normal maintenance. Normal maintenance does not include the replacement of structural elements.
  - C. When the sign(s) advertising a building/development contains the majority of the businesses/tenants and the building/development undergoes major redevelopment such as demolition or expansion requiring a building permit. Exceptions:
    - 1. A remodel of an existing building will not cause the loss of legal non- conformity.
    - 2. The construction of an additional building on the same property shall not cause the loss of legal non- conformity.
  - D. When the sign is expanded, moved, or relocated, except in the case of street relocation.

#### 6.01 – Administrative Official

- A. All sign permits shall be issued by the Administrative Official or his/ her designee. The Director of Community Development is the Administrative Official for the purposes of this Ordinance.
- B. The Administrative Official or his/ her designee is empowered, upon presentation of proper credentials, to enter or inspect any building, structure, or premises in the City for the purpose of inspection of a sign and its structural and electrical connections to ensure compliance with all applicable codes and ordinances. Such inspections shall be carried out during business hours unless an emergency exists.

#### 6.02 - Variances

- A. A variance for height, location, type, etc. may be requested. No area variance may be requested.
- B. Requests for sign variances shall be in writing and shall be submitted along with the sign application. Such request shall demonstrate that special conditions or circumstances exist that are not applicable to other lands, structures, or buildings such that a literal interpretation of the ordinance would result in an undue hardship.
- C. The Board of Zoning Adjustment shall review the request to determine if the variance should be granted and may grant or deny the request.
- D. If the Board of Zoning Adjustment denies the variance or takes no action on the request within 30 days following the variance request appearing on its agenda, the variance shall be deemed denied. The applicant may then appeal the decision to the City Council. The appeal must be submitted to the Planning Department no less than thirty( 30) working days from the date of the Planning Commission's decision or the deemed denied date whichever may apply. In order to be placed on the City Council agenda, the appeal must be submitted no less than eleven (11) days prior to the City Council meeting. If the decision is appealed but it is within the 11 days prior to the next City Council meeting, it shall be placed on the following month's regularly scheduled City Council meeting agenda.
- E. A variance may be granted only when the requirements noted above have been met. The Board of Zoning Adjustment or City Council shall grant only the minimum variance required to make possible the variance request, provided that such variance will be in harmony with the general purpose and intent of the ordinance and will not be injurious to the neighborhood or otherwise detrimental to the public welfare.
- F. Fees shall be submitted and paid prior to review of the application. All fees are non-refundable. The fee shall be set in accordance with a schedule of fees adopted by the City Council. If no schedule of fees is adopted, following adoption of these regulations, the fee shall be two hundred fifty dollars (\$250).

- A. An alternative signage plan may be used where impractical situations would result from this Ordinance. Alternative locations, size or quantity may be justified due to topography, utility easements, lot configuration or subdivision (particularly with respect to a shopping center), or location and size of pre-existing development. Also, the proposed use or collection of uses may not be captured by the spirit and intent of this Ordinance, justifying an Alternative Signage Plan. Such plans shall require the approval of the Planning Commission.
- B. Application shall be made in the same manner as prescribed in §203. The application must additionally include a written letter of justification for the request detailing how the application meets the approval criteria. No application may be accepted without inclusion of a letter of justification.
- C. The fee for such applications shall be determined by a fee schedule adopted by the City Council. If no fee schedule is adopted following passage of these regulations, the fee shall be two hundred fifty dollars (\$250).
- D. At least one of the following conditions shall be met in order for an Alternative Signage Plan to be considered for approval:
  - 1. The applicant must show that installation of signage per this Ordinance while meeting other site-specific constraints as listed above would put the site in direct violation of other City Ordinances or State or Federal regulations, under any practical site layout configuration.
  - 2. The use(s) and/or architectural elements proposed for the site (as already approved by the Planning Department) are such that a standard sign plan under this Article would be considered not in keeping with the code and fail to meet the general purpose of the code outlined in this Ordinance.
  - 3. The sign is at least fifty (50) years old and can be determined to have important historic significance by the Administrative Official as being a historically important place, historically important business or entity, or embodying a design or features of historical importance based upon generally accepted historic preservation professional practice standards.
  - 4. Approval of the Alternative Signage Plan would result in a preferable outcome to the residents of Bryant in contrast to only advancing the property or economic interests of the applicant.

#### 6.04 - Violations

- A. In cases of emergency, the Administrative Official or his/her designee may cause the immediate removal of a dangerous or defective sign without notice. Signs removed in this manner must present a hazard to the public safety as defined in the local building or traffic codes.
- B. In cases of illegal signs placed in the public right- of-way, or if banners or temporary signs become faded, worn or tattered; or have become detached from the structure designed to

support the signage, the Administrative Official or his designee may cause immediate removal of the sign without notification of the owner of the sign.

#### 6.05 - Removal of Signs by the Administrative Official

- A. Signs located within the public right-of-way or which fail to comply with the written orders of removal or repair are subject to removal, the Administrative Official or his designee may order removal of the sign in question. After removal, a notice shall be mailed to the sign owner stating the nature of the work and the date on which it was performed and demanding payment of the costs as certified by the Administrative Official or his designee. Alleged violators shall have sixty (60) days from the date of said notice in which to appeal to the Planning Commission. If the amount specified in the notice is not paid within sixty (60) days of the notice and no appeal to the Planning Commission has been formally lodged, it shall become an assessment upon a lien against the property of the sign owner, and will be certified as an assessment against the property together with a ten percent (10%) penalty for collection in the same manner as the real estate taxes
- B. The owner of the property upon which the sign is located shall be presumed to be the owner of all signs thereon unless documented facts to the contrary are brought to the attention of the Administrative Official or his designee, as in the case of a leased sign. For purposes of removal, the definition of sign shall include all embellishments and structures designed specifically to support the sign.
- C. Removed signs shall be stored at a location designated by the sign Administrative Official or his designee pending return to the owner(s). Signs will be stored in such a manner as to minimize damage to them. The sign Administrative Official or his designee will notify the owner of all removal costs and the procedures for retrieving the removed sign(s).
- D. Temporary signs located within the street right- of-way will be removed without notice and stored for 30 days pending return to owners.

#### 6.06 - Penalties

- A. A violation of this Article shall be deemed a misdemeanor and shall be punishable by fine.
   Fines for a violation shall not be less than fifty dollars (\$50) and no more than two hundred dollars (\$200) per day the violation continues.
- B. If a second offense occurs within twelve (12) months of the prior offense, the fine shall be no less than one hundred dollars (\$100) per day the violation continues.
- C. If a third offense and any subsequent offenses occur within twelve (12) months of the second offense, the fine shall be no less two hundred dollars (\$200) per day the violation continues.

## VII. Section Seven: Conflict, Severability and Effective Date

**7.01 - Conflict** - If any portion of this code is found to be in conflict with any other provisions of any zoning, building, fire, safety, or health ordinance of the City code, the provision which establishes the stricter standard shall prevail.

**7.02** - **Severability** - If any section, subsection, sentence, clause, or phrase of this code or its application to any person or circumstance is held invalid by the decision of any court of competent jurisdiction, the remainder of this code, or the application of the provision to other persons or circumstances is in effect and shall remain in full force and effect.

7.03 - Effective Date - This Code shall take effect and be in force upon the passage of this Ordinance.