

Bryant City Council

Boswell Municipal Complex - City Hall Court Room

210 SW 3rd Street

YouTube: https://www.youtube.com/c/bryantarkansas

Date: April 26, 2022 - Time: 6:30 PM

Invocation

Pledge of Allegiance

Call to Order

Approval of Minutes

- 1. Approval of Minutes Approval of March 29th, 2022 City Council Meeting MInutes.
 - Unapproved Council Meeting Minutes March 292022.pdf

Presentations and Announcements

Director's Report

Public Comments

Old Business

City Attorney

2. Resolution to make Bryant a Pro-Life City - A Resolution Affirming the Commitment of the City of Bryant, Arkansas to Protecting the Unalienable Right of Life of Every Person; and Declaring the City of Bryant, Arkansas to be a Pro-Life City

Resolution sponsored by Council Member RJ Hawk

• Resolution to make Bryant a Pro-Life City.pdf

Community Development

3. Ordinance - Amendment to Boring Specifications - An ordinance to Amend Ordinance No. 2013-04 to Add Sections H, I, J, K, L, M, and N with Emergency Clause.

Requested update to permitting process for boring in City of Bryant Right of Way.

• Ordinance to Amend 2013-04 Sections H-N.pdf

New Business

Finance

4. Monthly Financial Report - 2022 March Year to Date

Presentation and Approval (see attachment) including General Fund Q1 Revenue Review (see attachment)

- 04.13.22 March Ending Financial Report.pdf
- <u>2022 Quarter 1 Revenue.pdf</u>

5. Budget Adjustments - 2022 April Proposed Adjustments

Resolution to Approve Budget Adjustments to the City 2022 Budget (see attachment)

• 04.12.22 Budget Adjusts.pdf

City Attorney

6. Lease Agreement with Bryant Historical Society - Agreement to Lease City Building located at 200 SW 3rd Street

Notice of Intent: The Bryant Historical Society would like to enter into an agreement with the City for the old fire station property. Both city and the Historical Society have agreed on terms.

Bryant Historical Society Lease.pdf

Engineering/Construction

7. Request to Waive Competitive Bidding - An Ordinance to Waive the Competitive Bidding Process for Road Bore and Piping Services to Reconnect Water Main at Hill Farm and Reynolds (HI83) Road, With Emergency Clause

- Ordinance to waive competitive bidding for Hill Farm Reynolds Road Bore.pdf
- Bryant Hill Farm Rd Emergency 8 inch Waterline Relocation Bid Proposal.pdf

Fire Department

8. Open Burning Ordinance - Discussion Only - Review of Proposed Revisions to Current Open Burning Ordinance

Attachment shows proposed revisions

• Open Burning ord suggested Revisions (1).pdf

Human Resources

9. Resolution - Inventory and Acquisition Manager - Resolution regarding an updated position description and compensation plan for a Public Works Inventory and Acquisition Manager

A review of the vacant Inventory Control Coordinator, resulting in an upgraded position with added responsibilities.

- Inventory and Acquisition Manager PW 33392.pdf
- Resolution PW Inventory and Acquisition Manger.pdf

10. Resolution - Water Field Supervisor - A resolution regarding a new position description and compensation plan for a Water Field Supervisor

Absorbing vacant Pumps and Controls Manager to create a new position of Water Field Supervisor.

- Resolution Water Field Supervisor.pdf
- Water Field Supervisor proposed 2022.pdf

Council Comments

Mayor Comments

Adjournments

RESOLUTION NO. 2021-____

A RESOLUTION AFFIRMING THE COMMITMENT OF THE CITY OF BRYANT, ARKANSAS TO PROTECTING THE UNALIENABLE RIGHT OF LIFE OF EVERY PERSON; AND DECLARING THE CITY OF BRYANT, ARKANSAS TO BE A PRO-LIFE CITY

WHEREAS, the Declaration of Independence declares that all men are created equal, and that they are endowed by their Creator with certain unalienable rights, including the right to life, and;

WHEREAS, Amendment 68 to the Arkansas Constitution states that the policy of the State of Arkansas is to protect the life of every unborn child from conception until birth; and;

WHEREAS, it is the duty of state and local governments to protect the unalienable right to life of every person within their respective jurisdictions; and;

WHEREAS, the United States Supreme Court stated in Poelker v. Doe, 432 U.S. 519 (1977), that the United States Constitution does not forbid a municipality, pursuant to democratic processes, from expressing a preference for normal childbirth instead of abortion;

NOW, THEREFORE, BE IT RESOLVED by the City Council of the City of Bryant, Arkansas:

Section 1: It is the policy of the City of Bryant to promote and protect the dignity and humanity of all persons at all stages of life from conception until natural death.

Section 2: The City of Bryant declares itself to be a Pro-Life City.

PASSED AND APPROVED this ______ day of February, 2022.

APPROVED:

Allen E. Scott, Mayor

ATTEST:

City Clerk

ORDINANCE NO.: 2022-___

AN ORDINANCE TO AMEND ORDINANCE No. 2013-04 TO ADD SECTIONS H, I, J, K, L, M, AND N WITH EMERGENCY CLAUSE

WHEREAS, cities of the first class are empowered by Act 186 of 1957, as amended and codified in the Arkansas Code, Annotated(A.C.A) in S 14-56-401, et seq. to adopt and enforce a plan or plans for the coordinated, adjusted, and harmonious development of themselves and their environs; and

WHEREAS, it is necessary for the City to amend the minimum specifications for streets when needed to ensure our standards evolve in a way to have the least amount of traffic and quality reductions of the streets and utilities for our citizens ;

NOW, THEREFORE, BE IT ORDAINED BY THE CITY COUNCIL OF THE CITY OF BRYANT, ARKANSAS:

Section 1: Amendment to Ordinance 2013-04

Ordinance 2013-04 is hereby amended by adding section "Utilities and Utility Crossings" subheadings General sections H, I, J, K, L, M, and N.

Section 2: Provisions Severable

If any provision of this Ordinance or the application thereof to any person or circumstance is held invalid, such invalidity shall not affect the other provisions or applications of this Ordinance which can be given effect without the invalid provision or application, and to this end, the provisions of the Ordinance are hereby declared to be severable.

Section 4: Repealer

All ordinances and resolutions and parts thereof in conflict with the provisions of this Ordinance are hereby repealed to the extent of such conflict.

Section 5: Emergency Declared.

This Ordinance is necessary to preserve the public peace, health, safety and welfare, an emergency is declared to exist and this Ordinance shall be in full force and effect from and after the date of its passage.

PASSED AND APPROVED THIS ____ DAY OF APRIL, BY THE CITY COUNCIL OF BRYANT, ARKANSAS.

Attest:

Allen Scott, Mayor

Mark Smith, City Clerk

H. Permits - A permit shall be issued for a maximum of 1000 linear feet. Permits shall be valid for 6 months from the date of issuance. The contractor shall notify the Streets department locator at least five working days in advance of the anticipated start of construction. A permit shall not be issued to any company, contractor, or subcontractor that is not in good standing with the City; including, but not limited to, is under a stop work order or has unpaid fines or restitution to the City.

I. Yard and Landscaping - All surfaces including lawns, pavements, sidewalks, curbs, berms, and other surfaces disturbed during the construction of this project shall be restored by the contractor to the original or better condition. All restoration, including lawns, pavements, sidewalks, curbs, berms, trees, and shrubs shall be warranted for a period of one year from the acceptance of restoration. It is the City's expectation that restoration shall be completed within no more than 15 days after the completion of construction.

J. Trees - It is the intent that trees shall be preserved. The contractor will be responsible for any claim for damage to trees. Trees needing to be removed require the prior approval of the City.

K. Private Utilities - Privately owned utilities may be located within the City-owned ROW and easements. These improvements include (but are not limited to) sanitary sewer laterals and water services. These private utilities are not located by the City of Bryant, it is the Contractor's responsibility to locate these utilities prior to work being done. The Contractor is responsible for any damage to private utilities and shall begin restoration immediately upon discovery.

L. City Owned Utilities - Any damage to City Utilities shall be reported to the Bryant Public Works Department immediately. Bryant Public Works shall be reimbursed for any and all costs associated with repairing said damages.

M. Stop Work Order - The Director of Public Works, the Director of Community Development or their designees has the authority to issue a stop work order. A stop work order will be issued in the following circumstances:

- a. Working without a permit or with an expired permit.
- b. Disruption of service of private utilities (including but not limited to water, sewer, gas, electrical, and communications) without immediate restoration.
- c. Any violation of this ordinance.
- d. Unsafe working conditions or unsafe site management.

N. Fine - A five hundred (\$500) fine shall be imposed for any company, contractor or subcontractor working after a stop work order has been issued. For every subsequent violation, the fine shall be doubled the price of the previous fine. The Director of Public Works or the Director of Community Development has the authority to issue fines.

Financial Statements March 2022



				9		Reve	some &	enue & Expenditures	endit	ures							
				T	SIL					March 2022						Favorable	
	Annual Budget	YTD Budget	January	February	March	April	May	June	July	August	September	October	November	December	Actual YTD Total	(Unfavorable) Variance	Annual Budget Remaining
Revenues:																	
General	17,171,705	4,292,926	1,332,368	1,266,447	1,428,868	0	0	0	0	0	0	0	0	0	4,027,682	(265,244)	13,144,023
Administration	6,987,736	1,746,934	597,236	540,525	551,446										1,689,208	(57,726)	5,298,528
Community Development	566,120	141,530	71,128	49,843	40,981										161,952	20,422	404,168
Animal Control	629,334	157,334	51,599	51,421	51,251										154,271	(3,063)	475,063
Court	743,420	185,855	27,852	47,909	102,573										178,335	(7,520)	565,085
Parks	2,390,621	597,655	151,482	140,980	174,038										466,500	(131,155)	1,924,121
Fire	3,767,410	941,853	309,288	309,903	311,217										930,408	(11,444)	2,837,002
Police	2,087,064	521,766	123,782	125,865	197,362										447,009	(74,757)	1,640,055
Total Revenues	17,171,705	4,292,926	1,332,368	1,266,447	1,428,868										4,027,682	(265,244)	13,144,023
Expenditures:																	
General	18,798,749	4,699,687	1,644,663	1,232,238	1,319,114	¢	e				ï	2		D.	4,196,015	503,673	14,602,734
Administration	1,217,507	304,377	69,286	109,732	81,308										260,327	44,050	957,180
Community Development	814,717	203,679	67,412	45,956	40,531										153,899	49,781	660,819
Animal Control	843,696	210,924	40,580	45,631	47,392										133,603	77,321	710,093
Court	509,826	127,457	38,699	36,078	37,008										111,785	15,671	398,041
Parks	3,270,963	817,741	191,841	205,223	284,744										681,808	135,932	2,589,154
Fire	4,864,272	1,216,068	408,151	345,945	334,657										1,088,753	127,315	3,775,519
Police	7,277,768	1,819,442	828,693	443,673	493,473										1,765,839	53,603	5,511,929
Total Expenditures	18,798,749	4,699,687	1,644,663	1,232,238	1,319,114			,	.						4,196,015	503,673	14,602,734
Excess (Deficit) of Revenues																	
over Expenditures	(1,627,044)	(406,761)	(312,295)	34,209	109,754										(108,332)		

	Favorable Actual YTD (Unfavorable) Annual Budget September October November December Total Variance Remaining	1,007,117 (78,169) 3,334,026	- 1,007,117 (78,169) 3,334,026		1,001,107 649,614 5,601,775	1,001,107 649,614 5,601,775	6.010
	October Nov						
	September C		•				
Salu	August						
Revenue & Expenditures	yını						
& Exp	June						
venue	May						
Rev	April						
	March	283,685	283,685		307.124	307,124	(23,439)
	January February	387,722	387,722		341,029	341,029	46,693
	January	335,709	335,709		352,954	352,954	(17,245)
	YTD Budget	1,085,286	1,085,286		1,650,720	1,650,720	(565,435)
	Annual Budget	4,341,143	4,341,143		6,602,882	6,602,882	(2,261,739)
		Revenues: Street	Total Revenues	Expenditures:	Street	Total Expenditures	Excess (Deficit) of Revenues over Expenditures

Street - Executive Summary

City of Bryant - Financial Statements

General - Executive Summary

2
č
ē
F
ā
÷
10
S
m
5
č
(D)
5
u.,
÷
ant -
yant -
3ryant -
F Bryant -
of Bryant -
y of Bryant -
ity of Bryant -
City of Bryant -

	I PM	
	AT	T II
0	44	

iter/Wastewater - Executive Summary Revenue & Expenditures March 2022

YTD	Favorable Annual (Unfavorable) Budget	Variance Remaining	8,	17,474 53,551	406,927 6,154,823	55 (55)	(8,908) 14,861,709		221,827 2,428,904	29,209 599,966	18,625 233,324	203,762 2,148,799	78,467 671,654	10,356 158,785		9		1,601,950 6,740,677	0.002	1,984,279 19,923,114										579,032
	Fav Actual YTD (Unfa	Total Va	2,306,644	41,149	2,594,177	55	4,942,026		513,866	161,043	52,941	444,583	119,262	39,121	1			110,959	45,091	101	946,692	1,057,651	0/17	154,529		110,749 4,414,081	5,966,747 3 266 250	632,659	000 000	a, sou, uou 21, 120, 001 43, 737, 828
		December					0													0	0	0	10/4/0#	0		7		0	Ū	0.4
		November					0													0	0	0		0				0		
		er October					0 0													0	0	0 10//10#		0				0 0		
		August September					0													0	0	0 #DIV/01	ds 500/510	o				0		
March 2022		July Aug					0													0	0	0 10///10#	vino n	0				0		
Mai		June					0													0	0	0 0 10//10#	previously it have	0				0		
		May					0 0													0	0	0 0 10//VG# ·	dded to this page	0				0 0		
		April	65	11	27	27	179		20	68	66	24	22	13	32	58	38	13	30	44	3 35	7,448 29% #DIV/01				36	25 17		00	33
(I		ary March		3,200 20,911	527,6		,544 1,348,179		158,305 157,870	62,511 51,668	13,020 15,666	149,426 150,424	34,746 40,822	6,658 32,113		4		43,084 54,413		,971 1,015,144	331,574 333,035	374,658 387,448 20% 29%	se related fund	51,510 51,510			34,825 34,825 42,917 42,917			58,333 58,333
		January February	78	17,039 3,	949,544 1,116,956	16	1,684,302 1,909,544		197,690 158,	46,864 62,	24,255 13,	44,733 149,	43,694 34,	350 6,		1,06		13,462 43,		1,402,219 1,577,971	282,084 331	295,546 374 18%	2021 all Enterpri-	51,510 51			34,825 34, 42,917 42			
	a i che	YTD Budget N Jan	2		2,187,250	0	4,950,934 1,6		735,693	190,252	71,566	-	197,729	49,477		80	1	1,712,909		5,979,612 1,4	(1,028,678)	684,231 14%	* Starting in January of 2021 all Enterprise related funds 500-606 were			~	6,071,222 3 3 395 000			
		Budget YTD E	10,960,035 2,7	94,700	8,749,000 2,1	0	19,803,735 4,9		2.942.770 7	761,009	286,265	2,593,383 6	790,916	197,906		2,		6,851,636 1,7		23,918,448 5,9	(4,114,713) (1,0	2.736,923 6				4,4		s in Tot	Eronchica/Ctra 8 06	
		Revenues: E	Sales of Services 10	Misc Rev		Sale of Equipment	Total Revenues 1	Expenditures:		Building & Ground Exp	Vehicle Expense		Operations Expense	Professional Services		ntal	Ð	Fixed Assets 6		Total Expenditures 2	Excess (Deficit) of Revenues over Expenditures (4	Rev over Exp w/out Fixed Assets	0/	ACA 14-403-506 (2019) Bond Liabilities		510-0900-2602 last year DeGray 2011 510-0000-2907/2906 Water	510-0000-2908/2909 WW 510-0000-2905/2902 Wister/WW	Added to or taken out of Savings in Total, Utilities	Governmental	nate
						R66 S	F	ш	E01 P	E10 E	E20 V	E30 S	E40 O	E55 P				E80	E85 In	F	6221			8	шS	5 2011 5	2012 5		0016	2016 1

ints	
eme	
Stat	
cial	
Janci	
Ë.	
ant	
í Bryar	
tV of	
Ð	

1,532,198 5,938,332 (4,406,134)

ľ

0 0

0 o

0 0

(494,861) 494,861

(494,861) 494,861

(494,861) 494,861

494,861 (494,861)

494,861 (494,861)

494,861 (494,861)

494,861 (494,861)

494,861 (494,861)

494,861 (494,861)

450,453 494,861 (44,408)

572,982 494,861 78,121

508,764 494,861 13,903

Budgeted at Diff. Divided by 3

0

0

0

ο 0

0 0

0 0 5,417

5,417

5,417

5,417

5,417

5,417

5,417

5,417

5,417

5,417

5,417

5,417

Placeholder for using

overage to cover Animal Control New

Facility Design, \$65K over the year

1	FINANCIAL STATEMENTS	
1	Ē	
1	υ	
1	E	
j	Ð	
1	H	
ł	2	
¢	n	
7	T	
1	5	
1	č	
1	σ	
.!		
L	L	
	۰.	
1	۲	
1	T	
1	>	•
ć	'n	
ũ	I Bryant	
1	5	
1	>	
đ		
(ر	

March 2022

1	T	
	1	SIS
5	AC.	Y
V	15	

Updated 2/2/22

Governmental Funds Cash Reserves

A SECURE							ACA 14-403-506
120 days cash = \$4.9M	M		Days			Г	Liabilities/Donations
Funds: 001	Gen Operating Acct	5,745,589	141		Administration	39	1,808
002	Sales Tax Fund	3,025,552	74		Animal Control	307,186	35,614
005	Designated Tax	1,565,238	38	Designated Divided into Depts	Parks	191,206	0
		10,336,379	253	909 1	Fire	427,085	217
Springhill Fire Department (see details below)	details below)	(180,418)	4	1	Police	639,722	251
Emergency Telephone Service (See details below)	ee details below)	(444,911)	-11		GF Totals	1,565,238	
Estimated to Exp with 2022 Approved Capital	proved Capital	(323,725)	φ				
Placeholder for Parks Projects Approved April and July of 2021	April and July of 2021	(134,063)	ę				
Placeholder for General Ledger Software	er Software	(203,645)	-5				
		9,049,617	222	1 1			
	•			1			

	start March 19, 2018			Dogwood	Augusta Cove	Northlake	Unfunded	Cambridge	Hilldale/Owen	Crossing Loop	Hanover	Remington	Rogers
	298 New Position amount deducted manually, start March 19, 2018	444,911 Updated paid thru 12/31/2021		Budgeted Stormwater Projects include: Dogwood		\$646,424 Equipment - 5 major items	\$567,387 Infrast- Storm and Regular	\$1,331,681.42 Projects (Multi Year)	Overlays	\$3,285,664 Total Capital			
anala :	298	444,911				\$646,424	\$567,387	1,331,681.42	\$740,170.45 Overlays	\$3,285,664			
•	\$	ng date \$	ŝ					ŝ					
(0610-5650)	report endir					252						
	2022 Expenses (Act 001-0610-5650)	Current Balance as of this report ending date 5			2,972,579	529,947	3,502,526	3,285,664		695,595	1,093,446	(397,851)	
	\$ 5,570	\$ 180,418		updated 2/2/22	Operating Acct	Designated Tax		Capital		Stormwater Cap Cash	Rolled Pos and Encumbrances	Difference	
	2022 Expenses (Act 001-0510-5XXX all)	Current Balance as of this report ending date		120 days cash = \$1.6M updated 2/2/22	080	005				515	Rolled Pos		
	2022 Expenses (Current Balance		Street	Funds:								

371,629 73,580

s s

Emergency Telephone Service Beginning Balance (as of January 1, 2022) 2022 Revenue (Act 001-0610-4650)

> 185,216 772

s s

Springhill Fire Department Summary Beginning Balance (as of January 1, 2022) 2022 Revenue (Act 001-0510-4152)

Statements	
- Financial	
of Bryant	
City	



Utility Cash Reserves

March 2022

	Σ		
Updated 2/2/22	120 days cash = \$6.1 ¹	500	510
_		Funds:	

	1,334,298 * \$996K is one year's worth of ANRC Debt Payments		Water Infrastructure	interconnection with Benton, removed \$800K	Main Cross Springhill Rd., removed \$800K	440 \$40K Meters, plus tank mixers and valves	60 rolled Pos	500 Original Budget +rolled Pos
	si X996K is		59		10	2	2	14
899,366 277,166	1,334,298 *	466,823	2,977,652		500,000	120,000	117,000	733,000
Revenue Fund Operating Fund	Depreciation Fund	Impact Fee Funds			510-0900-5816	510-0900-5821	r 510-0900-5822	510-0950-5810
500 510	Added 11/202C 525 (Minimum Balance of \$996K) Depreciation Fund	535/550/555			Reserved - Fixed Assets Infrastructure 510-0900-	Reserved - Fixed Assets Equipment	Reserved - Fixed Assets DeGray Agreen 510-0900-5822	Reserved - Fixed Assets Equipment
Funds:	Added 11/2020							

Reserved - Fixed Assets Infrastructure 510-0900-5816	500,000
Reserved - Fixed Assets Equipment 510-0900-5821	120,000
Reserved - Fixed Assets DeGray Agreen 510-0900-5822	117,000
Reserved - Fixed Assets Equipment 510-0950-5810	733,000
Reserved - Fixed Assets Infrastructure 510-0950-5816	2,762,281
	4,232,281
•	

-91 Difference

500 Original Budget +rolled Pos Wastewater Infrastructure

Northlake Forcemain, removed \$2498K

149

54

600 Lift Stations

80 Areators at the WWTP

431 CAO SSO's Ref 4, 8, 9

443 CAO Eng. Ref 15, 16

689 CAO SSES Ref 6

	General Fund	Sales Tax Fund Franchise Fees	Franchise Fees	Designated Tax Fund	ARPA Investments	Electronic Fund	Animal Control Donation	Act 1256 of 1995	Act 1809 of 2001	Park 1/8 Sales Tax	Act 833 Of 1991	Fire 3/8 Sales Tax	Act 918 of /	Act 988 of 1991
BEVENTIE														
Taxes - Sales	6,729	450,453	0	450,453	0	0	0	0	0	56,307	0	168,920	0	0
Taxes - Property	36,137	0	0	0	0	0	0	0	0	0	0	0	0	0
Licenses Permits & Fees	34,676	0	0	0	0	0	0	0	0	0	0	0	0	0
Membership Fees	17,801	0	0	0	0	0	0	0	0	0	0	0	0	0
Rental Fees	16,185	0	0	0	0	0	0	0	0	0	0	0	0	0
Park Program Fees	10,024	0	0	0	0	0	0	0	0	0	0	0	0	0
Fines & Forfeitures	36,212	0	0	0	0	0	0	18,796	3,115	0	0	0	1,343	450
Sales of Services	14,932	0	119,600	0	0	0	0	0	0	0	0	0	0	0
Miscellaneous Rev	88,773	0	0	0	0	0	0	0	0	0	0	0	0	0
Intergovernmental	1,103,277	0	0	0	0	0	0	0	0	0	0	0	0	0
Reimbursement	59,122	0	0	0	0	0	0	0	0	0	0	0	0	0
Sale of Equipment	0	0	0	0	0	0	0	0	0	0	0	0	0	0
Donation Revenue	0	0	0	0	0	0	0	0	0	0	0	0	0	0
Grant Revenue	0	0	0	0	0	0	0	0	0	0	0	0	0	0
Sponsorships	5,000	0	0	0	0	0	0	0	0	0	0	0	0	0
Interest Revenue	0	26	27	18	0	0	0	0	1	3	1	9	0	0
Total Revenue	1,428,868	450,479	119,628	450,471	0	0		18,796	3,116	56,309	۲-	168,925		450
	Fund 001	Fund 002	Fund 003	Fund 005	Fund 007	Fund 010	Fund 020	Fund 030	Fund 031	Fund 045	Fund 051	Fund 055	Fund 061	Fund 062
Expense	000 825	c	C	C	C	c	c	205	c	c	c	c	c	c
	202,000								0 0	0 0	o o		5 0	5 0
	201,041								0 0	0 0		5 0	0 0	5 0
Venicle Expense	755,55								5 0	5 0	5 0	5 0	0 0	5 0
Supply Expense	21,003	5 0			0 0		5 0	00,0,	5 0	0 0	0 100 ,	5 (0	0
Operations Expense	0,234	0 0						18,402	5 0	5 0	1,63/	0 0	0 0	0 0
	01,140								000 0				5 0	5 0
INISCEILAREOUS	190,92	0 101 R61	0 68 370	U AGA RED					0,909	61 868		0 1 RE E72	5 0	5 0
	13 772	- 00, +0+	0 0 00	000'tot						000,10		0,0,001	0 0	
Grant Evnence	2													
	ED EDA													0 0
	60 842												0 0	
	3 670				20.017								0 0	0 0
Construction Projects	2 0,0	0 0			0					o c			0 0	
Total Expense	1,319,114	494,861	68,370	494,860	20.017	0	0	18,796	3.939	61.858	1.637	185.573	0	0
Change in Fund												-		
Balance/Net Position	109,754	(44,382)	51,258	(44,389)	(20,016)	0	0	0	(823)	(5,549)	(1,636)	(16,648)	1,343	450
Beginning Fund				10 101 0	007 077 0	001 0		c	000 00	000 010	01010	010 100	100 11	
Balance/Net Position	0,030,030	3,008,334	3,233,101	C+7,101,2	2, 140,423	2,100		7	04,330	310,009	84,248	002,210	44,965	39,604
Ending Fund Balance/Net Position		3,025,552	3,284,418	2,142,856	2,126,412	2,708	24,786	2	63,515	311,340	82,612	648,562	46,308	40,055
	*Includes AP, AR, ADA, Donations, Customer Deposits, other sm	R, ADA, Donation	ns, Customer D	eposits, other	small misc. iten	all misc. items but not Fixed Assets or			st two	^S	completed ar	O I	audit.	
End Bank Stmt Bal	CZ1,8UC,C	100,020,0	0,204,410	2, 142,000	2,120,412	104,323	nc'/c		010,00	311,341	83,080	290,849	46,308	40,054
Out Stand Checks	89,023	0	0	0	0	38,139		0	0	0	470	0	0	0
Dep in Transit	(4,513)	0 0	0	010070	0	0	0 00	0	0	0	0	0	0	0
GL on Bank Activity Rpt	5,425,215	3,025,551	3,284,418	2,142,856	2,126,412	666,186	57,508	-	63,515	311,341	82,610	648,562	46,308	40,054
Other Bal Sheet Items *	(320,374)	(1)	(1)	(0)	0	663,478	32,722	(1)	0	-	(2)	0	(0)	(0)

ts
nen
ater
I Sta
ncia
Fina
1
Bryant
of
City

	Federal Drug	State Drug		Special Redemp	Debt Service		-	New	Street Bond	Street Bond	Stre Const	Doutont Mator	Water
		Control	Street Fund	Fund	Reserve	Bond Fund	Govt Debt	Fund 2022	2016 DS FS	2016 DSR FS	Fund		Operating
REVENUE										Ċ	¢	c	c
Taxes - Sales	0	0	40,815	0	0	225,226	0	925,000	0	0 0	0 0	0 0	5 0
Taxes - Property	0	0	95,542	0	0	0	0		0	0	5	0	5 0
Licenses Permits & Fees	0	0	0	0	0	0	0		0	0 0	0 0	0 0	0 0
Membership Fees	0	0	0	0	0	0	0		0	0	0	0	0
Rental Fees	0	0	0	0	0	0	0		0	0	0	0	0
Park Program Fees	0	0	0	0	0	0	0		0	0	0	0	0
Fines & Forfeitures	0	0	0	0	0	0	0		0	0	0	0	0
Sales of Services	0	0	0	0	0	0	0		0	0	0	799,565	0
Miscellaneous Rev	0	0	(1,129)	0	0	0	0		0	0	0	20,604	307
Interovernmental	0	0	148,458	15	0	0	0		53,787	0	0	0	425,000
Reimbursement	0	0	0	0	0	0	0		0	0	0	0	0
Sale of Fouriement	0 0	0	0	0	0	0	0		0	0	0	0	0
Donation Revenue		C	C	0	0	0	0		0	0	0	0	0
Grant Pevenue		0 0		0	0	0	0		0	0	0	0	0
Cooncorthing		o c	o c			0	0		0	0	0	0	0
Interest Revenue		0	0 0	0 0	15	28	0		5	2	131	0	0
Total Revenue	0	0	283.685	15	15	225,254	0	925,000	53,792	2	131	820,169	425,307
	Fund 066	Fund 068	Fund 080	Fund 110	Fund 113	Fund 114	Fund 165	Fund 167	Fund 185	Fund 186	Fund 187	Fund 500	Fund 510
Expense											Contract.	,	
Personnel Cost	0	0	89,149	0	0	0	0	0	0	0	0	0	157,870
Building & Ground Exp	0	0	9,945	0	0	0	0	0	0	0	0	0 0	51,668
Vehicle Expense	0	0	15,666	0	0	0	0	0	0	0	0	0	15,666
Supply Expense	0	0	42,552	0	0	0	0	0	0	0	0	0	150,424
Operations Expense	0	0	25,469	0	0	0	0	0	0	0	0 0	8,531 î	32,291
Professional Services	0	0	6,980	0	0 0	0 0	0 0	0 0			0 0	0 000	511,20 2,734
Miscellaneous	0	0	1,160	0		0 0	5 0	5 0				100'0	1070
Intergovernmental	0	0	0	0	15	0 0	0 0	0 0				404,302	000'17
Contract/Don Expense	0	0	0 0	0 0	0 0		5 0						o c
Grant Expense	0 (οcα				8 972
Bond Expense		5 0	0 00 10										54 413
Fixed Assets		5 0	01,200								о с		15 030
Interest Expense			0 22								23 169	0	0
CONSTRUCTION Projects			307 124		15		0	,	83	0	23,169	471,495	543,483
rutal Expense Change in Fund	þ		131,100		2	,							
Balance/Net Position	0	0	(23,439)	15	0	225,254	0	925,000	53,708	2	(23,038)	348,674	(118,176)
Beginning Fund		001 00	2 006 017	376	000 072	1 660 002	199 306	C	53 978	324 794	6 547 231	539.192	484.680
Balance/Net Position	567,82	23,123	2,330,017	070	144,403	1,000,002	199,000		0.00	1011120	104'110'0	101 0000	
Ending Fund Balance/Net Position	29,253	23,124	2,972,579	341	742,409	1,885,347	199,306	925,000	107,687	324,797	6,524,193	887,866	366,504
					007 077	CFC 200 F	100 206	000 200	107 687	201 706	6 574 107	800 366	277 166
End Bank Stmt Bal	29,253	23,124	3,025,096	341	142,409	1,000,347	002'881	000,628	00,101	074,130 D	0,044,132	26.247	37 495
Out Stand Checks			02,120							0		(1.150)	0
GI on Bank Activity Bnt	29.253	23 124	2.942.368	341	742.409	1.885.347	199,306	925,000	107,687	324,796	6,524,192	874,269	239,671
Other Bal Sheet Items *	(0)		(30,211)		0	(0)		0	-	(1)	(0)	(13,597)	(126,834)

	Stormwater	Depreciation	Sub-Div	Water Impact	Impact WW	Salem Royalty	W/WW Ref Rev Bds 2017	W/WW Ref Rev Bds 2017	Advertising & Promotion	Totals
	Utility	*	Impact				Bd Fd FS	DSR FS	Cash Held	
REVENUE										
Taxes - Sales	o	0	0	0	0	0	0	0	0	2,323,901
Taxes - Property	o	0	0	0	0	0	0	0	0	131,679
Licenses Permits & Fees	0	0	0	o	0	0	0	0	0	34,676
Membership Fees	o	0	0	0	0	0	0	0	0	17,801
Rental Fees	0	0	0	0	0	0	0	0	0	16, 185
Park Program Fees	0	0	0	0	0	0	0	0	0	10,024
Fines & Forfeitures	0	0	0	0	0	0	0	0	0	59,916
Sales of Services	0	0	0	0	0	0	0	0	0	934,097
Miscellaneous Rev	0	o	0	0	0	0	0	0	0	108,555
Intergovernmental	25,562	21,806	0	1,800	2,000	0	51,510	0	0	1,833,214
Reimbursement	0	Q	0	0	0	0	0	o	0	59,122
Sale of Equipment	0	Ö	0	0	0	0	0	0	0	0
Donation Revenue	0	Ö	0	0	0	0	0	0	o	0
Grant Revenue	0	D	0	0	0	0	0	0	0	0
Sponsorships	0	o	0	0	0	0	0	0	0	5,000
Interest Revenue	9	0	0	0	2	0	14	2	66	390
Total Revenue	25,568	21,806	0	1,802	2,002	0	51,524	2	66	5,534,560
	Fund 515	Fund 525	Fund 535	Fund 550	Fund 555	Fund 560	Fund 604	Fund 606	Fund 700 7	Total
Expense	Ċ	¢	C	c	d	c	c	c	c	
Personnel Cost		с «	0	5 0	.	5 0		5 0	о «	047'001'1
Building & Ground Exp	о (5 0	о «	о (-	,	5 (5 0	c//'n17
Vehicle Expense	0	0	0 (5	0	0 (5 (0 (0	65,189
Supply Expense	0	0	0	0 (0 (о (0 1	0	0	220,638
Operations Expense	0 (0 0	0 0	0 0	0 (5 (0 (0 0	0 0	92,583 30,563
Professional Services	0	0	0		о (5 1	0	0	0	70,236
Miscellaneous	0	0	0 (с (0 0	0 (0 0	0 (0	46,323
Intergovernmental	0	0	0	0	0	0	0	0	0	1,781,705
Contract/Don Expense	0	0	0	0	0	0	0	0	0	13,772
Grant Expense	0	0	0	0	0	o	0	0	0	0
Bond Expense	0	0	0	¢	0	o	167	0	0	69,746
Fixed Assets	0	0	0	¢	0	o	0	0	0	176,458
Interest Expense	0	0	Ö	0	0	0	0	0	o	38,719
Construction Projects	0	0	0	0	0	0	0	0	0	78,169
Total Expense	0	0	0	0	0	0	167	0	0	4,014,561
Change in Fund									1	
Balance/Net Position	25,568	21,806	þ	1,802	2,002	o	51,358	2	66	1,519,999
Beginning Fund Balance/Net Position	670,027	1,312,492	23,546	200,129	239,342	43, 154	155,474	262,255	232,628	34,254,803
Endine Fund					معديم مرجع والمرجع والمرجع والمرجع والمرجع					-
Balance/Net Position ====================================	695,595	1,334,298	23,546	201,931	241,344	43,154	206,832	262,257	232,727	35,774,802
End Bank Stmt Bal	695,596	1,334,298	23,547	201,931	241,345	43,155	206,832	262,257	232,727	36.248.427
Out Stand Checks	0	0	0	0	0	0	0	D	0	274,102
Dep in Transit	0	0	0	0	0	0	0	0	0	(5,663)
GL on Bank Activity Rpt	695,596	1,334,298	23,547	201,931	241,345	43,155	206,832	262,257	232,727	35,979,988
Other Bal Sheet Items *	~	0	Ö	0	-	0	*-	0	0	205, 186

Project	2 Arec	GLACT	Res# for BA	Approved at Council Meeting in which month	Budget Amount	Q	Spent/Paid	Vendor	Misc.	Diff
Fighting Safey and Repair	Pks General	001-0430-5104* 2021-N	2021-Nov	Apr-21	20,000	20,000 2021003795	20,000.00	20,000.00 Action Electric	TIPS 5394	0.00
Aquatics Center LED Lighting	Bishop	001-0430-5105* 2021-2	2021-29	Apr-21	37,000	2021003796	37,000.00	37,000.00 Action Electric	TIPS 5394	0.00
Pool Recoat	Bishop	001-0430-5105* 2021-29	2021-29	Apr-21	37,500	37,500 2021007050		44,719.80 Clarity Pools		(7,219.80)
Roof Repair over Aquatics Center	Bishop	001-0430-5105* 2022-	2022-	Apr-21	72,000	2022002778	120,090.00	120,090.00 OpenAire from Canada	Paid:30% or:\$36027.upfront: / / / / / / / / / / / / / / / / / / /	(48,090.00)
Dehumitier	Bishop	001-0430-5816 2021-2	2021-24	Apr-21	58,000	2021005068	58,725.00 Com. Air	Com. Air	Spent 58725 offset with \$8K from Senior Storage shed with \$8K from Senior Storage shed with \$8K	(725.00)
Gvm LED Upgrade	Bishop	001-0430-5102* 2021-Nov	Z021-Nov	Apr-21	34,000	2021003796	34,000.00	34,000.00 Action Electric	TIPS 5394	0.00
fencing	Springhill	001-0400-5816 2021-Nov	2021-Nov	Jul-21	6,000	2021008392	5,525.00 Jacor	Jacor	TIPS 81-054-885	475.00
Playeround	Springhill	001-0400-5810 2021-Nov	2021-Nov	Jul-21	150,704	150,704 2021008361	150,704.59	150,704.59 Landscape Structures	TiPS 18070401	(0.59)
Design	Skate	001-0400-5586 2021-N	2021-Nov	Jul-21	50,000		0.00			50,000.00
B&G Club Picnic Tables	Bishop	001-0430-5102 2021-N	2021-Nov	Jul-21	6,000	6,000 2021004706	5,713.50	5,713.50 ACS Playground		286.50
B&G Club Awning	Bishop	001-0430-5102 2021-N	2021-Nov	Jul-21	6,000	2021004285	6,251.89	6,251.89 Rick's Razorback Awning		(251.89)
Fencing and Gate at Main. Yard	Bishop	001-0430-5104**		Jul-21	0		8,665.00 Jacor	Jacor	Dumpster Fencing Removed from the list, replaced with this	(8,665.00)
Replace Backstop Padding	Bishop	001-0430-5104		Jul-21	20,000	20,000 2021006616	28,797.69 Renegrade	Renegrade		(8, 797.69)
New Marquee	Bishop	001-0430-5816	2021-29	Jul-21	65,000	65,000 2021007010		43,523.98 Custom Adv Of Ark		21,476.02
Security Cameras	Bishop	001-0430-5816	2021-Nov	Jul-21	30,000	30,000 2022001627	31,070.00 Advanced	Advanced		(1,070.00)
				Total	592,204		594,786.45			(2,582.45)

* The Auditors had these reclassed to capital, 5816 in Bishop 430 and Pks General 400 ** Also note that \$8665 was put to non capital not on this list for fencing that the Auditors reclassed to capital as well.

134,063.00 amount left to come out of cash at 4/12/22

ANSAS	% Available	0.00	0.00	0.00	73 03	86.80	82.25	0.00	0.00	75.00 75.00	75.00	100.00	75.83	78.02	Page 1
A RKAN	Available	0.00	0.00	0.00	10 500 700	489,554.52	717,547.53	-5,022.06	-5,022.06	4,453,753.00 131,250.01	4,585,003.01	1,000.00	5,298,528.48	799,251.21	
HO	Encumbered Amount	0.00	0.00	0.00	0.00	0.00	0.00	0.00	0.00	0.00	0.00	0.00	0.00	0.00	
	YTD Var	0.00	0.00	0.00	0.00	489,554.52	717,547.53	-5,022.06	-5,022.06	4,453,753.00 131,250.01	4,585,003.01 1,000.00	1,000.00	5,298,528.48	799,251.21	
	YTD Amount	0.00	00.00	00.00	0.00	74,445.48	154,852.47	6,022.06	6,022.06	1,484,583.00 43,749.99	1,528,332.99	0.00	1,689,207.52	225,125.71	
	Period Amount	0.00	00.0	0.00	0.00	16,050.72	35,979.96	6,022.06	6,022.06	494,861.00 14,583.33	509,444.33 0.00	0.00	551,446.35	76,060.28	
	Budget Amount	0.00	0.00	0.00	0.00	564,000.00	872,400.00	1,000.00	1,000.00	5,938,336.00 175,000.00	6,113,336.00	1,000.00	6,987,736.00	1,024,376.92	
MA 01:	Description	General Fund Fixed Assets Depreciation Expense Fix Asset Contra Act	E80 Sub Totals:	Expense Sub Totals:	Dept 0000 Sub Totals: Administration Taxes - Property State Turnback	Saline County Treas - Turnback	R15 Sub Totals:	Miscellaneous Revenue Miscellaneous Revenue	R60 Sub Totals:	Intergovernmental Tsfrs Xfer from Sales Tas Xfer Franchise Tax Fd21	R62 Sub Totals: Interest Revenue Interest Revenue	R85 Sub Totals:	Revenue Sub Totals:	Personnel Expense Salary Expense	19 AM)
General Ledger Budget Status User: jblack Printed: 4/11/2022 - 11:19 AM Period: 3, 2022	Account Number	Fund 001 Dept 001-0000 E80 001-0000-5824 001-0000-5898			Dept 001-0100 R15 001-0100-4150	001-0100-4151		R60 001-0100-4600		R62 001-0100-4627 001-0100-4629	R85 001-0100-4850			E01 001-0100-5000	GL-Budget Status (4/11/2022 - 11:19 AM)

Account Number	Description	Budget Amount	Period Amount	YTD Amount	YTD Var	Encumbered Amount	Available	% Available
				10 027 22	01 700 100	00.0	01 306 196	02 62
001-0100-5001	Elected Off. 2009-24,2011-27	339,956.00	10,249.00	18.60,00	284,290.19	0.00	204,290.19	00.00
001-0100-5005	SWB Reimbursement	-1,156,165.00	-96,347.01	-289,041.03	-867,123.97	0.00	-867,123.97	0.00
001-0100-5010	Overtime Expense	5,000.00	1,322.68	1,536.04	3,463.96	0.00	3,463.96	69.28
001-0100-5020	FICA Expense	104,338.12	7,076.80	21,264.65	83,073.47	0.00	83,073.47	79.62
001-0100-5022	Unemployment Expense	1,080.00	0.00	0.00	1,080.00	0.00	1,080.00	100.00
001-0100-5025	Worker's Comp Expense	1,600.00	0.00	434.46	1,165.54	00.00	1,165.54	72.85
001-0100-5030	APERS Expense	200,358.15	14,085.23	42,605.45	157,752.70	0.00	157,752.70	78.74
001-0100-5038	Pension Expense	0.00	0.00	0.00	0.00	0.00	0.00	0.00
001-0100-5040	Health Insurance Expense	134,543.36	10,304.51	27,261.05	107,282.31	0.00	107,282.31	79.74
001-0100-5042	Employee Assistance Program	4,500.00	0.00	985.88	3,514.12	0.00	3,514.12	78.09
001-0100-5050	Physical & Drug Screen Exp	800.00	0.00	0.00	800.00	0.00	800.00	100.00
001-0100-5054	Bring Your Own Device - Phone	0.00	0.00	00.0	0.00	0.00	0.00	0.00
001-0100-5055	Uniform Expense	400.00	0.00	0.00	400.00	0.00	400.00	100.00
001-0100-5057	Vehicle Allowance	6,000.00	461.52	1,384.56	4,615.44	0.00	4,615.44	76.92
001-0100-5060	Travel & Training Expense	21,350.00	749.64	1,929.64	19,420.36	495.00	18,925.36	88.64
001-0100-5061	Training Aids	500.00	0.00	0.00	500.00	0.00	500.00	100.00
001-0100-5062	Travel & Training - Mayor	9,706.00	40.00	65.00	9,641.00	0.00	9,641.00	99.33
001-0100-5063	Travel & Training - City Clerk	1,000.00	0.00	0.00	1,000.00	0.00	1,000.00	100.00
001-0100-5065	First Aid Expense	100.00	0.00	0.00	100.00	0.00	100.00	100.00
	E01 Sub Totals:	699,443.55	30,302.71	89,211.22	610,232.33	495.00	609,737.33	87.17
E10	Building & Grounds Exp							
001-0100-5102	Repairs & Maint - Building	7,232.65	61.97	2,408.69	4,823.96	84.76	4,739.20	65.53
001-0100-5104	Repairs & Maint - Grounds	5,500.00	3,642.65	3,642.65	1,857.35	28.84	1,828.51	33.25
001-0100-5110	Utilities - Electric	8,400.00	406.76	1,162.01	7,237.99	0.00	7,237.99	86.17
001-0100-5111	Utilities - Gas	1,000.00	268.42	681.34	318.66	0.00	318.66	31.87
001-0100-5112	Utilities - Water	750.00	47.46	147.35	602.65	0.00	602.65	80.35
001-0100-5115	Com Exp - Tel Landline.Interne	8,640.24	736.96	2,208.71	6,431.53	0.00	6,431.53	74.44
001-0100-5116	Communication Exp - Cellular	7,440.00	562.09	1,758.97	5,681.03	0.00	5,681.03	76.36
001-0100-5120	Insurance - Property	4,136.00	0.00	0.00	4,136.00	0.00	4,136.00	100.00
001-0100-5130	Sanitation	1,080.00	174.41	261.83	818.17	0.00	818.17	75.76
001-0100-5142	Janitorial Supplies and Main	4,500.00	2,573.32	2,881.68	1,618.32	235.00	1,383.32	30.74
001-0100-5145	Tools	1,000.00	0.00	0.00	1,000.00	0.00	1,000.00	100.00
								00 07
	E10 Sub Totals:	49,678.89	8,474.04	15,153.23	34,525.66	348.60	34,177.06	68.80
E20	Vehicle Expense							
001-0100-5200	Fuel Expense	1,500.00	153.67	355.17	1,144.83	0.00	1,144.83	76.32
001-0100-5212	Service & Repair - Equipment	1,000.00	0.00	45.00	955.00	0.00	955.00	95.50
001-0100-5225	Insurance Expense - Vehicle	1,500.00	0.00	171.50	1,328.50	0.00	1,328.50	88.57
			153 67	L9 1 LS	22 904 2	00.0	3 478 33	85 71
	E20 Sub Totals:	4,000.00	10.001	10.110	CC.074,C	0000	0.041.0	
E30	Supply Expense					01.055	31 020 1	97 55
001-0100-5300	Supplies - Office	4,500.00	2,402.48	3,099.67	1,400.33	330.18	1,070.15	25.78
GL-Budget Status (4/11/2022 - 11:19 AM)	(MA)							Page 2

Account Number	Description	Budget Amount	Period Amount	YTD Amount	YTD Var	Encumbered Amount	Available	% Available
001-0100-5334 001-0100-5350	Supplies - Volunteer Postage Expense	2,000.00 1,300.00	0.00 55.52	0.00 894.22	2,000.00 405.78	0.00 83.77	2,000.00 322.01	100.00 24.77
	E30 Sub Totals:	7,800.00	2,458.00	3,993.89	3,806.11	413.95	3,392.16	43.49
E40	Operations Expense							
001-0100-5480	Dues & Subscriptions	58,800.00	164.00	448.00	58,352.00	164.00	58,188.00	98.96
001-0100-5505	Mayor's Expense	13,500.00	144.64	347.88	13,152.12	45.73	13,106.39	97.08
001-0100-5506	City Clerk Expense	7,100.00	185.00	535.00	6,565.00	0.00	6,565.00	92.46
001-0100-5510	Meeting Expense	500.00	0.00	00.00	500.00	11.02	488.98	97.80
001-0100-5535	Sales Tax Expense	2,500.00	150.40	1,341.48	1,158.52	0.00	1,158.52	46.34
	E40 Sub Totals:	82,400.00	644.04	2,672.36	79,727.64	220.75	79,506.89	96.49
ESS	Professional Services							
001-0100-5550	Prof Services - Acctg & Audit	12,750.00	0.00	0.00	12,750.00	0.00	12,750.00	100.00
001-0100-5553	Prof Services - Advertising	7,500.00	671.66	671.66	6,828.34	0.00	6,828.34	91.04
001-0100-5583	Prof Services - Legal	10,400.00	468.28	5,712.20	4,687.80	1,400.00	3,287.80	31.61
001-0100-5586	Prof Services - Other	16,440.00	119.77	403.62	16,036.38	0.00	16,036.38	97.54
001-0100-5588	Prof Services - Legal Notices	2,500.00	0.00	0.00	2,500.00	0.00	2,500.00	100.00
001-0100-5589	Prof Services - Printing	100.00	0.00	0.00	100.00	0.00	100.00	100.00
	E55 Sub Totals:	49,690.00	1,259.71	6,787.48	42,902.52	1,400.00	41,502.52	83.52
E60	Miscellaneous Expense							
001-0100-5600	Miscellaneous Expense	100.00	0.00	-5.77	105.77	0.00	105.77	105.77
001-0100-5608	Software - New & Renewals	13,520.00	0.00	1,699.43	11,820.57	179.88	11,640.69	86.10
	E60 Sub Totals:	13,620.00	00.00	1,693.66	11,926.34	179.88	11,746.46	86.24
E68	Donation Expense							
001-0100-5680	Boys and Girls Club Contract	50,000.00	0.00	12,500.00	37,500.00	0.00	37,500.00	75.00
001-0100-5681	Sr. Adults Contract	30,000.00	3,771.53	11,271.53	18,728.47	0.00	18,728.47	62.43
001-0100-5682	Historic Society Contract	10,000.00	10,000.00	10,000.00	0.00	0.00	0.00	0.00
	E68 Sub Totals:	90,000,00	13,771.53	33,771.53	56,228.47	0.00	56,228.47	62.48
E80	Fixed Assets							
001-0100-5806	Fixed Assets - Buildings	13,500.00	0.00	13,500.00	0.00	0.00	0.00	0.00
001-0100-5810	Fixed Assets - Equipment	0.00	0.00	0.00	0.00	0.00	0.00	0.00
	E80 Sub Totals:	13,500.00	0.00	13,500.00	0.00	0.00	0.00	0.00
E85	Interest Expense							
001-0100-5850	Interest Expense	0.00	0.00	0.00	0.00	0.00	00.00	0.00
	H85 Sub Totals:	0.00	00.0	00.0	0.00	000	0.00	0.00
								0

l

Account Number	Description	Budget Amount	Period Amount	YTD Amount	YTD Var	Encumbered Amount	Available	% Available
	Expense Sub Totals:	1,010,132.44	57,063.70	167,355.04	842,777.40	3,058.18	839,719.22	83.13
Dept 001-0110 E01	Dept 0100 Sub Totals: Information Technology Personnel Expense	-5,977,603.56	-494,382.65	-1,521,852.48	-4,455,751.08	3,058.18		
001-0110-5060	Travel & Training Expense	6,000.00	0.00	1,980.00	4,020.00	0.00	4,020.00	67.00
	E01 Sub Totals:	6,000.00	0.00	1,980.00	4,020.00	0.00	4,020.00	67.00
E60 001-0110-5604	Miscellancous Expense Hardware - New & Renewals	36,500.00	0.00	257.60	36,242.40	90.94	36,151.46	99.05
001-0110-5606	IT Projects & Labor	20,000.00	8,581.23	8,581.23	11,418.77	-164.80	11,583.57	57.92
001-0110-5608	Software - New & Renewals Website	53,075.00 20.000.00	450.00	38 362 65	-18.362.65	26.662	-18.362.65	00.00
001-0110-2010	IT Tools & Supplies	1,000.00	120.05	178.56	821.44	133.99	687.45	68.75
001-0110-5614	Copiers & Maintenance	22,800.00	4,046.73	5,576.28	17,223.72	2,200.00	15,023.72	65.89
	E60 Sub Totals:	153,375.00	13,198.01	70,754.45	82,620.55	2,559.65	80,060.90	52.20
	Expense Sub Totals:	159,375.00	13,198.01	72,734.45	86,640.55	2,559.65	84,080.90	52.76
	Dent 0110 Sub Totals:	159,375.00	13,198.01	72,734.45	86,640.55	2,559.65		
Dept 001-0160	Engineering							
E01	Personnel Expense	3 600 00	00.0	90 221 9	-532 06	00.0	-532.06	0.00
5205-0910-100 5205-0910-100	worker's Coup Expense Uniform Exnense	2,000,00	375.00	375.00	1.625.00	0.00	1,625.00	81.25
001-0160-5060	Travel & Training Expense	5,000.00	0.00	20.00	4,980.00	0.00	4,980.00	09.60
	E01 Sub Totals:	10,600.00	375.00	4,527.06	6,072.94	0.00	6,072.94	57.29
E10 001-0160-5116	Building & Grounds Exp Communication Exp - Cellular	1,800.00	179.24	537.94	1,262.06	0.00	1,262.06	70.11
	E10 Sub Totals:	1,800.00	179.24	537.94	1,262.06	0.00	1,262.06	70.11
E20	Vehicle Expense	5 400 00	566.97	1.618.73	3.781.27	0.0	3.781.27	70.02
001-0160-5210	Service & Repair - Vehicle	12,960.00	0.00	239.14	12,720.86	0.00	12,720.86	98.15
001-0160-5225	Insurance Expense - Vchicle	1,589.24	0.00	1,561.64	27.60	0.00	27.60	1.74
	E20 Sub Totals:	19,949.24	566.97	3,419.51	16,529.73	0.00	16,529.73	82.86
E30 001-0160-5322	Supply Expense Supplies - Oberating	5,000.00	4,989,41	5.767.90	-767.90	0.00	-767.90	0.00

Account Number	Description	Budget Amount	Period Amount	YTD Amount	YTD Var	Encumbered Amount	Available	% Available
	E20 C.h. Totolo-	00 000 5	4 989 41	06 292 5	00 292		767 00	
E60	Miscellaneous Expense							
001-0160-5608 001-0160-5608	Hardware - New & Kenewals Software - New & Renewals	5,650.00	0.00	0.00	5,650.00	0.00	5,000.00	100.00
	E60 Sub Totals:	10,650.00	0.00	0.00	10,650.00	0.00	10,650.00	100.00
E80 001-0160-5808	Fixed Assets - Vehicles	0.00	4,936.09	5,985.05	-5,985.05	0.00	-5,985.05	0.00
	E80 Sub Totals:	0.00	4,936.09	5,985.05	-5,985.05	0.00	-5,985.05	0.00
E85 001-0160-5850	Interest Expense Interest Expense	0.00	0.00	0.00	0.00	0.00	0.00	0.00
	E85 Sub Totals:	0.00	0.00	0.00	0.00	0.00	00.00	00.0
	Expense Sub Totals:	47,999.24	11,046.71	20,237.46	27,761.78	0.00	27,761.78	57.84
Dept 001-0200 R 20	Dept 0160 Sub Totals: Animal Control Licenses Permits & Fees	47,999.24	11,046.71	20,237.46	27,761.78	0.00		
001-0200-4202	Adoption Revenue	5,500.00	165.00	600.00	4,900.00	0.00	4,900.00	89.09
001-0200-4222	Misc Revenue - Animal Control	8,000.00	615.00	1,297.86	6,702.14	0.00	6,702.14	83.78
001-0200-4224	Dog License Fee	3,500.00	125.00	445.00	3,055.00	0.00	3,055.00	87.29
001-0200-4246	Spay & Neuter Revenue	12,500.00	520.00	1,735.00	10,765.00	0.00	10,765.00	86.12
	R20 Sub Totals:	29,500.00	1,425.00	4,077.86	25,422.14	0.00	25,422.14	86.18
R40 001-0200-4420	Fines & Forfeitures Animal Control Fines	6,000.00	340.00	1,735.00	4,265.00	0.00	4,265.00	71.08
	R40 Sub Totals:	6,000.00	340.00	1,735.00	4,265.00	0.00	4,265.00	71.08
R62 001-0200-4627	Intergovernmental Tsfrs Xfer Designated Tax	593,834.00	49,486.00	148,458.00	445,376.00	0.00	445,376.00	75.00
	R62 Sub Totals:	593,834.00	49,486.00	148,458.00	445,376.00	0.00	445,376.00	75.00
	Revenue Sub Totals:	629,334.00	51,251.00	154,270.86	475,063.14	0.00	475,063.14	75.49
E01	Personnel Expense							
001-0200-5000	Satary Expense SWR Reimhursement	02, 044 .00 00,002,00	CC.CO0,11	22,949.22	60.101,005 60.360.75	0.00	50,26075	05.60 75.00
001-0200-5010	Overtime Expense	11,000.00	804.43	1,871.30	9.128.70	0.00	9.128.70	00.C/ 82.99
001-0200-5020	FICA Expense	28,401.10	1,376.49	4,035.28	24,365.82	0.00	24,365.82	85.79
GL-Budget Status (4/11/2022 - 11:19 AM)	LM)							Page 5

Account Number	Description	Budget Amount	Period Amount	YTD Amount	YTD Var	Encumbered Amount	Available	% Available
	I Inamilviment Frenero	576.00	0.00	9.81	566.19	0.00	566.19	98.30
7705-0070-100	Uncurptoyment tapense Worker's Comn Evnence	1 900.00	0.00	1.848.57	51.43	0.00	51.43	2.71
0202-0020-100	ADERS Frances	55.957.26	2,859.94	8,392.11	47,565.15	0.00	47,565.15	85.00
001-0200-5040	Health Insurance Expense	75.076.06	3,335.74	10,007.22	65,068.84	0.00	65,068.84	86.67
001-0200-5050	Physical & Drug Screen Exp	500.00	0.00	0.00	500.00	44.85	455.15	91.03
001-0200-5055	Uniform Expense	3,000.00	562.08	562.08	2,437.92	0.00	2,437.92	81.26
001-0200-5060	Travel & Training Expense	5,700.00	1,892.36	2,522.36	3,177.64	0.00	3,177.64	55.75
001-0200-5065	First Aid Expense	100.00	0.00	0.00	100.00	0.00	100.00	100.00
	E01 Sub Totals:	637,347.78	36,402.32	105,315.30	532,032.48	44.85	531,987.63	83.47
E10	Building & Grounds Exp							
001-0200-5102	Repairs & Maint - Building	23,000.00	1,751.71	2,158.90	20,841.10	179.46	20,661.64	89.83
001-0200-5104	Repairs & Maint - Grounds	7,300.00	177.73	188.65	7,111.35	995.44	6,115.91	83.78
001-0200-5110	Utilities - Electric	10,000.00	801.71	2,363.33	7,636.67	0.00	7,636.67	76.37
001-0200-5111	Utilities - Gas	480.00	86.15	171.97	308.03	0.00	308.03	64.17
001-0200-5112	Utilities - Water	500.00	39.48	149.61	350.39	0.00	350.39	70.08
001-0200-5115	Com Exp - Tel Landline.Interne	9,500.00	952.07	2,840.31	6,659.69	0.00	6,659.69	70.10
001-0200-5116	Communication Exp - Cellular	4,920.00	295.17	821.99	4,098.01	63.72	4,034.29	82.00
001-0200-5120	Insurance - Property	956.00	0.00	0.00	956.00	0.00	956.00	100.00
001-0200-5130	Sanitation	1,500.00	251.25	376.66	1,123.34	0.00	1,123.34	74.89
001-0200-5140	Supplies - B&G	500.00	24.23	215.23	284.77	46.11	238.66	47.73
001-0200-5141	Pest/Chem/Seed/Fert	1,020.00	82.13	246.39	773.61	0.00	773.61	75.84
001-0200-5142	Janitorial Supplies and Main	4,000.00	380.80	521.43	3,478.57	179.95	3,298.62	82.47
001-0200-5145	Tools	1.500.00	199.58	199.58	1,300.42	731.07	569.35	37.96
	E10 Sub Totals:	65,176.00	5,042.01	10,254.05	54,921.95	2,195.75	52,726.20	80.90
			N)					
E20	Vehicle Expense	4 500 00	318.31	1 337 78	3 162 22	30.33	3.131.89	69.60
		00.000.		151637	7 183 63	12.00	7 171 63	82.43
0175-0020-100	Service & Kepair - venicie	0,100.00	1,0110,1	10.010.1	0,001,1	00.01	200.60	1910
001-0200-5225	Insurance Expense - Vehicle	1,376.93	0.00	1,0/6.24	500.69	0.00	60.000	40.12
	E20 Sub Totals:	14,576.93	1,390.08	3,930.39	10,646.54	42.33	10,604.21	72.75
F30	Supply Expense							
001-0200-5300	Supplies - Office	1,250.00	143.93	433.45	816.55	631.53	185.02	14.80
001-0200-5302	Supplies - Kitchen	350.00	4.53	4.53	345.47	16.68	328.79	93.94
001-0200-5306	Supplies - Food Allowance	1,000.00	3.08	3.08	996.92	0.00	996.92	99.69
001-0200-5322	Supplies - Operating	9,300.00	0.00	132.36	9,167.64	0.00	9,167.64	98.58
001-0000-5350	Postage Expense	600.00	4.77	126.99	473.01	83.77	389.24	64.87
000-100	Medicine Expense	9.000.00	827.51	1,678.86	7,321.14	117.72	7,203.42	80.04
001-0200-5371	Spav & Ncuter Vouchers	1,000.00	0.00	30.00	970.00	0.00	970.00	97.00
	E30 Sub Totals:	22,500.00	983.82	2,409.27	20,090.73	849.70	19,241.03	85.52

Account Number	Description	Budget Amount	Period Amount	YTD Amount	YTD Var	Encumbered Amount	Available	% Available
E40 001-0200-5475 001-0200-5480	Operations Expense Credit Card Fees Dues & Subscriptions	3,120.00 12,825.00	51.03 0.00	311.90	2,808.10 12,825.00	0.00	2,808.10 12,825.00	90.00 100.00
	E40 Sub Totals:	15,945.00	51.03	311.90	15,633.10	0.00	15,633.10	98.04
ESS 001-0200-5577	Professional Services Prof Services - Incineration & Disp	4,000.00	120.00	405.00	3,595.00	0.00	3,595.00	89.88
001-0200-5589	Prof Services - Printing	1,000.00	0.00	0.00	1,000.00	0.00	1,000.00	100.00
001-0200-5592	Prof Services - Veterinarian	25,000.00	2,396.32	4,207.74	20,792.26	80.00	20,712.26	82.85
001-0200-5593	Animal Care Charges	5,000.00	142.11	299.39	4,700.61	30.72	4,669.89	93.40
	E55 Sub Totals:	35,000.00	2,658.43	4,912.13	30,087.87	110.72	29,977.15	85.65
E60	Miscellaneous Expense	00 000 1	00 374	00 217	00 565		00 202	
001-0200-2000	Hardware - New & Renewals	1 500.00	00.0	00.0	1 500 00	7 870 38	-6 370 38	00.00
001-0200-5606	IT Projects & Labor	9.150.00	0.00	3.516.00	5.634.00	0.00	5.634.00	61.57
001-0200-5608	Software - New & Renewals	1,500.00	0.00	1,699.42	-199.42	0.00	-199.42	0.00
001-0200-5614	Copiers & Maintenance	0.00	0.00	0.00	0.00	0.00	0.00	0.00
	E60 Sub Totals:	13,150.00	475.00	5,690.42	7,459.58	7,870.38	-410.80	0.00
E80	Fixed Assets							
001-0200-5808	Fixed Assets - Vehicles	40,000.00	389.76	779.52	39,220.48	48,717.00	-9,496.52	0.00
	E80 Sub Totals:	40,000.00	389.76	779.52	39,220.48	48,717.00	-9,496.52	0.00
E85 001-0200-5850	Interest Expense Interest Expense	0.00	0.00	0.00	0.00	0.00	0.00	0.00
	E85 Sub Totals:	0.00	0.00	0.00	0.00	0.00	0.00	0.00
	Expense Sub Totals:	843,695.71	47,392.45	133,602.98	710,092.73	59,830.73	650,262.00	77.07
Dept 001-0300	Dept 0200 Sub Totals: Court	214,361.71	-3,858.55	-20,667.88	235,029.59	59,830.73		
R40 001-0300-4400	Fines & Forfeitures Act 316 of 1991 Revenue	200.00	18.12	54.36	145.64	0.00	145.64	72.82
001-0300-4412	City Attorney Reim	26,000.00	2,190.68	6,572.04	19,427.96	0.00	19,427.96	74.72
001-0300-4414	Court Fines	400,000.00	3,352.50	24,560.30	375,439.70	0.00	375,439.70	93.86
001-0300-4416	District Court Reim	14,000.00	1,181.04	3,543.12	10,456.88	0.00	10,456.88	74.69
001-0300-4424	Judge Retirement Reim	4,700.00	394.84	1,184.52	3,515.48	0.00	3,515.48	74.80
001-0300-4426	Ordinance 89-15 Revenue	23,000.00	1,966.60	5,899.80	17,100.20	0.00	17,100.20	74.35
001-0300-4428	Warrant Fees	65,000.00	26,700.75	64,634.15	365.85	0.00	365.85	0.56

Account Number	Description	Budget Amount	Period Amount	YTD Amount	YTD Var	Encumbered Amount	Available	% Available
	R40 Sub Totals:	532,900.00	35,804.53	106,448.29	426,451.71	0.00	426,451.71	80.02
R60 001-0300-4600	Miscellancous Revenuc Miscellancous Revenuc	50,520.00	7,646.34	12,764.24	37,755.76	0.00	37,755.76	74.73
	R60 Sub Totals:	50,520.00	7,646.34	12,764.24	37,755.76	0.00	37,755.76	74.73
R64 001-0300-4640	Reimbursement Saline County	160,000.00	59,122.32	59,122.32	100,877.68	0.00	100,877.68	63.05
		160 000 001	CE CCI 05	CE CCI 05	100 877 68	00.0	100.877.68	63.05
	K64 Sub Iotals:	00.000,001	70.77160	20.371.600	001100001			
	Revenue Sub Totals:	743,420.00	102,573.19	178,334.85	565,085.15	0.00	565,085.15	76.01
E01	Personnel Expense						00 207 000	
001-0300-5000	Salary Expense	295,890.71	00.044.80	01,202.13	228,087.98 500.00	0.00	500.00	100.001
0102-02010	Overume Expense FICA Exnense	00.000	0.00	4.939.68	17.734.46	0.00	17.734.46	78.21
001-0300-5022	Unemployment Expense	420.00	0.00	15.37	404.63	0.00	404.63	96.34
001-0300-5025	Worker's Comp Expense	1,300.00	0.00	2,111.14	-811.14	0.00	-811.14	0.00
001-0300-5030	APERS Expense	45,407.06	3,453.86	10,295.45	35,111.61	0.00	35,111.61	77.33
001-0300-5038	Pension Expense-Judge Rtmnt	10,000.00	0.00	0.00	10,000.00	0.00	10,000.00	100.00
001-0300-5040	Health Insurance Expense	44,748.24	4,157.90	12,473.70	32,274.54	0.00	32,274.54	72.12
001-0300-5050	Physical & Drug Screen Exp	300.00	00.00	0.00	300.00	0.00	300.00	100.00
001-0300-5055	Uniform Expense	500.00	00.00	0.00	500.00	0.00	500.00	100.00
001-0300-5060	Travel & Training Expense	10,500.00	00.00	0.00	10,500.00	0.00	10,500.00	100.00
001-0300-5070	Judge - Share to State	30,000.00	2,405.18	7,215.54	22,784.46	0.00	22,784.46	75.95
	E01 Sub Totals:	462,240.15	34,219.31	104,253.61	357,986.54	0.00	357,986.54	77.45
E10	Building & Grounds Exp					1.85.490 - 190.0		
001-0300-5102	Repairs & Maint - Building	11,000.00	0.00	0.00	11,000.00	0.00	11,000.00	100.00
001-0300-5110	Utilities - Electric	6,000.00	406.76	1,162.01	4,837.99	0.00	4,837.99	80.63
001-0300-5111	Utilities - Gas	1,200.00	268.42	681.34	518.66	0.00	518.66	43.22
001-0300-5112	Utilities - Water	650.00	47.46	147.35	502.65	0.00	502.65	77.33
001-0300-5115	Com Exp - Tel Landline.Interne	3,216.00	327.87	981.96	2,234.04	0.00	2,234.04	69.47
001-0300-5130	Sanitation	1,080.00	172.50	258.75	821.25	0.00	821.25	76.04
001-0300-5142	Janitorial Supplies and Main	500.00	522.64	522.64	-22.64	74.79	-97.43	0.00
	E10 Sub Totals:	23,646.00	1,745.65	3,754.05	19,891.95	74.79	19,817.16	83.81
E30	Supply Expense							
001-0300-5300	Supplies - Office	9,000.00	406.00	1,285.80	7,714.20	149.58	7,564.62	84.05
001-0300-5350	Postage Expense	2,000.00	110.89	389.66	1,610.34	83.77	1,526.57	76.33
	E30 Sub Totals:	11,000.00	516.89	1,675.46	9,324.54	233.35	9,091.19	82.65
GL-Budget Status (4/11/2022 - 11:19 AM)	AM)							Page 8

Account Number	Description	Budget Amount	Period Amount	YTD Amount	YTD Var	Encumbered Amount	Available	% Available
E40 001-0300-5480	Operations Expense Dues & Subscriptions	3,000.00	0.00	1,359.08	1,640.92	0.00	1,640.92	54.70
	E40 Sub Totals:	3,000.00	0.00	1,359.08	1,640.92	0.00	1,640.92	54.70
E55 001-0300-5553	Professional Services Prof Services - Advertising	500.00	0.00	0.00	500.00	00.0	500.00	100.00
001-0300-5589	Prof Services - Printing	5,000.00	0.00	0.00	5,000.00	0.00	5,000.00	100.00
	E55 Sub Totals:	5,500.00	0.00	0.00	5,500.00	0.00	5,500.00	100.00
E60	Miscellaneous Expense		00 0					
001-0300-5614	Soltware - New & Reflewals Copiers & Maintenance	3,168.00	526.48	743.85	2,424.15	0.00 265.00	2,159.15	68.15
	E60 Sub Totals:	4,440.00	526.48	743.85	3,696.15	265.00	3,431.15	77.28
	Expense Sub Totals:	509,826.15	37,008.33	111,786.05	398,040.10	573.14	397,466.96	77.96
		20 002 000						
Dept 001-0400	Dept 0300 Sub Totals: Parks	-233,593.85	-65,564.86	-66,548.80	-167,045.05	573.14		
	Intergovernmental Tsfrs							
001-0400-4627	Xfer Designated Tax Vfsr Dark 1/8 O. & M	593,834.00 742 292 00	49,486.00 61 858 00	148,458.00	556 718 00	0.00	445,376.00 556 718 00	75.00
001-0400-4026	ALCE FAIR 1/8 U & M	142,292.00	00.000,10	00.4/0.001	00.01/.000	0.00	00.817,000	00.0/
	R62 Sub Totals:	1,336,126.00	111,344.00	334,032.00	1,002,094.00	0.00	1,002,094.00	75.00
R66 001-0400-4900	Sale of Equipment Sale of Fixed Assets	0.00	0.00	0.00	0.00	0.00	0.00	0.00
	R66 Sub Totals:	0.00	0.00	0.00	0.00	0.00	0.00	0.00
	Revenue Sub Totals:	1,336,126.00	111,344.00	334,032.00	1,002,094.00	0.00	1,002,094.00	75.00
E01	Personnel Expense							
001-0400-5000	Salary Expense	409,938.00	28,450.27	83,981.29	325,956.71	0.00	325,956.71	79.51
001-0400-5005	Fart 11me Labor SWR Reimbursement	00.000,02	15 415 50	26 246 50	138 739 50	0.00	138 730 50	75.00
001-0400-5010	Overtime Expense	7.000.00	0.00	0.00	7.000.00	0.00	7,000.00	100.00
001-0400-5020	FICA Expense	34,648.61	2,241.38	6,618.94	28,029.67	0.00	28,029.67	80.90
001-0400-5022	Unemployment Expense	900.00	0.00	11.60	888.40	0.00	888.40	98.71
001-0400-5025	Worker's Comp Expense	11,000.00	0.00	12,224.00	-1,224.00	0.00	-1,224.00	0.00
001-0400-5030	APERS Expense	63,555.99	4,358.60	12,865.98	50,690.01	0.00	50,690.01	79.76
001-0400-5040	Health Insurance Expense	83,322.78	5,648.10	16,946.18	66,376.60	0.00	66,376.60	79.66
001-0400-5050	Physical & Drug Screen Exp	1,050.00	0.00	0.00	1,050.00	0.00	1,050.00	100.00
001-0400-5055	Uniform Expense	500.00	0.00	0.00	500.00	0.00	500.00	100.00
GL-Budget Status (4/11/2022 - 11:19 AM)	AM)							Page 9

Account Number	Description	Budget Amount	Period Amount	YTD Amount	YTD Var	Encumbered Amount	Available	% Available
001-0400-5057 001-0400-5060	Vehicle Allowance Travel & Training Expense	6,000.00 10,400.00	461.54 99.00	1,384.62 1,686.00	4,615.38 8,714.00	0.00 440.00	4,615.38 8,274.00	76.92 79.56
	E01 Sub Totals:	843,301.38	57,684.25	184,988.75	658,312.63	440.00	657,872.63	78.01
E10	Building & Grounds Exp	00 965 1	00.0	00.0	1 526.00	00.0	1 526 00	100.00
001-0400-5145 001-0400-5145	Insurance - Property Tools	2,000.00	0.00	397.75	1,602.25	126.86	1,475.39	73.77
	E10 Sub Totals:	3,526.00	0.00	397.75	3,128.25	126.86	3,001.39	85.12
E20	Vehicle Expense							
001-0400-5200	Fuel Expense	15,000.00	1,624.64	4,320.87	10,679.13	0.00	10,679.13	71.19
001-0400-5210	Service & Repair - Vehicle	10,000.00	0.00	1,547.86	8,452.14	0.00	8,452.14	84.52
001-0400-5225	Insurance Expense - Vehicle	5,133.39	0.00	5,187.58	-54.19	-16.25	-37.94	0.00
	E20 Sub Totals:	30,133.39	1,624.64	11,056.31	19,077.08	-16.25	19,093.33	63.36
E30	Supply Expense							
001-0400-5350	Postage Expense	600.00	00.0	98.37	501.63	83.77	417.86	69.64
	E20 Cut Tatalar	600.00	00.0	98.37	501.63	83.77	417.86	69.64
	1200 200 10tals.							
E40 001-0400-5535	Operations Expense Sales Tax Expense	1,000.00	0.00	588.66	411.34	0.00	411.34	41.13
	EAO Cub Totalor	1 000 00	00.0	588.66	411.34	0.00	411.34	41.13
	E40 Sub 10tals.	00.0001	0000					
E55	Professional Services	00 000 2	00.0	00.0	2 000 00	00.0	5 000 00	100.00
001-0400-200	Prol Services - Accig & Audit	00.000.0	00.0	00.00	00.000,0	00.0	00,000,00	00.001
001-0400-5586	Prof Services - Other	30,550.00	4,730.00	8,090.00	22,460.00	1,655.00	00.008,02	08.10
	E55 Sub Totals:	35,550.00	4,730.00	8,090.00	27,460.00	1,655.00	25,805.00	72.59
E60	Miscellaneous Exnense							
001-0400-5600	Miscellaneous Expense	0.00	0.00	0.00	0.00	77.73	-77.73	0.00
001-0400-5604	Hardware - New & Renewals	2,500.00	0.00	0.00	2,500.00	0.00	2,500.00	100.00
001-0400-5608	Software - New & Renewals	15,605.00	11,875.00	13,574.42	2,030.58	0.00	2,030.58	13.01
001-0400-5614	Copiers & Maintenance	0.00	0.00	0.00	0.00	0.00	0.00	0.00
	E60 Sub Totals:	18,105.00	11,875.00	13,574.42	4,530.58	77.73	4,452.85	24.59
E72	Bond Expense							
001-0400-5840	Principal for Loans	71,993.08	10,989.01	21,886.92	50,106.16	0.00	50,106.16	69.60
	E72 Sub Totals:	71,993.08	10,989.01	21,886.92	50,106.16	0.00	50,106.16	69.60
E80	Fixed Assets							
001-0400-5808	Fixed Assets - Vehicles	0.00	3,508.86	3,508.86	-3,508.86	0.00	-3,508.86	0.00
001-0400-5810	Fixed Assets - Equipment	0.00	0.00	14,572.22	-14,572.22	0.00	-14,572.22	0.00
GL-Budget Status (4/11/2022 - 11:19 AM)	(6 AM)							Page 10

Page 10

Account Number	Description	Budget Amount	Period Amount	YTD Amount	YTD Var	Encumbered Amount	Available	% Available
	E80 Sub Totals:	0.00	3,508.86	18,081.08	-18,081.08	0.00	-18,081.08	0.00
E85 001-0400-5850	Interest Expense Interest Expense	1,038.88	121.98	396.07	642.81	0.00	642.81	61.88
	E85 Sub Totals:	1,038.88	121.98	396.07	642.81	0.00	642.81	61.88
	Expense Sub Totals:	1,005,247.73	90,533.74	259,158.33	746,089.40	2,367.11	743,722.29	73.98
Dept 001-0410	Dept 0400 Sub Totals: Parks - Mills Park & Pool	-330,878.27	-20,810.26	-74,873.67	-256,004.60	2,367.11		
001-0410-4500	Sate of Services Mills Pool-Admin/Concessions	6,000.00	0.00	0.00	6,000.00	0.00	6,000.00	100.00
001-0410-4532	Admissions	59,000.00	3,426.00	3,426.00	55,574.00	0.00	55,574.00	94.19
001-0410-4534	Pavillion Fccs	6,000.00	1,090.00	1,985.00	4,015.00	0.00	4,015.00	66.92
	R50 Sub Totals:	71,000.00	4,516.00	5,411.00	65,589.00	0.00	65,589.00	92.38
	Revenue Sub Totals:	71,000.00	4,516.00	5,411.00	65,589.00	0.00	65,589.00	92.38
E01	Personnel Expense							
001-0410-5001	Part Time Labor	23,000.00	0.00	0.00	23,000.00	0.00	23,000.00	100.00
001-0410-5020	FICA Expense	1,759.50	0.00	0.00	1,759.50	0.00	1,759.50	100.00
001-0410-5025	Workers Comp Expense	0.00	0.00	0.00	0.00	0.00	0.00	0.00
001-0410-5050	Physical & Drug Screen Exp	0.00	0.00	0.00	0.00	0.00	0.00	0.00
	E01 Sub Totals:	24,759.50	0.00	0.00	24,759.50	0.00	24,759.50	100.00
E10 001-0410-5102	Building & Grounds Exp Renairs & Maint - Building	00 000 0	00.00	00.0	00000	00.0	00 000 6	100.001
001-0410-5104	Repairs & Maint - Grounds	13.000.00	0.00	0.00	13.000.00	0.00	13.000.00	100.00
001-0410-5105	Repairs & Maint - Pool	5,000.00	884.77	77.606	4,090.23	192.29	3,897.94	77.96
001-0410-5110	Utilities - Electric	7,000.00	866.22	2,698.94	4,301.06	0.00	4,301.06	61.44
001-0410-5111	Utilities - Gas	150.00	11.37	45.32	104.68	0.00	104.68	69.79
001-0410-5112	Utilities - Water	1,500.00	45.88	144.90	1,355.10	0.00	1,355.10	90.34
001-0410-5115	Com Exp - Tel Landline.Interne	1,620.00	135.93	405.83	1,214.17	0.00	1,214.17	74.95
001-0410-5120	Insurance - Property	500.00	0.00	0.00	500.00	0.00	500.00	100.00
	E10 Sub Totals:	30,770.00	1,944.17	4,204.76	26,565.24	192.29	26,372.95	85.71
E30	Supply Expense							
001-0410-5308	Supplies - Concession	3,500.00	0.00	0.00	3,500.00	0.00	3,500.00	100.00
001-0410-5328	Supplies - Pools	12,000.00	0.00	0.00	12,000.00	596.38	11,403.62	95.03
	E30 Sub Totals:	15,500.00	0.00	0.00	15,500.00	596.38	14,903.62	96.15
GL-Budget Status (4/11/2022 - 11:19 AM)	(M)							Page 11

Account Number	Description	Budget Amount	Period Amount	YTD Amount	YTD Var	Encumbered Amount	Available	% Available
E80 001-0410-5816	Fixed Assets Fixed Assets - Infrastruture	375,000.00	0.00	0.00	375,000.00	0.00	375,000.00	100.00
	E80 Sub Totals:	375,000.00	0.00	0.00	375,000.00	0.00	375,000.00	100.00
	Expense Sub Totals:	446,029.50	1,944.17	4,204.76	441,824.74	788.67	441,036.07	98.88
Dept 001-0420	Dept 0410 Sub Totals: Parks - Midland	375,029.50	-2,571.83	-1,206.24	376,235.74	788.67		
R74 001-0420-4740	Sponsorships User Agre Fees/Sponsors	24,000.00	0.00	0.00	24,000.00	0.00	24,000.00	100.00
	R74 Sub Totals:	24,000.00	0.00	0.00	24,000.00	0.00	24,000.00	100.00
	Revenue Sub Totals:	24,000.00	0.00	0.00	24,000.00	0.00	24,000.00	100.00
E10	Building & Grounds Exp		00 100 0	03 202 0	CF C03 01	10.805.1	82 191 81	P9 C9
001-0420-5104 001-0420-5110	Repairs & Maint - Grounds Unificies - Electric	29,000.00 18.744.00	9,094.59 1.327.00	27.717.2	19,092.42	0.00	16,026.28	85.50
001-0420-5112	Utilities - Water	1,380.00	118.57	351.20	1,028.80	0.00	1,028.80	74.55
	E10 Sub Totals:	49,124.00	10,539.96	12,376.50	36,747.50	1,528.04	35,219.46	71.70
E80 001-0420-5816	Fixed Assets Fixed Assets Infrastructure	0.00	0.00	0.00	0.00	344,500.00	-344,500.00	0.00
	E80 Sub Totals:	0.00	0.00	0.00	0.00	344,500.00	-344,500.00	0.00
	Expense Sub Totals:	49,124.00	10,539.96	12,376.50	36,747.50	346,028.04	-309,280.54	0.00
0610 100	Dept 0420 Sub Totals: Darks - Bishow	25,124.00	10,539.96	12,376.50	12,747.50	346,028.04		
Dept 001-04-20 R30 001-0430-4300	name - Distrop Membership Fees Membership Family	335,000.00	13,881.25	36,963.75	298,036.25	0.00	298,036.25	88.97
001-0430-4304	Membership Silver Sneakers	35,000.00	3,919.50	11,357.50	23,642.50	0.00	23,642.50	67.55
	R30 Sub Totals:	370,000.00	17,800.75	48,321.25	321,678.75	0.00	321,678.75	86.94
R33 001-0430-4332	Rental Fees Equipment Rental	80,545.00	3,705.00	8,975.00	71,570.00	0.00	71,570.00	88.86
001-0430-4340	Room Rental Party Room	15,000.00	1,200.00	2,355.00	12,645.00	0.00	12,645.00	84.30
001-0430-4350	Use Agreement Fccs	26,450.00	6,000.00	6,000.00	20,450.00	0.00	20,450.00	77.32
001-0430-4354	Tournaments	65,000.00	3,740.00	5,720.00	59,280.00	0.00	59,280.00	91.20
	R33 Sub Totals:	186,995.00	14,645.00	23,050.00	163,945.00	0.00	163,945.00	87.67
GI -Rudoet Status (4/11/2022 - 11·19 AM)	AM							Page 12

Account Number	Description	Budget Amount	Period Amount	YTD Amount	YTD Var	Encumbered Amount	Available	% Available
R36	Park Program Fees							
001-0430-4364	Basketball	63,000.00	30.00	-136.00	63,136.00	0.00	63,136.00	100.22
001-0430-4366	BASS Swim Program	38,000.00	3,079.00	8,729.40	29,270.60	0.00	29,270.60	77.03
001-0430-4382	Pool Swim Lessons	55,000.00	6,214.60	11,959.00	43,041.00	0.00	43,041.00	78.26
	B36 Sub Totale.	156 000 00	09 262 6	20.552.40	135 447 60	00.0	135 447 60	58.98
			00.070.0	01.900.09	00.111.001	0.00	00.7++,001	00.00
R50	Sale of Services	00 000 32	3 540 55	30 446 3	50 755 05	00.0	20 755 05	10 50
	Concessions - Distrop	00,000,01	0.040.0	00.444.00 20.102 E	25.001,00	0.00	06.001,00	10.69
001-0450-41214	Daily Admissions Adults	00.000,66	00.041.0	C7.180,1	c/.81c,12	0.00	c/.918./2	c0.8/
001-0430-4530	Merchandise Sales	10,000.00	22.00	513.50	9,486.50	0.00	9,486.50	94.87
001-0430-4534	Red Cross Programs	12,000.00	3,700.00	3,950.00	8,050.00	0.00	8,050.00	67.08
	R50 Sub Totals:	132,000.00	10,415.55	17,388.80	114,611.20	0.00	114,611.20	86.83
R60	Miscellaneous Revenue							
001-0430-4600	Miscellaneous Revenue	5,000.00	293.37	3,096.56	1,903.44	0.00	1,903.44	38.07
	R60 Sub Totals:	5,000.00	293.37	3,096.56	1,903.44	0.00	1,903.44	38.07
R74	Sponsorships							
001-0430-4740	User Agre Fees/Sponsors	98,500.00	5,000.00	13,493.21	85,006.79	0.00	85,006.79	86.30
	R74 Sub Totals:	98,500.00	5,000.00	13,493.21	85,006.79	0.00	85,006.79	86.30
	Revenue Sub Totals:	948,495,00	57.478.27	125.902.22	822 592 78	0.00	877 597 78	86.73
							0	C1.00
E01	Personnel Expense							
001-0430-5000	Salary Expense	380,569.00	28,748.22	80,999.65	299,569.35	0.00	299,569.35	78.72
001-0430-5001	Part Time Labor	185,000.00	18,626.38	49,998.58	135,001.42	0.00	135,001.42	72.97
001-0430-5010	Overtime Expense	5,000.00	1,247.88	2,744.51	2,255.49	0.00	2,255.49	45.11
001-0430-5020	FICA Expense	43,647.95	3,804.75	10,410.45	33,237.50	0.00	33,237.50	76.15
001-0430-5022	Unemployment Expense	1,540.00	0.00	145.92	1,394.08	0.00	1,394.08	90.52
001-0430-5025	Worker's Comp Expense	4,200.00	0.00	4,667.46	-467.46	0.00	-467.46	0.00
001-0430-5030	APERS Expense	58,750.17	4,595.41	12,829.60	45,920.57	0.00	45,920.57	78.16
001-0430-5040	Health Insurance Expense	52,971.96	4,327.72	11,305.56	41,666.40	0.00	41,666.40	78.66
001-0430-5050	Physical & Drug Screen Exp	1,200.00	0.00	59.80	1,140.20	14.95	1,125.25	93.77
001-0430-5055	Uniform Expense	4,000.00	0.00	157.49	3,842.51	0.00	3,842.51	96.06
	E01 Sub Totals:	736,879.08	61,350.36	173,319.02	563,560.06	14.95	563,545.11	76.48
E10	Building & Grounds Exp							
001-0430-5102	Repairs & Maint - Building	55.400.00	7.331.14	10.046.70	45.353.30	16.501.47	28.851.83	52.08
001-0430-5104	Renairs & Maint - Grounds	78 000 00	6.694.45	12.219.82	65 780 18	12 076 26	53 703 92	68.85
001-0430-5105	Renairs & Maint - Pool	55 000 00	47 161 16	55 907 91	10 200-	27 847 73	25 770 64	00.00
	Domino & Maint Calcob Dod	0000012	000	000	10.000 0		10:01 1:00- E	0.00
001-0430-5106	Kepairs & Maint - Splash Pad	/,000.00	0.00	0.00	7,000.00	0.00	7,000.00	100.00
001-0430-5110	Utilities - Electric	220,000.00	15,224.87	50,517.11	169,482.89	0.00	169,482.89	77.04
GL-Budget Status (4/11/2022 - 11:19 AM)	AM)							Page 13

Account Number	Description	Budget Amount	Period Amount	YTD Amount	YTD Var	Encumbered Amount	Available	% Available
		00 000 00	03 L10 L		17 680 03	00.0	17 689 93	46.55
001-0430-5111	Utilities - Gas	38,000.00	00./18./	10.01 6,02	cc.coo,/1	00.0	0000011	C0.04
001-0430-5112	Utilities - Water	8,984.00	596.84	1,633.30	7,350.70	0.00	0/.065.1	01.02
001-0430-5115	Com Exp - Tel Landline.Interne	21,804.00	1,798.94	5,375.53	16,428.47	0.00	16,428.47	75.35
001-0430-5116	Communication Exp - Cellular	6,240.00	518.36	1,555.40	4,684.60	0.00	4,684.60	75.07
001-0430-5120	Insurance - Property	38,230.00	0.00	0.00	38,230.00	0.00	38,230.00	100.00
001-0430-5130	Sanitation	34,500.00	0.00	4,996.40	29,503.60	5,000.00	24,503.60	71.02
001-0430-5140	Supplies - B&G	2,000.00	151.06	151.06	1,848.94	0.00	1,848.94	92.45
001-0430-5142	Janitorial Supplies and Main	25,000.00	3,010.92	3,909.63	21,090.37	1,021.40	20,068.97	80.28
	E10 Sub Totals:	590,158.00	90,305.24	166,617.93	423,540.07	69,466.86	354,073.21	60.00
001	Vehicle Evnoree							
E20 001-0430-5212	venicie Expense Service & Repair - Equipment	20,000.00	107.81	4,882.09	15,117.91	595.58	14,522.33	72.61
	E20 Sub Totals:	20,000.00	107.81	4,882.09	15,117.91	595.58	14,522.33	72.61
E30	Supply Expense							
001-0430-5300	Supplies - Office	2,500.00	445.15	1,007.24	1,492.76	24.92	1,467.84	58.71
001-0430-5308	Supplies - Concession	60,000.00	4,569.38	6,048.51	53,951.49	0.00	53,951.49	89.92
001-0430-5330	Supplies - Park Programs	14,000.00	2,038.52	2,608.36	11,391.64	3,803.09	7,588.55	54.20
001-0430-5332	Supplies - Resale Merchandise	6,000.00	42.12	61.57	5,938.43	0.00	5,938.43	98.97
	E30 Sub Totals:	82,500.00	7,095.17	9,725.68	72,774.32	3,828.01	68,946.31	83.57
E40	Operations Expense							
001-0430-5460	BASS Program Expense	12,000.00	1,859.00	3,395.75	8,604.25	44.47	8,559.78	71.33
001-0430-5461	Aquatic Program Expense	6,000.00	347.21	2,339.43	3,660.57	440.08	3,220.49	53.67
001-0430-5475	Credit Card Fees	9,780.00	531.93	1,433.57	8,346.43	63.04	8,283.39	84.70
001-0430-5480	Dues & Subscriptions	1,843.40	0.00	0.00	1,843.40	875.00	968.40	52.53
	E40 Sub Totals:	29,623.40	2,738.14	7,168.75	22,454.65	1,422.59	21,032.06	71.00
E55	Professional Services							
001-0430-5553	Prof Services - Advertising	3,500.00	00.00	0.00	3,500.00	0.00	3,500.00	100.00
001-0430-5585	Prof Services - Basketball	38,000.00	8,255.56	23,780.39	14,219.61	0.00	14,219.61	37.42
001-0430-5586	Prof Services - Other	87,000.00	3,045.88	6,558.39	80,441.61	897.33	79,544.28	91.43
001-0430-5587	Prof Services - Aerobic Instr	62,220.00	3,110.00	6,040.00	56,180.00	0.00	56,180.00	90.29
001-0430-5589	Prof Services - Printing	5,000.00	0.00	00.00	5,000.00	29.66	4,970.34	99.41
	E55 Sub Totals:	195,720.00	14,411.44	36,378.78	159,341.22	926.99	158,414.23	80.94
E60	Miscellaneous Expense							00.0
001-0430-5485	Inspections & Monitoring	3,900.00	303.25	303.25	3,596.75	3,938.00	-341.25	0.00
	E60 Sub Totals:	3,900.00	303.25	303.25	3,596.75	3,938.00	-341.25	00.00
E80	Fixed Assets							100.001
001-0430-5810	Fixed Assets - Equipment	15,000.00	0.00	0.00	15,000.00	0.00	15,000.00	100.00
GL-Budget Status (4/11/2022 - 11:19 AM)	(MA 91:11							Page 14

Account Number	Description	Budget Amount	Period Amount	YTD Amount	YTD Var	Encumbered Amount	Available	% Available
001-0430-5816	Fixed Assets - Infrastructure	66,225.00	0.00	0.00	66,225.00	58,725.00	7,500.00	11.33
	E80 Sub Totals:	81,225.00	00.00	0.00	81,225.00	58,725.00	22,500.00	27.70
	Expense Sub Totals:	1,740,005.48	176,311.41	398,395.50	1,341,609.98	138,917.98	1,202,692.00	69.12
Dept 001-0440 R36	Dept 0430 Sub Totals: Parks - Alcoa Park Program Fees	791,510.48	118,833.14	272,493.28	519,017.20	138,917.98		
001-0440-4260	Parks Rental	1,000.00	140.00	140.00	860.00	0.00	860.00	86.00
R64	R36 Sub Totals: Reimbursement	1,000.00	140.00	140.00	860.00	0.00	860.00	86.00
001-0440-4640	Reimbursement Revenue	0.00	0.00	0.00	0.00	0.00	0.00	0.00
874	R64 Sub Totals: Snoncorchine	0.00	0.00	0.00	0.00	0.00	0.00	0.00
001-0440-4740	User Agre Fees/Sponsors	5,000.00	0.00	0.00	5,000.00	0.00	5,000.00	100.00
	R74 Sub Totals:	5,000.00	0.00	0.00	5,000.00	0.00	5,000.00	100.00
	Revenue Sub Totals:	6,000.00	140.00	140.00	5,860.00	0.00	5,860.00	97.67
001-0440-5104	Repairs & Maint - Grounds	15,000.00	3,896.10	3,896.10	11,103.90	121.29	10,982.61	73.22
001-0440-5110 001-0440-5112	Utilities - Electric Utilities - Water	3,500.00 1,056.00	755.01 73.11	2,869.81 216.61	630.19 839.39	0.00	630.19 839.39	18.01 79.49
	E10 Sub Totals:	19,556.00	4,724.22	6,982.52	12,573.48	121.29	12,452.19	63.67
E80 001-0440-5816	Fixed Assets Fixed Assets - Infrastructure	0.00	0.00	0.00	0.00	0.00	0.00	0.00
	E80 Sub Totals:	0.00	0.00	0.00	0.00	0.00	0.00	0.00
	Expense Sub Totals:	19,556.00	4,724.22	6,982.52	12,573.48	121.29	12,452.19	63.67
Dept 001-0450	Dept 0440 Sub Totals: Parks - Ashley	13,556.00	4,584.22	6,842.52	6,713.48	121.29		
R36 001-0450-4260	Park Program Fees Parks Rental	5,000.00	560.00	1,015.00	3,985.00	0.00	3,985.00	79.70
	R36 Sub Totals:	5,000.00	560.00	1,015.00	3,985.00	0.00	3,985.00	79.70

Page 15

Account Number	Description	Budget Amount	Period Amount	YTD Amount	YTD Var	Encumbered Amount	Available	% Available
		00 000 2	00 09 5	015101	3 985 00	00.0	3 985 00	79.70
	Revenue Sub Totals:	00.000,0	00.000	00.010,1	00.000.0	0000		
E10	Building & Grounds Exp	00 000 1	99 009	99 009	PE 00E 9	0.00	6 309 34	90.13
001-0450-5104	Kepairs & Maint - Grounds	1,000.00	00.000	00.0	00000	0.00	4 000 00	100.00
001-0450-5110	Utilities - Electric	4,000.00	00.00	00.0	00.000.F			
	E10 Sub Totals:	11,000.00	690.66	690.66	10,309.34	0.00	10,309.34	93.72
	Expense Sub Totals:	11,000.00	690.66	690.66	10,309.34	0.00	10,309.34	93.72
	E	00 000 9	130.66	02 0C2	6 374 34	00.0		
Dent 001-0500	Dept 04500 Sub Totals: Fire	00:000:0	00.001		1			
	Taxes - Property							
001-0500-4156	Fire Rescue Funds	700.00	0.00	0.00	700.00	0.00	700.00	100.00
		700.00	00.0	00.0	700.00	0.00	700.00	100.00
	KIS Sub Lotals:	00.001	00.0	0000	00000			
R33	Rental Fees		00 012 1	1 540 00	1 540 00	00.0	1 540.00	0.00
001-0500-4350	Use Agreement Fees	0.00	1,540.00	1,540.00	-1,040.00	0.00	00.040.1-	0.00
	R33 Sub Totals:	0.00	1,540.00	1,540.00	-1,540.00	0.00	-1,540.00	0.00
07 Q	Miscellanons Revenue							
001-0500-4600	Miscellaneous Revenue	250.00	232.00	232.00	18.00	0.00	18.00	7.20
	R60 Sub Totals:	250.00	232.00	232.00	18.00	0.00	18.00	1.20
R62	Intergovernmental Tsfrs						00 000 011 1	75 00
001-0500-4627	Xfer Designated Tax	1,484,584.00	123,715.00	371,145.00	1,115,459.00	0.00	1,113,439.00	00.07
001-0500-4629	Xfer Fire Special Tax	2,226,876.00	185,573.00	556,719.00	1,670,157.00	0.00	1,670,157.00	75.00
	R62 Sub Totals:	3,711,460.00	309,288.00	927,864.00	2,783,596.00	0.00	2,783,596.00	75.00
	Revenue Sub Totals:	3,712,410.00	311,060.00	929,636.00	2,782,774.00	0.00	2,782,774.00	74.96
E01	Personnel Expense							
001-0500-5000	Salary Expense	2,585,691.44	172,017.10	534,168.93	2,051,522.51	0.00	2,051,522.51	79.34
001-0500-5005	SWB Reimbursement	184,986.00	15,415.50	46,246.50	138,739.50	0.00	138,739.50	75.00
001-0500-5010	Overtime Expense	234,514.55	14,505.59	54,052.92	180,461.63	0.00	180,461.63	76.95
001-0500-5020	FICA Expense	43,915.17	2,869.24	8,951.42	34,963.75	0.00	34,963.75	79.62
001-0500-5022	Unemployment Expense	3,000.00	0.00	13.71	2,986.29	0.00	2,986.29	99.54
001-0500-5025	Worker's Comp Expense	62,000.00	0.00	57,497.42	4,502.58	0.00	4,502.58	7.26
001-0500-5030	APERS Expense	7,467.72	555.55	1,484.13	5,983.59	0.00	5,983.59	80.13
001-0500-5035	LOPFI Expense	651,293.37	43,287.71	136,857.94	514,435.43	0.00	514,435.43	78.99
001-0500-5036	LOPFI Perm Advance	-170,000.00	0.00	-60.64	-169,939.36	0.00	-169,939.36	0.00
001-0500-5040	Health Insurance Expense	440,880.12	34,100.99	98,982.91	341,897.21	0.00	341,897.21	77.55
GL-Budget Status (4/11/2022 - 11:19 AM)	(W)							Page 16
	-							

Account Number	Description	Budget Amount	Period Amount	YTD Amount	YTD Var	Encumbered Amount	Available	% Available
001-0500-5050	Physical & Drug Screen Exp	7,000.00	0.00	-700.00	7,700.00	44.85	7,655.15	109.36
001-0500-5055	Uniform Expense	20,000.00	975.20	1,752.40	18,247.60	2,453.49	15,794.11	78.97
001-0500-5060	Travel & Training Expense	23,000.00	5,631.00	6,149.00	16,851.00	1,362.18	15,488.82	67.34
001-0500-5061	Training Aids	12,500.00	988.77	1,073.10	11,426.90	0.00	11,426.90	91.42
	E01 Sub Totals:	4,106,248.37	290,346.65	946,469.74	3,159,778.63	3,860.52	3,155,918.11	76.86
E10	Building & Grounds Exp	01 266 26	19 0LS 1	31 236 2	62 370 UL	26 202	10 1 00 1 00	
2016-0060-100	repairs & Maint - Dunung	01.002,10	10.6/C.1	C+.10C,1	67.000,67 01.200	17.070	29,109.40	45.8/
0115-0050-100		00.000.22	14.100.0	10.000,01	29,510.49	0.00	29,310.49	/3.4/
1112-0020-100	Utilities - Gas	00.002,C	1,585.82	5,450.40	2,049.60	0.00	2,049.60	37.27
001-0500-5112	Utilities - Water	7,000.00	434.30	1,230.96	5,769.04	0.00	5,769.04	82.41
c11c-00c0-100	Com Exp - Iel Landline.Interne	21,927,96	2,243.43	6,724.86	21,203.10	0.00	21,203.10	75.92
001-0500-5116	Communication Exp - Cellular	9,780.00	781.72	2,344.46	7,435.54	0.00	7,435.54	76.03
001-0500-5120	Insurance - Property	29,076.00	0.00	0.00	29,076.00	0.00	29,076.00	100.00
001-0500-5130	Sanitation	2,900.00	314.70	1,103.65	1,796.35	0.00	1,796.35	61.94
001-0500-5141	Pest/Chem/Seed/Fert	2,000.00	253.80	253.80	1,746.20	0.00	1,746.20	87.31
001-0500-5142	Janitorial Supplies and Main	13,500.00	910.90	3,583.44	9,916.56	368.69	9,547.87	70.72
001-0500-5145	Tools	2,200.00	30.27	217.93	1,982.07	133.99	1,848.08	84.00
	E10 Sub Totals:	177,017.14	14,620.05	36,860.46	140,156.68	1,198.95	138,957.73	78.50
E20	Vehicle Expense							
001-0500-5200	Fuel Expense	36,000.00	3,825.74	10,192.43	25,807.57	68.12	25,739.45	71.50
001-0500-5210	Service & Repair - Vehicle	9,700.00	108.77	329.98	9,370.02	346.99	9,023.03	93.02
001-0500-5212	Service & Repair - Equipment	3,000.00	250.44	294.80	2,705.20	202.31	2,502.89	83.43
001-0500-5216	Service & Repair - Apparatus	42,000.00	3,323.56	6,655.48	35,344.52	2,239.87	33,104.65	78.82
001-0500-5218	Tire Expense	14,348.60	499.78	8,018.10	6,330.50	0.00	6,330.50	44.12
001-0500-5225	Insurance Expense - Vehicle	22,998.46	0.00	19,446.15	3,552.31	0.00	3,552.31	15.45
001-0500-5230	Radios	5,500.00	147.46	547.46	4,952.54	0.00	4,952.54	90.05
	E20 Sub Totals:	133,547.06	8,155.75	45,484.40	88,062.66	2,857.29	85,205.37	63.80
E30	Supply Expense							
001-0500-5300	Supplies - Office	3,250.00	4.40	377.58	2,872.42	9.58	2,862.84	88.09
001-0500-5302	Supplies - Kitchen	1,200.00	8.89	174.33	1,025.67	155.21	870.46	72.54
001-0500-5306	Supplies - Food Allowance	43,800.00	3,393.50	6,098.30	37,701.70	3,338.29	34,363.41	78.46
001-0500-5318	Supplies - Foam	1,500.00	1,461.34	1,461.34	38.66	0.00	38.66	2.58
001-0500-5320	Supplies - Hazardous Mat'l	2,000.00	513.59	541.06	1,458.94	30.84	1,428.10	71.41
001-0500-5323	Material and Maint	100,420.00	60.39	60.39	100,359.61	160.41	100,199.20	99.78
001-0500-5350	Postage Expense	650.00	17.53	155.82	494.18	83.78	410.40	63.14
	E30 Sub Totals:	152,820.00	5.459.64	8.868.82	143.951.18	3.778.11	140.173.07	<i>CL</i> 16
140								
1540 001-0500-5480	Operations Expense Dues & Subscriptions	1,000.00	266.00	266.00	734.00	0.00	734.00	73.40
GL-Budget Status (4/11/2022 - 11:19 AM)	M)							Page 17

Account Number	Description	Budget Amount	Period Amount	YTD Amount	YTD Var	Encumbered Amount	Available	% Available
001-0500-5530	Safety Program	13,000.00	0.00	0.00	13,000.00	2,299.50	10,700.50	82.31
	E40 Sub Totals:	14,000.00	266.00	266.00	13,734.00	2,299.50	11,434.50	81.68
ESS	Professional Services							
001-0500-5553	Prof Services - Advertising	1,000.00	0.00	0.00	1,000.00	0.00	1,000.00	100.00
001-0500-5574	Prof Services - GIS	600.00	0.00	0.00	600.00	0.00	600.00	100.00
001-0500-5589	Prof Services - Printing	500.00	0.00	00.0	500.00	0.00	500.00	100.00
	E55 Sub Totals:	2,100.00	0.00	0.00	2,100.00	0.00	2,100.00	100.00
E60	Miscellaneous Expense							
001-0500-5604	Hardware - New & Renewals	11,100.00	0.00	0.00	11,100.00	0.00	11,100.00	100.00
001-0500-5608	Software - New & Renewals	2,425.00	0.00	1,699.42	725.58	1,123.84	-398.26	0.00
	E60 Sub Totals:	13,525.00	0.00	1,699.42	11,825.58	1,123.84	10,701.74	79.13
F.7.2	Bond Expense							
001-0500-5840	Principal for Loans	169,696.51	14,050.32	42,073.51	127,623.00	0.00	127,623.00	75.21
	E72 Sub Totals:	169,696.51	14,050.32	42,073.51	127,623.00	0.00	127,623.00	75.21
E80	Fived Accets							
001-0500-5808	Fixed Assets - Vehicles	0.00	221.21	442.42	-442.42	0.00	-442.42	0.00
001-0500-5816	Fixed Assets - Infrastructure	24,000.00	0.00	0.00	24,000.00	0.00	24,000.00	100.00
	E80 Sub Totals:	24,000.00	221.21	442.42	23,557.58	0.00	23,557.58	98.16
E85 001-0500-5850	Interest Expense Interest Expense	2,671.40	313.68	1,018.47	1,652.93	0.00	1,652.93	61.88
	E85 Sub Totals:	2,671.40	313.68	1,018.47	1,652.93	0.00	1,652.93	61.88
	Expense Sub Totals:	4,795,625.48	333,433.30	1,083,183.24	3,712,442.24	15,118.21	3,697,324.03	77.10
Dent 001-0510	Dept 0500 Sub Totals: Fire - Springhill Vol	1,083,215.48	22,373.30	153,547.24	929,668.24	15,118.21		
510	Taxes - Property Springhill VFD Assessment	55,000.00	157.03	772.26	54,227.74	0.00	54,227.74	98.60
	R15 Sub Totals:	55,000.00	157.03	772.26	54,227.74	0.00	54,227.74	98.60
	Revenue Sub Totals:	55,000.00	157.03	772.26	54,227.74	0.00	54,227.74	98.60
E30 001-0510-5323	Supply Expense Material and Maint	68,646.71	1,223.74	5,569.86	63,076.85	979.73	62,097.12	90.46
	E30 Sub Totals:	68,646.71	1,223.74	5,569.86	63,076.85	979.73	62,097.12	90.46
GL-Budget Status (4/11/2022 - 11:19 AM)	AM)							Page 18

Account Number	Description	Budget Amount	Period Amount	YTD Amount	YTD Var	Encumbered Amount	Available	% Available
	Expense Sub Totals:	68,646.71	1,223.74	5,569.86	63,076.85	979.73	62,097.12	90.46
Dept 001-0600 R40	Dept 0510 Sub Totals: Police Fines & Forfeitures	13,646.71	1,066.71	4,797.60	8,849.11	979.73		
001-0600-4422	Intoximeter Revenue	780.00	67.14	201.42	578.58	0.00	578.58	74.18
	R40 Sub Totals:	780.00	67.14	201.42	578.58	0.00	578.58	74.18
R60 001-0600-4600	Miscellaneous Revenue Miscellaneous Revenue	12,000.00	0.00	-1,420.79	13,420.79	0.00	13,420.79	111.84
	R60 Sub Totals:	12,000.00	0.00	-1,420.79	13,420.79	0.00	13,420.79	111.84
R62 001-0600-4627	Intergovernmental Tsfrs Xfer Designated Tax	1,484,584.00	123,715.00	371,145.00	1,113,439.00	0.00	1,113,439.00	75.00
	R62 Sub Totals:	1,484,584.00	123,715.00	371,145.00	1,113,439.00	0.00	1,113,439.00	75.00
R66 001-0600-4900	Sale of Equipment Sale of Fixed Assets	25,000.00	0.00	0.00	25,000.00	0.00	25,000.00	100.00
	R66 Sub Totals:	25,000.00	0.00	00.00	25,000.00	0.00	25,000.00	100.00
R70 001-0600-4700	Grant Revenue Grant - Police DUI/Step	26.700.00	0.00	3.503.85	23.196.15	00.0	23,196,15	86 88
001-0600-4702	Grant - Body Armor	4,500.00	0.00	0.00	4,500.00	0.00	4,500.00	100.00
001-0600-4704	Grant - JAG Equip	2,500.00	00.00	00.00	2,500.00	0.00	2,500.00	100.00
	R70 Sub Totals:	33,700.00	0.00	3,503.85	30,196.15	0.00	30,196.15	89.60
	Revenue Sub Totals:	1,556,064.00	123,782.14	373,429.48	1,182,634.52	0.00	1,182,634.52	76.00
E01 001-0600-5000	Personnel Expense Salary Exnense	177 416 61	161 290 23	490.016.44	1 682 400 17	00.0	21 007 200 17	VV LL
001-0600-5005	SWB Reimbursement	184,986.00	15,415.50	46,246.50	138,739.50	0.00	138,739.50	75.00
001-0600-5010	Overtime Expense	65,000.00	4,282.27	15,523.92	49,476.08	0.00	49,476.08	76.12
001-0600-5020	FICA Expense	171,162.38	12,631.04	38,427.70	132,734.68	0.00	132,734.68	77.55
001-0600-5022	Unemployment Expense	2,460.00	0.00	145.44	2,314.56	0.00	2,314.56	94.09
001-0600-5025	Worker's Comp Expense	17,000.00	0.00	14,589.34	2,410.66	0.00	2,410.66	14.18
001-0600-5030	APERS Expense	12,106.54	923.62	2,753.32	9,353.22	0.00	9,353.22	77.26
001-0600-5035	LOPFI Expense	507,720.15	38,291.79	116,539.29	391,180.86	0.00	391,180.86	77.05
001-0600-5036	LOPFI Prem Advance	-155,000.00	0.00	-66.14	-154,933.86	0.00	-154,933.86	00.00
001-0600-5040	Health Insurance Expense	370,499.16	28,418.21	84,722.56	285,776.60	0.00	285,776.60	77.13
001-0600-5050	Physical & Drug Screen Exp	3,000.00	588.00	588.00	2,412.00	0.00	2,412.00	80.40
001-0600-5055	Uniform Expense	16,000.00	939.67	6,717.15	9,282.85	327.08	8,955.77	55.97
GL-Budget Status (4/11/2022 - 11:19 AM)	AM)							Page 19

Account Number	Description	Budget Amount	Period Amount	YTD Amount	YTD Var	Encumbered Amount	Available	% Available
9505 0090 TOU	1 Iniform Exnenses - PR Benefit	15.500.00	1.200.00	3,570.00	11,930.00	0.00	11,930.00	76.97
	Uniform Evnense - New Officer	15 000 00	3.148.75	3,476.36	11,523.64	0.00	11,523.64	76.82
100-000-100	Travel & Training Expense	28,000.00	2,449.00	6,100.30	21,899.70	2,265.00	19,634.70	70.12
0002-0000-100 1902-0000-100	Training Aids	3,000.00	98.76	140.65	2,859.35	456.37	2,402.98	80.10
001-0600-5065	First Aid Expense	500.00	0.00	0.00	500.00	19.57	480.43	96.09
001-0600-5705	Grant Expense - DUI/Step	26,700.00	8,630.62	10,500.94	16,199.06	0.00	16,199.06	60.67
					20 020 20 0	CU 870 C	20 100 019 0	19 52
	E01 Sub Totals:	3,456,050.84	2/8,307.46	11.166,868	10.660,010,2	2,000,0	cn.166,210,2	10.07
E10	Building & Grounds Exp						27.022.11	01.02
001-0600-5102	Repairs & Maint - Building	17,233.19	2,359.53	5,397.33	11,835.86	86.21	11,/49.65	08.18
001-0600-5110	Utilities - Electric	13,992.00	1,033.29	3,185.64	10,806.36	0.00	10,806.36	77.23
001-0600-5111	Utilities - Gas	1,100.00	257.39	650.77	449.23	0.00	449.23	40.84
001-0600-5112	Utilities - Water	1,600.00	85.10	233.78	1,366.22	0.00	1,366.22	85.39
001-0600-5115	Com Exp - Tel Landline.Interne	27,328.92	1,748.30	5,266.47	22,062.45	0.00	22,062.45	80.73
001-0600-5116	Communication Exp - Cellular	47,845.00	3,831.85	10,969.66	36,875.34	1,278.25	35,597.09	74.40
001-0600-5120	Insurance - Property	4,733.00	0.00	0.00	4,733.00	0.00	4,733.00	100.00
001-0600-5130	Sanitation	780.00	0.00	241.25	538.75	0.00	538.75	69.07
001-0600-5142	Janitorial Supplies and Main	5,000.00	239.85	786.88	4,213.12	288.85	3,924.27	78.49
	E10 Sub Totals:	119,612.11	9,555.31	26,731.78	92,880.33	1,653.31	91,227.02	76.27
E20	Vehicle Expense							
001-0600-5200	Fuel Expense	156,000.00	14,107.31	41,571.42	114,428.58	39.53	114,389.05	73.33
001-0600-5210	Service & Repair - Vehicle	50,000.00	7,006.27	24,141.83	25,858.17	4,078.88	21,779.29	43.56
001-0600-5212	Service & Repair - Equipment	1,500.00	0.00	0.00	1,500.00	1,313.11	186.89	12.46
001-0600-5213	Equipment Repairs	3,000.00	0.00	0.00	3,000.00	147.21	2,852.79	95.09
001-0600-5214	Service & Repair - Heavy Equip	750.00	0.00	0.00	750.00	0.00	750.00	100.00
001-0600-5218	Tire Expense	15,000.00	0.00	646.44	14,353.56	5,195.46	9,158.10	61.05
001-0600-5225	Insurance Expense - Vehicle	25,474.76	0.00	21,515.53	3,959.23	5,626.83	-1,667.60	0.00
001-0600-5230	Radios	7,877.66	0.00	2,877.66	5,000.00	0.00	5,000.00	63.47
001-0600-5245	Narcotics Rental	30,000.00	0.00	2,021.08	27,978.92	0.00	27,978.92	93.26
	E20 Sub Totals:	289,602.42	21,113.58	92,773.96	196,828.46	16,401.02	180,427.44	62.30
E30	Supply Expense							
001-0600-5300	Supplies - Office	6,000.00	187.98	1,071.90	4,928.10	\$72.75	4,055.55	66.10
001-0600-5310	Supplies - Weapons	21,309.61	00.00	0.00	21,309.61	18,570.84	2,738.77	12.85
001-0600-5312	Supplies - Ammunition	21,343.88	0.00	1,523.08	19,820.80	1,743.88	18,076.92	84.69
001-0600-5314	Supplies - Vests	33,000.00	1,768.86	1,768.86	31,231.14	22,134.32	9,096.82	27.57
001-0600-5322	Supplies - Operating - CID	2,900.00	2,720.23	2,720.23	179.77	427.97	-248.20	0.00
001-0600-5350	Postage Expense	1,300.00	15.64	157.59	1,142.41	83.78	1,058.63	81.43
001-0600-5380	Prisoner Care Expense	500.00	0.00	0.00	500.00	0.00	500.00	100.00
								10.05
	E30 Sub Totals:	86.353.49	4,692.71	7,241.66	79,111.83	45,855.54	67.8/7.05	CQ.04

Account Number	Description	Budget Amount	Period Amount	YTD Amount	YTD Var	Encumbered Amount	Available	% Available
E40	Operations Expense							
001-0600-5480	Ducs & Subscriptions	2,000.00	505.00	1,435.00	565.00	0.00	565.00	28.25
001-0600-5525	Comm Crime Prevention Outreach	5,900.00	0.00	0.00	5,900.00	74.95	5,825.05	98.73
001-0600-5530	Safety Program	2,000.00	0.00	00.00	2,000.00	60.51	1,939.49	96.97
001-0600-5531	Radios - Police	1,200.00	0.00	0.00	1,200.00	0.00	1,200.00	100.00
	E40 Sub Totals:	11,100.00	505.00	1,435.00	9.665.00	135.46	9.529.54	85.85
E S S	Professional Services							
001-0600-553	Prof Services - Advertising	1,000.00	0.00	0.00	1,000.00	0.00	1,000.00	100.00
001-0600-5586	Prof Services - Other	6,000.00	6,143.52	6.551.52	-551.52	120.00	-671.52	0.00
001-0600-5589	Prof Services - Printing	500.00	0.00	0.00	500.00	0.00	500.00	100.00
	E55 Sub Totals:	7,500.00	6,143.52	6,551.52	948.48	120.00	828.48	11.05
E60	Miscellaneous Expense							
001-0600-5604	Hardware - New & Renewals	38,000.00	0.00	0.00	38,000.00	104.27	37,895.73	99.73
001-0600-5608	Software - New & Renewals	46,025.00	2,994.99	33,737.98	12,287.02	5,207.28	7,079.74	15.38
001-0600-5616	Interpreter-Police	500.00	0.00	0.00	500.00	0.00	500.00	100.00
001-0600-5617	Misc/Equipment Police	800.00	18.62	96.64	703.36	0.00	703.36	87.92
		00 300 30	12 010 0	C) 1 CO CC	00 007 13			
	E60 Sub lotals:	00.070,00	10.010,0	20,400,00	86.064,10	cc.11c,c	40,1 / 8.85	54.12
E70	Grant Expense	00 002 1	00 0	00.0	1 500 00		00 000	
00/ <-0090-100	Grant Expense	4,500.00	0.00	0.00	4,500.00	0.00	4,500.00	100.00
	E70 Sub Totals:	4.500.00	0.00	0.00	4.500.00	0.00	4.500.00	100.00
E72	Rond Expense							
001-0600-5840	Principal for Loans	1,092,266.71	35,485.13	109,517.76	982,748.95	284,147.48	698,601.47	63.96
	E72 Sub Totals:	1,092,266.71	35,485.13	109,517.76	982,748.95	284,147.48	698,601.47	63.96
E80	Fixed Assets							
001-0600-5806	Fixed Assets - Buildings	585,000.00	0.00	311,023.43	273,976.57	212,298.96	61,677.61	10.54
001-0600-5808	Fixed Assets - Vehicles/Other	0.00	16,231.58	22,911.40	-22,911.40	0.00	-22,911.40	0.00
001-0600-5810	Fixed Assets - Equipment	36,380.58	36,380.58	36,380.58	00.00	0.00	0.00	0.00
001-0600-5816	Fixed Assets - Infrastructure	0.00	0.00	00.00	0.00	0.00	0.00	0.00
	E80 Sub Totals:	621,380.58	52,612.16	370,315.41	251,065.17	212,298.96	38,766.21	6.24
E85	Interest Expense							
001-0600-5850	Interest Expense	109,159.14	3,236.72	9,916.33	99,242.81	16,461.52	82,781.29	75.84
		11021001						
	E85 Sub Totals:	109,159.14	3,236.72	9,916.33	99,242.81	16,461.52	82,781.29	75.84
	Expense Sub Totals:	5,882,850.29	414,665.20	1,498,309.81	4,384,540.48	583,430.86	3,801,109.62	64.61

Account Number	Description	Budget Amount	Period Amount	YTD Amount	YTD Var	Encumbered Amount	Available	% Available
Dept 001-0610	Dept 0600 Sub Totals: Police - Dispatch	4,326,786.29	290,883.06	1,124,880.33	3,201,905.96	583,430.86		
R60 001-0610-4650	Miscellaneous Revenue Emerg Telephone Service Rev	238,000.00	73,579.57	73,579.57	164,420.43	0.00	164,420.43	69.08
	R60 Sub Totals:	238,000.00	73,579.57	73,579.57	164,420.43	0.00	164,420.43	69.08
	Revenue Sub Totals:	238,000.00	73.579.57	73.579.57	164,420.43	0.00	164,420.43	69.08
E01	Personnel Expense			73 544 00	76 920 972	00.0	346 936 76	82.51
001-0610-5000 001-0610-5010	Salary Expense Overtime Expense	80,000.00	5,532.85	18,923.98	61,076.02	0.00	61,076.02	76.35
001-0610-5020	FICA Expense	38,067.99	2,217.60	6,908.88	31,159.11	0.00	31,159.11	81.85
001-0610-5022	Unemployment Expense	840.00	0.00	37.83	802.17	0.00	802.17	95.50
001-0610-5025	Worker's Comp Expense	10,000.00	0.00	8,581.99	1,418.01	0.00	1,418.01	14.18
001-0610-5030 001-0610-5040	APERS Expense Health Insurance Expense	69,755.42 84,990.00	4,142.20	12,837.68	72,152.32	0.00	72,152.32	84.90
		LY 221 VOL	40 311 63	134 371 75	60 192 095	00.0	569.761.92	80.92
	E01 Sub Iotals:	10.001,+01	CO.11C,04	01.11/01-01				
E55 001-0610-5565	Professional Services Prof Services - Dispatch	1,950.00	0.00	0.00	1,950.00	0.00	1,950.00	100.00
	E55 Sub Totals:	1,950.00	0.00	0.00	1,950.00	0.00	1,950.00	100.00
E60 001-0610-5650	Miscellaneous Expense Emerg Telephone Service Exp	67,640.00	0.00	297.77	67,342.23	0.00	67,342.23	99.56
	E60 Sub Totals:	67,640.00	0.00	297.77	67,342.23	0.00	67,342.23	99.56
E80 001-0610-5808	Fixed Assets Fixed Assets - Vehicles	0.00	297.77	595.54	-595.54	0.00	-595.54	0.00
001-0610-5816	Fixed Assets - Infrastructure	20,000.00	0.00	0.00	20,000.00	0.00	20,000.00	100.00
	E80 Sub Totals:	20,000.00	297.77	595.54	19,404.46	0.00	19,404.46	97.02
E85 001-0610-5850	Interest Expense Interest Expense	0.00	0.00	0.00	0.00	0.00	0.00	0.00
	E85 Sub Totals:	0.00	0.00	0.00	0.00	0.00	0.00	0.00
	Expense Sub Totals:	793,723.67	40,609.40	135,265.06	658,458.61	0.00	658,458.61	82.96
Dept 001-0620 R64	Dept 0610 Sub Totals: Police - SRO Reimbursement	555,723.67	-32,970.17	61,685.49	494,038.18	0.00		

Account Number	Description	Budget Amount	Period Amount	YTD Amount	YTD Var	Encumbered Amount	Available	% Available
001-0620-4640	Bryant School - SRO Reim	293,000.00	0.00	0.00	293,000.00	0.00	293,000.00	100.00
	R64 Sub Totals:	293,000.00	0.00	0.00	293,000.00	0.00	293,000.00	100.00
101	Revenue Sub Totals: Demonrol Exercise	293,000.00	0.00	0.00	293,000.00	0.00	293,000.00	100.00
001-0620-5000	statute trapense Salary Expense	374,128.02	24,266.00	78,242.00	295,886.02	0.00	295,886.02	79.09
001-0620-5010	Overtime Expense	1,000.00	0.00	305.10	694.90	0.00	694.90	69.49
001-0620-5020	FICA Expense	28,697.29	1,806.48	5,856.03	22,841.26	0.00	22,841.26	79.59
001-0620-5022	Unemployment Expense	480.00	0.00	0.00	480.00	0.00	480.00	100.00
001-0620-5025	Worker's Comp Expense	7,000.00	0.00	6,007.41	992.59	0.00	992.59	14.18
001-0620-5035	LOPFI Expense	88,155.09	5,751.87	18,613.71	69,541.38	0.00	69,541.38	78.89
001-0620-5036	LOPFI Prem Advance	-22,000.00	0.00	-17.59	-21,982.41	0.00	-21,982.41	0.00
001-0620-5040	Health Insurance Expense	80,433.60	5,381.67	16,677.08	63,756.52	0.00	63,756.52	79.27
001-0620-5050	Physical & Drug Screen Exp	500.00	0.00	0.00	500.00	0.00	500.00	100.00
001-0620-5056	Uniform Expenses	8,400.00	753.80	2,086.53	6,313.47	342.79	5,970.68	71.08
001-0620-5060	Travel & Training Expense	12,000.00	-450.00	2,330.00	9,670.00	1,009.10	8,660.90	72.17
	E01 Sub Totals.	578 794 00	37 500 87	1301007	27 203 844	1 351 60	10 115 211	
	EUL SUD INAIS. Duilding & Change Part	00.101.010	70.000.00	17:001:001	C1.CC0.0++	60.100,1	40.14C,144	67.11
001-0620-5116	Communication Exp - Cellular	9,600.00	688.40	2,076.52	7,523.48	0.00	7,523.48	78.37
	E10 Sub Totals:	9,600.00	688.40	2,076.52	7,523.48	0.00	7,523.48	78.37
E60 001-0620-5608	Miscellaneous Expense Software - New & Renewals	2,500.00	0.00	0.00	2,500.00	0.00	2,500.00	100.00
	E60 Sub Totals:	2,500.00	0.00	0.00	2,500.00	0.00	2,500.00	100.00
	Expense Sub Totals:	590,894.00	38,198.22	132,176.79	458,717.21	1,351.89	457,365.32	77.40
	Dept 0620 Sub Totals:	297,894.00	38,198.22	132,176.79	165,717.21	1,351.89		
Dept 001-0020 E30 001-0630-5306	ronce - K9 Supply Expense Supplies - Food Allowance	1,800.00	0.00	0.00	1,800.00	0.00	1,800.00	100.00
	E30 Sub Totals:	1,800.00	0.00	0.00	1,800.00	0.00	1,800.00	100.00
E40 001-0630-5500	Operations Expense K9 Training	5,500.00	0.00	58.26	5,441.74	0.00	5,441.74	98.94
	E40 Sub Totals:	5,500.00	0.00	58.26	5,441.74	00.00	5,441.74	98.94
E55 001-0630-5592	Professional Services Prof Services - Veterinarian	3,000.00	0.00	28.35	2,971.65	0.00	2,971.65	90.06
GL-Budget Status (4/11/2022 - 11:19 AM)	(M)							Page 23

Account Number	Description	Budget Amount	Period Amount	YTD Amount	YTD Var	Encumbered Amount	Available	% Available
	E55 Sub Totals:	3,000.00	0.00	28.35	2,971.65	0.00	2,971.65	90.06
	Expense Sub Totals:	10,300.00	0.00	86.61	10,213.39	0.00	10,213.39	99.16
Dept 001-0700	Dept 0630 Sub Totals: Code Enforcement	10,300.00	0.00	86.61	10,213.39	0.00		
R10 001-0700-4656	Taxes - Sales Alcohol Sales Tax Collected	38,000.00	6,729.22	22,409.88	15,590.12	0.00	15,590.12	41.03
	R10 Sub Totals:	38,000.00	6,729.22	22,409.88	15,590.12	0.00	15,590.12	41.03
R20 001.0700.4200	Licenses Permits & Fees Act 474 Commercial Surcharge	8 000.00	1.014.18	3.327.56	4,672.44	0.00	4,672.44	58.41
001-0700-4200	Amusement Game Fees	120.00	0.00	0.00	120.00	0.00	120.00	100.00
001-0700-4206	Annex/Rezoning Fees	2,500.00	0.00	125.00	2,375.00	0.00	2,375.00	95.00
001-0700-4208	Business License	150,000.00	8,896.25	35,702.50	114,297.50	0.00	114,297.50	76.20
001-0700-4210	Commercial Remodel Permits	4,500.00	2,465.80	3,345.55	1,154.45	0.00	C4:4C1,1	C0.C2
001-0700-4212 001-0700-4214	Drainage Fees Electrical Permits	6,000.00 90.000.00	5,179.76	18,373.76	71,626.24	65.00	71,561.24	79.51
001-0700-4216	Electrical Reinspection	800.00	35.00	70.00	730.00	0.00	730.00	91.25
001-0700-4218	Fence Permits	450.00	400.00	425.00	25.00	0.00	25.00	5.56
001-0700-4220	HVACR Permits	50,000.00	3,814.94	12,645.94	37,354.06	0.00	37,354.06	74.71
001-0700-4226	Mobile Home Permits	1,500.00	120.00	270.00	1,230.00	0.00	1,230.00	82.00
001-0700-4228	New Commercial Permits	60,000.00	2,941.20	32,076.95	27,923.05	0.00	27,923.05	46.54
001-0700-4230	Permits - Other	1,000.00	1.385.62	1,425.62	-425.62	00.0	-425.62 10.006.70	0.00
001-0700-4232	Plumbing/Gas Inspections	50,000.00	3,221.02	9,003.80	40,996.20	00.0	2 345 00	6.10
001-0700-4234	Re-Inspection Fees	3,500.00	210.00	6 930 12	33 069 88	0.00	33.069.88	82.67
001-0700-4236	Residential Building Fermits Bosidential Remodel Dermite	3 500.00	235.00	535.00	2.965.00	0.00	2,965.00	84.71
001-0700-4240	Sanitation License	250.00	25.00	75.00	175.00	0.00	175.00	70.00
001-0700-4242	Sign Permits	5,500.00	0.00	4,605.00	895.00	0.00	895.00	16.27
001-0700-4244	Solicitation Permits	1,000.00	00.00	120.00	880.00	0.00	880.00	88.00
001-0700-4248	Storage Building Permits	600.00	912.30	1,522.54	-922.54	0.00	-922.54	0.00
001-0700-4250	Subdivision Plat & Filing Fees	4,500.00	27.00	1,016.00	3,484.00	0.00	3,484.00	77.42
001-0700-4252	Swimming Pool Permits	400.00	0.00	0.00	400.00	0.00	400.00	100.00
001-0700-4256	Commercial Burning Permits	3,000.00	900.00	3,726.37	-726.37	0.00	-726.37	0.00
001-0700-4258	Alcohol Permits - Revenue	35,000.00	0.00	850.00	34,150.00	0.00	34,150.00	97.57
001-0700-4602	Annex & Rezoning	0.00	0.00	00.00	00.00	0.00	0.00	0.00
	R20 Sub Totals:	522,120.00	33,251.31	137,341.71	384,778.29	65.00	384,713.29	73.68
R60	Miscellaneous Revenue							
001-0700-4600	Miscellaneous Revenue	1,000.00	1,000.00	1,000.00	0.00	0.00	0.00	0.00
								Dage 24

Account Number	Description	Budget Amount	Period Amount	YTD Amount	YTD Var	Encumbered Amount	Available	% Available
	R60 Sub Totals:	1,000.00	1,000.00	1,000.00	0.00	0.00	0.00	0.00
R64 001-0700-4560	Reimbursement Vacant Home Cleanup - Revenue	5,000.00	0.00	1,200.00	3,800.00	0.00	3,800.00	76.00
	R64 Sub Totals:	5,000.00	0.00	1,200.00	3,800.00	0.00	3,800.00	76.00
	Revenue Sub Totals:	566,120.00	40,980.53	161,951.59	404,168.41	65.00	404,103.41	71.38
E01	Personnel Expense	00 001 002	75 206 90	3C 301 LL	315 383 63		315 302 63	20.00
001-0700-5010	Overtime Expense	1,500.00	18.53	18.53	1,481.47	0.00	1.481.47	98.76
001-0700-5020	FICA Expense	30,394.75	1,889.74	5,776.06	24,618.69	0.00	24,618.69	81.00
001-0700-5022	Unemployment Expense	360.00	0.00	0.00	360.00	0.00	360.00	100.00
001-0700-5025	Worker's Comp Expense	6,000.00	0.00	5,399.97	600.03	0.00	600.03	10.00
001-0700-5030	APERS Expense	58,993.58	3,707.83	11,344.31	47,649.27	0.00	47,649.27	80.77
001-0700-5040	Health Insurance Expense	60,136.92	4,600.38	13,801.14	46,335.78	0.00	46,335.78	77.05
001-0700-5050	Physical & Drug Screen Exp	150.00	0.00	0.00	150.00	0.00	150.00	100.00
001-0700-5055	Uniform Expense	1,500.00	0.00	163.04	1,336.96	0.00	1,336.96	89.13
001-0700-5060	Travel & Training Expense	11,400.00	600.00	1,264.27	10,135.73	2,723.00	7,412.73	65.02
	E01 Sub Totals:	562,924.13	36,025.42	114,872.57	448,051.56	2,723.00	445,328.56	79.11
E10	Building & Grounds Exp		07 101	00000	02.000		01 000 1	
0116-00/0-100	Utilities - Electric	1,320.00	101.69	00.062	1,029.50	0.00	05.620,1	66.17
001-0700-5111	Utilities - Gas	240.00	67.10	170.32	69.68	0.00	69.68	29.03
001-0700-5112	Utilities - Water	150.00	11.87	36.85	113.15	0.00	113.15	75.43
001-0700-5115	Com Exp - Tel Landline.Interne	1,140.00	110.00	330.00	810.00	0.00	810.00	71.05
001-0700-5116	Communication Exp - Cellular	5,160.00	319.16	957.65	4,202.35	0.00	4,202.35	81.44
001-0700-5120	Insurance - Property	300.00	0.00	0.00	300.00	0.00	300.00	100.00
001-0700-5130	Sanitation	264.00	43.12	64.68	199.32	0.00	199.32	75.50
	E10 Sub Totals:	8,574.00	652.94	1,850.00	6,724.00	0.00	6,724.00	78.42
E20	Vehicle Expense							
001-0700-5200	Fuel Expense	8,500.00	512.97	1,904.61	6,595.39	0.00	6,595.39	77.59
001-0700-5210	Service & Repair - Vehicle	13,350.00	231.83	1,403.10	11,946.90	0.00	11,946.90	89.49
001-0700-5225	Insurance Expense - Vehicle	2,419.76	0.00	1,901.34	518.42	48.10	470.32	19.44
	E20 Sub Totals:	24,269.76	744.80	5,209.05	19,060.71	48.10	19,012.61	78.34
E30	Supply Expense							
001-0700-5300	Supplies - Office	2,000.00	225.36	351.57	1,648.43	103.66	1,544.77	77.24
001-0700-5350	Postage Expense	2,000.00	18.02	290.75	1,709.25	83.77	1,625.48	81.27
	E30 Sub Totals:	4,000.00	243.38	642.32	3,357.68	187.43	3,170.25	79.26
GL-Budget Status (4/11/2022 - 11:19 AM)	AM)							Page 25
2								0

Account Number	Description	Budget Amount	Period Amount	YTD Amount	YTD Var	Encumbered Amount	Available	% Available
E40 001-0700-5405 001-0700-5475	Operations Expense Act 474 Surcharge Credit Card Fees	10,000.00 12,300.00	1,075.88 723.52	2,234.88 2,982.68	7,765.12 9,317.32	2,997.00 0.00	4,768.12 9,317.32	47.68 75.75
001-0700-5480	Dues & Subscriptions	20,000.00	250.00	19,260.00	740.00	0.00	740.00	3.70
	E40 Sub Totals:	42,300.00	2,049.40	24,477.56	17,822.44	2,997.00	14,825.44	35.05
E55 001-0700-5553	Professional Services Prof Services - Advertising	2.000.00	0.00	0.00	2,000.00	0.00	2,000.00	100.00
001-0700-5560	Vacant Home Cleanup	10,000.00	0.00	330.00	9,670.00	0.00	9,670.00	96.70
001-0700-5568	Prof Services - Elec Insp	17,000.00	1,890.00	4,110.00	12,890.00	11,662.00	1,228.00	7.22
001-0700-5571	Prof Services - Engineering	30,000.00	49.60	103.15	29,896.85	0.00	29,896.85	99.66
001-0700-5574	Prof Services - GIS	3,000.00	00.00	0.00	3,000.00	0.00	3,000.00 700.00	100.00
6866-00/0-100	FT01 Services - Filling	00.001	0.0	00.0				
	E55 Sub Totals:	62,700.00	1,939.60	4,543.15	58,156.85	11,662.00	46,494.85	74.15
E60	Miscellaneous Expense							
001-0700-5600	Miscellaneous Expense	68,924.50	0.00	0.00	68,924.50	68,924.50	0.00	0.00
001-0700-5604	Hardware - New & Renewals	1,000.00	00.00	0.00	1,000.00	0.00	1,000.00	100.00
001-0700-5608	Software - New & Renewals	40,025.00	0.00	0.00	40,025.00	471.43	39,553.57	98.82
	E60 Sub Totals:	109,949.50	00.0	0.00	109,949.50	69,395.93	40,553.57	36.88
E80	Fixed Assets							
001-0700-5808	Fixed Assets - Vehicles	0.00	-1,124.35	2,303.92	-2,303.92	0.00	-2,303.92	0.00
	E80 Sub Totals:	0.00	-1,124.35	2,303.92	-2,303.92	0.00	-2,303.92	0.00
E85 001-0700-5850	Interest Expense Interest Expense	0.00	0.00	0.00	0.00	0.00	0.00	0.00
		00.0	00 0		00.0	00.0	00.0	0.00
	E85 Sub Totals:	0.00	0.00	00.0	00.00	0.00	00.0	00.0
	Expense Sub Totals:	814,717.39	40,531.19	153,898.57	660,818.82	87,013.46	573,805.36	70.43
	Dept 0700 Sub Totals:	248,597.39	-449.34	-8,053.02	256,650.41	87,078.46		
	Fund Revenue Sub Totals:	17,171,705.00	1,428,868.08	4,027,682.35	13,144,022.65	65.00	13,143,957.65	76.54
	Fund Expense Sub Totals:	18,798,748.79	1,319,114.41	4,196,014.19	14,602,734.60	1,242,138.94	13,360,595.66	71.07
Fund 002 Dept 002-0100 R10	Fund 001 Sub Totals: Sales Tax Fund Administration Taxes - Sales	1,627,043.79	-109,753.67	168,331.84	1,458,711.95	1,242,203.94		

Account Number	Description	Budget Amount	Period Amount	YTD Amount	YTD Var	Encumbered Amount	Available	% Available
002-0100-4105	One Cent Sales Tax	5,938,336.00	450,452.56	1,532,198.23	4,406,137.77	0.00	4,406,137.77	74.20
	R10 Sub Totals:	5,938,336.00	450,452.56	1,532,198.23	4,406,137.77	0.00	4,406,137.77	74.20
R85 002-0100-4850	Interest Revenue Interest Revenue	250.00	25.99	74.26	175.74	0.00	175.74	70.30
	R85 Sub Totals:	250.00	25.99	74.26	175.74	0.00	175.74	70.30
	Revenue Sub Totals:	5,938,586.00	450,478.55	1,532,272.49	4,406,313.51	0.00	4,406,313.51	74.20
E62 002-0100-5620	Intergovernmental Tsfr Xfer to General	5,938,336.00	494,861.00	1,484,583.00	4,453,753.00	0.00	4,453,753.00	75.00
	E62 Sub Totals:	5,938,336.00	494,861.00	1,484,583.00	4,453,753.00	0.00	4,453,753.00	75.00
	Expense Sub Totals:	5,938,336.00	494,861.00	1,484,583.00	4,453,753.00	0.00	4,453,753.00	75.00
	Dept 0100 Sub Totals:	-250.00	44,382.45	-47,689.49	47,439.49	0.00		
	Fund Revenue Sub Totals:	5,938,586.00	450,478.55	1,532,272.49	4,406,313.51	0.00	4,406,313.51	74.20
	Fund Expense Sub Totals:	5,938,336.00	494,861.00	1,484,583.00	4,453,753.00	0.00	4,453,753.00	75.00
Fund 003 Dept 003-0100 R50	Fund 002 Sub Totals: Franchise Fees Fund Administration Sale of Services	-250.00	44,382.45	-47,689.49	47,439.49	0.00		
003-0100-4502	AT&T / SW Bell Franchise Fee	150,000.00	4,528.33	16,478.66	133,521.34	0.00	133,521.34	89.01
003-0100-4508	Centerpoint Energy Franchise Fee Fidelity Franchise Fee	15 000 00	0/.221,9C	17 932 47	93.412,66 -2 932 47	0.00	95.912,22 	27.61
003-0100-4510	Comcast Cable Franchise Fee	75,000.00	0.00	18,820.72	56,179.28	0.00	56,179.28	74.91
003-0100-4526	Entergy Franchise Fee	600,000.00	25,091.29	118,501.58	481,498.42	0.00	481,498.42	80.25
003-0100-4528 003-0100-4564	First Electric Franchise Fee Windstream Franchise Fee	275,000.00 15,000.00	30,858.11 0.00	97,023.33 3,364.73	177,976.67 11,635.27	0.00	177,976.67 11,635.27	64.72 77.57
	R50 Sub Totals:	1,330,000.00	119,600.49	416,902.10	913,097.90	0.00	913,097.90	68.65
R85 003-0100-4850	Interest Revenue Interest Revenue	300.00	27.49	77.87	222.13	0.00	222.13	74.04
	R85 Sub Totals:	300.00	27.49	77.87	222.13	0.00	222.13	74.04
	Revenue Sub Totals:	1,330,300.00	119,627.98	416,979.97	913,320.03	0.00	913,320.03	68.66
E62	Intergovernmental Tsfr							
GL-Budget Status (4/11/2022 - 11:19 AM)	(M)							Page 27

Account Number	Description	Budget Amount	Period Amount	YTD Amount	YTD Var	Encumbered Amount	Available	% Available
003-0100-5620	Xfer to General	175,000.00	14,583.33	43,749.99	131,250.01	0.00	131,250.01	75.00
	E62 Sub Totals:	175,000.00	14,583.33	43,749.99	131,250.01	0.00	131,250.01	75.00
	Expense Sub Totals:	175,000.00	14,583.33	43,749.99	131,250.01	0.00	131,250.01	75.00
Dept 003-0800	Dept 0100 Sub Totals: Street	-1,155,300.00	-105,044.65	-373,229.98	-782,070.02	0.00		
E62 003-0800-5622	Intergovernmental Tsfr Xfer to Fund 185	649,000.20	53,787.00	161,107.00	487,893.20	0.00	487,893.20	75.18
	E62 Sub Totals:	649,000.20	53,787.00	161,107.00	487,893.20	0.00	487,893.20	75.18
	Expense Sub Totals:	649,000.20	53,787.00	161,107.00	487,893.20	00.00	487,893.20	75.18
	Dept 0800 Sub Totals:	649,000.20	53,787.00	161,107.00	487,893.20	0.00		
	Fund Revenue Sub Totals:	1,330,300.00	119,627.98	416,979.97	913,320.03	0.00	913,320.03	68.66
	Fund Expense Sub Totals:	824,000.20	68,370.33	204,856.99	619,143.21	0.00	619,143.21	75.14
Fund 005 Dept 005-0100	Fund 003 Sub Totals: Designated Tax Fund Administration	-506,299.80	-51,257.65	-212,122.98	-294,176.82	0.00		
R85 005-0100-4850	Interest Revenue Interest Revenue	700.00	18.49	52.49	647.51	0.00	647.51	92.50
	R85 Sub Totals:	700.00	18.49	52.49	647.51	0.00	647.51	92.50
	Revenue Sub Totals:	700.00	18.49	52.49	647.51	0.00	647.51	92.50
Dept 005-0200	Dept 0100 Sub Totals: Animal Control	-700.00	-18.49	-52.49	-647.51	0.00		
R10 005-0200-4100	Taxes - Sales Designated Tax - AC	593,834.00	45,045.23	153,219.81	440,614.19	0.00	440,614.19	74.20
	R10 Sub Totals:	593,834.00	45,045.23	153,219.81	440,614.19	0.00	440,614.19	74.20
	Revenue Sub Totals:	593,834.00	45,045.23	153,219.81	440,614.19	0.00	440,614.19	74.20
E62 005-0200-5620	Intergovernmental Tstr Xfer to General - AC	593,834.00	49,486.00	148,458.00	445,376.00	0.00	445,376.00	75.00
								4

Account Number	Description	Budget Amount	Period Amount	YTD Amount	YTD Var	Encumbered Amount	Available	% Available
	E62 Sub Totals:	593,834.00	49,486.00	148,458.00	445,376.00	0.00	445,376.00	75.00
	Expense Sub Totals:	593,834.00	49,486.00	148,458.00	445,376.00	0.00	445,376.00	75.00
Dept 005-0400	Dept 0200 Sub Totals: Parks	0.00	4,440.77	-4,761.81	4,761.81	0.00		
R10 005-0400-4100	Taxes - Sales Designated Tax - Park	593,834.00	45,045.23	153,219.81	440,614.19	0.00	440,614.19	74.20
	R10 Sub Totals:	593,834.00	45,045.23	153,219.81	440,614.19	00.0	440,614.19	74.20
	Revenue Sub Totals:	593,834,00	45,045.23	153,219.81	440,614.19	0.00	440,614.19	74.20
E02 005-0400-5620	Intergovernmental 1str Xfer to General - Park	593,834.00	49,486.00	148,458.00	445,376.00	0.00	445,376.00	75.00
	E62 Sub Totals:	593,834.00	49,486.00	148,458.00	445,376.00	0.00	445,376.00	75.00
	Expense Sub Totals:	593,834.00	49,486.00	148,458.00	445,376.00	0.00	445,376.00	75.00
Dept 005-0500	Dept 0400 Sub Totals: Fire	0.00	4,440.77	-4,761.81	4,761.81	0.00		
R10 005-0500-4100	Taxes - Sales Designated Tax - Fire	1,484,584.00	112,613.14	383,049.56	1,101,534.44	0.00	1,101,534.44	74.20
	R10 Sub Totals:	1,484,584.00	112,613.14	383,049.56	1,101,534.44	0.00	1,101.534.44	74.20
E62	Revenue Sub Totals: Intergovernmental Tsfr	1,484,584.00	112,613.14	383,049.56	1,101,534.44	0.00	1,101.534.44	74.20
0700-0000-000	E62 Sub Totals:	1,484,584.00	123,715.00	371,145.00	1,113,439.00	0.00	1,113,439.00	75.00
	Expense Sub Totals:	1,484,584.00	123,715.00	371,145.00	1,113,439.00	0.00	1,113,439.00	75.00
Dept 005-0600	Dept 0500 Sub Totals: Police	0.00	11,101.86	-11,904.56	11,904.56	0.00		
60(Taxes - Sales Designated Tax - Police	1,484,584.00	112,613.14	383,049.56	1,101,534.44	0.00	1,101,534.44	74.20
	R10 Sub Totals:	1,484,584.00	112,613.14	383,049.56	1,101,534.44	0.00	1,101,534.44	74.20

Account Number	Description	Budget Amount	Period Amount	YTD Amount	YTD Var	Encumbered Amount	Available	% Available
	Revenue Sub Totals:	1,484,584.00	112,613.14	383,049.56	1,101,534.44	0.00	1,101,534.44	74.20
E62 005-0600-5620	Intergovernmental Tsfr Xfer to General - Police	1,484,584.00	123,715.00	371,145.00	1,113,439.00	0.00	1,113,439.00	75.00
	E62 Sub Totals:	1,484,584.00	123,715.00	371,145.00	1,113,439.00	0.00	1,113,439.00	75.00
	Expense Sub Totals:	1,484,584.00	123,715.00	371,145.00	1,113,439.00	0.00	1,113,439.00	75.00
Dept 005-0800	Dept 0600 Sub Totals: Street	0.00	11,101.86	-11,904.56	11,904.56	0.00		
R10 005-0800-4100	Taxes - Sales Designated Tax - Street	1,781,501.00	135,135.82	459,659,49	1,321,841.51	0.00	1,321,841.51	74.20
	R10 Sub Totals:	1,781,501.00	135,135.82	459,659.49	1,321,841.51	0.00	1,321,841.51	74.20
	Revenue Sub Totals:	1,781,501.00	135,135.82	459,659.49	1,321,841.51	0.00	1,321,841.51	74.20
E62 005-0800-5622	Intergovernmental Tsfr Xfer to Street	1,781,501.00	148,458.00	445,374.00	1,336,127.00	0.00	1,336,127.00	75.00
	E62 Sub Totals:	1,781,501.00	148,458.00	445,374.00	1,336,127.00	0.00	1,336,127.00	75.00
	Expense Sub Totals:	1,781,501.00	148,458.00	445,374.00	1,336,127.00	0.00	1,336,127.00	75.00
	Dept 0800 Sub Totals:	0.00	13,322.18	-14,285.49	14,285.49	0.00		
	Fund Revenue Sub Totals:	5,939,037.00	450,471.05	1,532,250.72	4,406,786.28	0.00	4,406,786.28	74.20
	Fund Expense Sub Totals:	5,938,337.00	494,860.00	1,484,580.00	4,453,757.00	0.00	4,453,757.00	75.00
	Fund 005 Sub Totals: Investment Account	-700.00	44,388.95	-47,670.72	46,970.72	0.00		
Dept 007-0100 R70 007-0100-4700	Grant Revenue Grant Revenue	0.00	0.00	0.00	0.00	0.00	0.00	0.00
	R70 Sub Totals:	0.00	0.00	0.00	0.00	0.00	0.00	0.00
R85 007-0100-4850	Interest Revenue Interest Revenue	0.00	0.03	-15,959.05	15,959.05	0.00	15,959.05	0.00
	R85 Sub Totals:	0.00	0.03	-15,959.05	15,959.05	0.00	15,959.05	0.00
								Page 30

Account Number	Description	Budget Amount	Period Amount	YTD Amount	YTD Var	Encumbered Amount	Available	% Available
	Revenue Sub Totals:	0.00	0.03	-15,959.05	15,959.05	0.00	15,959.05	0.00
E62 007-0100-5626	Intergovernmental Tsfr Xfer to Other	500,000.00	0.00	0.00	500,000.00	0.00	500,000.00	100.00
	E62 Sub Totals:	500,000.00	0.00	0.00	500,000.00	00.00	500,000.00	100.00
E85 007-0100-5855	Interest Expense Loss	0.00	20,016.50	20,016.50	-20,016.50	0.00	-20,016.50	0.00
	E85 Sub Totals:	0.00	20,016.50	20,016.50	-20,016.50	0.00	-20,016.50	0.00
	Expense Sub Totals:	500,000.00	20,016.50	20,016.50	479,983.50	0.00	479,983.50	96.00
	Dept 0100 Sub Totals:	500,000.00	20,016.47	35,975.55	464,024.45	0.00		
	Fund Revenue Sub Totals:	0.00	0.03	-15,959.05	15,959.05	0.00	15,959.05	0.00
	Fund Expense Sub Totals:	500,000.00	20,016.50	20,016.50	479,983.50	0.00	479,983.50	96.00
	Fund 007 Sub Totals: Electronic Tax	500,000.00	20.016.47	35,975.55	464,024.45	0.00		
Dept 010-0000 E01 010-0000-5058	Personnel Expense Taxable Clothing Expense	0.00	0.00	0.00	0.00	0.00	0.00	0.00
	E01 Sub Totals:	0.00	0.00	0.00	0.00	0.00	0.00	00.00
	Expense Sub Totals:	0.00	00.00	0.00	0.00	0.00	0.00	0.00
	Dept 0000 Sub Totals:	0.00	0.00	0.00	0.00	0.00		
	Fund Revenue Sub Totals:	0.00	0.00	0.00	0.00	0.00	0.00	0.00
	Fund Expense Sub Totals:	0.00	0.00	0.00	0.00	0.00	0.00	0.00
Fund 020 Dept 020-0200	Fund 010 Sub Totals: Animal Control Donation Animal Control	0.00	0.00	0.00	0.00	0.00		
R68 020-0200-4680	Donation Revenue Donation Revenue Ord 2011-24	2,500.00	0.00	2,847.37	-347.37	0.00	-347.37	0.00
780+0070-020	Donation Dog Park -Ord 2011-24	0.00	0.00	0.00	0.00	0.00	0.00	0.00
GL-Budget Status (4/11/2022 - 11:19 AM)	4M)							Page 31

Account Number	Description	Budget Amount	Period Amount	YTD Amount	YTD Var	Encumbered Amount	Available	% Available
	D68 Cub Totals.	2.500.00	0.00	2.847.37	-347.37	0.00	-347.37	0.00
R85 020-0200-4850	Interest Revenue Interest Revenue	5.00	0.49	1.39	3.61	0.00	3.61	72.20
	R85 Sub Totals:	5.00	0.49	1.39	3.61	0.00	3.61	72.20
	Revenue Sub Totals:	2,505.00	0.49	2,848.76	-343.76	0.00	-343.76	0.00
E68 020-0200-5580	Donation Expense AC Donation Expense	5,000.00	0.00	0.00	5,000.00	0.00	5,000.00	100.00
	E68 Sub Totals:	5,000.00	0.00	0.00	5,000.00	0.00	5,000.00	100.00
	Expense Sub Totals:	5,000.00	0.00	0.00	5,000.00	0.00	5,000.00	100.00
	Dept 0200 Sub Totals:	2,495.00	-0.49	-2,848.76	5,343.76	0.00		
	Fund Revenue Sub Totals:	2,505.00	0.49	2,848.76	-343.76	0.00	-343.76	0.00
	Fund Expense Sub Totals:	5,000.00	0.00	0.00	5,000.00	0.00	5,000.00	100.00
Fund 030	Fund 020 Sub Totals: Act 1256 of 1995 Court Court	2,495.00	-0.49	-2,848.76	5,343.76	0.00		
Dept. 000-0000 R40 030-0300-4404 030-0300-4406	Fines & Forfeitures Act 1256 Civil Division Act 1256 District Court Rev	71,250.00 330,000.00	770.00 18,026.40	2,560.00 72,554.42	68,690.00 257,445.58	0.00	68,690.00 257,445.58	96.41 78.01
	R40 Sub Totals:	401,250.00	18,796.40	75,114.42	326,135.58	0.00	326,135.58	81.28
	Revenue Sub Totals:	401,250.00	18,796.40	75,114.42	326,135.58	0.00	326,135.58	81.28
E01 030-0300-5072	Personnel Expense Act 1256 Judge Retirement	5,200.00	394.84	1,184.52	4,015.48	0.00	4,015.48	77.22
	E01 Sub Totals:	5,200.00	394.84	1,184.52	4,015.48	0.00	4,015.48	77.22
E40 030-0300-5400	Operations Expense Act 316 of 1991 Expense	250.00	18.12	54.36	195.64	0.00	195.64	78.26
030-0300-5415	Act 918 of 1983 Expense	17,500.00	1,342.64	4,027.92	13,472.08	0.00	13,472.08	76.98
030-0300-5425	Act 1256 Co Admin of Justice	140,500.00	10,741.60	32,224.80	108,275.20	0.00	108,275.20	77.06
030-0300-5430	Act 1256 Court Costs	15,250.00	1,181.04	3,543.12	11,706.88	0.00	11,706.88	76.77
030-0300-5435 030-0300-5440	Act 1256 City Attorney Act 1256 DFA (State)	28,500.00 167,250.00	2,190.68 893.74	6,572.04 21,406.44	21,927.96 145,843.56	0.00	21,927.96 145,843.56	/0.94 87.20
GL-Budget Status (4/11/2022 - 11:19 AM)	AM)							Page 32

Account Number	Description	Budget Amount	Period Amount	YTD Amount	YTD Var	Encumbered Amount	Available	% Available
030-0300-5445 030-0300-5495	Act 1256 Ordinance 89-15 Act 1256 Intoximeter Expense	26,000.00 900.00	1,966.60 67.14	5,899.80 201.42	20,100.20 698.58	0.00	20,100.20 698.58	77.31 77.62
	E40 Sub Totals:	396,150.00	18,401.56	73,929.90	322,220.10	00.0	322,220.10	81.34
	Expense Sub Totals:	401,350.00	18,796.40	75,114.42	326,235.58	0.00	326,235.58	81.28
	Dept 0300 Sub Totals:	100.00	0.00	0.00	100.00	00.0		
	Fund Revenue Sub Totals:	401,250.00	18,796.40	75,114.42	326,135.58	0.00	326,135.58	81.28
	Fund Expense Sub Totals:	401,350.00	18,796.40	75,114.42	326,235.58	0.00	326,235.58	81.28
Fund 031	Fund 030 Sub Totals: Act 1809 of 2001 Court Auto	100.00	0.00	0.00	100.00	0.00		
031-0300-4408	Court Fines & Forfeitures Act 1809 of 2001 Revenue	29,426.00	3,115.00	7,194.50	22,231.50	0.00	22,231.50	75.55
	R40 Sub Totals:	29,426.00	3,115.00	7,194.50	22,231.50	0.00	22,231.50	75.55
R85 031-0300-4850	Interest Revenue Interest Revenue	20.00	0.55	1.59	18.41	0.00	18.41	92.05
	R85 Sub Totals:	20.00	0.55	1.59	18.41	0.00	18.41	92.05
	Revenue Sub Totals:	29,446.00	3,115.55	7,196.09	22,249.91	0.00	22,249.91	75.56
E60 031-0300-5608	Miscellancous Expense Software - New & Renewals	40,000.00	3,938.88	6,002.76	33,997.24	18,574.92	15,422.32	38.56
	E60 Sub Totals:	40,000.00	3,938.88	6,002.76	33,997.24	18,574.92	15,422.32	38.56
	Expense Sub Totals:	40,000.00	3,938.88	6,002.76	33,997.24	18,574.92	15,422.32	38.56
	Dept 0300 Sub Totals:	10,554.00	823.33	-1,193.33	11,747.33	18,574.92	ļ	
	Fund Revenue Sub Totals:	29,446.00	3,115.55	7,196.09	22,249.91	0.00	22,249.91	75.56
	Fund Expense Sub Totals:	40,000.00	3,938.88	6,002.76	33,997.24	18,574.92	15,422.32	38.56
Fund 045	Fund 031 Sub Totals: Park 1/8 SalesTax O & M	10.554.00	823.33	-1,193.33	11,747.33	18,574.92		

Account Number	Description	Budget Amount	Period Amount	YTD Amount	YTD Var	Encumbered Amount	Available	% Available
Dept 045-0400 R10 045-0400-4110	Parks Taxes - Sales Park 1/8 Sales Tax	742.292.00	56,306.57	191,524.78	550,767.22	0.00	550,767.22	74.20
							<i>CC L9L 033</i>	
	R10 Sub Totals:	742,292.00	56,306.57	191,524.78	77.197,055	0.00	77.101,000	14.20
R85 045-0400-4850	Interest Revenue Interest Revenue	30.00	2.68	7.63	22.37	0.00	22.37	74.57
	R85 Sub Totals:	30.00	2.68	7.63	22.37	0.00	22.37	74.57
	Revenue Sub Totals:	742,322.00	56,309.25	191,532.41	550,789.59	0.00	550,789.59	74.20
E62 045-0400-5620	Intergovernmental Tsfr Xfer to General	742,292.00	61,858.00	185,574.00	556,718.00	0.00	556,718.00	75.00
	E62 Sub Totals:	742,292.00	61,858.00	185,574.00	556,718.00	0.00	556,718.00	75.00
	Expense Sub Totals:	742,292.00	61,858.00	185,574.00	556,718.00	0.00	556,718.00	75.00
	Dept 0400 Sub Totals:	-30.00	5,548.75	-5,958.41	5,928.41	0.00		
	Fund Revenue Sub Totals:	742,322.00	56,309.25	191,532.41	550,789.59	0.00	550,789.59	74.20
	Fund Expense Sub Totals:	742,292.00	61,858.00	185,574.00	556,718.00	0.00	556,718.00	75.00
Fund 051 Dept 051-0500	Fund 045 Sub Totals: Act 833 of 1991 Fire Fire	-30.00	5,548.75	-5,958.41	5,928.41	0.00		
R15 051-0500-4150	Taxes - Property State Turnback	20,000.00	0.00	0.00	20,000.00	0.00	20,000.00	100.00
	R15 Sub Totals:	20,000.00	0.00	0.00	20,000.00	0.00	20,000.00	100.00
R85 051-0500-4850	Interest Revenue Interest Revenue	15.00	0.71	2.08	12.92	0.00	12.92	86.13
	R85 Sub Totals:	15.00	0.71	2.08	12.92	0.00	12.92	86.13
	Revenue Sub Totals:	20,015.00	0.71	2.08	20,012.92	0.00	20,012.92	66.66
E40 051-0500-5410	Operations Expense Act 833 Expense	63,620.00	1,636.82	2,035.08	61,584.92	12,350.65	49,234.27	77.39
	E40 Sub Totals:	63,620.00	1,636.82	2,035.08	61,584.92	12,350.65	49,234.27	77.39
								Dage 34

Account Number	Description	Budget Amount	Period Amount	YTD Amount	YTD Var	Encumbered Amount	Available	% Available
	Expense Sub Totals:	63,620.00	1,636.82	2,035.08	61,584.92	12,350.65	49,234.27	77.39
	Dept 0500 Sub Totals:	43,605.00	1,636.11	2,033.00	41,572.00	12,350.65		
	Fund Revenue Sub Totals:	20,015.00	0.71	2.08	20,012.92	0.00	20,012.92	66.66
	Fund Expense Sub Totals:	63,620.00	1,636.82	2,035.08	61,584.92	12,350.65	49,234.27	77.39
Fund 055 Dept 055-0500	Fund 051 Sub Totals: Fire 3/8 SalesTax Fire	43,605.00	1,636.11	2,033.00	41,572.00	12.350.65		
R10 055-0500-4120	Taxes - Sales Fire 3/8 Sales Tax	2,226,876.00	168,919.71	574,574.34	1,652,301.66	0.00	1,652,301.66	74.20
	R10 Sub Totals:	2,226,876.00	168,919.71	574,574.34	1,652,301.66	0.00	1,652,301.66	74.20
R85 055-0500-4850	Interest Revenue Interest Revenue	100.00	5.62	15.87	84.13	0.00	84.13	84.13
	R85 Sub Totals:	100.00	5.62	15.87	84.13	0.00	84.13	84.13
;;	Revenue Sub Totals:	2,226,976.00	168,925.33	574,590.21	1,652,385.79	0.00	1,652,385.79	74.20
E62 055-0500-5620	Intergovernmental Tsfr Xfer to General	2,226,876.00	185,573.00	556,719.00	1,670,157.00	0.00	1,670,157.00	75.00
	E62 Sub Totals:	2,226,876.00	185,573.00	556,719.00	1,670,157.00	0.00	1,670,157.00	75.00
	Expense Sub Totals:	2,226,876.00	185,573.00	556,719.00	1,670,157.00	0.00	1,670,157.00	75.00
	Dept 0500 Sub Totals:	-100.00	16,647.67	-17,871.21	17,771.21	0.00		
	Fund Revenue Sub Totals:	2,226,976.00	168,925.33	574,590.21	1,652,385.79	0.00	1,652,385.79	74.20
	Fund Expense Sub Totals:	2,226,876.00	185,573.00	556,719.00	1,670,157.00	0.00	1,670,157.00	75.00
Fund 061 Dept 061-0600	Fund 055 Sub Totals: Act 918 of 1983 Police Police	-100.00	16,647.67	-17,871.21	17,771.21	0.00		
R40 061-0600-4410	Fines & Forfeitures Admin of Justice Revenue	15,000.00	1,342.64	4,027.92	10,972.08	0.00	10,972.08	73.15
	R40 Sub Totals:	15,000.00	1,342.64	4,027.92	10,972.08	0.00	10,972.08	73.15
GL-Budget Status (4/11/2022 - 11:19 AM)	(M)							Page 35

Account Number	Description	Budget Amount	Period Amount	YTD Amount	YTD Var	Encumbered Amount	Available	% Available
R85 061-0600-4850	Interest Revenue Interest Revenue	10.00	0.39	1.10	8.90	0.00	8.90	89.00
	R85 Sub Totals:	10.00	0.39	1.10	8.90	0.00	8.90	89.00
	Revenue Sub Totals:	15,010.00	1,343.03	4,029.02	10,980.98	0.00	10,980.98	73.16
E60 061-0600-5600	Miscellaneous Expense Miscellaneous Expense	15,010.00	0.00	0.00	15,010.00	0.00	15,010.00	100.00
	E60 Sub Totals:	15,010.00	00.00	00.0	15,010.00	0.00	15,010.00	100.00
	Expense Sub Totals:	15,010.00	00.00	00.0	15,010.00	0.00	15,010.00	100.00
	Dept 0600 Sub Totals:	0.00	-1,343.03	-4,029.02	4,029.02	0.00		
	Fund Revenue Sub Totals:	15,010.00	1,343.03	4,029.02	10,980.98	0.00	10,980.98	73.16
	Fund Expense Sub Totals:	15,010.00	0.00	0.00	15,010.00	0.00	15,010.00	100.00
	Fund 061 Sub Totals: Act 988 of 1991 Emerg Vch	0.00	-1,343.03	-4,029.02	4,029.02	0.00		
Dept 062-0000 R40 062-0600-4402	ronce Fines & Forfeitures Act 988 of 1991 Revenue	12,000.00	450.00	1,472.50	10,527.50	0.00	10,527.50	87.73
	R40 Sub Totals:	12,000.00	450.00	1,472.50	10,527.50	0.00	10,527.50	87.73
R <i>85</i> 062-0600-4850	Interest Revenue Interest Revenue	10.00	0.34	0.97	9.03	0.00	9.03	90.30
	R85 Sub Totals:	10.00	0.34	0.97	9.03	0.00	9.03	90.30
	Revenue Sub Totals:	12,010.00	450.34	1,473.47	10,536.53	0.00	10,536.53	87.73
E40 062-0600-5420	Operations Expense Act 988 Expense	12,000.00	0.00	0.00	12,000.00	0.00	12,000.00	100.00
	E40 Sub Totals:	12,000.00	0.00	0.00	12,000.00	0.00	12,000.00	100.00
	Expense Sub Totals:	12,000.00	0.00	0.00	12,000.00	0.00	12,000.00	100.00
	Dept 0600 Sub Totals:	-10.00	-450.34	-1,473.47	1,463.47	0.00		

Account Number	Description	Budget Amount	Period Amount	YTD Amount	YTD Var	Encumbered Amount	Available	% Available
	Fund Revenue Sub Totals:	12,010.00	450.34	1,473.47	10,536.53	0.00	10,536.53	87.73
	Fund Expense Sub Totals:	12,000.00	0.00	0.00	12,000.00	0.00	12,000.00	100.00
Fund 066 Dent 066-0600	Fund 062 Sub Totals: Federal Drug Control Police	-10.00	-450.34	-1,473.47	1,463.47	0.00		
600	Fines & Forfeitures Drug Seizure Revenue	0.00	0.00	0.00	0.00	0.00	0.00	0.00
	R40 Sub Totals:	0.00	0.00	0.00	00.0	0.00	00.00	00.00
R85 066-0600-4850	Interest Revenue Interest Revenue	0.00	0.25	0.72	-0.72	0.00	-0.72	0.00
	R85 Sub Totals:	0.00	0.25	0.72	-0.72	0.00	-0.72	0.00
0921	Revenue Sub Totals: Miscellaneous Exnense	0.00	0.25	0.72	-0.72	0.00	-0.72	00.0
066-0600-5600	Miscellancous Expense	0.00	0.00	0.00	0.00	0.00	00.00	00.00
	E60 Sub Totals:	0.00	0.00	0.00	0.00	0.00	00.0	00.00
	Expense Sub Totals:	0.00	0.00	0.00	0.00	0.00	0.00	00.00
	Dept 0600 Sub Totals:	0.00	-0.25	-0.72	0.72	0.00		
	Fund Revenue Sub Totals:	0.00	0.25	0.72	-0.72	0.00	-0.72	0.00
	Fund Expense Sub Totals:	0.00	0.00	0.00	0.00	0.00	00.00	00.00
Fund 068 Dept 068-0600 1840	Fund 066 Sub Totals: State Drug Control Police Fines & Forfeitures	0.00	-0.25	-0.72	0.72	0.00		
068-0600-4418	Drug Seizure Revenue	2,500.00	0.00	0.00	2,500.00	0.00	2,500.00	100.00
	R40 Sub Totals:	2,500.00	0.00	0.00	2,500.00	0.00	2,500.00	100.00
K85 068-0600-4850	Interest Revenue Interest Revenue	5.00	0.20	0.58	4.42	0.00	4.42	88.40

Account Number	Description	Budget Amount	Period Amount	YTD Amount	YTD Var	Encumbered Amount	Available	% Available
				02.0	C 7		4 42	88.40
	R85 Sub Totals:	00.0	0.20	00.0	7 t.t	00.0		
	Revenue Sub Totals:	2,505.00	0.20	0.58	2,504.42	0.00	2,504.42	99.98
E60 068-0600-5600	Miscellaneous Expense Miscellaneous Expense	2,505.00	0.00	0.00	2,505.00	0.00	2,505.00	100.00
	E60 Sub Totals:	2,505.00	00.00	0.00	2,505.00	0.00	2,505.00	100.00
	Expense Sub Totals:	2,505.00	0.00	0.00	2,505.00	0.00	2,505.00	100.00
	Dept 0600 Sub Totals:	0.00	-0.20	-0.58	0.58	0.00		
	Fund Revenue Sub Totals:	2,505.00	0.20	0.58	2,504.42	0.00	2,504.42	96.98
	Fund Expense Sub Totals:	2,505.00	0.00	0.00	2,505.00	0.00	2,505.00	100.00
	Fund 068 Sub Totals: Street Fund	0.00	-0.20	-0.58	0.58	0.00		
Dept 080-0000 E80 080-0000-5824	Fixed Assets Depreciation Expense	0.00	0.00	0.00	0.00	0.00	0.00	0.00
	E80 Sub Totals:	0.00	0.00	0.00	0.00	0.00	0.00	0.00
	Expense Sub Totals:	0.00	0.00	0.00	0.00	0.00	0.00	0.00
	Dept 0000 Sub Totals:	0.00	0.00	0.00	0.00	0.00		
Dept 080-0140 E01	Stormwater Personnel Expense Salary Exponse	70 500 081	14 689 95	45,443,03	134.580.94	0.00	134,580.94	74.76
080-0140-5010	Overtime Expense	635.00	393.77	393.77	241.23	0.00	241.23	37.99
080-0140-5020	FICA Expense	13,820.42	1,132.70	3,442.91	10,377.51	0.00	10,377.51	75.09
080-0140-5022	Unemployment Expense	180.00	0.00	7.66	172.34	0.00	172.34	95.74
080-0140-5025	Worker's Comp Expense	500.00	0.00	452.55	47.45	0.00	47.45	9.49
080-0140-5030	APERS Expense	27,676.95	2,306.49	7,017.84	20,659.11	0.00	20,659.11	74.64
080-0140-5040	Health Insurance Expense	26,180.40	2,395.13	7,586.86	18,593.54	0.00	18,593.54	71.02
080-0140-5050	Physical & Drug Screen Exp	300.00	0.00	0.00	300.00	0.00	300.00	100.00
080-0140-5055	Uniform Expense	4,525.00	0.00	0.00	4,525.00	0.00	4,525.00	100.00
080-0140-5060	Travel & Training Expense	6,525.00	1,552.56	4,381.56	2,143.44	0.00	2,143.44	68.26
	E01 Sub Totals:	260,366.74	22,470.60	68,726.18	191,640.56	0.00	191,640.56	73.60
GL-Budget Status (4/11/2022 - 11:19 AM)	(MA 6							Page 38

10 50000 5000 5000	Account Number	Description	Budget Amount	Period Amount	YTD Amount	YTD Var	Encumbered Amount	Available	% Available
Interpretent	E10 080-0140-5115 080-0140-5116	Building & Grounds Exp Com Exp - Tel Landline.Interne Communication Exp - Cellular	0.00 3,024.00	0.00 251.90	0.00 755.82	0.00 2,268.18	0.00	0.00 2,268.18	0.00 75.01
$ \begin{array}{cccccccccccccccccccccccccccccccccccc$		E10 Sub Totals:	3,024.00	251.90	755.82	2,268.18	0.00	2,268.18	75.01
(a) (2) (2) (2) (2) (2) (2) (2) (2) (2) (2	E20 080-0140-5200	Vehicle Expense Fuel Expense	00 002 2	026.60	884 97	631508	00.0	631508	87 71
Incline Turbread	080-0140-5210	Service & Repair - Vehicle	10,000.00	79.95	276.20	9,723.80	0.00	9,723.80	97.24
(14)5.25 Intume lipease - Valide (1000) (000) (56.7) (12.88.3) (12.88.3) (14)5.300 Egy sah Taaks 21.2000 15.500 3311.61 (15.88.3) (000) (25.00) (17.88.3) (14)5.300 Supplie - Offeneis 5.4000 0.00 5.67.3 (13.31.12) (15.80.3) (12.8000) (14)5.300 Supplie - Offeneis 5.3000 0.00 5.0000 0.00 (12.8000) (12.8000) (14)5.301 Fighlie - Optenting 2.3600 0.00 5.0000 0.00 (12.9000) (12.8000)	080-0140-5218	Tire Expense	3,000.00	1,193.75	1,193.75	1,806.25	0.00	1,806.25	60.21
	080-0140-5225	Insurance Expense - Vehicle	1,000.00	0.00	956.74	43.26	0.00	43.26	4.33
Internation Supply Spread Supply Spr		E20 Sub Totals:	21,200.00	1,550.30	3,311.61	17,888.39	0.00	17,888.39	84.38
[40532] Supplies - Openting 50000 000 50000 000 50000 [40530] Piseret Care Expensio 27000 000 57000 000 50000 [40531] Piseret Care Expensio 27000 000 50000 000 50000 [40531] Elections Expensio 12000 2.01325 2.01325 2.36.75 1.95306 [40551] Elections Expensio 5.0000 2.01325 2.61325 2.86.75 1.95306 [40551] Elections Expensio 1.20000 2.01325 2.61325 2.86.75 4.44.00 1.82.25 [40551] Ford Samu Sarvices - Elametring 1.00000 0.00 2.0132 2.93.67 4.44.00 1.82.53 [40551] Ford Samu Sarvices - Elametring 1.00000 0.00 1.00000 0.00 2.9000 2.9000 1.90000 1.90000 1.90000 1.90000 1.90000 1.90000 1.90000 1.90000 1.90000 1.90000 1.90000 1.90000 1.90000 1.90000 1	E30 080-0140-5300	Supply Expense Supplies - Office	15.840.00	0.00	508.73	15.331.27	3.672.21	11.659.06	73.61
(40-530) Prisoner Care Expense 27000 000 27000 000 27000 140-5515 Elo salo Tranis 23-400 000 50312 3.03127 3.0300 2.000 140-5515 Elo salo Tranis 53-400 0.00 5.0132 3.03127 3.0300 2.000 140-5515 Elo salo Tranis 53-400 0.00 2.0132 3.03127 3.0300 10.00 2.0000 140-551 Elo salo Tranis 53-000 2.0132 2.0132 2.0132 3.03127 3.0323 140-551 Floo Elo salo Tranis 5.000 2.0132 2.0132 3.03127 3.0235 140-557 Floo Elo salo Tranis 1.0000 2.0132 2.0132 3.0235 4.44.00 1.929100 140-558 Floo Elo salo Tranis 1.0000 0.00 1.0000 1.0000 2.0000 140-580 Floo Elo salo Tranis 1.31.1000 0.000 1.31.1000 1.32.1000 1.32.2000 140-580 Floo Elo salo Tranis 1.31.1000	080-0140-5322	Supplies - Operating	5,000.00	0.00	0.00	5,000.00	0.00	5,000.00	100.00
E30 Sub Traits 23.400 00 567.31 3.67.21 19.3906 140-5515 Operations Exponse 0 12.000 20.03 12.000 12.000 12.000 140-5515 Diffic Education Exponse 12.000 2.0132 2.545.55 -94.40 3.022.55 140-551 Politic Education Exponse 6.200.00 2.013.25 2.613.25 2.586.75 -94.40 3.022.75 140-5571 Politic Education Exponse 12.0000 0.00 2.013.25 2.586.75 -94.40 3.022.75 140-5571 Politic Education Exponse 12.0000 0.00 0.00 12.0000 0.00 1.9000 0.00 1.90000 1.90000 1.90000	080-0140-5380	Prisoner Care Expense	2,700.00	0.00	00.00	2,700.00	0.00	2,700.00	100.00
Indestricts Operations Expense 12000 000 12000		E30 Sub Totals:	23,540.00	0.00	508.73	23,031.27	3,672.21	19,359.06	82.24
140-5515 Elections or Permit For Exp 1,20,00 0,00 1,20,00 2,6,12,3 2,3,86,75 4,94,00 1,30,00 2,6,00	E40	Operations Expense							
140-5520 Public Education Expense 5,0000 2613.25 2.586.55 494.00 1,892.75 140 S571 Professional Services 6,2000 2,613.25 2,513.25 5,386.75 494.00 1,892.75 140-5571 Professional Services 129,910.00 0,00 1,000.00 0,00 1,000.00 0,00 1,000.00 0,00 1,000.00 0,00 1,000.00 0,00 1,000.00 0,00 1,000.00 0,00 1,000.00 0,00 1,000.00 0,00 1,000.00 0,00 0,00 0,00 1,000.00 0,00 1,000.00 0,00 1,000.00 0,00 1,000.00 0,00 0,00 0,00 0,00 0,00 0,00 0,00 0,00 0,00 0,00 0,00 1,000.00 0,00	080-0140-5515	Elections or Permit Fee Exp	1,200.00	0.00	0.00	1,200.00	0.00	1,200.00	100.00
I=40 Sub Tonk: 6.2000 2.613.25 2.613.25 3.58.675 494.00 3.902.75 Profissional Services Prof Services - Engineering 129.910.00 0.00 129.910.00 3.902.75 140-5571 Prof Services - Engineering 129.910.00 0.00 129.910.00 0.00 100.000 140-5589 Prof Services - Engineering 131.160.00 0.00 1000.00 0.00 100.00 140-5589 Fixed Assets 131.160.00 0.00 0.00 100.00 0.00 250.00 140-5586 Fixed Assets 0.00	080-0140-5520	Public Education Expense	5,000.00	2,613.25	2,613.25	2,386.75	494.00	1,892.75	37.86
Professional Services Professional Services 140-5571 Prof Services - Engineering 129,910,00 0.00 1000,00 24,500,00 140-5573 Prof Services - Engineering 1,000,00 0.00 0.00 0.000 0.000 140-5589 Prof Services - Finding 250,00 0.00 0.00 0.000 0.00 0.000 140-5580 Fixed Assets 131,160,00 0.00 0.00 105,410,00 25,50,00 140-5805 Fixed Assets 131,166,00 0.00 0.00 105,410,00 25,50,00 140-5805 Fixed Assets Valueis 0.00 0.00 0.00 0.00 0.00 140-5816 0.00 <td></td> <td>E40 Sub Totals:</td> <td>6,200.00</td> <td>2,613.25</td> <td>2,613.25</td> <td>3,586.75</td> <td>494.00</td> <td>3,092.75</td> <td>49.88</td>		E40 Sub Totals:	6,200.00	2,613.25	2,613.25	3,586.75	494.00	3,092.75	49.88
140-551 Prof Services - Engineering 129,910,00 0.00 129,910,00 0.54,600,00 0.00 126,000 0.000 126,000 0.000 126,000 0.000 126,000 0.000 126,000 0.000 126,000 0.000 126,000 0.000 126,000 0.000 126,000 0.000 126,000 0.000 126,000 0.000 126,000 0.000 0.000 126,000 0.00	ESS	Professional Services							
$ \begin{array}{cccccccccccccccccccccccccccccccccccc$	080-0140-5571	Prof Services - Engineering	129,910.00	0.00	0.00	129,910.00	105,410.00	24,500.00	18.86
$ \begin{array}{cccccccccccccccccccccccccccccccccccc$	080-0140-5574	Prof Services - GIS	1,000.00	0.00	0.00	1,000.00	0.00	1,000.00	100.00
E55 Sub Totals: [131,160,00 0.00 [131,160,00 [15,410,00 [25,750,00 1 140-5816 Fixed Assets 0.00 0.00 0.00 0.00 0.00 0.00 0.00 105,410,00 25,750,00 1 140-5816 Fixed Assets 0.00<	080-0140-5589	Prof Services - Printing	250.00	0.00	0.00	250.00	0.00	250.00	100.00
Fixed Assets Fixed Assets 0.00<		ES5 Sub Totals:	131,160.00	0.00	0.00	131,160.00	105,410.00	25,750.00	19.63
140-5808 Fixed Assets - Venicles 0.00 <	E80	Fixed Assets							
140-5816 Fixed Assets Intrastructure 0.00	080-0140-5808	Fixed Assets - Vehicles	0.00	0.00	0.00	0.00	0.00	0.00	0.00
E80 Sub Totals: 0.00	080-0140-5816	Fixed Asssets Infrastructure	0.00	0.00	0.00	0.00	0.00	0.00	0.00
		E80 Sub Totals:	0.00	0.00	0.00	0.00	0.00	0.00	0.00
Dept 0140 Sub Totals: 445,490.74 26,886.05 75,915.59 369,575.15 109,576.21 080-0800 Street 1/2 cent Sales 456,000.00 40,814.54 157,760.86 318,239.14 0.00 318,239.14		Expense Sub Totals:	445,490.74	26,886.05	75,915.59	369,575.15	109,576.21	259,998.94	58.36
000-0000 Ducet Taxes - Sales 1/2 Cent SalesTaxExpires7/2023 456,000.00 40,814.54 137,760.86 318,239.14 0.00 318,239.14		Dept 0140 Sub Totals:	445,490.74	26,886.05	75,915.59	369,575.15	109,576.21		
1/2 Cent Sales tax Expires // 2023 450,000,00 40,514.54 157,700.80 518,259.14 0.00 518,259.14	000	Taxes - Sales		82 8 10 V 8					
	080-0800-4152	1/2 Cent SalesTaxExpires7/2023	456,000.00	40,814.54	137,760.86	318,239.14	0.00	318,239.14	69.79

Holoscolution Holoscol	Account Number	Description	Budget Amount	Period Amount	YTD Amount	YTD Var	Encumbered Amount	Available	% Available
The Amplity Sing Transmit Sing Transmit Sing Transmit Sing Transmit Sing Transmit Sing Transmit Sing Transmit Meedianses Recents 9,4,000 2,5,4,13 9,4,2,13 9,4,3,13 0,00 8,5,4,5,3 R S Sh Tealer 1,300,000 5,5,4,13 8,007,6 1,30,3,607 0,00 1,55,1,607 R S Sh Tealer 9,607,6 1,13,3,8 1,13,3,8 0,00 1,55,1,500 1,55,1,500 R S Sh Tealer 9,807,16 1,13,3,8 1,13,3,1,200 1,44,580 0,00 1,55,1,500 R S Sh Tealer 1,731,010 1,44,580 1,44,580 1,44,580 0,00 1,55,1,500 R S Sh Tealer 1,731,010 1,44,580 1,44,580 1,44,580 0,00 1,55,1,500 R S Sh Tealer 1,731,010 1,44,580 1,44,580 0,00 1,304,1270 R S Sh Tealer 255,000 0,00 25,1,000 0,00 1,304,1270 R S Sh Tealer 255,000 0,00 25,1,000 0,00 1,304,1270 R S Sh Tealer 255,000 0,00 25,1,000 0,00 1,304,1270		R10 Sub Totals:	456,000.00	40,814.54	137,760.86	318,239.14	0.00	318,239.14	69.79
Answer (a) (a) (b) (b) (b) (b) (b) (b) (b) (b) (b) (b	R15 080-0800-4150	Taxes - Property State Turnback Califor County Transmore	924,000.00	82,870.74	284,249.52	639,750.48 385.405.50	0.00	639,750.48 385 405 59	69.24 86.80
Nace Manellamous Recome 1.58,00,00 $5,542.3$ $32,244,3$ $1.25,160.7$ 0.00 $1.25,160.7$ Manellamous Recome $0.661.65$ $-1,123.3$ $8,007.67$ $1.89.38$ 0.00 $1.389.36.67$ Manellamous Recome $0.667.65$ $-1,123.38$ $8,007.67$ $1.89.38$ 0.00 $1.389.36.67$ Karellamous Recome $0.667.67$ $-1,123.38$ $8,07.67$ $1.89.38$ 0.00 $1.389.36$ Karellamous Recome $7.56,00.00$ $1.845.36.76$ $4.85.74.00$ $1.386.37.00$ 0.00 $1.386.37.00$ Karellamous Recome $7.56,00.00$ 0.00 $1.386.37.00$ 0.00 $1.386.32.00$ Karellamous Recome $7.55,00.00$ 0.00 $1.386.32.00$ 0.00 $1.386.32.00$ Karellamous Recome $7.55,00.00$ 0.00 $1.386.32.00$ 0.00 $1.386.32.00$ Karellamous Recome $7.55,00.00$ 0.00 $1.386.32.00$ 0.00 $1.386.32.00$ Recome Sub Traits $7.55,00.00$ 0.000 $1.386.32.00$	1614-0080-080	Same County measure	00.000,+++	0.110,71	11:10:00	10.001 (DOC			
Macdimenone Recond (Macdimenone Recond) $1,129,33$ $8,00,67$ $1,89,33$ 000 $1,89,33$ Role Marcine Relations $9,86,166$ $-1,129,33$ $8,00,67$ $1,89,33$ 000 $1,93,93$ Role Marcine Ral Tax - Street $1,81,610,00$ $1,84,58,00$ $445,374,00$ $1,36,127,00$ 000 $1,364,127,00$ Role Marcine Rate Rate Rate Rate Rate Rate Rate Rat		R15 Sub Totals:	1,368,000.00	95,542.33	342,843.93	1,025,156.07	0.00	1,025,156.07	74.94
	R60 080-0800-4600	Miscellaneous Revenue Miscellaneous Revenue	9,867.05	-1,129.38	8,007.67	1,859.38	0.00	1,859.38	18.84
		R60 Sub Totals:	9,867.05	-1,129.38	8,007.67	1,859.38	0.00	1,859.38	18.84
Rds Sub Tealer L731,501.00 184,558.00 435,374.00 136,127.00 0.00 156,127.00 Reinhursement Reinhursement 753,000 0.00 73,130.79 651,860.21 0.00 61,860.21 Reinhursement Recence 755,000 0.00 73,130.79 651,860.21 0.00 61,860.21 Ros Sub Tealer 755,00 0.00 73,130.79 651,860.21 0.00 61,860.21 Ros Sub Tealer 755,00 0.00 753,00 0.00 775,00 0.00 775,00 Ros Sub Tealer 755,00 0.00 0.00 775,00 0.00 775,00 0.00 775,00	R62 080-0800-4627	Intergovernmental Tsfrs Xfer Designated Tax - Street	1,781,501.00	148,458.00	445,374.00	1,336,127.00	0.00	1,336,127.00	75.00
Reindimentation Example Reindimentation Section 0.00 61.800.21 0.00 61.800.21 Reindimentation 755,000.00 0.00 71.130.75 61.800.21 0.00 61.800.21 Reindimentation Test Reveute 775,00 0.00 775,00 0.00 775,00 0.00 775,00 0.00 61.800.21 0.00 0.00		R62 Sub Totals:	1,781,501.00	148,458.00	445,374.00	1,336,127.00	0.00	1,336,127.00	75.00
R64 Sah Tadix 725,000.0 0.00 73,10.75 651,866.21 0.00 61,866.21 0800-4850 Intered Revenue 775.00 0.00 64.55.1 0.00 775.00 0.00 755.00 0.00 755.00 0.00 0.00 755.00 0.00 755.00 0.00 755.00 0.00 755.00 0.00 755.00 0.00 0.00 755.00	R64 080-0800-4640	Reimbursement Reimbursement Revenue	725,000.00	0.00	73,130.79	651,869.21	0.00	651,869.21	89.91
Interst Revue TTS 00 0.00 TTS 00 0.00 TTS 00 0.00 TTS 00 TTS 00 0.00 TTS 00 TTS 00 0.00 TTS 00 TTS 00 0.00 TTS 00 TTS 00 <thts 00<="" th=""> TTS 00 TTS</thts>		R64 Sub Totals:	725,000.00	0.00	73,130.79	651,869.21	0.00	651,869.21	89.91
RS Sub Toals: 77500 0.00 $775,00$ 0.00 $775,00$ $775,00$ Reveue Sub Toals: $4,341,143,05$ $283,683,49$ $1,007,117,23$ $3,334,025,80$ 0.00 $775,00$ Reveue Sub Toals: $4,371,143,05$ $283,685,49$ $1,007,117,23$ $3,334,025,80$ 0.00 $3,34,025,80$ Personnel Expense $649,751,00$ $34,656,11$ $16,909,32$ $542,752,85$ 0.00 $51,752,85$ Sub Kiehbusenent $7,200,00$ $38,67$ $2,043,69$ $51,56,31$ 0.00 $1,271,82,4$ Overtine Expense $10,000,0$ $10,00,0$ $11,470,0$ 0.00 $1,178,00$ Unemployment Expense $11,000,0$ 0.00 $1,58,31$ 0.00 $1,177,00$ Verse Complexe $11,000,0$ 0.00 $1,58,31$ 0.00 $1,177,00$ Verse Complexe $11,000,0$ 0.00 $1,58,31$ 0.00 $1,117,00$ MPRIS Expense $11,000,0$ 0.00 $1,58,31$ 0.00 $1,177,00$ MPRIS Expense $11,000,00$ 0.00 $1,58,31$ 0.00 $1,177,00$ MPRIS Expense $11,000,00$ 0.00 $1,58,31$ 0.00 $1,137,00$ MPRIS Expense $11,000,00$ 0.00 $1,58,30$ 0.00 0.00 $1,177,00$ MPRIS Expense $11,000,00$ 0.00 $1,58,31$ 0.00 $1,137,00$ MPRIS Expense $10,000,00$ $1,58,30$ 0.00 $1,137,00$ MPRIS Expense $11,000,000,00$ $1,58,30$ 0.00 $1,137,00$ <	R85 080-0800-4850	Interest Revenue Interest Revenue	775.00	0.00	0.00	775.00	0.00	775.00	100.00
Revenue Sub Totals: $4,341,143,05$ $283,685,49$ $1,007,117,25$ $3,334,025,80$ 0.00 $3,334,025,80$ Personue Exponse $649,571,00$ $34,656,91$ $106,99,22$ $54,2752,58$ 0.00 $54,2752,58$ Salary Expense $649,771,00$ $14,130,22$ $106,99,22$ $54,2752,58$ 0.00 $54,55,51$ SWB Reinburssment $106,571,00$ $58,66,71$ $106,99,22$ $54,55,63,1$ 0.00 $54,55,51$ Overtime Expense $7,200,00$ $58,66,7$ $2,043,60$ $5,156,31$ 0.00 $51,56,31$ Understoom Expense $1,140,00$ 0.00 $16,83,33$ 0.00 $11,40,00$ Workers $10,00,00$ 0.00 $16,84,01$ $16,701,04$ $85,516,56$ $11,40,00$ Workers $11,800,00$ 0.00 $16,83,10$ $11,570,00$ 0.00 $11,49,00$ Workers $11,800,00$ 0.00 $16,701,04$ $85,516,56$ 0.00 $95,541,83$ Physical & Drug Screen Expense $12,00,00$ 0.00 $1,435,63$ 0.00 $95,541,83$ Physical & Drug Screen Expense $12,00,00$ 0.00 $1,435,63$ 0.000 $95,541,83$ Physical & Drug Screen Expense $12,00,00$ 0.00 $1,58,80$ 0.000 $95,541,83$ Physical & Drug Screen Exp $10,000,00$ 0.000 $14,435,63$ 0.000 $95,541,83$ Physical & Drug Screen Exp $1,000,00$ 0.000 $1,435,63$ $9,533,45$ $9,507,73$ Physical & Drug Screen Exp $1,160,00$ 0.000 <		R85 Sub Totals:	775.00	0.00	0.00	775.00	0.00	775.00	100.00
Personnel Expense $(49,751,90)$ $34,65,01$ $106,993,22$ $54,2752,88$ 0.00 $54,752,88$ Salary Expense $(6,9,751,00)$ $14,130,22$ $42,392,76$ $12,7178,24$ 0.00 $12,7178,24$ SWB Reinbursement $10,9,571,00$ $14,130,22$ $42,392,76$ $12,7178,24$ 0.00 $12,7778,24$ Overtime Expense $1,140,00$ $50,073,29$ $8,140,91$ $11,49,000$ $11,140,00$ 0.000 $11,140,00$ Worker's Comp Expense $1,140,00$ $0,000$ $10,000$ $11,140,00$ 0.000 $11,140,00$ 0.000 $11,140,00$ Worker's Comp Expense $1,140,00$ $0,000$ $10,000$ $11,140,00$ 0.000 $11,140,00$ 0.000 $11,140,00$ Worker's Comp Expense $1,140,00$ $0,000$ $11,140,00$ 0.000 $11,140,00$ 0.000 $11,140,00$ Worker's Comp Expense $11,140,00$ $0,000$ $11,140,00$ 0.000 $11,140,00$ 0.000 $11,140,00$ Worker's Comp Expense $11,140,00$ $0,000$ $11,140,00$ 0.000 $11,140,00$ 0.000 $11,140,00$ Worker's Comp Expense $11,140,00$ $0,000$ $11,140,00$ 0.000 $11,140,00$ 0.000 $11,140,00$ Worker's Comp Expense $11,140,00$ $0,000$ $11,140,00$ 0.000 $11,180,000$ 0.000 $11,180,000$ Worker's Comp Expense $11,000,000$ $11,000,000$ $11,180,000$ 0.000 $11,180,000$ 0.000 0.000 Worker's Comp Expense <td< td=""><td></td><td>Revenue Sub Totals:</td><td>4,341,143.05</td><td>283,685.49</td><td>1,007,117.25</td><td>3,334,025.80</td><td>0.00</td><td>3,334,025.80</td><td>76.80</td></td<>		Revenue Sub Totals:	4,341,143.05	283,685.49	1,007,117.25	3,334,025.80	0.00	3,334,025.80	76.80
Summary expresses $(0,0,0)$ $(1,1,0,0)$ $(1,1,0,0)$ $(1,1,0,0)$ $(1,1,0,0)$ $(1,1,0,0)$ $(1,1,0,0)$ $(1,1,0,0)$ $(1,1,0,0)$ $(1,1,0,0)$ $(1,1,0,0)$ $(1,1,0,0)$ $(1,1,0,0)$ $(1,1,0,0)$ $(1,1,0,0)$ $(1,1,0,0)$ $(1,1,2,0)$ $(1,1,2,0)$ $(1,1,2,0)$ $(1,1,2$	E01	Personnel Expense	00 132 079	10 YY V2	106 000 30	85 626 645	00.0	82 757 58	83 53
Overtime Expense7 200.0058.0672.043.695,156.310.005,156.31FICA Expenses.0.43.242.637.97 $8,144.91$ $41,888.33$ 0.00 $41,898.33$ Unemployment Expense $1,140.00$ 0.00 $1,140.00$ 0.00 $1,140.00$ $1,140.00$ Worker's Comp Expense $18,000.00$ 0.00 $1,670.04$ $83,516.26$ 0.00 $1,157.00$ $0.11,40.00$ Worker's Comp Expense $18,000.00$ 0.00 $1,6701.04$ $83,516.26$ 0.00 $1,157.00$ 0.00 $1,157.00$ Worker's Comp Expense $123.057.24$ $7,429.75$ $2,3515.41$ $9,541.83$ 0.00 $1,157.00$ 0.00 $1,157.00$ Physical & Drug Screen Exp $12,007.23$ $5,391.07$ $1,6701.04$ $83,516.26$ 0.00 $1,157.00$ Uniform Expense $1,23.057.24$ $7,429.75$ $2,3515.41$ $9,541.83$ 0.00 0.00 $1,157.00$ Physical & Drug Screen Exp $1,200.00$ $1,158.00$ $3,298.30$ $6,701.70$ 0.00 $1,737.50$ Uniform Expense $1,145.067.76$ $66,678.00$ $2,24,392.06$ $9,26,75.70$ $9,207.78$ $9,207.78$ Eol Sub Totals: $1,145,067.76$ $66,678.00$ $224,392.06$ $20,675.70$ $9,207.76$ $9,207.76$ Building & Grounds Exp $1,145,067.76$ $66,678.00$ $224,392.06$ $20,675.70$ $9,20,776$ Building & Grounds Exp $3,000.00$ $2,97.88$ $6,671.70$ $9,20,752$ $250.61.76$ Unithites - Electri	080-0800-5005	SWB Reimbursement	169,571.00	14,130.92	42,392.76	127,178.24	0.00	127,178.24	75.00
FICA Expense $50,043.24$ $2.637.97$ $8.144.91$ $41,898.33$ 0.00 $41,898.33$ Unemployment Expense $1,140.00$ 0.00 $1,140.00$ 0.00 $1,140.00$ 0.00 $1,140.00$ Worker's Comp Expense $18,000.00$ 0.00 $16,701.04$ $83,516.26$ 0.00 $1,140.00$ Worker's Comp Expense $18,000.00$ 0.00 $16,701.04$ $83,516.26$ 0.00 $1,140.00$ Worker's Comp Expense $12,0257.24$ $7,429.75$ $2,3515.41$ $99,541.83$ 0.00 $1,140.00$ Physical & Drug Screen Exp $12,800.00$ 0.00 $1,6,701.04$ $83,516.26$ 0.00 $99,541.83$ Physical & Drug Screen Exp $11,800.00$ 0.00 $1,157.00$ 0.00 $1,737.50$ Uniform Expense $11,160.00.00$ $1,158.00$ $3,298.30$ $6,701.70$ $9,297.48$ Travel & Training Expense $1,145.067.76$ $66,678.00$ $2,24,392.06$ $9,20,675.70$ $9,20,7723$ E01 Sub Totals: $1,145,067.76$ $66,678.00$ $2,24,392.06$ $920,675.70$ $9,20,677.70$ Building & Grounds Exp $1,145,067.76$ $66,678.00$ $2,24,392.06$ $920,675.70$ $920,7723$ Building & Grounds Exp $1,145,067.76$ $66,678.00$ $2,24,392.06$ $920,675.70$ $920,7723$ Building & Grounds Exp $1,145,067.76$ $6,678.00$ $2,90,675.70$ 750.28 $25,061.76$ Under Exp Reprise Maint - Building $35,000.00$ $2,097.88$ $6,657.70$ 750.28 $25,061.76$ <td>080-0800-5010</td> <td>Overtime Expense</td> <td>7,200.00</td> <td>580.67</td> <td>2,043.69</td> <td>5,156.31</td> <td>0.00</td> <td>5,156.31</td> <td>71.62</td>	080-0800-5010	Overtime Expense	7,200.00	580.67	2,043.69	5,156.31	0.00	5,156.31	71.62
Unemployment Expense1,140.000.001,140.000.001,140.00Worker's Comp Expense18,000.000.0016,843.001,157.000.001,157.00Worker's Comp Expense100.217.305.394.0716,701.0483,516.260.001,157.00Melth Insurance Expense123,057.247,429.7523,515.4199,541.830.009,541.83Physical & Drug Screen Exp1,800.000.001,158.009,541.830.009,541.83Physical & Training Expense1,800.000.001,158.803,298.336,701.700.006,570Uniform Expense1,145,067.7666,678.003,298.306,701.700.006,701.70E01 Sub Totals:1,145,067.7666,678.002,24,392.069,20,675.70598.47920,077.23Building & Grounds Exp35,000.002,920.019,187.9625,812.04750.2825,61.76Utilities - Electric20,000.002,097.886,637.1713,362.839,00013,362.83	080-0800-5020	FICA Expense	50,043.24	2,637.97	8,144.91	41,898.33	0.00	41,898.33	83.72
Worker's Comp Expense $18,000,00$ 0.00 $1,157,00$ 0.00 $1,157,00$ APERS Expense $100,217,30$ $5,394,07$ $16,701,04$ $83,516,26$ 0.00 $9,541,83$ Health Insurance Expense $123,057,24$ $7,429,75$ $23,515,41$ $99,541,83$ 0.00 $99,541,83$ Physical & Drug Screen Exp $1,800,00$ 0.00 $1,800,00$ $99,541,83$ 0.00 $99,541,83$ Physical & Drug Screen Exp $1,800,00$ 0.00 $1,800,00$ $6,571,83$ $9,531,526$ $1,737,50$ Uniform Expense $14,287,08$ $6,88,91$ $4,453,63$ $9,833,45$ $5,235,97$ $9,297,48$ Travel & Training Expense $10,000,00$ $1,158,80$ $3,298,30$ $6,701,70$ $9,297,48$ Eol Sub Totals: $1,145,067,76$ $66,678,00$ $224,392,06$ $920,675,70$ $598,47$ $920,07723$ Building & Grounds Exp $35,000,00$ $2,920,01$ $9,187,96$ $25,812,04$ $750,28$ $25,061,76$ Utilties - Electric $20,000,00$ $2,097,88$ $6,637,17$ $13,362,83$ 0.00 $13,362.83$	080-0800-5022	Unemployment Expense	1,140.00	00.00	0.00	1,140.00	0.00	1,140.00	100.00
APERS Expense 100,217,30 5,594,07 16,701,04 55,516,40 0,00 95,516,20 0,00 95,516,20 0,00 95,516,20 0,00 95,516,20 0,00 95,516,20 0,00 95,516,30 95,516,30 95,516,30 95,516,30 95,516,30 95,516,30 95,516,30 95,516,30 95,516,30 95,516,30 95,516,30 95,516,30 95,516,30 95,516,30 95,516,30 95,516,30 95,516,30 95,516,30 95,516,30 95,517,30 95,297 92,297,48 17,37,50 Travel & Training Expense 10,000,00 1,158,80 3,298,30 6,701,70 0.00 6,701,70 9,297,48 Fol Sub Totals: 1,145,067.76 66,678,00 224,392.06 920,675.70 920,675.70 920,677.73 Building & Grounds Exp 35,000.00 2,921.04 9,187.96 25,812.04 750.28 25,061.76 Utilities - Electric 20,000.00 2,927.88 6,637.17 13,362.83 0.00 13,362.83	080-0800-5025	Worker's Comp Expense	18,000.00	0.00	16,843.00	1,157.00	0.00	1,157.00	6.43
Train manane Lypense1230.000.001,800.000.001,800.000.001,375.0Physical & Drug Screen Exp14,287.08688.914,453.639,833.45535.979,297.48Uniform Expense14,287.08688.914,453.639,833.45535.979,297.48Travel & Training Expense10,000.001,158.803,298.306,701.700.006,701.70E01 Sub Totals:1,145,067.7666,678.00224,392.06920,675.70598.47920,077.23Building & Grounds Exp35,000.002,920.019,187.9625,812.04750.2825,061.76Utilities - Electric20,000.002,097.886,637.1713,362.830.0013,362.83	080-0800-5030 080 0800 5010	APEKS Expense Hoole Longence Evence	100.217.30	10.946.0	16,/01.04 33 515 41	07.010,00	0.00	07.010.00	80.80
Uniform Expense $14,287,08$ $68,91$ $4,453,63$ $9,833,45$ $535,97$ $9,297,48$ Uniform Expense $10,000.00$ $1,158.80$ $3,298.30$ $6,701.70$ 0.00 $6,701.70$ Travel & Training Expense $10,000.00$ $1,158.80$ $3,298.30$ $6,701.70$ 0.00 $6,701.70$ E01 Sub Totals: $1,145,067.76$ $66,678.00$ $224,392.06$ $920,675.70$ $920,675.70$ $920,077.23$ Building & Grounds Exp $35,000.00$ $2,920.01$ $9,187.96$ $25,812.04$ 750.28 $25.061.76$ Utilities - Ellectric $20,000.00$ $2,097.88$ $6,637.17$ $13,362.83$ 0.00 $13,362.83$	080-0800-5050	neann insurance rxpense Physical & Drug Screen Exp	1 800 00	0.00	0.00	1.800.00	62.50	1.737.50	96.53
Travel & Training Expense10,000.001,158.803,298.306,701.700.006,701.70Foll Sub Totals: $1,145,067.76$ $66,678.00$ $2,24,392.06$ $920,675.70$ $920,077.23$ Building & Grounds Exp $35,000.00$ $2,920.01$ $9,187.96$ $25,812.04$ 750.28 $25,061.76$ Utilities - Electric $20,000.00$ $2,097.88$ $6,637.17$ $13,362.83$ 0.00 $13,362.83$	080-0800-5055	Uniform Expense	14,287.08	688.91	4,453.63	9,833.45	535.97	9,297.48	65.08
E01 Sub Totals: 1,145,067.76 66,678.00 224,392.06 920,675.70 598.47 920,077.23 Building & Grounds Exp 85,000.00 2,920.01 9,187.96 25,812.04 750.28 25,061.76 Repairs & Maint - Building 20,000.00 2,920.01 9,187.96 25,812.04 750.28 25,061.76 Utilities - Electric 20,000.00 2,097.88 6,637.17 13,362.83 0.00 13,362.83	080-0800-5060	Travel & Training Expense	10,000.00	1,158.80	3,298.30	6,701.70	0.00	6,701.70	67.02
Building & Grounds Exp 35,000.00 2,920.01 9,187.96 25,812.04 750.28 25.061.76 Repairs & Maint - Building 20,000.00 2,097.88 6,637.17 13,362.83 0.00 13,362.83		E01 Sub Totals:	1,145,067.76	66,678.00	224,392.06	920,675.70	598.47	920,077.23	80.35
Reparz & Maint - Bulding 55,000.00 2,920.01 9,187.96 25,812.04 750.23 25,001.70 Utilities - Electric 20,000.00 2,097.88 6,637.17 13,362.83 0.00 13,362.83	E10	Building & Grounds Exp							5.6
	080-0800-5102	Repairs & Maint - Building	35,000.00	10.026,2	9,181.90	12 367 83	97.0C/	07.100,02	66.81
	0116-0000-000	OUTING - PRODUCT	00.000,02	00.170,5	11.100.0	0.20.01		0010000	

Page 40

Account Number	Description	Budget Amount	Period Amount	YTD Amount	YTD Var	Encumbered Amount	Available	% Available
080-0800-5111	Utilities - Gas	2,499.96	440.70	1,348.09	1,151.87	0.00	1,151.87	46.08
080-0800-5112	Utilities - Water	5,000.00	41.84	123.88	4,876.12	0.00	4,876.12	97.52
080-0800-5115	Com Exp - Tel Landline.Interne	14,640.00	1,247.59	3,625.55	11,014.45	0.00	11,014.45	75.24
080-0800-5116	Communication Exp - Cellular	4,500.00	370.59	1,207.72	3,292.28	65.97	3,226.31	71.70
080-0800-5120	Insurance - Property	1,965.00	0.00	0.00	1,965.00	51.18	1,913.82	97.40
080-0800-5130	Sanitation	3,500.00	113.55	984.50	2,515.50	113.55	2,401.95	68.63
080-0800-5140	Supplies - B&G	3,600.00	164.71	206.50	3,393.50	0.00	3,393.50	94.26
080-0800-5142	Janitorial Supplies and Main	2,000.00	0.00	557.01	1,442.99	33.88	1,409.11	70.46
080-0800-5145	Tools	12,000.00	2,296.12	3,106.32	8,893.68	0.00	8,893.68	74.11
		20 102 101	00 002 0	02 180 30		201101	04 300 70	
	E10 Sub lotals:	104,/04.90	66.760,6	20,984./0	11,120.20	1,014.80	10,100.40	15.20
E20	Vchicle Expense							
080-0800-5200	Fuel Expense	70,000.00	7,553.79	16,295.40	53,704.60	0.00	53,704.60	76.72
080-0800-5210	Service & Repair - Vehicle	72,000.00	6,034.15	12,524.39	59,475.61	8,413.36	51,062.25	70.92
080-0800-5218	Tire Expense	15,000.00	527.57	2,993.18	12,006.82	0.00	12,006.82	80.05
080-0800-5225	Insurance Expense - Vehicle	20,055.07	0.00	17,263.48	2,791.59	846.07	1,945.52	9.70
080-0800-5230	Radios	1,500.00	0.00	0.00	1,500.00	0.00	1,500.00	100.00
080-0800-5240	Equipment Rental	60,000.00	0.00	0.00	60,000.00	0.00	60,000.00	100.00
	E20 Sub Totals:	238,555.07	14,115.51	49,076.45	189,478.62	9,259.43	180,219.19	75.55
E30	Supply Expense							
080-0800-5300	Supplies - Office	6,000.00	159.24	891.09	5,108.91	0.00	5,108.91	85.15
080-0800-5316	Supplies - Signs	40,000.08	269.45	1,061.38	38,938.70	12,586.22	26,352.48	65.88
080-0800-5322	Supplies - Operating	242,448.00	32,676.16	54,943.06	187,504.94	997.22	186,507.72	76.93
080-0800-5323	Material and Maint	100,000.08	9,426.06	19,397.21	80,602.87	1,750.48	78,852.39	78.85
080-0800-5350	Postage Expense	504.00	20.67	163.02	340.98	83.78	257.20	51.03
	E30 Sub Totals:	388,952.16	42,551.58	76,455.76	312,496.40	15,417.70	297,078.70	76.38
E40	Operations Expense							
080-0800-5480	Dues & Subscriptions	3,100.00	0.00	173.47	2,926.53	0.00	2,926.53	94.40
080-0800-5530	Safety Program	3,000.00	0.00	0.00	3,000.00	0.00	3,000.00	100.00
080-0800-5535	Sales Tax Expense	500.00	3,416.62	4,317.67	-3,817.67	0.00	-3,817.67	00.00
080-0800-5545	Street Paving Expense	350,004.00	0.00	0.00	350,004.00	0.00	350,004.00	100.00
080-0800-5546	Street Lights Installed	227,693.38	19,350.97	124,786.38	102,907.00	0.00	102,907.00	45.20
080-0800-5547	Traffic Signal Maintenance	16,008.00	88.63	88.63	15,919.37	0.00	15,919.37	99.45
	E40 Sub Totals:	600,305.38	22,856.22	129,366.15	470,939.23	0.00	470,939.23	78.45
ESS	Professional Services							
080-0800-5550	Prof Services - Acctg & Audit	13,750.00	0.00	0.00	13,750.00	0.00	13,750.00	100.00
080-0800-5553	Prof Services - Advertising	3,500.04	1,039.04	1,039.04	2,461.00	0.00	2,461.00	70.31
080-0800-5562	Prof Services - Bridge Inspection	750.00	0.00	0.00	750.00	0.00	750.00	100.00
080-0800-5571	Prof Services - Engineering	123,880.00	0.00	2,625.00	121,255.00	96,755.00	24,500.00	19.78
GI -Budget Status (4/11/2022 - 11:19 AM)	AM)							Dage 41

Account Number	Description	Budget Amount	Period Amount	YTD Amount	YTD Var	Encumbered Amount	Available	% Available
080-0800-5574	Prof Services - GIS	2,000.00	0.00	0.00	2,000.00	0.00	2,000.00	100.00
080-0800-5586	Prof Services - Other	219,976.98	5,940.92	12,181.46	207,795.52	48,014.50	159,781.02	72.64
080-0800-5589	Prof Services - Printing	500.00	0.00	0.00	500.00	0.00	500.00	100.00
	E55 Sub Totals:	364,357.02	6,979.96	15,845.50	348,511.52	144,769.50	203,742.02	55.92
E60	Miscellaneous Expense							
080-0800-5604	Hardware - New & Renewals	5,500.00	120.48	726.31	4,773.69	0.00	4,773.69	86.79
080-0800-5608	Software - New & Renewals	15,465.00	1,040.00	3,239.42	12,225.58	421.44	11,804.14	76.33
080-0800-5614	Copiers & Maintenance	1,320.00	00.00	0.00	1,320.00	0.00	1,320.00	100.00
	E60 Sub Totals:	22,285.00	1,160.48	3,965.73	18,319.27	421.44	17,897.83	80.31
E80	Fixed Assets	00 0		00.0	00.0		UU U	000
080-0800-5808	Fixed Assets - Vehicles	0.00	0.00	0.00	00.0		0.00	0.00
080-0800-5810	Fixed Assets - Equipment	646,424.36	0.00	19.109,082	CI.778,C05	2.02010	cc./1c,6+1-	00.0
080-0800-5816	Fixed Assets - Infrastructure	574,887.37	54,903.22	54,903.22	519,984.15	66,969,65	463,024.70	80.54 67 90
080-0800-5828	Projects	1,331,681.42	6,300.00	6,300.00	1,525,581.42	88.126,466	4C.6C8,01/	60.10
080-0800-5898	Fix Asset Contra Act	0.00	0.00	0.00	0.00	0.00	0.00	0.00
	E80 Sub Totals:	2,552,993.15	61,203.22	341,804.83	2,211,188.32	1,126,821.61	1,084,366.71	42.47
E90 080-0800-5910	Construction Projects Projects - Overlays	740,170.45	55,000.00	57,300.00	682,870.45	253,034.95	429,835.50	58.07
	E90 Sub Totals:	740,170.45	55,000.00	57,300.00	682,870.45	253,034.95	429,835.50	58.07
	Evnoneo Sub Totale	6 157 390.95	280.237.96	925.191.18	5.232.199.77	1.551.337.96	3,680,861.81	59.78
	Expense sub totals.							
	Dept 0800 Sub Totals:	1,816,247.90	-3,447.53	-81,926.07	1,898,173.97	1,551,337.96		
	Fund Revenue Sub Totals:	4,341,143.05	283,685.49	1,007,117.25	3,334,025.80	0.00	3,334,025.80	76.80
	Fund Expense Sub Totals:	6,602,881.69	307,124.01	1,001,106.77	5,601,774.92	1,660,914.17	3,940,860.75	59.68
Fund 110	Fund 080 Sub Totals: Special Redemp - 2016 Bond	2,261,738.64	23,438.52	-6,010.48	2,267,749.12	1,660,914.17		
Dept 110-0000 E62 110-0000-5626	Intergovernmental Tsfr Xfer to Other	0.00	0.00	0.00	0.00	0.00	0.00	0.00
	E62 Sub Totals:	0.00	0.00	0.00	0.00	0.00	0.00	0.00
	Expense Sub Totals:	0.00	0.00	0.00	0.00	0.00	0.00	0.00

Account Number	Description	Budget Amount	Period Amount	YTD Amount	YTD Var	Encumbered Amount	Available	% Available
Dept 110-0100	Dept 0000 Sub Totals: Administration	0.00	0.00	0.00	0.00	00.0		
R62 110-0100-4623	Intergovernmental Tsfrs Xfer from Other Fund	375,000.00	14.80	47.58	374,952.42	0.00	374,952.42	66'66
	R62 Sub Totals:	375,000.00	14.80	47.58	374,952.42	0.00	374,952.42	66.66
R85 110-0100-4855	Interest Revenue Gain on Investment	0.00	0.01	0.03	-0.03	0.00	-0.03	0.00
	R85 Sub Totals:	0.00	0.01	0.03	-0.03	0.00	-0.03	0.00
	Revenue Sub Totals:	375,000.00	14.81	47.61	374,952.39	0.00	374,952.39	66.66
	Dept 0100 Sub Totals:	-375,000.00	-14.81	-47.61	-374,952.39	0.00		
	Fund Revenue Sub Totals:	375,000.00	14.81	47.61	374,952.39	0.00	374,952.39	66'66
	Fund Expense Sub Totals:	0.00	0.00	0.00	0.00	0.00	0.00	0.00
Fund 113 Dept 113-0100	Fund 110 Sub Totals: Debt Service Reserve Fund Administration	-375,000.00	-14.81	-47.61	-374,952.39	0.00		
113-0100-4850	Interest Revenue	0.00	14.80	47.58	-47.58	0.00	-47.58	0.00
	R85 Sub Totals:	0.00	14.80	47.58	-47.58	0.00	-47.58	0.00
E62 113-0100-5626	Revenue Sub Totals: Intergovernmental Tsfr Xfer to other fund	0.00	14.80 14.80	47.58 47.58	-47.58	0.00	-47.58 -47.58	0.00
	E62 Sub Totals:	0.00	14.80	47.58	-47.58	0.00	-47.58	0.00
	Expense Sub Totals:	0.00	14.80	47.58	-47.58	0.00	-47.58	0.00
	Dept 0100 Sub Totals:	0.00	0.00	0.00	0.00	0.00		
	Fund Revenue Sub Totals:	0.00	14.80	47.58	-47.58	0.00	-47.58	0.00
	Fund Expense Sub Totals:	0.00	14.80	47.58	-47.58	0.00	-47.58	0.00
GL-Budget Status (4/11/2022 - 11:19 AM)	AM)							Page 43

Account Number	Description	Budget Amount	Period Amount	YTD Amount	YTD Var	Encumbered Amount	Available	% Available
Fund 114	Fund 113 Sub Totals: 2016 Bond Fund	0.00	0.00	0.00	00.00	0.00		
Dept 114-0000 R62 114-0000-4623	Intergovernmental Tsfrs Xfer from Other Fund	0.00	0.00	0.00	0.00	0.00	0.00	0.00
	R62 Sub Totals:	0.00	0.00	0.00	0.00	0.00	00.00	0.00
	Revenue Sub Totals:	0.00	0.00	0.00	0.00	0.00	0.00	0.00
E72 114-0000-5722 114-0000-5724	Bond Expense Bond Principle Pmt Bond Fees	700,000.00 950.00	0.00	0.00	700,000.00 950.00	0.00	700,000.00 950.00	100.00
	E72 Sub Totals:	700,950.00	0.00	0.00	700,950.00	0.00	700,950.00	100.00
E85 114-0000-5850	Interest Expense Interest Expense	778,975.00	0.00	0.00	778,975.00	0.00	778,975.00	100.00
	E85 Sub Totals:	778,975.00	0.00	0.00	778,975.00	0.00	778,975.00	100.00
	Expense Sub Totals:	1,479,925.00	0.00	0.00	1,479,925.00	0.00	1,479,925.00	100.00
Dept 114-0100	Dept 0000 Sub Totals: Administration	1,479,925.00	0.00	0.00	1,479,925.00	0.00		
R10 114-0100-4610	Taxes - Sales Loan Proceeds from Sales Tax	2,969,168.00	225,226.28	766,099.11	2,203,068.89	0.00	2,203,068.89	74.20
	R10 Sub Totals:	2,969,168.00	225,226.28	766,099.11	2,203,068.89	0.00	2,203,068.89	74.20
	Revenue Sub Totals:	2,969,168.00	225,226.28	766,099.11	2,203,068.89	0.00	2,203,068.89	74.20
Davit 114-0400	Dept 0100 Sub Totals: Parks	-2,969,168.00	-225,226.28	-766,099.11	-2,203,068.89	0.00		
400	Interest Revenue Interest Revenue	0.00	28.20	75.20	-75.20	0.00	-75.20	0.00
	R85 Sub Totals:	0.00	28.20	75.20	-75.20	0.00	-75.20	0.00
	Revenue Sub Totals:	0.00	28.20	75.20	-75.20	0.00	-75.20	0.00
E62 114-0400-5626	Intergovernmental Tsfr Xfer to other fund	375,000.00	0.00	0.00	375,000.00	0.00	375,000.00	100.00
GL-Budget Status (4/11/2022 - 11:19 AM)	19 AM)							Page 44

Account Number	Description	Budget Amount	Period Amount	YTD Amount	YTD Var	Encumbered Amount	Available	% Available
	E62 Sub Totals:	375,000.00	0.00	0.00	375,000.00	0.00	375,000.00	100.00
	Expense Sub Totals:	375,000.00	0.00	0.00	375,000.00	0.00	375,000.00	100.00
	Dept 0400 Sub Totals:	375,000.00	-28.20	-75.20	375,075.20	0.00		
	Fund Revenue Sub Totals:	2,969,168.00	225,254.48	766,174.31	2,202,993.69	0.00	2,202,993.69	74.20
	Fund Expense Sub Totals:	1,854,925.00	0.00	0.00	1,854,925.00	0.00	1,854,925.00	100.00
Fund 167 Dept 167-0100 D10	Fund 114 Sub Totals: 2022 Amend 78 Administration Taxos - Salos	-1,114,243.00	-225,254.48	-766,174.31	-348,068.69	0.00		
167-0100-4610	Loan Proceeds	0.00	925,000.01	925,000.01	-925,000.01	0.00	-925,000.01	0.00
	R10 Sub Totals:	0.00	925,000.01	925,000.01	-925,000.01	0.00	-925,000.01	0.00
	Revenue Sub Totals:	0.00	925,000.01	925,000.01	-925,000.01	0.00	-925,000.01	0.00
	Dept 0100 Sub Totals:	0.00	-925,000.01	-925,000.01	925,000.01	0.00		
	Fund Revenue Sub Totals:	0.00	925,000.01	925,000.01	-925,000.01	0.00	-925,000.01	0.00
	Fund Expense Sub Totals:	0.00	0.00	0.00	0.00	0.00	00.0	0.00
Fund 185 Dept 185-0800	Fund 167 Sub Totals: Street Bond 2016 DS Street	0.00	-925,000.01	-925,000.01	925,000.01	0.00		
185-0800-4627	Mer from Other	649,000.20	53,787.00	161,112.74	487,887.46	0.00	487,887.46	75.18
	R62 Sub Totals:	649,000.20	53,787.00	161,112.74	487,887.46	00.0	487,887.46	75.18
R85 185-0800-4850	Interest Revenue Interest Revenue	0.00	4.79	13.44	-13.44	0.00	-13.44	0.00
	R85 Sub Totals:	0.00	4.79	13.44	-13.44	0.00	-13.44	0.00
E73	Revenue Sub Totals: Road Evance	649,000.20	53,791.79	161,126.18	487,874.02	0.00	487,874.02	75.17
185-0800-5722	Bond Principal Pmt	360,000.00	0.00	501,271.88	-141,271.88	0.00	-141,271.88	0.00
GL-Budget Status (4/11/2022 - 11:19 AM)	AM)							Page 45

Account Number	ber Description	Budget Amount	Period Amount	YTD Amount	YTD Var	Encumbered Amount	Available	% Available
185-0800-5724	Bond Fees	1,008.00	83.33	249.99	758.01	0.00	758.01	75.20
	E72 Sub Totals:	361,008.00	83.33	501,521.87	-140,513.87	0.00	-140,513.87	0.00
E85 185-0800-5750	Interest Expense Interest Expense	278,493.76	0.00	0.00	278,493.76	0.00	278,493.76	100.00
	E85 Sub Totals:	278,493.76	0.00	0.00	278,493.76	0.00	278,493.76	100.00
	Expense Sub Totals:	639,501.76	83.33	501,521.87	137,979.89	0.00	137,979.89	21.58
	Dept 0800 Sub Totals:	-9,498.44	-53,708.46	340,395.69	-349,894.13	0.00		
	Fund Revenue Sub Totals:	649,000.20	53,791.79	161,126.18	487,874.02	0.00	487,874.02	75.17
	Fund Expense Sub Totals:	639,501.76	83.33	501,521.87	137,979.89	0.00	137,979.89	21.58
Fund 186 Dept 186-0800		-9,498.44	-53,708.46	340,395.69	-349,894.13	0.00		
R85 186-0800-4850	Interest Revenue Interest Revenue	0.00	2.49	8.23	-8.23	0.00	-8.23	0.00
	R85 Sub Totals:	0.00	2.49	8.23	-8.23	0.00	-8.23	0.00
	Revenue Sub Totals:	0.00	2.49	8.23	-8.23	0.00	-8.23	0.00
E62 186-0800-5626	Intergovernmental 1str Xfer to Other	0.00	0.00	5.74	-5.74	0.00	-5.74	0.00
	E62 Sub Totals:	0.00	0.00	5.74	-5.74	0.00	-5.74	0.00
	Expense Sub Totals:	0.00	0.00	5.74	-5.74	0.00	-5.74	0.00
	Dept 0800 Sub Totals:	0.00	-2.49	-2.49	2.49	0.00		
	Fund Revenue Sub Totals:	0.00	2.49	8.23	-8.23	0.00	-8.23	0.00
	Fund Expense Sub Totals:	0.00	0.00	5.74	-5.74	0.00	-5.74	0.00
Fund 187 Dept 187-0800 R85	Fund 186 Sub Totals: 2016 Street Construction Fund Street Interest Revenue	0.00	-2.49	-2.49	2.49	0.00		

Account Number	Description	Budget Amount	Period Amount	YTD Amount	YTD Var	Encumbered Amount	Available	% Available
187-0800-4850	Interest Revenue	0.00	130.73	424.60	-424.60	0.00	-424.60	0.00
	R85 Sub Totals:	0.00	130.73	424.60	-424.60	0.00	-424.60	0.00
	Revenue Sub Totals:	0.00	130.73	424.60	-424.60	0.00	-424.60	0.00
E90 187-0800-5900	Construction Projects Construction Projects	2,000,000.00	23,169.10	139,735.78	1,860,264.22	0.00	1,860,264.22	93.01
	E90 Sub Totals:	2,000,000.00	23,169.10	139,735.78	1,860,264.22	0.00	1,860,264.22	93.01
	Expense Sub Totals:	2,000,000.00	23,169.10	139,735.78	1,860,264.22	0.00	1,860,264.22	93.01
	Dept 0800 Sub Totals:	2,000,000.00	23,038.37	139,311.18	1,860,688.82	0.00		
	Fund Revenue Sub Totals:	0.00	130.73	424.60	-424.60	0.00	-424.60	0.00
	Fund Expense Sub Totals:	2,000,000.00	23,169.10	139,735.78	1,860,264.22	0.00	1,860,264.22	93.01
Fund 500 Dept 500-0000 E40 \$00-0000.5501	Fund 187 Sub Totals: Revenue Fund - Water & WW Water and WW Operations Expense Bad Dieht Expense	2,000,000.00	23,038.37	139,311.18	1,860,688.82	00.00		
1000-000-000								
	E40 Sub Totals:	00.0			00.0	000	00.0	00.0
	Expense Sub Totals:	0.00	0.00	0.00	0.00	0.00	0.00	0.00
Dept 500-0140 R50	Dept 0000 Sub Totals: Stormwater Sale of Services	0.00	0.00	0.00	0.00	0.00		
500-0140-4567 500-0140-4568	Stormwater Rev Fees Stormwater Rev - Revidental	20,000.00 244 000 00	1,000.00	9,500.00 60,684.00	10,500.00	0.00	183 316 00	52.50 75 13
500-0140-4569	Stormwater Rev - Business	44,000.00	3,774.00	11,304.00	32,696.00	0.00	32,696.00	74.31
	R50 Sub Totals:	308,000.00	25,069.00	81,488.00	226,512.00	0.00	226,512.00	73.54
E62	Revenue Sub Totals: Intercovernmental Tsfr	308,000.00	25,069.00	81,488.00	226,512.00	0.00	226,512.00	73.54
500-0140-5622	Xfer to Fund 515	308,000.00	25,562.00	82,080.90	225,919.10	0.00	225,919.10	73.35

Instruction	Account Number	Description	Budget Amount	Period Amount	YTD Amount	YTD Var	Encumbered Amount	Available	% Available
Index Janoto January Janoto Ja						01.010.200		01.010.500	73 25
International system Internat		E62 Sub Totals:	000.000	00.700,07	02,000.90	01.616,622	00.0	01.616,622	0
Part of the forms 0.010 0.010 0.010 0.010 0.010 0.010 0.04-50 Name Static forms 0.010 0.0103 0.0103 0.0103 0.04-50 Name Static forms 0.0000 0.013 0.0103 0.0103 0.0103 0.04-510 Name Name 0.0000 $0.113,000$ $0.013,03$ 0.0103 0.0103 0.0000 0.0103 0.0000 0.0103 0.0000 0.0103 0.0000 0.0000 0.0103 0.00000		Expense Sub Totals:	308,000.00	25,562.00	82,080.90	225,919.10	0.00	225,919.10	73.35
Motion Deprind Marcials 0.0 -0.0 <th< td=""><td></td><td></td><td></td><td></td><td>00 000</td><td>00.005</td><td></td><td></td><td></td></th<>					00 000	00.005			
notion Section Section <t< td=""><td></td><td>Dept 0140 Sub Totals:</td><td>0.00</td><td>493.00</td><td>06.260</td><td>06.765-</td><td>0.00</td><td></td><td></td></t<>		Dept 0140 Sub Totals:	0.00	493.00	06.260	06.765-	0.00		
CW Matches $7,27$ (m) $3,44,2$ $2,473,47$ $50,61,52$ $50,62,53$		water							
Ore Tunic Claris 55000 40640 113300 571700 5707500 <	K50 500-0900-4504	Sale of Services CAW Watershed	75.276.00	8.264.25	24,773.47	50,502.53	0.00	50,502.53	61.09
Contlict 59,00,00 20113.1 9,901.46 0.0185.4 0.0108.44 State-Cortex 5,200,00 2,000.0 2,000.0 2,000.0 1,500.00 0.00 1,577.30 State-Cortex 5,200,00 2,000.0 2,000.0 2,000.0 2,000.0 1,577.30 1,576.30 1,576.30 <td>500-0900-4532</td> <td>One Time Charge</td> <td>38,500.00</td> <td>4,084.00</td> <td>11,328.00</td> <td>27,172.00</td> <td>0.00</td> <td>27,172.00</td> <td>70.58</td>	500-0900-4532	One Time Charge	38,500.00	4,084.00	11,328.00	27,172.00	0.00	27,172.00	70.58
Immune 2000 1000 5000 1	500-0900-4536	Penaltics	150,000.00	20,118.13	59,801.46	90,198.54	0.00	90,198.54	60.13
	500-0900-4537	Insufficient Check Fee	2,000.00	100.00	500.00	1,500.00	0.00	1,500.00	75.00
Nation SAG (M) SAG (M) <t< td=""><td>500-0900-4540</td><td>Sales - CAW System Devel</td><td>6,529.00</td><td>2,700.50</td><td>4,651.50</td><td>1,877.50</td><td>0.00</td><td>1,877.50</td><td>28.76</td></t<>	500-0900-4540	Sales - CAW System Devel	6,529.00	2,700.50	4,651.50	1,877.50	0.00	1,877.50	28.76
Name Name <t< td=""><td>500-0900-4542</td><td>Sales - FSDWA</td><td>39,600.00</td><td>3,336.40</td><td>9,981.00</td><td>29,619.00</td><td>0.00</td><td>29,619.00</td><td>74.80</td></t<>	500-0900-4542	Sales - FSDWA	39,600.00	3,336.40	9,981.00	29,619.00	0.00	29,619.00	74.80
Sales - Fundy Antinemate $22,0000$ $2.084,95$ $6.33,70$ $5.376,30$ 0.00 $2.356,50$ Sales - Service Changes $1,3000$ $2.79,000$ $2.79,000$ $2.576,300$ 0.000 $2.656,3901$ Sales - Nature Connections $1,370,000$ $2.58,000$ $2.78,000$ $2.56,000$ $2.976,500$ 0.000 $2.656,3901$ Sales - Nature Connections $0.70,000$ $5.58,73,00$ $1.579,70$ $2.976,500$ 0.000 $2.565,8901$ Sales Yakare Connections $0.70,000$ $5.58,73,75$ $1.279,700$ $2.976,500$ 0.000 $2.976,500$ Sales Yakare Changes $5.074,498,000$ $0.55,587,75$ $1.024,877,82$ $4.90,60,18$ 0.000 $2.976,300$ Miseellancous Revenue $5.074,498,000$ $0.53,587,75$ $5.974,500$ 0.000 $2.976,300$ Miseellancous Revenue $5.074,490,0118$ 0.0000 $5.044,500$ 0.000 $2.976,500$ Miseellancous Revenue $5.074,000$ $0.923,0000$ 0.9000 0.9000 0.9000 0.000 2.97	500-0900-4544	Water Misc Income	98,737.00	18,175.00	55,710.00	43,027.00	0.00	43,027.00	43.58
Sales. Wenter Instance 7235000 721500 723500 723500 723500 723500 723500 723500 723500 7235000 7235000 72353015 000 73553015 000 73553015 Sales. Water Contractions 2000000 239500 2353730 5005300 23563915 000 53653015 000 53653015 Sales. Water Contractions 5070000 23538736 1023500 297630 000 53653015 Sales. Water Impact 507000 103500 103500 123900 297630 000 297630 R5 Sale Totals: 507000 103500 103500 153000 297630 000 297630 Notediance Revenue 50000 10300 135000 135000 297630 297630 297630 297630 297630 297630 297630 297630 297630 297630 297630 297630 297630 297630 2976300 297630 29	500-0900-4548	Sales - Pump Maintenance	32,000.00	2,084.95	6,293.70	25,706.30	0.00	25,706.30	80.33
	500-0900-4550	Sales - Service Charges	27,500.00	2,790.00	7,215.00	20,285.00	0.00	20,285.00	73.76
Salat - Ware Connections 17,00,00 6,38,00 6,065,00 0.00 6,065,00 Salat - Ware Connections 2,00,000 2,59,53 3,59,31 3,59,31 3,59,31 3,49,01,86 0,00 14,40,90,18 Woodind Hill Waresheit 3,00,00 3,55,87,36 1,024,807,82 4,049,0018 0,00 14,409,0018 Risellaneous Revenue 5,004,00 1,050,00 3,55,87,36 1,024,807,82 3,049,0018 0,00 2,076,30 Misellaneous Revenue 5,004,00 1,050,00 1,35,93,00 1,44,010 3,50,00 0,00 3,054,00 Nifer to Ware Inpact 3,500,00 1,935,00 1,446,173,27 4,409,0018 0,00 3,054,00 Nifer to Ware Inpact 3,118,998,00 1,044,173,27 4,072,824,73 0,00 2,134,55 Robust 44,500 1,046,173,27 4,072,824,73 0,00 4,093,600 Robust 5,044,54 2,3145 2,3145 0,00 2,31455 Robust 8,643,24 2,3145,23 2,0144,6173 4,5044,54	500-0900-4554	Sales - Water	4,323,000.00	261,429.95	757,140.85	3,565,859.15	0.00	3,565,859.15	82.49
Sales Tax Revenue $260,0000$ $25,95,78$ $75,008,14$ $18,490,18$ 0.000 $144,90,18$ Woodinad Hills Wareshed $4,350,00$ $464,40$ $1,37,70$ $2,976,30$ 0.00 $2,976,30$ R.6 Sub Teals: $5,07,300$ $35,887,36$ $1,024,807,82$ $4,049,60.18$ 0.000 $2,976,30$ Miscellaneous Revenue $5,000,00$ $1,000,00$ $1,500,000$ $1,500,000$ $2,976,300$ 0.000 $2,976,300$ Miscellaneous Revenue $5,000,000$ $1,500,000$ $1,500,000$ $1,500,000$ $0,500,000$ $0,500,000$ $0,500,000$ Krei o Ware Tinpaet Wre $4,500,000$ $1,900,000$ $1,450,000$ $1,450,000$ $0,000$ $3,500,000$ Rob Teals: $0,000,00$ $1,500,000$ $1,450,000$ $1,450,0424$ 0.00 $4,500,424$ Roeneus Sub Teals: $0,000,00$ $8,531,24$ $2,305,46$ 0.00 $4,500,424$ Operations Expense $0,600,00$ $8,531,24$ $2,305,46$ 0.00 $4,500,424$ Miseellaneous Expense $0,000,00$ $8,531,24$ $2,305,46$ $4,500,424$ 0.00 $45,694,54$ Miseellaneous Expense $0,000,00$ $8,531,24$ $2,305,46$ $4,500,424$ 0.00 $45,694,54$ Miseellaneous Expense $0,000,00$ $8,531,24$ $2,305,46$ $4,500,454$ 0.00 $45,694,54$ Miseellaneous Expense $0,000,00$ $8,531,24$ $2,305,46$ $4,500,454$ 0.00 $45,694,54$ Miseellaneous Expense $0,000,00$ $8,531,24$	500-0900-4556	Salcs - Water Connections	17,000.00	6,380.00	10,935.00	6,065.00	0.00	6,065.00	35.68
Woodland Hilk Mateched 4,356,00 464,40 1,379,70 2,976,30 0.000 2,976,30 R50 Sub Teals: 5,074,498,00 355,887,36 1,024,807,32 4,049,60118 0.000 2,976,30 Miseellaneous Revenue 5,000,00 1,500,00 1,530,000 1,530,000 0.000 5,054,30 Nifereilaneous Revenue 3,000,00 1,935,00 1,945,000 1,945,000 0.000 5,053,000 Nifereilaneous Revenue 3,000,00 1,935,000 1,945,000 1,945,000 3,050,000 0.000 2,976,300 Nifereilaneous Revenue 3,000,00 1,945,000 1,945,000 1,945,000 0.000 2,976,300 Nifereilaneous Revenue 3,000,00 1,945,013 2,134,35 0.000 3,050,000 Revenue Sub Ionals: 5,118,998,00 5,668,3236 1,046,173.27 4,072,854,73 0.000 4,072,824,73 Operations Expense 0,000,00 8,531,24 2,396,44 0.000 4,564,44 Operations Expense 0,000,00 8,531,454 0.00 4	500-0900-4560	Sales Tax Revenue	260,000.00	25,959.78	75,098.14	184,901.86	0.00	184,901.86	71.12
R30 Shb Tenis: 5,074,498.00 355,887.36 1,024,807.82 4,049,60.18 0.00 4,049,60.18 Misedilaneous Revenue 5,000.00 -100.00 -54,55 5,054,55 0.00 5,054,55 Misedilaneous Revenue 5,000.00 -100.00 -1450.00 1,950.00 5,054,55 0.00 5,054,05 NXGer to Shuftiv Impact Wr 4,500.00 10,945.00 1,945.00 1,945.00 0.00 5,054.05 NXGer to Shuftiv Impact Wr 4,500.00 10,945.00 1,046.173.27 2,1134.55 0.00 2,3154.00 Root Sub Teals: 5,118,998.00 10,944.173.27 4,072.824.73 0.00 4,072.824.73 Operations Expense 69.600.00 8,531.24 23,905.46 4,072.824.73 0.00 4,072.824.73 Misedilaneous Expense 1,000.00 8,531.24 23,905.46 45.694.54 0.00 4,5694.54 Misedilaneous Expense 1,000.00 8,531.24 23,905.46 45.694.54 0.00 45.694.54 Misedilaneous Expense 1,000.00 8,531.24	500-0900-4566	Woodland Hills Watershed	4,356.00	464.40	1,379.70	2,976.30	0.00	2,976.30	68.33
R50 Sub Teals: $5,074,498,00$ $35,887,36$ $1,024,807,82$ $4,049,600,18$ $0,00$ $4,049,600,18$ Miscellaneous Revenue $5,000,00$ $-100,00$ $-54,55$ $5,054,55$ $0,00$ $4,049,600,18$ Miscellaneous Revenue $5,000,00$ $-100,00$ $-190,00$ $5,050,00$ $0,00$ $5,050,00$ NKfer to Water Impact Wr $4,500,00$ $1,997,000$ $1,503,000$ $0,000$ $3,050,000$ NKfer to Water Impact $4,500,00$ $1,997,000$ $1,503,000$ $0,000$ $3,050,000$ NKfer to Water Impact $4,500,00$ $1,997,000$ $1,450,000$ $3,050,000$ $0,000$ NKfer to Subi Teals: $4,45,000$ $1,945,000$ $1,450,000$ $3,050,000$ $0,000$ $3,050,000$ Revenue Sub Teals: $6,9,000,00$ $5,531,24$ $2,134,55$ $0,000$ $4,072,824,73$ $0,000$ $4,072,824,73$ Operations Expense $6,0,000,00$ $8,531,24$ $2,3905,46$ $45,694,54$ $0,00$ $4,05,94,54$ Ioperations Expense $1,000,00$ $8,531,24$ $2,3905,46$ $45,694,54$ $0,00$ $45,694,54$ Miscellaneous Expense $1,000,00$ $1,000,00$ $1,56,45$ <t< td=""><td></td><td></td><td></td><td></td><td></td><td></td><td></td><td></td><td></td></t<>									
Miscellancous Revenue 5,0000 -100,00 -54,55 5,054,55 0.00 5,054,55 0.00 5,054,05 0.00 5,054,05 0.00 5,054,05 0.00 5,054,05 0.00 5,054,05 0.00 5,050,00 0.00 15,054,54 0.00 16,050,00 16,050,00 16,050,00 16,050,00 16,050,00 16,050,00 16,050,00 16,050,00 16,050,00 16,050,00 16,050,00 16,050,00 16,060,00 16,041,73,21 23,043,54 16,060,00 23,050,01 16,060,00 16,060,00		R50 Sub Totals:	5,074,498.00	355,887.36	1,024,807.82	4,049,690.18	0.00	4,049,690.18	79.80
Miscellaneous Revenue $5,0000$ -10000 $-54,55$ $5,034,55$ 0.00 $5,034,55$ 10 NXfer to Water Impact $3,50000$ $1,097000$ $1,97000$ $1,50300$ 0.00 $3,05000$ NXfer to Studit' Impact $4,50000$ $1,97000$ $1,97000$ $1,50300$ 0.00 $3,05000$ K60 Stub Totals $-4,5000$ $1,99700$ $1,97000$ $1,50300$ 0.00 $3,05000$ K60 Stub Totals $-4,5000$ $1,99700$ $2,134,55$ 0.00 $3,05000$ Kevenue Sub Totals $5,118,99800$ $56,832,36$ $1,046,173,27$ $4,072,824,73$ 0.00 $4,072,824,73$ Revenue Sub Totals $0,9,600,00$ $8,531,24$ $2,3905,46$ $4,072,824,73$ 0.00 $4,072,824,73$ Operations Expense $0,9,600,00$ $8,531,24$ $2,3905,46$ $4,5694,54$ 0.00 $4,5694,54$ Miscellaneous Expense $1,000,00$ $8,531,24$ $2,3905,46$ $45,694,54$ 0.00 $4,5694,54$ Miscellaneous Expense $1,000,00$ $8,531,24$ $2,3905,46$ $45,694,54$ 0.00 $45,694,54$ Miscellaneous Expense $1,000,00$ $8,531,24$ $2,3905,46$ $45,694,54$ 0.00 $45,694,54$ Miscellaneous Expense $1,000,00$ $9,530,56$ $1,564,54$ 0.00 $45,694,54$ Miscellaneous Expense $1,000,00$ $1,900,00$ $1,56,45$ $843,55$ 0.00 $45,694,54$ Miscellaneous Expense $1,000,00$ $1,56,45$ $843,55$ 0.00 $45,694,54$ <td>R60</td> <td>Miscellaneous Revenue</td> <td></td> <td></td> <td></td> <td></td> <td></td> <td></td> <td></td>	R60	Miscellaneous Revenue							
NXfor to Water Impact 35,000.00 10,955.00 15,030.00 <td>500-0900-4600</td> <td>Miscellaneous Revenue</td> <td>5,000.00</td> <td>-100.00</td> <td>-54.55</td> <td>5,054.55</td> <td>0.00</td> <td>5,054.55</td> <td>101.09</td>	500-0900-4600	Miscellaneous Revenue	5,000.00	-100.00	-54.55	5,054.55	0.00	5,054.55	101.09
NXfer to Subfix Impact Wr $4,5000$ 15000 $1,45000$ $3,05000$ $3,05000$ $3,05000$ $R60 Sub Totals:4,5000010,945,0021,365,4523,134,550,003,05000Revenue Sub Totals:5,118,998,0036,832,361,046,173,274,072,824,730,002,1134,55Revenue Sub Totals:5,118,998,0036,832,361,046,173,274,072,824,730,004,072,824,73Revenue Sub Totals:69,600,008,531,2423,905,4645,694,540,0045,694,54Gredit Card Fees69,600,008,531,2423,905,4645,694,540,0045,694,54Miseellaneous Expense1,000,000,008,531,2423,905,4645,694,540,00843,55Miseellaneous Expense1,000,000,00156,45843,550,00843,55Miseellaneous Expense1,000,000,00156,45843,550,00843,55Miseellaneous Expense1,000,000,00156,45843,550,000,00843,55Miseellaneous Expense1,000,000,00156,45843,550,000,00843,55Miseellaneous Expense1,000,000,00156,45843,550,000,00843,55Miseellaneous Expense1,000,001,000,001,054,167,502,445,832,500,000,002,445,832,50Mise Vater Mater3,000$	500-0900-4629	NXfer to Water Impact	35,000.00	10,895.00	19,970.00	15,030.00	0.00	15,030.00	42.94
K60 Sub Totals: $44,500.00$ $10,945,00$ $21,365,45$ $23,134,55$ 0.00 $23,134,55$ $Revenue Sub Totals:5,118,998,0036,832,361,046,173,274,072,824,730.004,072,824,73Revenue Sub Totals:5,118,998,0036,832,361,046,173,274,072,824,730.004,072,824,73Operations Expense69,600,008,531,2423,905,4645,694,540.0045,694,54Tatos Expense1,000,008,531,2423,905,4645,694,540.0045,694,54Miscellaneous Expense1,000,000,00156,45843,550.00843,55Miscellaneous Expense1,000,000.00156,45843,550.00843,55Miscellaneous Expense1,000,000.00156,45843,550.00843,55Miscellaneous Expense1,000,000.00156,45843,550.00843,55Miscellaneous Expense1,000,000,00156,45843,550.000.00Kicrio Water3,500,0001,005,105,50245,832,500.000.00245,822,50Miscellaneous Expense1,000,001,800,001,054,167,50245,832,500.002445,832,50Kicrio Water3,500,001,800,001,054,167,50245,832,500.000.002445,822,50$	500-0900-4632	NXfer to Subdiv Impact Wtr	4,500.00	150.00	1,450.00	3,050.00	0.00	3,050.00	67.78
R60 Sub Totals: $44,500,00$ $10,945,00$ $21,36,545$ $23,134,55$ 0.00 $23,134,55$ Revenue Sub Totals: $5,118,998,00$ $36,832,36$ $1,046,173,27$ $4,072,824,73$ 0.00 $4,072,824,73$ Operations Expense $69,600,00$ $8,531,24$ $23,905,46$ $45,694,54$ 0.00 $45,694,54$ Operations Expense $69,600,00$ $8,531,24$ $23,905,46$ $45,694,54$ 0.00 $45,694,54$ Derations Expense $1,000,00$ $8,531,24$ $23,905,46$ $45,694,54$ 0.00 $45,694,54$ Miscellaneous Expense $1,000,00$ $0,00$ $156,45$ $843,55$ 0.00 $843,55$ Miscellaneous Expense $1,000,00$ $0,00$ $156,45$ $843,55$ 0.00 $843,55$ Miscellaneous Expense $1,000,00$ $0,00$ $156,45$ $843,55$ 0.00 $843,55$ Kier to Water $3,500,000,00$ $1,800,00$ $1,65,45$ $2445,832,50$ 0.00 $2445,832,50$ Kier to Water $35,000,00$ $1,800,00$ $2,975,00$ $0,00$ $2,925,00$ Kier to Water $35,000,00$ $1,800,00$ $2,975,00$ $0,00$ $2,925,00$									
Revenue Sub Totals: $5,118,998,00$ $36,832.36$ $1,046,173.27$ $4,072,824.73$ 0.00 $4,072,824.73$ Operations Expense $0,600,00$ $8,531.24$ $23,905,46$ $45,694,54$ 0.00 $45,694,54$ E40 Sub Totals: $69,600,00$ $8,531.24$ $23,905,46$ $45,694,54$ 0.00 $45,694,54$ Miscellaneous Expense $1,000,00$ $8,531.24$ $23,905,46$ $45,694,54$ 0.00 $45,694,54$ Miscellaneous Expense $1,000,00$ $8,531.24$ $23,905,46$ $45,694,54$ 0.00 $45,694,54$ Miscellaneous Expense $1,000,00$ 0.00 $8,531.24$ $23,905,46$ $45,694,54$ 0.00 $45,694,54$ Miscellaneous Expense $1,000,00$ 0.00 $8,531.24$ $23,905,46$ $45,694,54$ 0.00 $8,43.55$ Miscellaneous Expense $1,000,00$ 0.00 $156,45$ 843.55 0.00 843.55 Miscellaneous Expense $1,000,00$ $1,000,00$ $156,45$ 843.55 0.00 843.55 Miscellaneous Expense $1,000,00$ $1,000,00$ $1,56,45$ 843.55 0.00 843.55 Miscellaneous Expense $1,000,00$ $1,000,00$ $1,56,45$ 843.55 0.00 $2,445,832.50$ Miscellaneous Expense $1,000,00$ $1,800,00$ $1,90,75$ $2,445,822.50$ 0.00 $2,445,822.50$ Miscellaneous Expense $1,000,00$ $1,800,00$ $0,075,00$ $2,925,00$ $0,00$ $0,00$ $2,925,00$		R60 Sub Totals:	44,500.00	10,945.00	21,365.45	23,134.55	0.00	23,134.55	51.99
Revenue Sub Totals: $5.118.998.00$ $366.832.36$ $1,046,173.27$ $4,072.824.73$ 0.00 $4,072.824.73$ Operations Expense $69.600.00$ $8.531.24$ $23.905.46$ $45,694.54$ 0.00 $45,694.54$ Ted Sub Totals: $69,600.00$ $8,531.24$ $23.905.46$ $45,694.54$ 0.00 $45,694.54$ Hiscellaneous Expense $1,000.00$ $8,531.24$ $23.905.46$ $45,694.54$ 0.00 $45,694.54$ Miscellaneous Expense $1,000.00$ 0.00 156.45 843.55 0.00 843.55 Edo Sub Totals: $1,000.00$ 0.00 156.45 843.55 0.00 843.55 Intergovernmental Tsfr $3,500.000$ $195,833.50$ $1,054,167.50$ $2,445,832.50$ 0.00 843.55 Intergovernmental Tsfr $3,500.000$ $1,800.00$ $9,075.00$ $2,592.00$ 0.00 $2,645,832.50$ Kfor to Water Inpact $35,000.00$ $1,800.00$ $9,075.00$ $25,925.00$ 0.00 $25,925.00$									
Operations Expense Credit Card Fees69,600.008,531.2423,905.46 $45,694.54$ 0.00 $45,694.54$ E40 Sub Totals: Fiseellaneous Expense Miscellaneous Expense69,600.008,531.24 $23,905.46$ $45,694.54$ 0.00 $45,694.54$ E40 Sub Totals: Miscellaneous Expense Miscellaneous Expense1,000.00 0.00 $8,531.24$ $23,905.46$ $45,694.54$ 0.00 $45,694.54$ Miscellaneous Expense Miscellaneous Expense Miscellaneous Expense $1,000.00$ 0.00 $156,45$ 843.55 0.00 843.55 E60 Sub Totals: Intergovernmental Tsfr Xfer to Water Impact $35,000.00$ $195,833.50$ $1,054,167.50$ $2,445,832.50$ 0.00 $2,445,832.50$ Kfer to Water Impact $35,000.00$ $1,800.00$ $9,075.00$ $2,5925.00$ 0.00 $25,925.00$		Revenue Sub Totals:	5,118,998.00	366,832.36	1,046,173.27	4,072,824.73	0.00	4,072,824.73	79.56
Credit Card Fees $69,600.00$ $8,531.24$ $23,905.46$ $45,694.54$ 0.00 $45,694.54$ E40 Sub Totals: $69,600.00$ $8,531.24$ $23,905.46$ $45,694.54$ 0.00 $45,694.54$ Miscellaneous Expense $1,000.00$ 0.00 $8,531.24$ $23,905.46$ $45,694.54$ 0.00 $45,694.54$ Miscellaneous Expense $1,000.00$ 0.00 $8,531.24$ $23,905.46$ $45,694.54$ 0.00 $45,694.54$ Miscellaneous Expense $1,000.00$ 0.00 156.45 843.55 0.00 843.55 E60 Sub Totals: $1,000.00$ $195,833.50$ $1,56.45$ 843.55 0.00 843.55 Intergovernmental Tsfr $3,500.000$ $195,833.50$ $1,054,167.50$ $2,445,832.50$ 0.00 $2,445,832.50$ Xfer to Water Impact $3,5,000.00$ $1,800.00$ $9,075.00$ $25,925.00$ 0.00 $2,925.00$ 0.00	E40	Operations Expense							
$ \begin{array}{c ccccccccccccccccccccccccccccccccccc$	500-0900-5475	Credit Card Fees	69,600.00	8,531.24	23,905.46	45,694.54	0.00	45,694.54	65.65
E40 Sub Totals: 0.00 <td></td> <td></td> <td></td> <td></td> <td>28 200 CC</td> <td></td> <td></td> <td>15 604 54</td> <td>53 53</td>					28 200 CC			15 604 54	53 53
Miscellaneous Expense 1,000.00 0.00 156.45 843.55 0.00 843.55 090-5600 Miscellaneous Expense 1,000.00 0.00 156.45 843.55 0.00 843.55 E60 Sub Totals: 1,000.00 0.00 156.45 843.55 0.00 843.55 Intergovernmental Tsir 3,500.000.00 195.833.50 1,054.167.50 2,445,832.50 0.00 2,445,832.50 0900-5624 Xfer to Water 3,500.000.00 195.833.50 1,054.167.50 2,445,832.50 0.00 2,445,832.50 0900-5624 Xfer to Water Impact 3,500.000.00 1,800.00 9,075.00 25,925.00 0.00 2,545,832.50		E40 Sub Totals:	09,000.00	8,231.24	07.006,07	4C.4K0,C4	00.00	+0,094.04	00.00
Miscellaneous lixpense1,000.000.00150.45 343.55 0.00 0.00 0.00 E60 Sub Totals:1,000.000.000.00156.45 843.55 0.00 843.55 Intergovernmental Tsfr3,500,000.00195.833.501,054,167.502,445,832.50 0.00 $2,445,832.50$ Xfer to Water Impact35,000.001,800.009,075.0025,925.00 0.00 $25,925.00$	E60	Miscellaneous Expense		00 0		22 640		22 640	96 10
E60 Sub Totals: 1,000.00 0.00 156.45 843.55 0.00 843.55 Intergovernmental Tsfr 1,000.00 0.00 195,833.50 1,054,167.50 2,445,832.50 0.00 2,445,832.50 0900-5629 Xfer to Water Impact 35,000.00 1,800.00 9,075.00 25,925.00 0.00 25,925.00	500-0900-5600	Miscellaneous Expense	1,000.00	0.00	156.45	845.53	0.00	00.048	00.40
Intergovermental Tsfr 0900-5624 1,054,167.50 2,445,832.50 0.00 2,445,832.50 0900-5629 Xfer to Water Impact 3,500,000.00 195,833.50 1,054,167.50 2,445,832.50 0.00 2,445,832.50 0900-5629 Xfer to Water Impact 35,000.00 1,800.00 9,075.00 25,925.00 0.00 25,925.00		E60 Sub Totals:	1,000.00	0.00	156.45	843.55	0.00	843.55	84.36
0900-5624 Xfer to Water 3,500,000.00 195,833,50 1,054,167,50 2,445,832,50 0.00 2,445,832.50 0900-5629 Xfer to Water Impact 35,000.00 1,800.00 9,075.00 25,925.00 0.00 25,925.00	CY3	Intergovernmental Tefr							
Xfer to Water Impact 35,000.00 1,800.00 9,075.00 25,925.00 0.00 25,925.00	500-0900-5624	Xfer to Water	3,500,000.00	195,833.50	1,054,167.50	2,445,832.50	0.00	2,445,832.50	69.88
	500-0900-5629	Xfer to Water Impact	35,000.00	1,800.00	9,075.00	25,925.00	0.00	25,925.00	74.07

rage 40

Account Number	Description	Budget Amount	Period Amount	YTD Amount	YTD Var	Encumbered Amount	Available	% Available
	E62 Sub Totals:	3,535,000.00	197,633.50	1,063,242.50	2,471,757.50	0.00	2,471,757.50	69.92
	Expense Sub Totals:	3,605,600.00	206,164.74	1,087,304.41	2,518,295.59	0.00	2,518,295.59	69.84
Dept 500-0950 R50	Dept 0900 Sub Totals: Wastewater Sale of Services	-1,513,398.00	-160,667.62	41,131.14	-1,554,529.14	0.00		
500-0950-4552 500-0950-4558	Sales - WW Connections	5,563,787.00 13,750.00	415,258.21 3,350.00	1,194,298.44 6,050.00	4,369,488.56 7,700.00	0.00	4,369,488.56 7,700.00	78.53 56.00
R60	R50 Sub Totals: Miscellaneous Revenue	5,577,537.00	418,608.21	1,200,348.44	4,377,188.56	0.00	4,377,188.56	78.48
500-0950-4600 500-0950-4631	Miscellaneous Revenue Xfer Wastewater Impact	50,000.00	8.95 9,650.00	26.85 19,450.00	73.15 30,550.00	0.00	73.15 30,550.00	73.15 61.10
	R60 Sub Totals:	50,100.00	9,658.95	19,476.85	30,623.15	0.00	30,623.15	61.12
E60 500-0950-5600	Revenue Sub Totals: Miscellaneous Expense Miscellaneous Expense	5,627,637.00 96,000.00	428,267.16 8,601.32	1,219,825.29 26,753.58	4,407,811.71 69,246.42	0.00	4,407,811.71 69,246.42	78.32 72.13
	E60 Sub Totals:	96,000.00	8,601.32	26,753.58	69,246.42	0.00	69,246.42	72.13
E62 500-0950-5624 500-0950-5631 500-0950-5632	Intergovernmental Tsfr Xfer to Water Xfer to Wastewater Impact Xfer to Subdivision Impact WW	4,064,000.00 50,000.00 0.00	229,166.50 2,000.00 0.00	1,220,832.50 10,650.00 0.00	2,843,167.50 39,350.00 0.00	0.00	2,843,167.50 39,350.00 0.00	69.96 78.70 0.00
	E62 Sub Totals:	4,114,000.00	231,166.50	1,231,482.50	2,882,517.50	0.00	2,882,517.50	70.07
	Expense Sub Totals: Dept 0950 Sub Totals:	4,210,000.00	239,767.82 	1,258,236.08 	2,951,763.92 -1,456,047.79	0.00	2,951,763.92	70.11
	Fund Revenue Sub Totals:	11,054,635.00	820,168.52	2,347,486.56	8,707,148.44	0.00	8,707,148.44	78.76
	Fund Expense Sub Totals:	8,123,600.00	471,494.56	2,427,621.39	5,695,978.61	0.00	5,695,978.61	70.12
Fund 510 Dept 510-0000 E80	Fund 500 Sub Totals: Water Operating Fund Fixed Assets	-2,931,035.00	-348,673.96	80,134.83	-3,011,169.83	0.00		

Account Number	Description	Budget Amount	Period Amount	YTD Amount	YTD Var	Encumbered Amount	Available	% Available
510-0000-5898	Fix Asset Contra Act	0.00	0.00	0.00	0.00	0.00	0.00	0.00
	E80 Sub Totals:	0.00	0.00	0.00	0.00	0.00	0.00	0.00
	Expense Sub Totals:	0.00	0.00	0.00	0.00	0.00	0.00	0.00
Dent 510-0900	Dept 0000 Sub Totals: Water	0.00	0.00	0.00	0.00	0.00		
006	Miscellaneous Revenue Miscellaneous Revenue	100.00	-2,302.08	-2,302.08	2,402.08	0.00	2,402.08	2,402.08
C7 Q	R60 Sub Totals: Internet Tefre	100.00	-2,302.08	-2,302.08	2,402.08	0.00	2,402.08	2,402.08
510-0900-4625	Xfer from Water	3,500,000.00	212,500.00	1,137,500.00	2,362,500.00	0.00	2,362,500.00	67.50
	R62 Sub Totals:	3,500,000.00	212,500.00	1,137,500.00	2,362,500.00	0.00	2,362,500.00	67.50
	Revenue Sub Totals:	3,500,100.00	210,197.92	1,135,197.92	2,364,902.08	0.00	2,364,902.08	67.57
E01	Personnel Expense Salary Expanse	571 573 77	37 178 90	104 780 77	466.793.00	0.0	466.793.00	81.67
510-0900-5005	SWB Reimbursement	169.571.00	14,130.92	42,392.76	127,178.24	0.00	127,178.24	75.00
510-0900-5010	Overtime Expense	17,217.71	1,706.14	4,210.66	13,007.05	0.00	13,007.05	75.54
510-0900-5020	FICA Expense	44,996.66	2,933.96	8,212.50	36,784.16	0.00	36,784.16	81.75
510-0900-5022	Unemployment Expense	780.00	0.00	34.35	745.65	0.00	743.03	95.60 0.00
510-0900-5030	worker's Comp Expense APERS Expense	85,739.97	5,799.72	16,226.06	69,513.91	0.00	69,513.91	81.08
510-0900-5040	Health Insurance Expense	82,840.56	6,133.06	17,416.48	65,424.08	0.00	65,424.08	78.98
510-0900-5050	Physical & Drug Screen Exp	800.00	0.00	0.00	800.00	14.95	785.05	98.13
510-0900-5054	Bring Your Own Device Phone	0.00	25.00	25.00	-25.00	0.00	-25.00	0.00
510-0900-5055 510-0900-5060	Uniform Expense Travel & Training Expense	10,392.85 9,000.00	183.18 450.00	1,062.24 502.00	9,330.61 $8,498.00$	0.00	9,145.11 8,498.00	87.99 94.42
	E01 Sub Tarale:	1.007.912.52	68.540.88	210.605.85	797.306.67	200.45	797,106.22	79.08
E10	Building & Grounds Exp							
510-0900-5102	Repairs & Maint - Building	12,324.12	196.91	2,245.73	10,078.39	750.27	9,328.12	75.69
510-0900-5104	Repairs & Maint - Grounds	3,500.00	0.00	71.42	3,428.58	0.00	3,428.58	97.96
510-0900-5110	Utilities - Electric	60,000.00	3,876.86	11,374.81	48,625.19	0.00	48,625.19	81.04
510-0900-5111	Utilities - Gas	2,499.96	439.43	1,232.44	1,267.52	0.00	1,267.52	50.70
510-0900-5112	Utilities - Water	300.00	21.09	63.36	236.64	0.00	236.64	78.88
510-0900-5115	Com Exp - Tel Landline.Interne	8,460.00	715.21	2,144.29	6,315.71	0.00	6,315.71	74.65
510-0900-5116	Communication Exp - Cellular	15,000.00	826.74	2,459.01	12,540.99	65.96	12,475.03	83.17
510-0900-5120	Insurance - Property	12,893.00	0.00	0.00	12,893.00	0.00	12,893.00	100.00

Account Number	Description	Budget Amount	Period Amount	YTD Amount	YTD Var	Encumbered Amount	Available	% Available
\$10-0000-\$130	Sanitation	1 800.00	135 10	27 920	863 53	113 54	740.00	L9 11
0712-0000-015	Sumplies - R&G	1 500.00	100 35	360.64	1 130 36	00.0	1 120 36	10.11
510-0000-015 5147	Inniorial Sumplies and Main	10,000,00	00.0	39.76	0 960 24	33.88	0 076 36	96.00
510-0000-5145	Tools	12 500 04	0.00	6 651 00	5 848 95	030 53	4 909 42	36.05
C+1C-0000-010	10015	L0.000.71	00.0	0.100,0	0.010,0	00.000	71.000,1	07.60
	E10 Sub Totals:	140,777.12	6,320.69	27,579.02	113,198.10	1,903.18	111,294.92	79.06
E20	Vehicle Expense							
510-0900-5200	Fuel Expense	54,000.00	3,446.42	9,944.51	44,055.49	0.00	44,055.49	81.58
510-0900-5210	Service & Repair - Vehicle	45,789.96	281.46	602.35	45,187.61	0.00	45,187.61	98.68
510-0900-5218	Tire Expense	12,000.00	0.00	629.44	11,370.56	0.00	11,370.56	94.75
510-0900-5225	Insurance Expense - Vehicle	7,638.47	0.00	6,859.62	778.85	0.00	778.85	10.20
510-0900-5240	Equipment Rental	5,000.00	0.00	0.00	5,000.00	0.00	5,000.00	100.00
	E20 Sub Totals:	124,428.43	3,727.88	18,035.92	106,392.51	0.00	106,392.51	85.50
E30	Supply Expense							
510-0900-5300	Supplies - Office	5,499.96	1,136.39	1,868.70	3,631.26	0.00	3,631.26	66.02
510-0900-5322	Supplies - Operating	259,200.00	4,044.68	10,925.20	248,274.80	14,034.38	234,240.42	90.37
510-0900-5324	Supplies - Chemicals	3,500.00	0.00	0.00	3,500.00	0.00	3,500.00	100.00
510-0900-5326	Supplies - Lab	3,000.00	0.00	0.00	3,000.00	0.00	3,000.00	100.00
510-0900-5350	Postage Expense	96,000.00	-44.94	1,556.88	94,443.12	41.89	94,401.23	98.33
510-0900-5360	Cost of Water	1,468,524.00	86,198.84	289,731.44	1,178,792.56	0.00	1,178,792.56	80.27
	E30 Sub Totals:	1,835,723.96	91,334.97	304,082.22	1,531,641.74	14,076.27	1,517,565.47	82.67
E40	Operations Expense							
510-0900-5475	Credit Card Fees	36,780.00	2,197.00	5,019.00	31,761.00	0.00	31,761.00	86.35
510-0900-5480	Dues & Subscriptions	33,492.00	2,326.17	5,130.22	28,361.78	4,050.10	24,311.68	72.59
510-0900-5515	Elections or Permit Fee Exp	45,000.00	0.00	0.00	45,000.00	0.00	45,000.00	100.00
510-0900-5530	Safety Program	1,500.00	0.00	0.00	1,500.00	0.00	1,500.00	100.00
510-0900-5535	Sales Tax Expense	260,000.00	25,385.48	72,235.19	187,764.81	0.00	187,764.81	72.22
	E40 Sub Totals:	376,772.00	29,908.65	82,384.41	294,387.59	4,050.10	290,337.49	77.06
ESS	Professional Services							
510-0900-5550	Prof Services - Acctg & Audit	7,400.00	0.00	0.00	7,400.00	0.00	7,400.00	100.00
510-0900-5553	Prof Services - Advertising	2,000.00	335.84	335.84	1,664.16	0.00	1,664.16	83.21
510-0900-5571	Prof Services - Engineering	16,644.00	0.00	0.00	16,644.00	0.00	16,644.00	100.00
510-0900-5574	Prof Services - GIS	2,000.00	0.00	0.00	2,000.00	0.00	2,000.00	100.00
510-0900-5586	Prof Services - Other	74,862.00	12,335.51	15,489.39	59,372.61	41,427.62	17,944.99	23.97
510-0900-5589	Prof Services - Printing	5,500.08	175.00	525.00	4,975.08	350.00	4,625.08	84.09
	E55 Sub Totals:	108,406.08	12,846.35	16,350.23	92,055.85	41,777.62	50,278.23	46.38
E60	Miscellaneous Expense							
510-0900-5600	Miscellaneous Expense	0.00	0.00	253.75	-253.75	0.00	-253.75	0.00
CI Dudget Status (A/11/2022 - 1	1110 AMD							
GL-Budget Status (4/11/2022 - 11:19 AM)	11:19 A.M.)							Page 51

Account Number	Description	Budget Amount	Period Amount	YTD Amount	YTD Var	Encumbered Amount	Available	% Available
510-0900-5604 510-0900-5608 510-0900-5614	Hardware - New & Renewals Software - New & Renewals Copiers & Maintenance	7,000.00 38,110.00 8.320.00	120.48 1,495.00 0.00	1,126.30 5,670.43 189.54	5,873.70 32,439.57 8,130.46	158.22 6,344.32 0.00	5,715.48 26,095.25 8,130.46	81.65 68.47 97.72
	E60 Sub Totals:	53,430.00	1,615.48	7,240.02	46,189.98	6,502.54	39,687.44	74.28
E62 510-0900-5626	Intergovernmental Tsfr Xfer Depreciation Fd - Water	97,000.00	9,177.33	27,388.66	69,611.34	0.00	69,611.34	71.76
	E62 Sub Totals:	97,000.00	9,177.33	27,388.66	69,611.34	0.00	69,611.34	71.76
E72 510-0900-5724	Bond Expense Bond Fees	48,999.96	3,829.08	11,487.24	37,512.72	0.00	37,512.72	76.56
	E72 Sub Totals:	48,999.96	3,829.08	11,487.24	37,512.72	0.00	37,512.72	76.56
E80	Fixed Assets		00.0	00.0	00.0	00.0	0.00	00.0
510-0900-5808	Fixed Assets - Vehicles Fixed Assets - Infrastructure	0.00 499 908 75	0.00	0.00 15.576.71	0.00 484.332.04	33,324.71	451,007.33	90.22
510-0900-5821	Other Equipment	120,000.00	0.00	0.00	120,000.00	0.00	120,000.00	100.00
510-0900-5822	COE Degray Project	117,000.00	0.00	0.00	117,000.00	0.00	117,000.00	100.00
510-0900-5824	Depreciation Expense	500,000.00	0.00	0.00	500,000.00	0.00	500,000.00	100.00
	E80 Sub Totals:	1,236,908.75	0.00	15.576.71	1,221,332.04	33,324.71	1,188,007.33	96.05
E85 510-0900-5850	Interest Expense Interest Expense	180,665.00	7,022.49	21,067.47	159,597.53	9,000.00	150,597.53	83.36
	E85 Sub Totals:	180,665.00	7,022.49	21,067.47	159,597.53	9,000.00	150,597.53	83.36
	Expense Sub Totals:	5,211,023.82	234,323.80	741,797.75	4,469,226.07	110,834.87	4,358,391.20	83.64
Dept 510-0950	Dept 0900 Sub Totals: Wastewater	1,710,923.82	24,125.88	-393,400.17	2,104,323.99	110,834.87		
R60 510-0950-4600	Miscellaneous Revenue Miscellaneous Revenue	0.00	2,608.85	2,608.85	-2,608.85	0.00	-2,608.85	0.00
	R60 Sub Totals:	0.00	2,608.85	2,608.85	-2,608.85	0.00	-2,608.85	0.00
R62 510-0950-4625	Intergovernmental Tsfrs Xfer from Sewer Sales	4,064,000.00	212,500.00	1,137,500.00	2,926,500.00	0.00	2,926,500.00	72.01
	R62 Sub Totals:	4,064,000.00	212,500.00	1,137,500.00	2,926,500.00	0.00	2,926,500.00	72.01
	Revenue Sub Totals:	4,064,000.00	215,108.85	1,140,108.85	2,923,891.15	0.00	2,923,891.15	71.95
E01 510-0950-5000	Personnel Expense Salary Expense	1,156,304.81	49,019.77	151,690.66	1,004,614.15	0.00	1,004,614.15	86.88
GL-Budget Status (4/11/2022 - 11:19 AM)	AM)							Page 52

Account Number	Description	Budget Amount	Period Amount	YTD Amount	YTD Var	Encumbered Amount	Available	% Available
510-0950-5005	SWB Reimbursement	169.571.00	14,130.92	42,392.76	127,178.24	0.00	127,178.24	75.00
510-0950-5010	Overtime Expense	70,000.00	5,248.78	17,225.68	52,774.32	0.00	52,774.32	75.39
510-0950-5020	FICA Expense	94,162.76	4,075.84	12,674.43	81,488.33	0.00	81,488.33	86.54
510-0950-5022	Unemployment Expense	1.260.00	0.00	60.69	1,199.31	0.00	1,199.31	95.18
510-0950-5025	Worker's Comp Expense	22,000.00	0.00	21,589.60	410.40	0.00	410.40	1.87
510-0950-5030	APERS Expense	191,776.15	8,223.18	25,802.53	165,973.62	0.00	165,973.62	86.55
510-0950-5040	Health Insurance Expense	203,842.16	8,214.40	28,994.03	174,848.13	0.00	174,848.13	85.78
510-050-5050	Physical & Drug Screen Exp	1,200.00	166.00	166.00	1,034.00	0.00	1,034.00	86.17
510-0950-5054	Bring Your Own Device - Phone	600.00	25.00	125.00	475.00	0.00	475.00	79.17
510-0950-5055	Uniform Expense	19,140.63	180.84	2,282.14	16,858.49	400.00	16,458.49	85.99
510-0950-5060	Travel & Training Expense	5,000.00	44.50	256.50	4,743.50	0.00	4,743.50	94.87
	E01 Sub Totals:	1,934,857.51	89,329.23	303,260.02	1,631,597.49	400.00	1,631,197.49	84.31
E10	Building & Grounds Exp							
510-0950-5102	Repairs & Maint - Building	29,435.08	3,562.85	5,667.97	23,767.11	750.26	23,016.85	78.20
510-0950-5110	Utilities - Electric	348,000.00	27,164.61	94,815.22	253,184.78	0.00	253,184.78	72.75
510-0950-5111	Utilities - Gas	3,000.00	441.85	1,222.79	1,777.21	0.00	1,777.21	59.24
510-0950-5112	Utilitics - Water	84,300.00	21.09	63.35	84,236.65	0.00	84,236.65	99.92
510-0950-5115	Com Exp - Tel Landline.Interne	8,460.00	715.21	2,144.30	6,315.70	0.00	6,315.70	74.65
510-0950-5116	Communication Exp - Cellular	16,800.00	740.18	2,181.22	14,618.78	65.97	14,552.81	86.62
510-0950-5120	Insurance - Property	17,997.00	0.00	0.00	17,997.00	0.00	17,997.00	100.00
510-0950-5130	Sanitation	85,000.00	10,484.98	22,980.24	62,019.76	113.55	61,906.21	72.83
510-0950-5140	Supplies - B&G	10,380.00	390.80	499.54	9,880.46	0.00	9,880.46	95.19
510-0950-5142	Janitorial Supplies and Main	2.316.00	0.00	246.15	2,069.85	33.86	2.035.99	87.91
510-0950-5145	Tools	14,544.00	1,825.77	3,643.16	10,900.84	532.68	10,368.16	71.29
	E10 Sub Totals:	620,232.08	45,347.34	133,463.94	486,768.14	1,496.32	485,271.82	78.24
E20	Vehicle Expense							
510-0950-5200	Fuel Expense	59,400.00	6,885.90	14,038.14	45,361.86	0.00	45,361.86	76.37
510-0950-5210	Service & Repair - Vehicle	76,248.00	1,039.69	6,126.54	70,121.46	19,119.48	51,001.98	66.89
510-0950-5218	Tire Expense	9,720.00	3,792.54	3,792.54	5,927.46	0.00	5,927.46	60.98
510-0950-5225	Insurance Expense - Vehicle	11,968.61	0.00	10,728.15	1,240.46	2,908.84	-1,668.38	0.00
510-0950-5240	Equipment Rental	4,500.00	219.76	219.76	4,280.24	0.00	4,280.24	95.12
	E20 Sub Totals:	161,836.61	11,937.89	34,905.13	126,931.48	22,028.32	104,903.16	64.82
E30	Supply Expense							
510-0950-5300	Supplies - Office	4,776.96	21.50	737.21	4,039.75	0.00	4,039.75	84.57
510-0950-5322	Supplies - Operating	425,438.65	15,917.49	47,763.80	377,674.85	7.279.43	370,395.42	87.06
510-0950-5324	Supplies - Chemicals	231,471.00	39,974.44	81,633.64	149,837.36	11,659.68	138,177.68	59.70
510-0950-5326	Supplies - Lab	45,972.00	3,220.34	9,899.84	36,072.16	24,900.00	11,172.16	24.30
510-0950-5350	Postage Expense	24,000.00	-44.93	466.61	23,533.39	41.89	23,491.50	97.88

131.06.0 31.06.01 31.06.01 31.07.01	Account Number	Description	Dudget Ainount						
Else with the formation of the fo									
(0) (1) <td></td> <td>E30 Sub Totals:</td> <td>731,658.61</td> <td>59,088.84</td> <td>140,501.10</td> <td>591,157.51</td> <td>43,881.00</td> <td>547,276.51</td> <td>74.80</td>		E30 Sub Totals:	731,658.61	59,088.84	140,501.10	591,157.51	43,881.00	547,276.51	74.80
Observed Consistention Side Side Side Side Side Side Side Side	E40	Operations Expense							
000000000 Disek Relengtione (K)(A)(D) (K)(A)(D) (K)(A)(A)(A)(A) (L)(A)(A)(A) (L)(A)(A)(A) (L)(A)(A)(A) (L)(A)(A) (L	510-0950-5475	Credit Card Fees	36,780.00	2,197.00	5,019.00	31,761.00	0.00	31,761.00	86.35
0000-531 Still 3.44.42 0.000 0.00 5.3.44.42 0.000 0.000 0000-552 Stivic & Repair. 1.K 1 3.50000 0.00 3.50000 0.00 3.00000 0.00 3.00000 0.00 3.00000 1.0000 3.00000 1.0000 3.00000 1.0000 3.00000 1.0000 3.00000 1.0000 3.00000 1.0000 3.00000 1.0000	510-0950-5480	Dues & Subscriptions	18,364.00	184.93	7,897.71	10,466.29	1,925.10	8,541.19	46.51
0905301 Conside Contantones 1, 41 30,0000 0.00 50,0000 10,0000 10,000 1	510-0950-5530	Safety Program	4,000.00	0.00	55.38	3,944.62	0.00	3,944.62	98.62
00005313 Sonia Kapan-1.k1 150000 0.00 150000 0.00 150000 <th< td=""><td>510-0950-5541</td><td>Outside Contractors- I & I</td><td>300,000.00</td><td>0.00</td><td>0.00</td><td>300,000.00</td><td>0.00</td><td>300,000.00</td><td>100.00</td></th<>	510-0950-5541	Outside Contractors- I & I	300,000.00	0.00	0.00	300,000.00	0.00	300,000.00	100.00
Holo Sector Job Shi Todk: Job Shi T	510-0950-5542	Service & Repair - I & I	15,000.00	0.00	0.00	15,000.00	0.00	15,000.00	100.00
Observation Description Description <thdescription< th=""> <thdescription< th=""></thdescription<></thdescription<>			374 144 00	2 381 93	12 972 09	361 171 91	1 925 10	359.246.81	96.02
06)05300 Protection 0,00 7,40,00 0,00 0,00 0,00 0,00 0		E40 Sub Lotais:		C/10/17					
000000000000000000000000000000000000	E55	Professional Services	00 001 1	000	00.0	00 007 1	00.0	7 400 00	100.00
00003513 Tert Schweite 0,000	0555-0560-015	rrol Services - Accig & Audit	7,000.00	0.00	235 84	00.004.1	0.00	2 664 16	88.81
No.000000000000000000000000000000000000	5555-0560-015	Prof Services - Advertising	00.000,0	10.00 n	10.00	0.00	0.00	0.00	00.0
000000000000000000000000000000000000	1/00-0060-010	Prof Services - Engliceting	00.0	00.0	00.0	2 000 00	0.00	2 000 00	100.00
0900-0800 From the contract of the con	4/00-0060-010	Drof Convisions - Other	60.000.2	18 755 84	CC 000 1C	47 690 28	38,144,96	9.545.32	13.71
Operation Description Description <thdescription< th=""> <thdescription< th=""> <</thdescription<></thdescription<>	0000-0000-010	Drof Services - Origina	7 500 00	175.00	525.00	6 975.00	350.00	6.625.00	88.33
$ \begin{array}{llllllllllllllllllllllllllllllllllll$	<pre>/0///////////////////////////////////</pre>		000000						
Misellancous Expense 000 0.00 668.15 668.15 668.15 090-5600 Interfune-vors K Renevals 0.00 1.2.47 7.26.30 3.275.70 0.00 3.275.70 090-5604 Interfune-vors K Renevals 5.7.40.00 1.2.47 7.26.30 3.275.70 0.00 3.275.70 090-5604 Solvars - Xow K Renevals 5.7.40.00 1.2.47 7.26.30 4.3.06.57 4.21.44 47.648.13 090-5616 Copiers K Maintennec 6.00000 1.2.47 7.25.441 5.60.33 8.130.47 0.00 8.130.47 090-5616 Renovemmental Tsir 1.20,0000 1.2.428.67 5.57.44 5.8.805.59 421.44 7.68.13 050-5724 Reno Other 1.20,0000 1.2.628.27 35.435.65 44.54.657 0.00 84.546.57 050-5724 Bond Fepense 66.09000 1.2.628.27 35.435.65 44.54.657 0.00 84.546.57 050-5724 Bond Fepense 66.09000 1.2.628.27 35.435.66 1.5.71.92 0.57.92		F55 Sub Totals	89,500.00	19,266.68	22,770.56	66,729.44	38,494.96	28,234.48	31.55
0950-5600 Maccimanous typense 0.00 6.68.15 6.68.15 6.68.15 6.68.15 6.68.15 6.68.15 6.68.15 6.68.15 6.68.15 6.68.15 6.68.15 6.68.15 6.68.15 6.68.15 6.68.15 6.68.15 6.68.15 9.59.50 9.29.550 9.29.550 9.29.550 9.29.573 9.29.573 9.29.573 9.29.573 9.29.573 9.29.44 5.8.323.70 0.00 5.3.23.70 0.00 6.8.3.64.57 0.00 6.8.3.64.57 0.00 0.00 0.00 0.00 0.00 0.00 0.00	020	Miscollonome Rynameo							
090-5604 Introvine - New & Renewals 4,0000 120,47 726,30 3,273,70 0.00 3,273,70 0950-5614 Copierse M introvine - New & Renewals 5,37400 1,95,00 1,95,00 1,95,00 1,95,00 3,0043 4,0000 8,130,47 4,64813 4,000 8,130,47 4,64813 4,000 8,130,47 4,64813 4,000 8,130,47 4,144 4,768,13 4,548,13 4,104 4,768,13 4,104 4,768,13 4,104 4,768,13 4,104 4,768,13 4,104 4,768,13 4,104 4,768,13 4,104 4,768,13 4,104 4,768,13 4,104 4,768,13 4,104 4,768,13 4,104 4,768,13 4,104 4,768,13 4,104 4,768,13 4,104 4,768,13 4,104 4,768,13 4,104 4,768,13 4,104 4,768,13 4,104 4,768,13 4,104 4,768,13 4,103 4,124,13 4,124,13 4,124,13 4,124,13 4,124,13 4,124,13 4,124,13 4,124,13 4,124,13 4,124,13	E00 510-0950-5600	MIscellancous Expense MIscellancous Expense	0.00	0.00	668.15	-668.15	0.00	-668.15	0.00
0950-560 Strond 1,45,00 1,45,00 5,670,43 4,506,57 4,21,44 4,7648,13 0950-561 Goles de Traise 6,660,00 1,615,47 7,254,41 5,8,0559 4,21,44 7,548,13 0950-562 Krenovninental Tsir 1,0,000,00 1,615,47 7,254,41 5,8,0559 4,21,44 5,8,34,53 0950-562 Kreno Oher 1,20,000,00 1,615,47 35,455,63 84,346,37 0,00 8,154,637 0950-5724 Kreno Oher 1,20,000,00 1,2628,27 35,455,63 84,346,37 0,00 84,546,37 0950-5724 Bond Expense 66,999,96 5,142,68 15,428,04 51,571,92 0,00 84,546,37 0950-5810 Bond Fixes Bond Fixes 66,999,96 5,142,68 15,428,04 51,571,92 0,00 61,571,92 0950-5810 Fixed Assets Equipment 7,33,000,00 51,42,68 51,42,68 61,571,92 15,571,92 0950-5810 Fixed Assets Equipment 7,33,000,00 51,571,92 0,00 61,571,	510-0050-5604	Hardware - New & Renewals	4 000 00	120.47	72630	3 273.70	0.00	3.273.70	81.84
0930-5614 Copies & Maintennee 8,2300 000 189.53 8,130.47 000 8,130.47 1600 5615 160160 1.615.47 7.254.41 58,05.59 421.44 58,384.15 1600 5655 Xero Outer 120,0000 1.615.47 7.254.53 84,546.37 0.00 84,546.37 1505-5724 Xero Outer 120,0000 12,628.27 35,453.63 84,546.37 0.00 84,546.37 1505-5724 Xero Outer 120,0000 12,628.27 35,453.63 84,546.37 0.00 84,546.37 1505-5724 152.540 Totals 120,0000 12,658.27 35,453.63 84,546.37 0.00 84,546.37 1505-5724 Boud Expense 66,999.96 5,142.68 15,471.92 0.00 81,546.37 1505-5816 Fixed Assets Equipment 23,0000 0.00 73,0000 0.00 1,571.92 1505-5824 Fixed Assets Equipment 23,0000 0.00 73,0000 0.00 1,571.92 1,571.92 1505-5824.64 Fixe	510-0950-5608	Software - New & Renewals	53 740 00	1.495.00	5.670.43	48.069.57	421.44	47.648.13	88.66
E60 Sub Totals: 66,0600 1,615,47 7,254,41 58,805.59 421,44 58,364,15 0950-5626 Xfer to Other 120,000,00 12,628,27 35,453.63 84,546.37 0.00 84,546.37 0950-5724 E62 Sub Totals: 120,000,00 12,628,27 35,453.63 84,546.37 0.00 84,546.37 0950-5724 E62 Sub Totals: 120,000,00 12,628,27 35,453.63 84,546.37 0.00 84,546.37 0950-5724 Bond Feperse 66,999.96 5,142.68 15,428.04 51,571.92 0.00 84,546.37 0950-5810 Fixed Assets 0.00 5,142.68 5,142.68 51,571.92 0.00 51,571.92 0.00 51,571.92 0.00 51,571.92 0.00 51,571.92 0.00 51,571.92 0.00 51,571.92 0.00 51,571.92 0.00 51,571.92 0.00 51,571.92 0.00 51,571.92 0.00 51,571.92 0.00 51,571.92 50,558.64 0.00 51,571.92 0.00 51,571.92 50,5	510-0950-5614	Conjers & Maintenance	8.320.00	0.00	189.53	8,130.47	0.00	8,130.47	97.72
E00 Sub Totals: 66,060.00 1,615,47 7,254,41 58,805.59 421.44 58,344.15 0950-5626 X(er to Other 120,000.00 12,628.27 35,455.53 84,546.37 0.000 84,546.37 0950-5724 E62 Sub Totals: 120,000.00 12,628.27 35,455.63 84,546.37 0.00 84,546.37 0950-5724 E62 Sub Totals: 120,000.00 12,628.27 35,455.63 84,546.37 0.00 84,546.37 0950-5724 Bond Expense 66,999.96 5,142.68 15,428.04 51,571.92 0.00 84,546.37 0950-5724 Bond Expense 66,999.96 5,142.68 15,428.04 51,571.92 0.00 51,571.92 0950-5810 Fixed Assets - Equipment 733,000.00 0.12,628.94.9 65,1737 26,579.3136 21,571.92 0950-5810 Fixed Assets - Equipment 27,382.80.64 51,571.92 0.00 51,571.92 26,593.179 0950-5824 Depreciain Expense 50,000 0.00 51,571.92 26,529.84.99 20,593.151.513.66									
Integovermental Tsi ¹ Incovermental Tsi ¹ Incover		E60 Sub Totals:	66,060.00	1,615.47	7,254.41	58,805.59	421.44	58,384.15	88.38
0950-5626 Xife to Oher 120,000 0 12,628.27 35,435.63 84,546.37 0.00 84,546.37 0950-5724 E62 Sub Totals: 120,000 00 12,628.27 35,453.63 84,546.37 0.00 84,546.37 0950-5724 E62 Sub Totals: 120,000 00 12,628.27 35,453.63 84,546.37 0.00 84,546.37 0950-5724 Bond Expense 66,999.96 5,142.68 15,428.04 51,571.92 0.00 84,546.37 0950-5810 Fixed Assets 66,999.96 5,142.68 15,428.04 51,571.92 0.00 51,571.92 0.00 51,571.92 0.00 51,571.92 0.00 51,571.92 0.00 51,571.92 0.00 51,571.92 75,826.44 51,571.92 0.00 0.00 51,571.92 76,826.44 51,571.92 76,826.44 51,571.92 0.00 0.00 51,571.92 76,826.44 51,571.92 76,826.44 51,571.92 76,826.44 51,571.92 76,826.44 51,571.92 76,826.44 51,571.92 76,826.44 51,571.92 <t< td=""><td>C71</td><td>lateroniam martal Tefe</td><td></td><td></td><td></td><td></td><td></td><td></td><td></td></t<>	C71	lateroniam martal Tefe							
Operation Eg2 Sub Totals: 120,000.00 12,628,27 35,453.65 84,546.37 0.00 84,546.37 0950-5724 Bond Feses 66,999.96 5,142.68 15,428.04 51,571.92 0.00 51,571.92 0950-5810 E72 Sub Totals: 66,999.96 5,142.68 15,428.04 51,571.92 0.00 51,571.92 0950-5810 Fixed Assets 66,999.96 5,142.68 15,428.04 51,571.92 0.00 51,571.92 0950-5810 Fixed Assets 66,999.96 5,142.68 15,428.04 51,571.92 0.00 51,571.92 0950-5810 Fixed Assets - Equipment 733,000.00 0.00 733,000.00 6,171.36 726,828.64 0950-5816 Fixed Assets - Equipment 2,738,280.86 91,538.23 2,692,884.49 63,733.36 2,259,115.13 0950-5821 Depreciation Expense 0.00 95,382.37 2,692,884.49 63,733.36 2,259,115.13 0950-5820 Depreciation Expense 9,338.237 3,555,884.49 649,954.37 3,455,943.77 <tr< td=""><td>510-0050-5676</td><td>Merigovernmentar 1511 Yfer to Other</td><td>120.000.00</td><td>12 628 27</td><td>35 453 63</td><td>84 546 37</td><td>0.00</td><td>84.546.37</td><td>70.46</td></tr<>	510-0050-5676	Merigovernmentar 1511 Yfer to Other	120.000.00	12 628 27	35 453 63	84 546 37	0.00	84.546.37	70.46
$ \begin{array}{llllllllllllllllllllllllllllllllllll$	0700-0000-010		00:000						
Bond Expense Bond Fees 66,999.96 5,142.68 15,428.04 51,571.92 0.00 51,571.92 D950-5724 Bond Fees 66,999.96 5,142.68 15,428.04 51,571.92 0.00 51,571.92 E72 Sub Totals: 66,999.96 5,142.68 15,428.04 51,571.92 0.00 51,571.92 Fixed Assets 733,000.00 0.00 733,000.00 6,171.36 75,838.64 0950-5816 Fixed Assets 733,000.00 0.00 733,000.00 6,171.36 75,838.64 0950-5824 Fixed Assets - Equipment 2,788,280.86 54,413.04 95,382.37 2,692,894.99 6,171.36 75,838.64 0950-5824 Depreciation Expense 500,000.00 0.00 73,000.00 0.00 500,000.00 050-5824 Depreciation Expense 50,000.00 95,382.37 2,692,884.99 6,171.36 75,858.44 0.00 E80 Sub Totals: Hitterst Expense 54,413.04 95,382.37 3,925,898.49 0.00 20,000.00 Interest Expense E80 Su		E62 Sub Totals:	120,000.00	12,628.27	35,453.63	84,546.37	0.00	84,546.37	70.46
0950-5724 Bond Fees 66,999.96 5,142.68 15,428.04 51,571.92 0.00 51,571.92 Bond Fees 66,999.96 5,142.68 15,428.04 51,571.92 0.00 51,571.92 Fixed Assets 66,999.96 5,142.68 15,428.04 51,571.92 0.00 51,571.92 0950-5810 Fixed Assets 733,000.00 0.00 733,000.00 6,171.36 726,828.64 0950-5824 Fixed Assets 733,000.00 0.00 733,000.00 6,171.36 726,828.64 0950-5824 Depreciation Expense 50,000.00 0.00 95,382.37 2,692,898.49 463,783.36 2,229,115.13 0950-5824 Depreciation Expense 50,000.00 0.00 90.00 90.00 0.00 6,0700.00 0.00 6,0700.00 1 0950-5824 E80 Sub Totals: 4,012,280.86 54,413.04 95,382.37 2,992,898.49 469,954.72 3,455,943.77 Interst Expense E80 Sub Totals: 1,021,280.86 54,413.04 95,325.37 3,925,898.49	F77	Rond Exnense							
E72 Sub Totals:66,999.965,142.6815,428.0451,571.920.0051,571.929950-5810Fixed Assets66,999.965,142.6815,428.0451,571.920.0051,571.929950-5810Fixed Assets - Equipment733,000.000.00733,000.006171.36726,828.649950-5816Fixed Assets - Infrastructure2,788,280.8654,413.0495,382.372,692,898.49463,783.362,229,115.139950-5824Depreciation Expense500,000.000.000.000.000.0060,000.001950-5824Depreciation Expense500,000.000.000.006,171.36726,828.64950-5824Depreciation Expense500,000.000.000.006,171.36726,828.64950-5824Depreciation Expense500,000.000.000.006,0700.00950-582654,413.0495,382.373,925,898.49469,954.723,455,943.77Interest Expense226,808.008,007.6824,023.04202,784.960.00202,784.96	510-0950-5724	Bond Fees	66,999.96	5,142.68	15,428.04	51,571.92	0.00	51,571.92	76.97
$ \begin{array}{cccccccccccccccccccccccccccccccccccc$									
Fixed Assets 0950-5810Fixed Assets Fixed Assets - Equipment733,000.000.00733,000.006,171.36726,828.640950-5816Fixed Assets - Equipment2,788,280.8654,413.0495,382.372,692,898.49463,783.362,229,115.130950-5824Depreciation Expense500,000.000.000.00500,000.000.00500,000.00050-5824Depreciation Expense50,000.000.0095,382.372,692,898.49463,783.362,229,115.13050-5824Depreciation Expense50,000.000.009.00500,000.000.00500,000.001E80 Sub Totals:4,021,280.8654,413.0495,382.373,925,898.49469,954.723,455,943.771Interest Expense226,808.008.007.6824,023.04202,784.960.00202,784.96		E72 Sub Totals:	66,999.96	5,142.68	15,428.04	51,571.92	0.00	51,571.92	76.97
0950-5810 Fixed Assets - Equipment 733,000.00 0.00 733,000.00 6.171.36 726,828.64 0950-5816 Fixed Assets - Infrastructure 2,788,280.86 54,413.04 95,382.37 2,692,898.49 6.171.36 726,828.64 0950-5824 Depreciation Expense 2,788,280.86 54,413.04 95,382.37 2,692,898.49 463,783.36 2,229,115.13 0950-5824 Depreciation Expense 500,000.00 0.00 0.00 500,000.00 0.00 500,000.00 1 1 E80 Sub Totals: 4,021,280.86 54,413.04 95,382.37 3,925,898.49 469,954.72 3,455,943.77 1 Interest Expense 20,07.68 24,023.04 24,023.04 202,784.96 0.00 200,000.00	E80	Fixed Assets							
0950-5816 Fixed Asets - Infrastructure 2,788,280.86 54,413.04 95,382.37 2,692,898.49 463,783.36 2,229,115.13 0950-5824 Depreciation Expense 500,000.00 0.00 500,000.00 0.00 500,000.00 1 E80 Sub Totals: 1 $$ $ $	510-0950-5810	Fixed Assets - Equipment	733,000.00	0.00	0.00	733,000.00	6,171.36	726,828.64	99.16
0950-5824 Depreciation Expense 500,000.00 0.00 500,000.00 0.00 500,000.00 0950-5824 E80 Sub Totals: 4,021,280.86 54,413.04 95,382.37 3,925,898.49	510-0950-5816	Fixed Assets - Infrastructure	2,788,280.86	54,413.04	95,382.37	2,692,898.49	463,783.36	2,229,115.13	79.95
E80 Sub Totals: 4,021,280.86 54,413.04 95,382.37 3,925,898.49 469,954.72 3,455,943.77 Interest Expense 226,808.00 8,007.68 24,023.04 202,784.96 0.00 202.784.96	510-0950-5824	Depreciation Expense	500,000.00	0.00	0.00	500,000.00	0.00	500,000.00	100.00
Description Descri			38 086 160 1	54 413 04	15 282 30	3 975 898 49	CL 450 954	3 455 943 77	85.94
Interest Expense 0950-5850 8,007.68 24,023.04 202,784.96 0.00 202.784.96 0.00 202.784.96		Eau aud lotals.	00.007.170.1		10:200.00	1.000,000,000			
Interest Expense 24,04,04, 24,04,04 24,02,04 24,04,70 0,000 202,04 202,04 202,04 202,04 0,00 202,04,00	E85	Interest Expense		07 200 0	10 00 10	30 195 COC		90 F82 CUC	00 11
	0686-0660-016	Interest Expense	00.808.022	00./00/0	24,023.04	202,104.90	0.00	06.101.707	14.00

Account Number	Description	Budget Amount	Period Amount	YTD Amount	YTD Var	Encumbered Amount	Available	% Available
	E85 Sub Totals:	226,808.00	8,007.68	24,023.04	202,784.96	0.00	202,784.96	89.41
	Expense Sub Totals:	8,413,377.63	309,159.05	825,414.33	7,587,963.30	578,601.86	7,009,361.44	83.31
	Dept 0950 Sub Totals:	4,349,377.63	94,050.20	-314,694.52	4,664,072.15	578,601.86		
	Fund Revenue Sub Totals:	7,564,100.00	425,306.77	2,275,306.77	5,288,793.23	0.00	5,288,793.23	69.92
	Fund Expense Sub Totals:	13,624,401.45	543,482.85	1,567,212.08	12,057,189.37	689,436.73	11,367,752.64	83.44
Fund 515 Dept 515-0140	Fund 510 Sub Totals: Stormwater Utility Fund Stormwater	6,060,301.45	118,176.08	-708,094.69	6,768,396.14	689,436.73		
R62 515-0140-4623 515-0140-4625	Intergovernmental Tsfrs Xfer from Other Fund Xfer from Water Revenue Fund	500,000.00 308,000.00	0.00 25,562.00	0.00 82,080.90	500,000.00 225,919.10	0.00	500,000.00 225,919.10	100.00 73.35
	R62 Sub Totals:	808,000.00	25,562.00	82,080.90	725,919.10	0.00	725,919.10	89.84
R85 515-0140-4850	Interest Revenue Interest Revenue	0.00	5.75	16.01	-16.01	0.00	-16.01	0.00
	R85 Sub Totals:	0.00	5.75	16.01	-16.01	0.00	-16.01	00.00
	Revenue Sub Totals:	808,000.00	25,567.75	82,096.91	725,903.09	0.00	725,903.09	89.84
E80 515-0140-5816	Fixed Assets Fixed Assets - Infrastructure	1,593,446.43	0.00	0.00	1,593,446.43	461,891.88	1,131,554.55	71.01
	E80 Sub Totals:	1,593,446.43	0.00	0.00	1,593,446.43	461,891.88	1,131,554.55	71.01
	Expense Sub Totals:	1,593,446.43	0.00	0.00	1,593,446.43	461,891.88	1,131,554.55	71.01
	Dept 0140 Sub Totals:	785,446.43	-25,567.75	-82,096.91	867,543.34	461,891.88		
	Fund Revenue Sub Totals:	808,000.00	25,567.75	82,096.91	725,903.09	0.00	725,903.09	89.84
	Fund Expense Sub Totals:	1,593,446.43	0.00	0.00	1,593,446.43	461,891.88	1,131,554.55	71.01
Fund 525 Dept 525-0950 R62	Fund 515 Sub Totals: Depreciation - WW Wastewater Intercovernmental Tsfis	785,446.43	-25,567.75	-82,096.91	867,543.34	461,891.88		

Account Number	Description	Budget Amount	Period Amount	YTD Amount	YTD Var	Encumbered Amount	Available	% Available
525-0950-4625	X fer from Water	217,000.00	21,805.60	62,842.29	154,157.71	0.00	154,157.71	71.04
	R62 Sub Totals:	217,000.00	21,805.60	62,842.29	154,157.71	0.00	154,157.71	71.04
	Revenue Sub Totals:	217,000.00	21,805.60	62,842.29	154,157.71	0.00	154,157.71	71.04
E62 525-0950-5624	Intergovernmental Tsfr Xfer to Water	0.00	0.00	0.00	0.00	0.00	0.00	0.00
	E62 Sub Totals:	0.00	0.00	0.00	0.00	0.00	0.00	0.00
	Expense Sub Totals:	0.00	0.00	0.00	0.00	0.00	00.0	0.00
	Dept 0950 Sub Totals:	-217,000.00	-21,805.60	-62,842.29	-154,157.71	0.00		
	Fund Revenue Sub Totals:	217,000.00	21,805.60	62,842.29	154,157.71	0.00	154,157.71	71.04
	Fund Expense Sub Totals:	0.00	0.00	0.00	0.00	0.00	0.00	0.00
Fund 535 Dame 535	Fund 525 Sub Totals: Sub-Div Impact WW Wastewater	-217,000.00	-21,805.60	-62,842.29	-154,157.71	0.00		
95(Intergovernmental Tsfrs Xfer from Water Ord 2006-09	0.00	0.00	0.00	0.00	0.00	0.00	0.00
	R62 Sub Totals:	0.00	0.00	0.00	0.00	0.00	0.00	0.00
R85 535-0950-4850	Interest Revenue Interest Revenue	0.00	0.20	0.58	-0.58	0.00	-0.58	0.00
	R85 Sub Totals:	0.00	0.20	0.58	-0.58	0.00	-0.58	0.00
	Revenue Sub Totals:	0.00	0.20	0.58	-0.58	0.00	-0.58	0.00
	Dept 0950 Sub Totals:	0.00	-0.20	-0.58	0.58	0.00		
	Fund Revenue Sub Totals:	0.00	0.20	0.58	-0.58	0.00	-0.58	0.00
	Fund Expense Sub Totals:	0.00	0.00	0.00	0.00	0.00	0.00	0.00
Fund 550 Dept 550-0900	Fund 535 Sub Totals: Impact - Water Water	0.00	-0.20	-0.58	0.58	0.00		
70X								Dana 56

Account Number	Description	Budget Amount	Period Amount	YTD Amount	YTD Var	Encumbered Amount	Available	% Available
550-0900-4625	Xfer frWaterOrd1997-3, 2010-18	35,000.00	1,800.00	9,075.00	25,925.00	0.00	25,925.00	74.07
	R62 Sub Totals:	35,000.00	1,800.00	9,075.00	25,925.00	0.00	25,925.00	74.07
K85 550-0900-4850	Interest Revenue Interest Revenue	0.00	1.70	4.83	-4.83	0.00	-4.83	0.00
	R85 Sub Totals:	0.00	1.70	4.83	-4.83	0.00	-4.83	0.00
	Revenue Sub Totals:	35,000.00	1,801.70	9,079.83	25,920.17	0.00	25,920.17	74.06
	Dept 0900 Sub Totals:	-35,000.00	-1,801.70	-9,079.83	-25,920.17	0.00		
	Fund Revenue Sub Totals:	35,000.00	1,801.70	9,079.83	25,920.17	00.00	25,920.17	74.06
	Fund Expense Sub Totals:	0.00	0.00	0.00	0.00	0.00	00.00	00.00
Fund 555 Dept 555-0950	Fund 550 Sub Totals: Impact - WW Wastewater	-35,000.00	-1,801.70	-9,079.83	-25,920.17	0.00		
R62 555-0950-4625	Intergovernmental Tsfrs Xfer from Water Ord 1997-03	50,000.00	2,000.00	10,650.00	39,350.00	0.00	39,350.00	78.70
	R62 Sub Totals:	50,000.00	2,000.00	10,650.00	39,350.00	0.00	39,350.00	78.70
R85 555-0950-4850	Interest Revenue Interest Revenue	0.00	2.04	5.79	-5.79	0.00	-5.79	0.00
	R85 Sub Totals:	0.00	2.04	5.79	-5.79	0.00	-5.79	00.00
	Revenue Sub Totals:	50,000.00	2,002.04	10,655.79	39,344.21	0.00	39,344.21	78.69
	Dept 0950 Sub Totals:	-50,000.00	-2,002.04	-10,655.79	-39,344.21	0.00		
	Fund Revenue Sub Totals:	50,000.00	2,002.04	10,655.79	39,344.21	0.00	39,344.21	78.69
	Fund Expense Sub Totals:	0.00	0.00	0.00	0.00	0.00	00.00	0.00
Fund 560 Dept 560-0900	Fund 555 Sub Totals: Salem Royalty Water	-50,000.00	-2,002.04	-10,655.79	-39,344.21	0.00		
560-0900-4850 560-0900-4850	Interest Revenue Interest Revenue	0.00	0.37	1.07	-1.07	0.00	-1.07	0.00
GL-Budget Status (4/11/2022 - 11:19 AM)	AM)							Page 57

Account Number	Description	Budget Amount	Period Amount	YTD Amount	YTD Var	Encumbered Amount	Available	% Available
	R85 Sub Totals:	0.00	0.37	1.07	-1.07	0.00	-1.07	0.00
	Revenue Sub Totals:	0.00	0.37	1.07	-1.07	0.00	-1.07	0.00
	Dept 0900 Sub Totals:	0.00	-0.37	-1.07	1.07	0.00		
	Fund Revenue Sub Totals:	0.00	0.37	1.07	-1.07	0.00	-1.07	0.00
	Fund Expense Sub Totals:	0.00	0.00	0.00	0.00	0.00	0.00	0.00
	Fund 560 Sub Totals: W/WW Ref Rev 2017 Bd Fr	0.00	-0.37	-1.07	1.07	0.00		
Dept 604-0000 R62 604-0000-4623	water and w w Intergovernmental Tsfrs Xfer from Other Fund	575,000.00	51,509.69	114,553.40	460,446.60	0.00	460,446.60	80.08
	R62 Sub Totals:	575,000.00	51,509.69	114,553.40	460,446.60	0.00	460,446.60	80.08
R85 604-0000-4850 604-0000-4855	Interest Revenue Interest Revenue Gain on Investment	0.00	14.48 0.00	20.35 0.00	-20.35 0.00	0.00	-20.35 0.00	0.00
	R85 Sub Totals:	0.00	14.48	20.35	-20.35	0.00	-20.35	0.00
	Revenue Sub Totals:	575,000.00	51,524.17	114,573.75	460,426.25	0.00	460,426.25	80.07
E62 604-0000-5626	Intergovernmental Tsfr Xfer to Other	575,000.00	0.00	0.00	575,000.00	0.00	575,000.00	100.00
	E62 Sub Totals:	575,000.00	0.00	0.00	575,000.00	0.00	575,000.00	100.00
E72 604-0000-5724	Bond Expense Bond Fees	2,000.04	166.67	500.01	1,500.03	0.00	1,500.03	75.00
	E72 Sub Totals:	2,000.04	166.67	500.01	1,500.03	0.00	1,500.03	75.00
	Expense Sub Totals:	577,000.04	166.67	500.01	576,500.03	0.00	576,500.03	16.66
	Dept 0000 Sub Totals:	2,000.04	-51,357.50	-114,073.74	116,073.78	0.00		
	Fund Revenue Sub Totals:	575,000.00	51,524.17	114,573.75	460,426.25	0.00	460,426.25	80.07
	Fund Expense Sub Totals:	577,000.04	166.67	500.01	576,500.03	0.00	576,500.03	16.66
								Page 58

GL-Budget Status (4/11/2022 - 11:19 AM)

Page 58

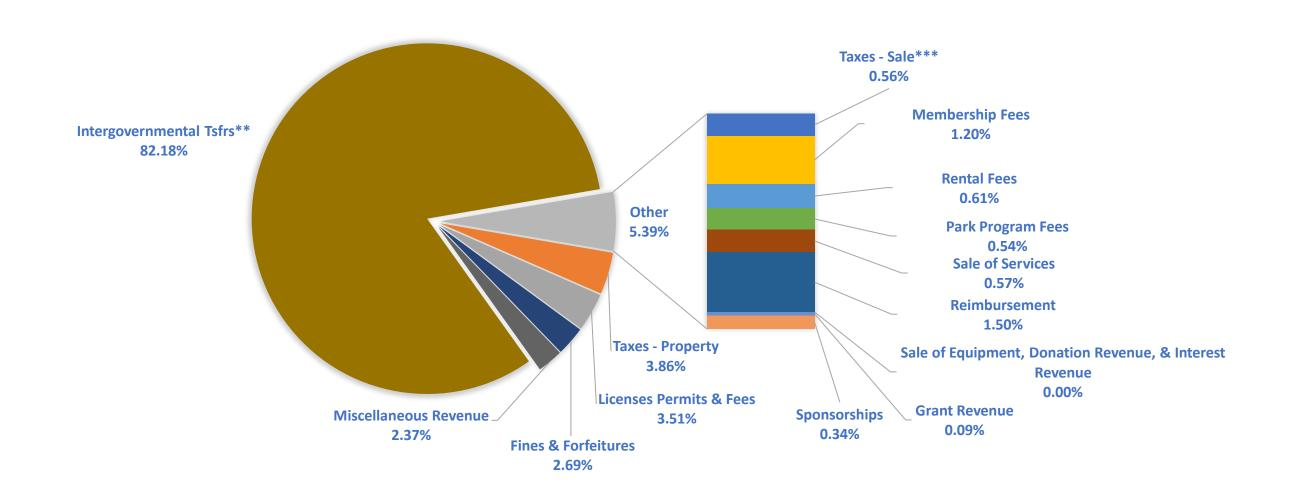
Account Number	Description	Budget Amount	Period Amount	YTD Amount	YTD Var	Encumbered Amount	Available	% Available
Fund 606 Dept 606-0000	Fund 604 Sub Totals: W/WW Ref Rev Bonds 2017 DSR Water and WW	2,000.04	-51,357.50	-114,073.74	116,073.78	0.00		
R85 606-0000-4850	Interest Revenue Interest Revenue	0.00	2.01	6.65	-6.65	0.00	-6.65	0.00
	R85 Sub Totals:	0.00	2.01	6.65	-6.65	0.00	-6.65	00.00
E62	Revenue Sub Totals: Intergovermental Tsfr	0.00	2.01	6.65	-6.65	0.00	-6.65	0.00
606-0000-5626	Xfer to Other E62 Sub Totals:	0.00	0.00	0.00	0.00	0.00	0.00	0.00
	Expense Sub Totals:	0.00	0.00	0.00	0.00	0.00	0.00	0.00
	Dept 0000 Sub Totals:	0.00	-2.01	-6.65	6.65	0.00		
	Fund Revenue Sub Totals:	0.00	2.01	6.65	-6.65	0.00	-6.65	0.00
	Fund Expense Sub Totals:	0.00	0.00	0.00	0.00	0.00	0.00	00.00
Fund 700 Dept 700-0150	Fund 606 Sub Totals: A/P Tax Commission A/P Tax Commission	0.00	-2.01	-6.65	6.65	0.00		
700-0150-4850	Interest revenue Interest Revenue	0.00	98.79	286.69	-286.69	0.00	-286.69	00.00
	R85 Sub Totals:	0.00	98.79	286.69	-286.69	0.00	-286.69	00.0
E60	Revenue Sub Totals: Miscellaneous Expense	0.00	98.79	286.69	-286.69	0.00	-286.69	0.00
0000-0010-00/	E60 Sub Totals:	232,000.00	0.00	0.00	232,000.00	0.00	232,000.00	100.00
	Expense Sub Totals:	232,000.00	0.00	0.00	232,000.00	0.00	232,000.00	100.00
	Dept 0150 Sub Totals:	232,000.00	-98.79	-286.69	232,286.69	0.00		
	Fund Revenue Sub Totals:	0.00	98.79	286.69	-286.69	0.00	-286.69	0.00
GL-Budget Status (4/11/2022 - 11:19 AM)	(M)							Page 59

Description	Budget Amount	Budget Amount Period Amount	YTD Amount YTD Var	YTD Var	Encumbered Amount	Available	% Available
Fund Expense Sub Totals:	232,000.00	0.00	0.00	232,000.00	0.00	232,000.00	100.00
Fund 700 Sub Totals:	232,000.00		-286.69	232,286.69	0.00		
Revenue Totals:	62,469,713.25	5,534,559.76	16,112,296.90 46,357,416.35	6,357,416.35	0.00	0.00 46,357,351.35	74.21
Expense Totals:	70,755,831.36	4,014,560.66	13,853,247.16 56,902,584.20	6,902,584.20	4,085,307.29	52,817,276.91	74.65
Report Totals:	8,286,118.11	-1,519,999.10	-2,259,049.74 10,545,167.85	0,545,167.85	4,085,372.29		

Account Number

		Total	Revenues				
Cat.	Description		1Q 2022	2Q 2022	3Q 2022	4Q 2022	YTD 2022
R10	Taxes - Sale***	\$	22,409.88	\$ -	\$ -	\$ -	\$ 22,409.88
R15	Taxes - Property	\$	155,624.73	\$ -	\$ -	\$ -	\$ 155,624.73
R20	Licenses Permits & Fees	\$	141,419.57	\$ -	\$ -	\$ -	\$ 141,419.57
R30	Membership Fees	\$	48,321.25	\$ -	\$ -	\$ -	\$ 48,321.25
R33	Rental Fees	\$	24,590.00	\$ -	\$ -	\$ -	\$ 24,590.00
R36	Park Program Fees	\$	21,707.40	\$ -	\$ -	\$ -	\$ 21,707.40
R40	Fines & Forfeitures	\$	108,384.71	\$ -	\$ -	\$ -	\$ 108,384.71
R50	Sale of Services	\$	22,799.80	\$ -	\$ -	\$ -	\$ 22,799.80
R60	Miscellaneous Revenue	\$	95,273.64	\$ -	\$ -	\$ -	\$ 95,273.64
R62	Intergovernmental Tsfrs**	\$	3,309,831.99	\$ -	\$ -	\$ -	\$ 3,309,831.99
R64	Reimbursement	\$	60,322.32	\$ -	\$ -	\$ -	\$ 60,322.32
R66, R68, R85	Sale of Equipment, Donation Revenue, & Interest Revenue	\$	-	\$ -	\$ -	\$ -	\$ -
R70	Grant Revenue	\$	3,503.85	\$ -	\$ -	\$ -	\$ 3,503.85
R74	Sponsorships	\$	13,493.21	\$ -	\$ -	\$ -	\$ 13,493.21
	•	\$	4,027,682.35	\$ -	\$ -	\$ -	\$ 4,027,682.35

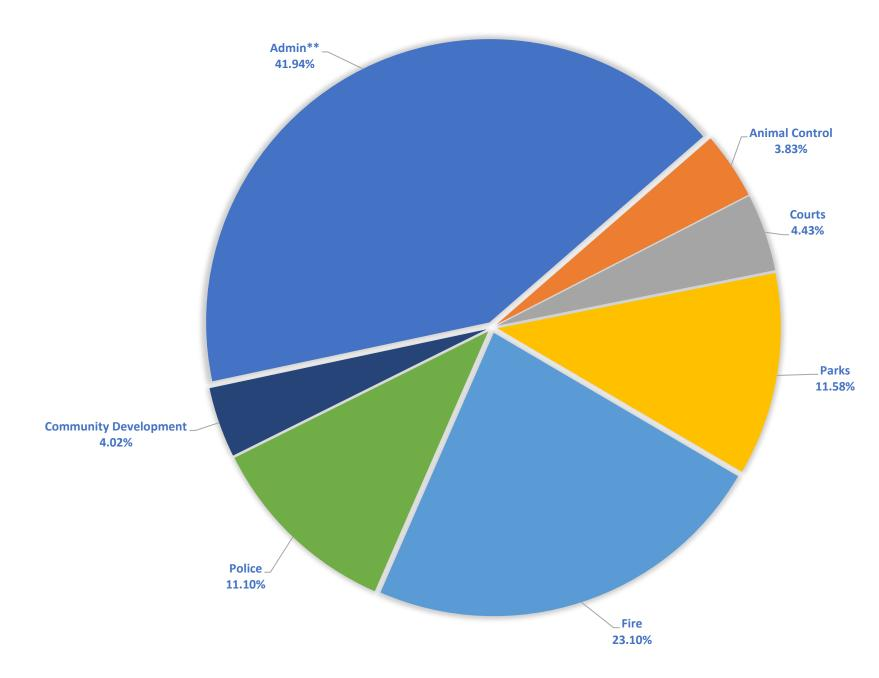




Includes transfers from Sales Tax, Designated Tax, and Franchise Fees *Includes State Turnback

		By Departm	ient				
#	Department	1Q 2	021 2	2Q 2021	3Q 2021	4Q 2021	YTD 2021
0100	Admin**	\$ 1,689	9,207.52 \$	- \$	-	\$-	\$-
0200	Animal Control	\$ 154	1,270.86 \$	- \$	-	\$-	\$-
0300	Courts	\$ 178	3,334.85 \$	- \$	-	\$-	\$-
0400	Parks	\$ 466	5,500.22 \$	- \$	-	\$-	\$-
0500	Fire	\$ 930),408.26 \$	- \$	-	\$-	\$-
0600	Police	\$ 447	7,009.05 \$	- \$	-	\$-	\$-
0700	Community Development	\$ 161	L,951.59 \$	- \$	-	\$-	\$-
		\$ 4,027	7,682.35 \$	- \$	-	\$ -	\$-

REVENUES BY DEPARTMENT

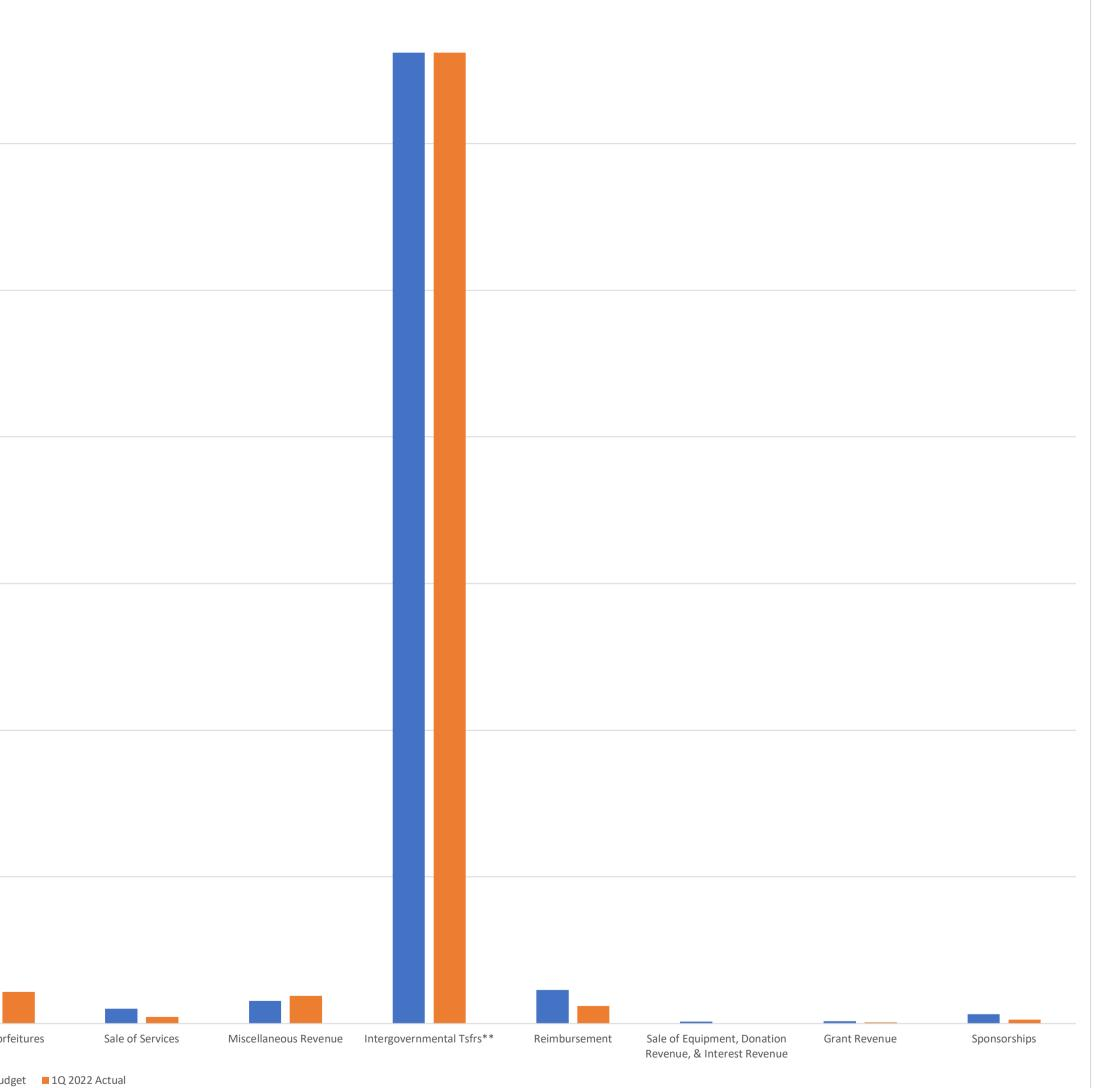


**Admin includes HR, Finance, Engineering, and IT Departments

					Budget vs Actual						
Cat.	Description	1Q 2022 Budget	1Q 2022 Actual	2Q 2022 Budget	2Q 2022 Actual	3Q 2022 Budget	3Q 2022 Actual	4Q 2022 Budget	4Q 2022 Actual	Budget YTD 2022	Actual YTD 2022
R10	Taxes - Sale***	\$ 9,500.00	5 22,409.88	\$-	\$-	\$-	\$-	\$-	\$-	\$ 9,500.00	\$ 22,409.88
R15	Taxes - Property	\$ 232,025.00	5 155,624.73	\$-	\$-	\$-	\$-	\$-	\$-	\$ 232,025.00	\$ 155,624.73
R20	Licenses Permits & Fees	\$ 137,905.00	5 141,419.57	\$-	\$-	\$-	\$-	\$-	\$-	\$ 137,905.00	\$ 141,419.57
R30	Membership Fees	\$ 92,500.00	48,321.25	\$-	\$-	\$-	\$-	\$-	\$-	\$ 92,500.00	\$ 48,321.25
R33	Rental Fees	\$ 46,748.75	24,590.00	\$-	\$-	\$-	\$-	\$-	\$-	\$ 46,748.75	\$ 24,590.00
R36	Park Program Fees	\$ 40,500.00	5 21,707.40	\$-	\$-	\$-	\$-	\$-	\$-	\$ 40,500.00	\$ 21,707.40
R40	Fines & Forfeitures	\$ 134,920.00	5 108,384.71	\$-	\$-	\$-	\$-	\$-	\$-	\$ 134,920.00	\$ 108,384.71
R50	Sale of Services	\$ 50,750.00	5 22,799.80	\$-	\$-	\$-	\$-	\$-	\$-	\$ 50,750.00	\$ 22,799.80
R60	Miscellaneous Revenue	\$ 76,942.50	95,273.64	\$-	\$-	\$-	\$-	\$-	\$-	\$ 76,942.50	\$ 95,273.64
R62	Intergovernmental Tsfrs**	\$ 3,309,835.00	3,309,831.99	\$-	\$-	\$-	\$-	\$-	\$-	\$ 3,309,835.00	\$ 3,309,831.99
R64	Reimbursement	\$ 114,500.00	60,322.32	\$-	\$-	\$-	\$-	\$-	\$-	\$ 114,500.00	\$ 60,322.32
R66, R68, R85	Sale of Equipment, Donation Revenue, & Interest Revenue	\$ 6,500.00	-	\$-	\$-	\$-	\$-	\$-	\$-	\$ 6,500.00	\$-
R70	Grant Revenue	\$ 8,425.00	3,503.85	\$ -	\$ -	\$ -	\$ -	\$ -	\$ -	\$ 8,425.00	\$ 3,503.85
R74	Sponsorships	\$ 31,875.00	5 13,493.21	\$-	\$-	\$-	\$-	\$-	\$-	\$ 31,875.00	\$ 13,493.21
		\$ 4,292,926.25	6 4,027,682.35		\$ -		\$ -		\$ -	\$ 4,292,926.25	\$ 4,027,682.35

\$3,500,000.00							Budge
\$3,500,000.00							
\$3,000,000.00							
\$2,500,000.00							
. ,							
\$2,000,000.00							
\$1,500,000.00							
\$1,000,000.00							
\$1,000,000.00							
\$500,000.00							
				_			
\$-							
	Taxes - Sale***	Taxes - Property	Licenses Permits & Fees	Membership Fees	Rental Fees	Park Program Fees	Fines & For
							1Q 2022 Bud

get vs Actual



Includes transfers from Sales Tax, Designated Tax, and Franchise Fees *Includes State Turnback

RESOLUTION NO. 2022

A RESOLUTION PROVIDING FOR THE ADOPTION OF AN AMENDED BUDGET FOR THE CITY OF BRYANT FOR THE TWELVE MONTH PERIOD BEGINNING JANUARY 1, 2022 AND ENDING DECEMBER 31, 2022

WHEREAS, the City of Bryant, Arkansas adopted a budget for The City of Bryant on December 14, 2021, recorded as Resolution 2021-32, and

WHEREAS, the City of Bryant, Arkansas, desires to amend said Budget for Fiscal Year 2022 as attached.

NOW, THEREFORE, BE IT RESOLVED BY THE CITY COUNCIL OF BRYANT, ARKANSAS THAT:

Section This resolution (with attachment) shall be known as the amended budget resolution for the City of Bryant,

- 1. Arkansas, for the twelve (12) month period beginning January 1, 2022 and ending December 31, 2022.
- • General Fund
 444,225.60

 • Street Fund
 (4.00)
- Utility Funds Water and WW (203,830.00)

Section The amended city budget for the calendar year 2022 is hereby amended and adopted to read as attached.2.

PASSED AND APPROVED this 26th day of April, 2022.

APPROVED:

ATTEST:

Allen E. Scott, Mayor

City Attorney



Original Budget Proposed New Budget Change

		Original Budget	Proposed New Budget	Change		
FUND 001 - General Fund						
DEPT 0100 - Administration						
001-0100-5850	Interest Expense	0.00	1,400.00	1,400.00	Based off 2021 actuals	
DEPT 0110 - Information Technolog	y .					
001-0110-5610	Website	20,000.00	39,000.00	19,000.00	New software	
001-0110-5810	Fixed Assets - Equipment	0.00	70,000.00	70,000.00	Approved by Council in March Ord. 2022-1, Security access and fobs	
DEPT 0160 - Engineering						
001-0160-5025	Worker's Comp Expense	3,600.00	4,135.00	535.00	Based off 2021 Actuals	
DEPT 0400 - Parks						
001-0400-5808	Fixed Assets - Vehicles	0.00	3,500.00	3,500.00	Based off 2021 ending for Enterprise	
001-0400-5810	Fixed Assets - Equipment	0.00	15,000.00	15,000.00	zero turn mower accidentally put into a non cap act	
DEPT 0420 - Parks - Midland						
001-0420-5816	Fixed Assets Infrastructure	0.00	344,500.00	344,500.00	Council already approved \$50K sponsored Midland Soccer Lights two POs	
DEPT 0430 - Parks - Bishop						
001-0430-4332	Equipment Rental	-80,545.00	-44,545.00	36,000.00	Reduce offset by reduction in Prof Service Aerobic based on 2021 Actuals	
001-0430-4500	Concessions - Bishop	-75,000.00	-45,000.00	30,000.00	Reduce offset by reduction in 5586 based on 2021 Actuals	
001-0430-5110	Utilities - Electric	220,000.00	245,000.00	25,000.00	Suggested based off 2021 ending year actuals	Transfer from 001-0430-5308
001-0430-5308	Supplies - Concession	60,000.00	35,000.00		Suggested based off 2021 ending year actuals	Transfer to 001-0430-5110
001-0430-5586	Prof Services - Other	87,000.00	57,000.00		Reduce offset by reduction in 4500 based on 2021 Actuals	
001-0430-5587	Prof Services - Aerobic Instr	62,220.00	26,220.00		Reduce offset by reduction in Equipment Rentals based on 2021 Actuals	
DEPT 0500 - Fire		- ,	-,	,		
001-0500-4350	Use Agreement Fees	0.00	-18,000.00	-18.000.00	New Lease Contract with Pafford to house ambulances at Fire Stations	
DEPT 0600 - Police			,	,		
001-0600-5210	Service & Repair - Vehicle	50,000.00	52,590.60	2 590 60	To move payment from Municipal Vehicle Program Check # 57805, \$2590.60	0 posted to 001-0600-4600 Asset # 00730 Vin# 36826
001-0600-5586	Prof Services - Other	6,000.00	11,700.00		Increasing to cover Amend 78 Fees	
		-,	,	-,		
	General Fund Totals	353,275.00	797,500.60	444,225.60	-	
	donordi Fand Fotalo	0001210100	101 000100	111,220.00		
FLIND 080 - Street Fund				0.00		
FUND 080 - Street Fund				0.00		
DEPT 0800 - Street	State Turnback	-924 000 00	-974 000 00			
DEPT 0800 - Street 080-0800-4150	State Turnback	-924,000.00	-974,000.00	-50,000.00	increased based off 2021 year end actuals	
DEPT 0800 - Street 080-0800-4150 080-0800-4151	Saline County Treasurer	-444,000.00	-494,000.00	-50,000.00 -50,000.00	increased based off 2021 year end actuals increase based off 2021 ending actuals	
DEPT 0800 - Street 080-0800-4150 080-0800-4151 080-0800-5545	Saline County Treasurer Street Paving Expense	-444,000.00 350,004.00	-494,000.00 300,000.00	-50,000.00 -50,000.00 -50,004.00	increased based off 2021 year end actuals increase based off 2021 ending actuals Reduction based off 2021 actuals offset against increase to 5810	t pop cap offset is other areas
DEPT 0800 - Street 080-0800-4150 080-0800-4151	Saline County Treasurer	-444,000.00	-494,000.00	-50,000.00 -50,000.00 -50,004.00	increased based off 2021 year end actuals increase based off 2021 ending actuals	t non cap, offset in other areas
DEPT 0800 - Street 080-0800-4150 080-0800-4151 080-0800-5545	Saline County Treasurer Street Paving Expense Fixed Assets - Equipment	-444,000.00 350,004.00 646,424.36	-494,000.00 300,000.00 796,424.36	-50,000.00 -50,000.00 -50,004.00 150,000.00	increased based off 2021 year end actuals increase based off 2021 ending actuals Reduction based off 2021 actuals offset against increase to 5810 increase, concrete truck all to Street not split and attachments capitalized not	t non cap, offset in other areas
DEPT 0800 - Street 080-0800-4150 080-0800-4151 080-0800-5545	Saline County Treasurer Street Paving Expense	-444,000.00 350,004.00	-494,000.00 300,000.00	-50,000.00 -50,000.00 -50,004.00	increased based off 2021 year end actuals increase based off 2021 ending actuals Reduction based off 2021 actuals offset against increase to 5810 increase, concrete truck all to Street not split and attachments capitalized not	t non cap, offset in other areas
DEPT 0800 - Street 080-0800-4150 080-0800-4151 080-0800-5545 080-0800-5810	Saline County Treasurer Street Paving Expense Fixed Assets - Equipment Street Fund Totals	-444,000.00 350,004.00 646,424.36	-494,000.00 300,000.00 796,424.36	-50,000.00 -50,000.00 -50,004.00 150,000.00	increased based off 2021 year end actuals increase based off 2021 ending actuals Reduction based off 2021 actuals offset against increase to 5810 increase, concrete truck all to Street not split and attachments capitalized not	t non cap, offset in other areas
DEPT 0800 - Street 080-0800-4150 080-0800-54151 080-0800-5545 080-0800-5810 FUND 110 - Special Redemp - 2016	Saline County Treasurer Street Paving Expense Fixed Assets - Equipment Street Fund Totals Bond	-444,000.00 350,004.00 646,424.36 -371.571.64	-494,000.00 300,000.00 796,424.36 -371,575.64	-50,000.00 -50,000.00 -50,004.00 150,000.00 -4.00	increased based off 2021 year end actuals increase based off 2021 ending actuals Reduction based off 2021 actuals offset against increase to 5810 increase, concrete truck all to Street not split and attachments capitalized not	t non cap, offset in other areas
DEPT 0800 - Street 080-0800-4150 080-0800-4151 080-0800-5545 080-0800-5810 FUND 110 - Special Redemp - 2016 110-0000-5626	Saline County Treasurer Street Paving Expense Fixed Assets - Equipment Street Fund Totals	-444,000.00 350,004.00 646,424.36	-494,000.00 300,000.00 796,424.36	-50,000.00 -50,000.00 -50,004.00 150,000.00 -4.00	increased based off 2021 year end actuals increase based off 2021 ending actuals Reduction based off 2021 actuals offset against increase to 5810 increase, concrete truck all to Street not split and attachments capitalized not	t non cap, offset in other areas
DEPT 0800 - Street 080-0800-4150 080-0800-4151 080-0800-5545 080-0800-5810 FUND 110 - Special Redemp - 2016 110-0000-5626 FUND 114 - 2016 Bond Fund	Saline County Treasurer Street Paving Expense Fixed Assets - Equipment Street Fund Totals Bond Xfer to Other	-444,000.00 350,004.00 646,424.36 -371.571.64 0.00	-494,000.00 300,000.00 796,424.36 -371,575.64 375,000.00	-50,000.00 -50,000.00 -50,004.00 150,000.00 -4.00 375,000.00	increased based off 2021 year end actuals increase based off 2021 ending actuals Reduction based off 2021 actuals offset against increase to 5810 increase, concrete truck all to Street not split and attachments capitalized not based off debt discussions and prior year offset in fund 114	t non cap, offset in other areas
DEPT 0800 - Street 080-0800-4150 080-0800-4151 080-0800-5545 080-0800-5810 FUND 110 - Special Redemp - 2016 110-0000-5626	Saline County Treasurer Street Paving Expense Fixed Assets - Equipment Street Fund Totals Bond	-444,000.00 350,004.00 646,424.36 -371.571.64	-494,000.00 300,000.00 796,424.36 -371,575.64	-50,000.00 -50,000.00 -50,004.00 150,000.00 -4.00 375,000.00	increased based off 2021 year end actuals increase based off 2021 ending actuals Reduction based off 2021 actuals offset against increase to 5810 increase, concrete truck all to Street not split and attachments capitalized not	t non cap, offset in other areas
DEPT 0800 - Street 080-0800-4150 080-0800-4151 080-0800-5545 080-0800-5810 FUND 110 - Special Redemp - 2016 110-0000-5626 FUND 114 - 2016 Bond Fund	Saline County Treasurer Street Paving Expense Fixed Assets - Equipment Street Fund Totals Bond Xfer to Other Xfer from Other Fund	-444,000.00 350,004.00 646,424.36 -371,571.64 0.00 0.00	-494,000.00 300,000.00 796,424.36 -371,575.64 375,000.00 -375,000.00	-50,000.00 -50,000.00 -50,004.00 150,000.00 -4.00 375,000.00	increased based off 2021 year end actuals increase based off 2021 ending actuals Reduction based off 2021 actuals offset against increase to 5810 increase, concrete truck all to Street not split and attachments capitalized not based off debt discussions and prior year offset in fund 114 Based off debt discussions and prior year offset in 110 fund	t non cap, offset in other areas
DEPT 0800 - Street 080-0800-4150 080-0800-4151 080-0800-5545 080-0800-5810 FUND 110 - Special Redemp - 2016 110-0000-5626 FUND 114 - 2016 Bond Fund	Saline County Treasurer Street Paving Expense Fixed Assets - Equipment Street Fund Totals Bond Xfer to Other	-444,000.00 350,004.00 646,424.36 -371.571.64 0.00	-494,000.00 300,000.00 796,424.36 -371,575.64 375,000.00	-50,000.00 -50,000.00 -50,004.00 150,000.00 -4.00 375,000.00	increased based off 2021 year end actuals increase based off 2021 ending actuals Reduction based off 2021 actuals offset against increase to 5810 increase, concrete truck all to Street not split and attachments capitalized not based off debt discussions and prior year offset in fund 114 Based off debt discussions and prior year offset in 110 fund	t non cap, offset in other areas
DEPT 0800 - Street 080-0800-4150 080-0800-5545 080-0800-5545 080-0800-5810 FUND 110 - Special Redemp - 2016 110-0000-5626 FUND 114 - 2016 Bond Fund 114-0000-4623	Saline County Treasurer Street Paving Expense Fixed Assets - Equipment Street Fund Totals Bond Xfer to Other Xfer from Other Fund	-444,000.00 350,004.00 646,424.36 -371,571.64 0.00 0.00	-494,000.00 300,000.00 796,424.36 -371,575.64 375,000.00 -375,000.00	-50,000.00 -50,000.00 -50,004.00 150,000.00 -4.00 375,000.00	increased based off 2021 year end actuals increase based off 2021 ending actuals Reduction based off 2021 actuals offset against increase to 5810 increase, concrete truck all to Street not split and attachments capitalized not based off debt discussions and prior year offset in fund 114 Based off debt discussions and prior year offset in 110 fund	t non cap, offset in other areas
DEPT 0800 - Street 080-0800-4150 080-0800-4151 080-0800-5545 080-0800-5810 FUND 110 - Special Redemp - 2016 110-0000-5626 FUND 114 - 2016 Bond Fund 114-0000-4623 DEPT 0900 - Water	Saline County Treasurer Street Paving Expense Fixed Assets - Equipment Street Fund Totals Bond Xfer to Other Xfer from Other Fund Govt Bond Totals	-444,000.00 350,004.00 646,424.36 -371.571.64 0.00 0.00 0.00	-494,000.00 300,000.00 796,424.36 -371,575.64 375,000.00 -375,000.00 0.00	-50,000.00 -50,000.00 150,000.00 -4.00 375,000.00 -375,000.00 0.00	increased based off 2021 year end actuals increase based off 2021 ending actuals Reduction based off 2021 actuals offset against increase to 5810 increase, concrete truck all to Street not split and attachments capitalized not based off debt discussions and prior year offset in fund 114 Based off debt discussions and prior year offset in 110 fund	t non cap, offset in other areas
DEPT 0800 - Street 080-0800-4150 080-0800-5545 080-0800-5545 080-0800-5810 FUND 110 - Special Redemp - 2016 110-0000-5626 FUND 114 - 2016 Bond Fund 114-0000-4623 DEPT 0900 - Water 500-0900-4560	Saline County Treasurer Street Paving Expense Fixed Assets - Equipment Street Fund Totals Bond Xfer to Other Xfer from Other Fund	-444,000.00 350,004.00 646,424.36 -371,571.64 0.00 0.00	-494,000.00 300,000.00 796,424.36 -371,575.64 375,000.00 -375,000.00	-50,000.00 -50,000.00 150,000.00 -4.00 375,000.00 -375,000.00 0.00	increased based off 2021 year end actuals increase based off 2021 ending actuals Reduction based off 2021 actuals offset against increase to 5810 increase, concrete truck all to Street not split and attachments capitalized not based off debt discussions and prior year offset in fund 114 Based off debt discussions and prior year offset in 110 fund	t non cap, offset in other areas
DEPT 0800 - Street 080-0800-4150 080-0800-4151 080-0800-5545 080-0800-5810 FUND 110 - Special Redemp - 2016 110-0000-5626 FUND 114 - 2016 Bond Fund 114-0000-4623 DEPT 0900 - Water 500-0900-4560 FUND 510 - Water Operating Fund	Saline County Treasurer Street Paving Expense Fixed Assets - Equipment Street Fund Totals Bond Xfer to Other Xfer from Other Fund Govt Bond Totals	-444,000.00 350,004.00 646,424.36 -371.571.64 0.00 0.00 0.00	-494,000.00 300,000.00 796,424.36 -371,575.64 375,000.00 -375,000.00 0.00	-50,000.00 -50,000.00 150,000.00 -4.00 375,000.00 -375,000.00 0.00	increased based off 2021 year end actuals increase based off 2021 ending actuals Reduction based off 2021 actuals offset against increase to 5810 increase, concrete truck all to Street not split and attachments capitalized not based off debt discussions and prior year offset in fund 114 Based off debt discussions and prior year offset in 110 fund	t non cap, offset in other areas
DEPT 0800 - Street 080-0800-4150 080-0800-4151 080-0800-5545 080-0800-5810 FUND 110 - Special Redemp - 2016 110-0000-5626 FUND 114 - 2016 Bond Fund 114-0000-4623 DEPT 0900 - Water 500-0900-4560 FUND 510 - Water Operating Fund DEPT 0900 - Water	Saline County Treasurer Street Paving Expense Fixed Assets - Equipment Street Fund Totals Bond Xfer to Other Xfer from Other Fund Govt Bond Totals Sales Tax Revenue	-444,000.00 350,004.00 646,424.36 -371.571.64 0.00 0.00 -260,000.00	-494,000.00 300,000.00 796,424.36 -371,575.64 375,000.00 -375,000.00 0.00	-50,000.00 -50,004.00 150,000.00 -4.00 375,000.00 -375,000.00 0.00 -55,000.00	increased based off 2021 year end actuals increase based off 2021 ending actuals Reduction based off 2021 actuals offset against increase to 5810 increase, concrete truck all to Street not split and attachments capitalized not based off debt discussions and prior year offset in fund 114 Based off debt discussions and prior year offset in 110 fund Offset in expense to state based off 2021 actuals	t non cap, offset in other areas
DEPT 0800 - Street 080-0800-4150 080-0800-4151 080-0800-5545 080-0800-5810 FUND 110 - Special Redemp - 2016 110-0000-5626 FUND 114 - 2016 Bond Fund 114-0000-4623 DEPT 0900 - Water 500-0900-4560 FUND 510 - Water Operating Fund DEPT 0900 - Water 510-0900-5535	Saline County Treasurer Street Paving Expense Fixed Assets - Equipment Street Fund Totals Bond Xfer to Other Xfer from Other Fund Govt Bond Totals Sales Tax Revenue Sales Tax Expense	-444,000.00 350,004.00 646,424.36 -371.571.64 0.00 0.00 -260,000.00 260,000.00	-494,000.00 300,000.00 796,424.36 -371,575.64 375,000.00 -375,000.00 0.00 -315,000.00 315,000.00	-50,000.00 -50,000.00 150,000.00 -4.00 375,000.00 -375,000.00 -55,000.00 55,000.00	increased based off 2021 year end actuals increase based off 2021 ending actuals Reduction based off 2021 actuals offset against increase to 5810 increase, concrete truck all to Street not split and attachments capitalized not based off debt discussions and prior year offset in fund 114 Based off debt discussions and prior year offset in 110 fund Offset in expense to state based off 2021 actuals Offset in revenue to state based off 2021 actuals	t non cap, offset in other areas
DEPT 0800 - Street 080-0800-4150 080-0800-4151 080-0800-5545 080-0800-5545 080-0800-5626 FUND 114 - 2016 Bond Fund 114-0000-4623 DEPT 0900 - Water 500-0900-4560 FUND 510 - Water Operating Fund DEPT 0900 - Water 510-0900-5535 510-0900-5821	Saline County Treasurer Street Paving Expense Fixed Assets - Equipment Street Fund Totals Bond Xfer to Other Xfer from Other Fund Govt Bond Totals Sales Tax Revenue Sales Tax Expense Other Equipment	-444,000.00 350,004.00 646,424.36 -371.571.64 0.00 0.00 -260,000.00 260,000.00 120,000.00	-494,000.00 300,000.00 796,424.36 -371,575.64 375,000.00 -375,000.00 0.00 -315,000.00 315,000.00 133,170.00	-50,000.00 -50,000.00 -50,004.00 150,000.00 -4.00 375,000.00 -375,000.00 -375,000.00 -55,000.00 13,170.00	increased based off 2021 year end actuals increase based off 2021 ending actuals Reduction based off 2021 actuals offset against increase to 5810 increase, concrete truck all to Street not split and attachments capitalized not based off debt discussions and prior year offset in fund 114 Based off debt discussions and prior year offset in 110 fund Offset in expense to state based off 2021 actuals Offset in revenue to state based off 2021 actuals price increase of \$13,170 on 3500 Ram for Water	t non cap, offset in other areas
DEPT 0800 - Street 080-0800-4150 080-0800-4151 080-0800-5545 080-0800-5810 FUND 110 - Special Redemp - 2016 110-0000-5626 FUND 114 - 2016 Bond Fund 114-0000-4623 DEPT 0900 - Water 500-0900-4560 FUND 510 - Water Operating Fund DEPT 0900 - Water 510-0900-5535 510-0900-5821 510-0900-5822	Saline County Treasurer Street Paving Expense Fixed Assets - Equipment Street Fund Totals Bond Xfer to Other Xfer from Other Fund Govt Bond Totals Sales Tax Revenue Sales Tax Expense	-444,000.00 350,004.00 646,424.36 -371.571.64 0.00 0.00 -260,000.00 260,000.00	-494,000.00 300,000.00 796,424.36 -371,575.64 375,000.00 -375,000.00 0.00 -315,000.00 315,000.00 133,170.00	-50,000.00 -50,000.00 -50,004.00 150,000.00 -4.00 375,000.00 -375,000.00 -375,000.00 -55,000.00 13,170.00	increased based off 2021 year end actuals increase based off 2021 ending actuals Reduction based off 2021 actuals offset against increase to 5810 increase, concrete truck all to Street not split and attachments capitalized not based off debt discussions and prior year offset in fund 114 Based off debt discussions and prior year offset in 110 fund Offset in expense to state based off 2021 actuals Offset in revenue to state based off 2021 actuals	t non cap, offset in other areas
DEPT 0800 - Street 080-0800-4150 080-0800-4151 080-0800-5545 080-0800-5545 080-0800-5810 FUND 110 - Special Redemp - 2016 110-0000-5626 FUND 114 - 2016 Bond Fund 114-0000-4623 DEPT 0900 - Water 500-0900-4560 FUND 510 - Water Operating Fund DEPT 0900 - Water 510-0900-5535 510-0900-5821 510-0900-5822 DEPT 0950 - Wastewater	Saline County Treasurer Street Paving Expense Fixed Assets - Equipment Street Fund Totals Bond Xfer to Other Xfer from Other Fund Govt Bond Totals Sales Tax Revenue Sales Tax Expense Other Equipment COE Degray Project	-444,000.00 350,004.00 646,424.36 -371.571.64 0.00 0.00 -260,000.00 120,000.00 117,000.00	-494,000.00 300,000.00 796,424.36 -371,575.64 375,000.00 -375,000.00 0.00 315,000.00 133,170.00 0.00	-50,000.00 -50,004.00 150,000.00 -4.00 375,000.00 -375,000.00 -375,000.00 -55,000.00 13,170.00 -117,000.00	increased based off 2021 year end actuals increase based off 2021 ending actuals Reduction based off 2021 actuals offset against increase to 5810 increase, concrete truck all to Street not split and attachments capitalized not based off debt discussions and prior year offset in fund 114 Based off debt discussions and prior year offset in 110 fund Offset in expense to state based off 2021 actuals Offset in revenue to state based off 2021 actuals price increase of \$13,170 on 3500 Ram for Water Finance is taking bond payments directly to the balance sheet per GAAP	t non cap, offset in other areas
DEPT 0800 - Street 080-0800-4150 080-0800-4151 080-0800-5545 080-0800-5545 080-0800-5810 FUND 110 - Special Redemp - 2016 110-0000-5626 FUND 114 - 2016 Bond Fund 114-0000-4623 DEPT 0900 - Water 500-0900-4560 FUND 510 - Water Operating Fund DEPT 0900 - Water 510-0900-5535 510-0900-5821 510-0900-5822 DEPT 0950 - Wastewater 510-0950-5541	Saline County Treasurer Street Paving Expense Fixed Assets - Equipment Street Fund Totals Bond Xfer to Other Xfer from Other Fund Govt Bond Totals Sales Tax Revenue Sales Tax Expense Other Equipment COE Degray Project Outside Contractors- I & I	-444,000.00 350,004.00 646,424.36 -371.571.64 0.00 0.00 -260,000.00 120,000.00 120,000.00 117,000.00 300,000.00	-494,000.00 300,000.00 796,424.36 -371,575.64 375,000.00 -375,000.00 -315,000.00 315,000.00 133,170.00 0.00 150,000.00	-50,000.00 -50,004.00 150,000.00 -375,000.00 -375,000.00 -375,000.00 -55,000.00 13,170.00 -117,000.00	increased based off 2021 year end actuals increase based off 2021 ending actuals Reduction based off 2021 actuals offset against increase to 5810 increase, concrete truck all to Street not split and attachments capitalized not based off debt discussions and prior year offset in fund 114 Based off debt discussions and prior year offset in 110 fund Offset in expense to state based off 2021 actuals Offset in revenue to state based off 2021 actuals Diffset in revenue to state based off 2021 actuals Price increase of \$13,170 on 3500 Ram for Water Finance is taking bond payments directly to the balance sheet per GAAP Contract Expired reduce to cover increase in other areas	
DEPT 0800 - Street 080-0800-4150 080-0800-4151 080-0800-5545 080-0800-5545 080-0800-5810 FUND 110 - Special Redemp - 2016 110-0000-5626 FUND 114 - 2016 Bond Fund 114-0000-4623 DEPT 0900 - Water 500-0900-4560 FUND 510 - Water Operating Fund DEPT 0900 - Water 510-0900-5535 510-0900-5821 510-0900-5822 DEPT 0950 - Wastewater	Saline County Treasurer Street Paving Expense Fixed Assets - Equipment Street Fund Totals Bond Xfer to Other Xfer from Other Fund Govt Bond Totals Sales Tax Revenue Sales Tax Expense Other Equipment COE Degray Project	-444,000.00 350,004.00 646,424.36 -371.571.64 0.00 0.00 -260,000.00 120,000.00 117,000.00	-494,000.00 300,000.00 796,424.36 -371,575.64 375,000.00 -375,000.00 0.00 315,000.00 133,170.00 0.00	-50,000.00 -50,004.00 150,000.00 -375,000.00 -375,000.00 -375,000.00 -55,000.00 13,170.00 -117,000.00	increased based off 2021 year end actuals increase based off 2021 ending actuals Reduction based off 2021 actuals offset against increase to 5810 increase, concrete truck all to Street not split and attachments capitalized not based off debt discussions and prior year offset in fund 114 Based off debt discussions and prior year offset in 110 fund Offset in expense to state based off 2021 actuals Offset in revenue to state based off 2021 actuals price increase of \$13,170 on 3500 Ram for Water Finance is taking bond payments directly to the balance sheet per GAAP	
DEPT 0800 - Street 080-0800-4150 080-0800-4151 080-0800-5545 080-0800-5545 080-0800-5810 FUND 110 - Special Redemp - 2016 110-0000-5626 FUND 114 - 2016 Bond Fund 114-0000-4623 DEPT 0900 - Water 500-0900-4560 FUND 510 - Water Operating Fund DEPT 0900 - Water 510-0900-5535 510-0900-5821 510-0900-5822 DEPT 0950 - Wastewater 510-0950-5541	Saline County Treasurer Street Paving Expense Fixed Assets - Equipment Street Fund Totals Bond Xfer to Other Xfer from Other Fund Govt Bond Totals Sales Tax Revenue Sales Tax Expense Other Equipment COE Degray Project Outside Contractors- I & I	-444,000.00 350,004.00 646,424.36 -371.571.64 0.00 0.00 -260,000.00 120,000.00 120,000.00 117,000.00 300,000.00	-494,000.00 300,000.00 796,424.36 -371,575.64 375,000.00 -375,000.00 -315,000.00 315,000.00 133,170.00 0.00 150,000.00	-50,000.00 -50,004.00 150,000.00 -375,000.00 -375,000.00 -375,000.00 -55,000.00 13,170.00 -117,000.00 50,000.00	increased based off 2021 year end actuals increase based off 2021 ending actuals Reduction based off 2021 actuals offset against increase to 5810 increase, concrete truck all to Street not split and attachments capitalized not based off debt discussions and prior year offset in fund 114 Based off debt discussions and prior year offset in 110 fund Offset in expense to state based off 2021 actuals Offset in revenue to state based off 2021 actuals price increase of \$13,170 on 3500 Ram for Water Finance is taking bond payments directly to the balance sheet per GAAP Contract Expired reduce to cover increase in other areas Price increases, no plate instead camera for \$3K more, added \$6.2K of uppr	

LEASE AGREEMENT

This Lease is entered into this _____ day of April, 2022 by and between the City of Bryant, Arkansas hereinafter "Lessor," and the Bryant Historical Society, hereinafter collectively referred to as "Lessee."

1. LEASED PREMISES: For and in consideration of the covenants and agreements herein entered into and subject to the terms and conditions contained herein, Lessor hereby leases to Lessee, the following described property situated in the City of Bryant, Saline County, Arkansas, to wit: The real property commonly known as 200 SW 3rd Street, Bryant, Arkansas.

2. TERM: The term of this Lease shall be for ten (10) years, commencing on May 1, 2022, and ending on April 31, 2032. After the expiration of the initial term, the term shall automatically renew itself in one (1) year increments unless within sixty (60) days of the expiration of the term either party has given written notice to the other of non-renewal. Prior to any possible eviction before renewal, the Lessor shall provide the Lessee sixty (60) days notice. The lease may be terminated at any time during the term of the contract by the agreement of both parties.

3. RENT: Lessee hereby agrees and promises to pay to Lessor the sum of One Dollar (\$1) per year, payable on the 1st day of June 2022, and for each and every year during the continuance hereof.

4. USE: The leased premises will be used by Lessee for offices and a museum; said purpose is deemed to be a public purpose. Lessee will not do or permit anything to be done which will make uninsurable the leased premises or any part thereof.

5. REPAIRS AND MAINTENANCE: Lessee shall keep the interior and exterior of all structures, including the walls and doors, wiring, plumbing and window and door glass in good repair, and shall maintain the heating and air conditioning equipment at Lessee's expense. Lessee agrees to keep the premises clean at all times. Lessee shall not be entitled to reimbursement of any improvements from the Lessor.

6. LAWN CARE AND MAINTENANCE: Lessee shall be responsible for maintenance of the lawns and grounds.

7. INSURANCE: Lessee shall maintain insurance on the leased structure. Lessee, at its option, may also carry insurance on its contents located within the leased premises and carry general liability insurance.

8. UTILITIES: Lessee will be responsible for paying all utilities it uses at the leased premises.

9. SIGNAGE: The Lessee may place signage on and around the structure.

10. IMPROVEMENTS: The Lessee is entitled to make certain improvements to the facilities. All such improvements shall first be approved in writing by the Lessor and must adhere to the Heart of Bryant Overlay District Code.:

11. BINDING EFFECT: This Lease shall inure to the benefit of and be binding upon the parties hereto, their respective successors, legal representative, heirs and assigns.

12. NOTICES: Any written notices required herein shall be made as follows: To the Lessor:

City of Bryant Office of the Mayor 210 SW 3rd Street Bryant, Arkansas 72022

To the Lessee:

Bryant Historical Society

200 SW 3rd Street Bryant, Arkansas 72022

By:

CITY OF BRYANT, ARKANSAS LESSOR

BRYANT HISTORICAL SOCIETY, LESSEE

ORDINANCE NO.2022-____

AN ORDINANCE DEFINING AND LIMITING CONDITIONS FOR OPEN BURNING WITHIN THE CITY LIMITS OF THE CITY OF BRYANT; PROVIDING FOR ENFORCEMENT; AND FOR OTHER PURPOSES

WHEREAS, the City of Bryant finds it necessary to enact an ordinance to define and limit conditions for open burning within the City of Bryant; and

WHEREAS, the City of Bryant is authorized to enact and enforce laws, ordinances, resolutions, rules, or regulations for the purpose of prohibiting burning in the open pursuant to Arkansas Code Annotated § 8-4-306 (b); and

WHEREAS, the City of Bryant has the responsibility and authority to abate fire hazards through regulatory mechanisms deemed necessary and appropriate under Arkansas Code Annotated § 8-6-1703 (d).

THEREFORE BE IT ORDAINED, BY THE CITY COUNCIL OF THE CITY OF BRYANT, ARKANSAS THAT:

Section 1. Permissible Burning

A. Vegetation Yard Waste Abatement

In accordance with Arkansas Code Annotated § 8-6-1703 (d), instances of open burning of yard waste by residents are expressly discouraged. For the purpose of open burning, "yard waste" shall be defined as grass clippings, leaves, tree limbs, and shrubbery trimmings collected by a resident or property owner from all property types recognized by the City of Bryant and located within the city limits of the City of Bryant.

1. The burning of yard waste is allowed during the following Calendar Periods:

a. <u>December 1st through March 31st</u>. Beginning at one (1) hour before sunrise March 1 and ending at two (2) hours after sunset April 30thst of each year. No burning will be allowed on weekends (defined as from 6 pm on Friday till Midnight Sunday), except on the 2nd and 4th Saturday from one (1) hour before sunrise and ending at two (2) hours after sunset; and

b. During the period beginning at one (1) hour before sunrise October 1 and ending at two (2) hours after sunset November 30th - of each year. No burning on weekends (defined as from 6 pm on Friday till Midnight Sunday), except on the 2nd and 4th Saturday from one (1) hour before sunrise on and ending at two (2) hours after sunset. c. The Bryant Fire Chief or designee may declare certain periods of time within the Calendar Periods listed above as "Smoke-Free Periods" under the following circumstances;

d. Within a one-half mile radius of an outdoor public event including, but not limited to, authorized Parades, outdoor public sporting events, outdoor public gatherings such as Fall Fest, concerts, or other outdoor public assemblies including religious, civic, and community events. The intent of this provision is to protect outdoor public gatherings from the nuisance of lingering or low lying smoke coming from yard waste fires occurring within ½ mile of the outdoor public event.

e. When an identified outdoor public event is scheduled to occur during the Calendar Period, through either permitting with the City Parks Department, Police Department, or Code Enforcement, the Fire Chief or his designee may declare a Smoke Free Period for the duration of that scheduled event and within the ½ mile radius surrounding that event. When an event is scheduled, and a determination is made to make the surrounding area "Smoke-Free," the Fire Chief shall take reasonable steps to provide 48 hours advance notice on the City of Bryant website and through Notify Me.

f. In the event of a yard waste fire occurring during the Calendar Period within a ¹/₂ mile radius of an outdoor public event, and the smoke from that yard waste fire lingers or remains low lying within the immediate area of the outdoor public event, then the Fire Chief or his designee may require the extinguishment of any yard waste fire for the remainder of the outdoor event so affected by the low lying or lingering smoke.

2. Open burning of residential yard waste shall not be allowed unless the following conditions are met;

a. Yard waste materials to be burned located on parcels of less than one (1) acre shall be placed in a pile no larger than five feet in diameter and two feet in height. <u>Pile(s) shall be no less than 10 feet from any structure or property line</u>. No more than two piles may be burned at any given time by an individual resident or property owner. On parcels of more than 1 acre, the number of piles will not be restricted.

Yard waste materials to be burned located on parcels of more than one (1) acre shall be placed in a pile no larger than six feet in diameter and three feet in height. The number of piles to be burned will not be restricted but must adhere to conditions d, e, and f. . Land Parcels of 2 acres or more are exempt from the prescribed Calendar Periods and pile size restrictions of Article 3.b. Although these parcels may burn yearround, they must comply with conditions of Section 1(A)(3), articles d, e, and f of this Ordinance.

a. Burning must be at least twenty feet from any structure, any material composed in whole or part of combustible or flammable material, any property line, or utility lines or facilities. b. The fire must be attended at all times. The person attending the fire must have an adequate water supply charged hose (i.e., the hose must be connected to a working faucet and the water must be on and pressurized within the hose) and/or sufficient water supply or other suitable means available to completely extinguish the fire in the event that fire spread happens to occur.

c. Burning shall not commence until one (1) hour before sunrise and shall be completely extinguished by two (2) hours after sunset.

d. For purposes of determining Land Parcel size, the Bryant Fire Chief or his designee shall use the Saline County Parcel Records accessible through <u>www.efsedge.com/saline</u>.

B. Burn Bans may be issued under the following circumstances.

- a. Atmospheric conditions that prevent smoke from rising freely.
- b. When excessively dry conditions exist.

c. Sustained winds greater than fifteen (15) mph or 13.0 Knots as measured by Saline County Automated Weather Observation System (AWOS) available at phone number 501-847-3883.

d. Frequent peak wind gusts greater than twenty-five (25) mph or 21.7 Knots as measured by Saline County Automated Weather Observation System (AWOS) available at phone number 501-847-3883.

- 1. Burn Bans may be issued by:
 - a. Governor
 - b. County Judge
 - c. Bryant Fire Chief or designee

C. Development, Construction or Site Improvement Burning

Open burning of trees, limbs, or vegetation removed during the process of site preparation for construction or site improvement shall not be allowed unless the following conditions are met:

a. The burning is to occur at least 20 feet from all property lines encompassing the parcel.

b. All surface vegetation must be removed from all surface areas adjacent to the burning materials for a distance of no less than 20 feet in all directions.

c. Approved materials to be burned may <u>shall</u> be placed in a pile(<u>s</u>) no larger than 20 25 feet in diameter and 10 feet in height. No more than one pile per acre on the site may be burned at any given time by an individual resident, property owner, contractor, or developer up to 10 acres. For sites over 10 acres, the number and arrangement of piles must be approved by the <u>a</u> Fire Chief or his designee <u>Department representative</u>.

d. The fire must be checked periodically by a responsible person. The person tending the fire must have sufficient extinguishment equipment shall be on site (tractor with a blade, water truck, dozer, etc.) and available to completely extinguish/contain the fire in the event that fire spread occurs. Periodically means that a responsible person is sufficiently present to prevent the spread of the controlled fire allowed by this subsection. If the fire spreads outside the area of identified and made available for burning under this subsection, then it is prima facie evidence that the fire was not being checked periodically, and the landowner, contractor, and/or resident are subject to Sections 2 and 3 of this Ordinance.

e. The parcel of real estate must be <u>at least</u> no less than five (5) two (2) acres in size.

f. The burning is to occur at least 100 feet from all property lines encompassing the parcel. This distance will be 200 feet for parcels over 10 acres.

g. A device must be used to expedite and assist burning, such as a trench burner, air destructor, burn fan, etc., for all burning.

h. Notification must be given to the Bryant Fire Department at least twenty-four hours prior to the intended burning of said trees, limbs, or vegetation, by notifying the City of Bryant Public Safety Dispatch at 501-943-08654.

i. A Commercial Burning Permit must be obtained prior to burning from the City of Bryant Code Enforcement office. The permit will be good for a $\frac{15}{20}$ calendar day period, and the fee will be \$150.

D. Agricultural Burning

Open burning in the course of agricultural operations (farming) shall not be allowed unless the following conditions are met:

a. The perimeter of the parcel to be burned is tilled, disked, or plowed in order to remove vegetation from the ground surface. Vegetation removal must be no less than 10 feet in width.

b. The fire must be attended at all times.

c. Burning shall not commence before sunrise and shall not extend beyond sunset.

E. Other Allowed Burning

The following types of burning activities are permitted according to the circumstances listed herein:

a. Fires of a controlled and manageable nature that are used in the course of food preparation that incorporates the use of barbecue equipment, outdoor fireplaces, cooking grills, or cooking pits specifically designed and created for the preparation of food.

b. Burning associated with road construction or right-of-way clearing operations. Any road construction or right-of-way clearing type of burning, the contractor or property owner must give notice to the Bryant Fire Department. Notification must be given to the Bryant Fire Department at least twenty-four hours prior to the intended burning of said trees, limbs, or vegetation, by notifying the City of Bryant Public Safety Dispatch at 501-943-0865.

c. Fires allowed by the Bryant Fire Department for the purpose of weed abatement, prevention and/or elimination of fire hazards, and burning of storm debris following a disaster (City, County, State, Federal), as declared by an appropriate governmental authority, with burning of such debris at the sole discretion of the Fire Chief or his designee depending on weather, safety, and environmental concerns.

d. Instruction of fire department employees in methods of firefighting or for civil defense instruction, and under the direct supervision of the Bryant Fire Department or authorized fire training instructor.

e. Fires that are associated with ceremonial (bonfire) or recreational purposes (Grills, Smokers, fireplaces, fire rings, or fire pits) purposes.

- The location of ceremonial fires shall be a minimum of 50 feet from a structure or combustible material. Approved materials to be burned shall be placed in a pile no larger than 15 feet in diameter and 10 feet in height. No more than one pile may be burned at any given time by an individual resident or property owner. Only the burning of dry and seasoned wood is permitted. The Bryant Fire Department shall inspect and approve the burn site. No permit is required.
- The location of recreational fires shall be a minimum of 15 10 feet from a structure or combustible material. Approved materials to be burned shall be placed in a pile no larger than three feet in diameter and two feet in height. Only the burning of dry and seasoned wood is permitted. No permit is required.

Section 2. Prohibited Acts of Burning

The following open burning practices shall be prohibited within the corporate boundaries of the City of Bryant, Arkansas;

a. Open burning of trash, garbage, and/or rubbish by any resident or business for the purpose of incineration.

b. Open burning of construction waste of any kind on the premises of a construction site. <u>Small warming fires are allowed in an approved container utilizing dry and seasoned wood only.</u>

c. Open burning of materials resulting from remodeling, dismantling, and/or demolition of structures or buildings.

d. Open <u>burning of trees, limbs, and</u> vegetation clippings generated by, or resulting from, commercial activities or establishments that provide lawn maintenance and/or grounds care services through the course of normal business activities.

e. Open burning in any right-of-way (ditches, alleys, street, etc.)

f. Any burning activity when an appropriate governmental agency or executive institutes a burn ban as listed above.

g. Any burning that is in violation of the requirements listed within this Ordinance.

Section 3. Violations and Enforcement

a. An offender shall be issued a warning citation for the first violation of any provision of this ordnance unless circumstances warrant more severe enforcement action as determined by the City of Bryant Fire Chief or City of Bryant Police Chief.

b. Any person convicted of a second violation of a provision of the Ordinance shall be fined the sum of one hundred dollars (\$100.00) plus court cost.

c. Any person convicted of a third violation of a provision of this Ordinance within a five (5) year period shall be fined the sum of two hundred fifty dollars (\$250.00) plus court cost, and be ineligible to conduct any open burning of any type within the city boundaries of Bryant. Citations may be issued by the Bryant Police Department or authorized Fire Department personnel, who have law enforcement authority.

Section 4. Repealer Clause

All ordinances or resolutions or any parts thereof in conflict with the hereinabove are repealed to the extent of the conflict.

Section 5. Severability Clause

If any provision of this ordinance or the application thereof to any person or circumstance is held invalid, such invalidity shall not affect other provisions or applications of the ordinance which can be given effect without the invalid provision or application, and to this end, the provisions of this ordinance are declared to be severable. PASSED AND APPROVED this the _____ day of _____, 20____.

Allen Scott, Mayor

ATTEST:

Sue Ashcraft, City Clerk

2022 City of Bryant Inventory and Acquisition Manager - PW Job Description

Exempt:	No
Department:	Public Works
Reports To:	Public Works Director
Location:	
Date Prepared:	November 05, 2009
Date Revised:	March 10, 2022
Safety Sensitive:	No

GENERAL DESCRIPTION OF POSITION

The Public Works Inventory and Acquisition Manager is responsible for solicitation of bids for materials, equipment and services; maintaining a high level of inventory accuracy and integrity within the facility. This role will serve to maximize space utilization; will also monitor inventory levels and product movement and maintain defined minimum and maximum quantities on hand. The Inventory and Acquisition Manager will also be responsible for ensuring efficient order fulfillment as well as contributing to a safe and orderly working environment. The incumbent is responsible for completing reports that are essential to properly managing inventory. Incumbent must also balance inventory with reports to the ledger and control totals, and monitor discrepancies or problems with deliveries. Must work with other department managers for development of performance specifications for successful bidding.

ESSENTIAL DUTIES AND RESPONSIBILITIES

- 1. Prepare reconciliation reports.
- 2. Maintain product identification and location program.
- 3. Manage facility inventory.
- 4. Manage the Public Works ordering and purchasing procedures.
- 5. Create and send purchasing orders.
- 6. Monitor purchases through the delivery process.
- 7. Monitor and control inventory integrity.
- 8. Research inventory discrepancies and make necessary corrections.
- 9. Oversee physical inventories/cycle counts/random or receipt audits/reconciliations.
- 10. Resolve inventory problems in a timely manner.
- 11. Document and control aged & damaged product.
- 12. Ensure all labeling requirements are met in a timely manner.

13. Maintain Inventory Accuracy Metrics and associated reports for management.

14. Develop and write performance specifications.

15. Perform any other related duties as required or assigned.

QUALIFICATIONS

To perform this job successfully, an individual must be able to perform each essential duty mentioned satisfactorily. The requirements listed below are representative of the knowledge, skill, and/or ability required.

EDUCATION AND EXPERIENCE

Knowledge of a specialized field (however acquired), such as basic accounting, computer, etc. Equivalent of four years in high school, plus night, trade extension, or correspondence school specialized training, equal to two years of college, plus 4 years related experience and/or training, and 19 to 23 months related management experience, or equivalent combination of education and experience.

COMMUNICATION SKILLS

Ability to write reports, business correspondence, and policy/procedure manuals; ability to effectively present information and respond to questions from groups of managers, clients, customers, and the general public.

MATHEMATICAL SKILLS

Ability to calculate figures and amounts such as discounts, interest, commissions, proportions, percentages, area, circumference, and volume. Ability to apply concepts such as fractions, ratios, and proportions to practical situations.

CRITICAL THINKING SKILLS

Ability to solve practical problems and deal with a variety of known variables in situations where only limited standardization exists. Ability to interpret a variety of instructions furnished in written, oral, or diagram formats.

REQUIRED CERTIFICATES, LICENSES, REGISTRATIONS

Arkansas Drivers License Proficient in Microsoft Excel 2 years of similar purchasing experience

PREFERRED CERTIFICATES, LICENSES, REGISTRATIONS

Microsoft Office Familiar with Public Works construction projects, equipment and materials

SOFTWARE SKILLS REQUIRED

Mastery: Spreadsheet Advanced: Alphanumeric Data Entry Intermediate: 10-Key, Accounting, Contact Management, Database, Presentation/PowerPoint, Word Processing/Typing Basic: Payroll Systems

INITIATIVE AND INGENUITY SUPERVISION RECEIVED

Under direction where a definite objective is set up and the employee plans and arranges own work, referring only unusual cases to supervisor.

PLANNING

Considerable responsibility with regard to general assignments in planning time, method, manner, and/or sequence of performance of own work; may also occasionally assist in the planning of work assignments performed by others within a limited area of operation.

DECISION MAKING

Performs work operations which permit frequent opportunity for decision-making of minor importance and also frequent opportunity for decision-making of major importance, either of which would affect the work operations of small organizational component and the organization's clientele.

MENTAL DEMAND

Close mental demand. Operations requiring close and continuous attention for control of operations. Operations requiring intermittent direct thinking to determine or select the most applicable way of handling situations regarding the organization's administration and operations; also to determine or select material and equipment where highly variable sequences are involved.

ANALYTICAL ABILITY / PROBLEM SOLVING

Directed. Supervisory and/or professional skills using structured practices or policies and directed as to execution and review. Interpolation of learned things in moderately varied situations where reasoning and decision-making are essential.

RESPONSIBILITY FOR WORK OF OTHERS

Responsibility for work of others: Not indicated.

RESPONSIBILITY FOR FUNDS, PROPERTY and EQUIPMENT

Occasionally responsible for organization's property where carelessness, error, or misappropriation would result in moderate damage or moderate monetary loss to the organization. The total value for the above would range from \$150,000 to \$1,000,000.

ACCURACY

Probable errors would normally not be detected in succeeding operations and could possibly affect organization-patron relationship, involve re-work, or additional expenditures in order to properly resolve the error. The possibility of such errors would occur quite frequently in performance of the job. May also cause inaccuracies or incomplete information that would be used in other segments of the organization as a basis for making subsequent decisions, plans, or actions.

ACCOUNTABILITY

FREEDOM TO ACT

Generally controlled. General processes covered by established policies and standards with supervisory oversight.

ANNUAL MONETARY IMPACT

The amount of annual dollars generated based on the job's essential duties / responsibilities. Examples would include direct dollar generation, departmental budget, proper handling of organization funds, expense control, savings from new techniques or reduction in manpower.

Small. Job creates a monetary impact for the organization from \$100,000 to \$1mm.

IMPACT ON END RESULTS

Moderate impact. Job has a definite impact on the organization's end results. Participates with others in taking action for a department and/or total organization.

PUBLIC CONTACT

Regular contacts with patrons, either within the office or in the field. May also involve occasional selfinitiated contacts to patrons. Lack of tact and judgment may result in a limited type of problem for the organization.

EMPLOYEE CONTACT

Contacts of considerable importance within the department or office, such as those required in coordination of effort, or frequent contacts with other departments or offices, generally in normal course of performing duties. Requires tact in discussing problems and presenting data and making recommendations, but responsibility for action and decision reverts to others.

USE OF MACHINES, EQUIPMENT AND/OR COMPUTERS

Regular personal computer support, technical help, and/or basic software support, database analysis, level I technician, project coordination, installation and help desk.

WORKING CONDITIONS

Somewhat disagreeable working conditions. Continuously exposed to one or two elements such as noise, intermittent standing, walking, pushing, carrying, or lifting. May involve some travel and/or work is at times, in the evening or during the night hours.

ENVIRONMENTAL CONDITIONS

The following work environment characteristics described here are representative of those an employee encounters while performing essential functions of this job. Reasonable accommodations may be made to enable individuals with disabilities to perform the essential functions.

While performing the functions of this job, the employee is frequently exposed to toxic or caustic chemicals; and occasionally exposed to work near moving mechanical parts, work in high, precarious places, fumes or airborne particles, outdoor weather conditions, wet or humid conditions, extreme cold, risk of electrical shock. The noise level in the work environment is usually moderate.

PHYSICAL ACTIVITIES

The following physical activities described here are representative of those that must be met by an employee to successfully perform the essential functions of this job. Reasonable accommodations may be made to enable individuals with disabilities to perform the essential functions and expectations.

Moderate diversity, moderately physical. Work activities which allow for a moderate amount of diversity in the performance of tasks which requires somewhat diversified physical demands of the employee.

While performing the functions of this job, the employee is continuously required to talk or hear; regularly required to stand, walk, sit, use hands to finger, handle, or feel; frequently required to reach with hands and arms, climb or balance, stoop, kneel, crouch, or crawl. The employee must occasionally lift and/or move up to 100 pounds; frequently lift and/or move up to 25 pounds; regularly lift and/or move up to 10 pounds. Specific vision abilities required by this job include close vision; distance vision; color vision; peripheral vision; and depth perception.

ADDITIONAL INFORMATION

Ability to utilize both internal and external resources to obtain information and data necessary to carry

out routine assignments and special projects. Must have ability to establish and maintain effective working relationships with management and staff.

JOB DESCRIPTION ACKNOWLEDGEMENT

I acknowledge that I have read the Job Description for this position and understand the requirements, responsibilities, and duties therein. I have reviewed this Job Description with my supervisor and can perform the essential functions of the position. I have discussed any questions I may have had about this Job Description prior to signing this form.

Printed Employee Name	
Employee Signature	Date:
Supervisor Signature	Date:
2022 City of Bryant Job Description for Inventory and Acquisition Manager - PW	Printed 4/13/2022 4:05:40 PM DBCompensation System - www.dbsquared.com

RESOLUTION NO. 2022 -

RESOLUTION REGARDING AN UPDATED POSITION DESCRIPTION AND COMPENSATION PLAN FOR A PUBLIC WORKS INVENTORY AND ACQUISITION MANAGER FOR THE CITY OF BRYANT

WHEREAS, The City Council of the City of Bryant desires to adopt the position description and compensation plan for said position;

NOW THEREFORE, BE IT RESOLVED BY THE CITY COUNCIL OF THE CITY OF BRYANT, ARKANSAS THAT:

Section 1. The City Council of the City of Bryant hereby adopts the attached position description for the position of Inventory and Acquisition Manager.

Section 2. The salary range for the Inventory and Acquisition Manager position shall fall within the range suggested by the most recently adopted JESAP study. The current JESAP study suggests the following updated salary range for the position:

Minimum	Midpoint	Maximum
\$41,449	\$51,811	\$62,173

PASSED AND APPROVED this	day of	·, 2022.
--------------------------	--------	----------

APPROVED:

Allen E. Scott, Mayor

ATTEST:

Mark Smith, City Clerk

RESOLUTION NO. 2022 -

RESOLUTION REGARDING A NEW POSITION DESCRIPTION AND COMPENSATION PLAN FOR A WATER FIELD SUPERVISOR FOR THE CITY OF BRYANT

WHEREAS, The City Council of the City of Bryant desires to adopt the position description and compensation plan for said position;

NOW THEREFORE, BE IT RESOLVED BY THE CITY COUNCIL OF THE CITY OF BRYANT, ARKANSAS THAT:

Section 1. The City Council of the City of Bryant hereby adopts the attached position description for the position of Water Field Supervisor.

Section 2. The salary range for the Water Field Supervisor position shall fall within the range suggested by the most recently adopted JESAP study. The current JESAP study suggests the following updated salary range for the position:

Minimum	Midpoint	Maximum
\$54,978	\$68,722	\$82,467

PASSED AND APPROVED this	day of	, 2022.
--------------------------	--------	---------

APPROVED:

Allen E. Scott, Mayor

ATTEST:

Mark Smith, City Clerk

2022 City of Bryant Water Field Supervisor - proposed 2022 Job Description

Job Code:	8000
Exempt:	No
Department:	Water Distribution
Reports To:	Water Superintendent
Location:	Wastewater Department
Date Prepared:	March 08, 2012
Date Revised:	March 14, 2022
Safety Sensitive:	This position is designated as safety/security sensitive and is subject to pre-
employment, reasonable	e suspicion and random drug and alcohol screening.

GENERAL DESCRIPTION OF POSITION

Responsible for installation, maintenance, repair, expansion, replacement and relocation of water distribution system in the field. Maintain accurate records and reports on a daily basis. Other duties may be assigned

ESSENTIAL DUTIES AND RESPONSIBILITIES

1. Assists in planning methods and sequences of operations to facilitate additions, deletions and replacements/modifications to the water distribution.

2. Directs the activities of a small team of personnel within the water distribution team who oversee installation, maintenance, and repair.

3. Works closely with Water Superintendent to schedule work and coordinate projects.

4. Investigates any illegal use of services.

5. Provides assistance to Water Superintendent in managing special projects related to water distribution (new businesses, subdivisions, schools, and apartment complexes), upgrades to transmission lines.

6. Performs operations of heavy equipment such as backhoes, excavator, dump trucks, bulldozer, skid steer and associated attachments etc. as needed.

7. Obtains additional equipment and materials needed to complete water distribution system.

8. Provides technical assistance with other City departments (Fire, Parks, Street) on matters pertaining to water standards and maintenance and ensure compliance with Federal, State, and Local standards.

9. Verifies location of various systems in the City's water distribution infrastructure for future mapping, repair and maintenance requirements.

- 10. Regular and punctual attendance.
- 11. Ability to work overtime.
- 12. Operate specialized equipment for water distribution system.

13. Perform any other related duties as required or assigned.

QUALIFICATIONS

To perform this job successfully, an individual must be able to perform each essential duty mentioned satisfactorily. The requirements listed below are representative of the knowledge, skill, and/or ability required.

EDUCATION AND EXPERIENCE

Broad knowledge of such fields as accounting, marketing, business administration, finance, etc. Equivalent to a four year college degree, plus 6 years related experience and/or training, and 5 years related management experience, or equivalent combination of education and experience.

COMMUNICATION SKILLS

Ability to effectively communicate information and respond to questions in person-to-person and small group situations with customers, clients, general public and other employees of the organization. ability to read, analyze, and understand general business/company related articles and professional journals; ability to speak effectively before groups of customers or employees. ability to write reports, business correspondence, and policy/procedure manuals; ability to effectively present information and respond to questions from groups of managers, clients, customers, and the general public.

MATHEMATICAL SKILLS

Ability to work with mathematical concepts such as probability and statistical inference, and fundamentals of plane, algebra, solid geometry and trigonometry.

CRITICAL THINKING SKILLS

Ability to solve practical problems and deal with a variety of known variables in situations where only limited standardization exists. Ability to interpret a variety of instructions furnished in written, oral, or diagram formats.

REQUIRED CERTIFICATES, LICENSES, REGISTRATIONS

Required to obtain Water Distribution 1 license as directed by the department head. Valid Class B CDL drivers license recognized by the State of Arkansas

PREFERRED CERTIFICATES, LICENSES, REGISTRATIONS

Class A CDL Knowledge in and ability to operate specialized water equipment such as "mole machine" and fittings.

SOFTWARE SKILLS REQUIRED

Intermediate: Database, Spreadsheet

Basic: 10-Key, Accounting, Alphanumeric Data Entry, Contact Management, Human Resources Systems, Payroll Systems, Presentation/PowerPoint, Word Processing/Typing

INITIATIVE AND INGENUITY

SUPERVISION RECEIVED

Under direction where a definite objective is set up and the employee plans and arranges own work, referring only unusual cases to supervisor.

PLANNING

Considerable responsibility with regard to general assignments in planning time, method, manner, and/or sequence of performance of own work, in addition, the work operations of a group of

employees, all performing basically the same type of work.

DECISION MAKING

Performs work operations which permit frequent opportunity for decision-making of major importance which would have considerable effect on the final attainment of multiple major activities and the organization's projects of a large organization component and organization's clientele.

MENTAL DEMAND

Intense mental demand. Operations requiring sustained directed thinking to analyze, solve, or plan highly variable, administrative, professional, or technical tasks involving complex problems or mechanisms.

ANALYTICAL ABILITY / PROBLEM SOLVING

Moderately directed. Activities covered by wide-ranging policies and courses of action, and generally directed as to execution and review. High order of analytical, interpretative, and/or constructive thinking in varied situations.

RESPONSIBILITY FOR WORK OF OTHERS

Carries out supervisory responsibilities in accordance with the organization's policies and applicable laws. Responsibilities may include but not limited to interviewing, hiring and training employees; planning, assigning and directing work; appraising performance, rewarding and disciplining employees; addressing complaints and resolving problems.

Supervises a small group (3-7) of employees, usually of lower classifications. Assigns and checks work; assists and instructs as required and performs same work as those supervised, or closely related work, a portion of the time. Content of the work supervised is of non-technical nature, but presents numerous situations to which policies and precedents must be interpreted and applied.

Supervises the following departments:

RESPONSIBILITY FOR FUNDS, PROPERTY and EQUIPMENT

Regularly responsible for funds, building premises, inventory, or other property owned, controlled, or leased by the organization and, in addition, may have temporary custody and responsibility of patron property, which through carelessness, error, loss, theft, misappropriation, or similar action would result in very important monetary losses to the organization. The total value for the above would range from \$1,000,000 to \$10,000,000.

ACCURACY

Probable errors would normally not be detected in succeeding operations and could possibly affect organization-patron relationship, involve re-work, or additional expenditures in order to properly resolve the error. The possibility of such errors would occur quite frequently in performance of the job. May also cause inaccuracies or incomplete information that would be used in other segments of the organization as a basis for making subsequent decisions, plans, or actions.

ACCOUNTABILITY

FREEDOM TO ACT

Moderately directed. Freedom to act is given by upper level management guided by general policies and objectives that are reviewed by top management.

ANNUAL MONETARY IMPACT

The amount of annual dollars generated based on the job's essential duties / responsibilities. Examples would include direct dollar generation, departmental budget, proper handling of organization funds, expense control, savings from new techniques or reduction in manpower.

Medium. Job creates a monetary impact for the organization from \$1mm to \$10mm.

IMPACT ON END RESULTS

Major impact. Job has a considerable impact on the organization's end results. A high level of accountability to generate, manage, and/or control funds within a department and/or total organization.

PUBLIC CONTACT

Regular contacts with patrons, either within the office or in the field. May also involve occasional selfinitiated contacts to patrons. Lack of tact and judgment may result in a limited type of problem for the organization.

EMPLOYEE CONTACT

Continuous contacts frequently involving difficult negotiations which require a well-developed sense of strategy and timing. Involves contacts with senior level internal officials.

USE OF MACHINES, EQUIPMENT AND/OR COMPUTERS

Regular use of highly complex machines and equipment; specialized or advanced software programs.

WORKING CONDITIONS

Outside or inside working environment, wherein there are potential hazardous working conditions and life-threatening situations exist (fire, chemicals, electrical sources, heights, dangerous people, etc.) part of the time.

ENVIRONMENTAL CONDITIONS

The following work environment characteristics described here are representative of those an employee encounters while performing essential functions of this job. Reasonable accommodations may be made to enable individuals with disabilities to perform the essential functions.

While performing the functions of this job, the employee is regularly exposed to work near moving mechanical parts, toxic or caustic chemicals, outdoor weather conditions, vibration; frequently exposed to fumes or airborne particles, wet or humid conditions, extreme heat; and occasionally exposed to work in high, precarious places, risk of electrical shock. The noise level in the work environment is usually very loud.

PHYSICAL ACTIVITIES

The following physical activities described here are representative of those that must be met by an employee to successfully perform the essential functions of this job. Reasonable accommodations may be made to enable individuals with disabilities to perform the essential functions and expectations.

Moderate diversity, moderately physical. Work activities which allow for a moderate amount of diversity in the performance of tasks which requires somewhat diversified physical demands of the employee.

While performing the functions of this job, the employee is regularly required to stand, walk, sit, use hands to finger, handle, or feel, reach with hands and arms, climb or balance, stoop, kneel, crouch, or crawl, talk or hear, taste or s. The employee must occasionally lift and/or move more than 100 pounds;

regularly lift and/or move up to 100 pounds. Specific vision abilities required by this job include close vision; distance vision; color vision; peripheral vision; depth perception; and ability to adjust focus.

ADDITIONAL INFORMATION

Not indicated.

JOB DESCRIPTION ACKNOWLEDGEMENT

I acknowledge that I have read the Job Description for this position and understand the requirements, responsibilities, and duties therein. I have reviewed this Job Description with my supervisor and can perform the essential functions of the position. I have discussed any questions I may have had about this Job Description prior to signing this form.

Printed Employee Name

Employee Signature

Date:

Supervisor Signature

Date:

Date:

Date:

Printed 4/13/2022 4:00:57 PM

DBCompensation System - www.dbsguared.com

AN ORDINANCE TO WAIVE THE COMPETITIVE BIDDING PROCESS FOR ROAD BORE AND PIPING SERVICES TO RECONNECT WATER MAIN AT HILL FARM AND REYNOLDS (H183) ROADS

WHEREAS, the City of Bryant has an immediate need for the rerouting water main at Reynolds and Hill Farm Roads, and

WHEREAS, time is of the essence to return a water main to previous operating conditions and it is not feasible or practical to advertise for bids at this time, and

WHEREAS, proposals were received from three different companies ranging from \$118,761 to \$187,770 and

WHEREAS, J.R. Fox Inc gave the lowest proposal and has provided previously favorable services to the city and are prepared to mobilize immediately,

NOW, THEREFORE, BE IT ORDAINED BY THE CITY COUNCIL OF THE CITY OF BRYANT, SALINE COUNTY, ARKANSAS:

Section 1. Pursuant to Arkansas Code Annotated Section 14-58-303, the City of Bryant City Council makes the finding that exceptional circumstances exist and the bidding process is hereby deemed not feasible or practical.

Section 2. The City Council waives competitive bidding relating to rerouting a water main to Hill Farm road under Reynolds (H183) Road. The City of Bryant City Council has determined that it is necessary to waive competitive bidding. The Mayor is authorized to execute all contracts necessary to complete the project. The total estimated cost of the project, including estimated cost of the project, including taxes and insurance is \$118,761.00.

Section 3. The Mayor is authorized to execute all contracts necessary to complete the project. The total estimated cost of the project, including estimated cost of the project, including taxes and insurance is \$118,761.00.

Section 4. The Mayor is authorized to execute all contracts to secure the contracted services to the amount contained in this ordinance. The Contract is with JR Fox Inc, P.O. Box 7382, Little Rock, AR 72217. In addition, the Mayor and the City Attorney are authorized to finalize all negotiations relating to execute the contract.

Section 5. If, for any reason, any portion of this ordinance is held to be invalid, such invalidity shall in no way affect the remaining portions thereof, which are valid, but such valid portions shall be and remain in full force and effect.

Section 6. All ordinances or parts of ordinances in conflict herewith are hereby repealed.

Section 7. Emergency Enactment: Whereas this is an exceptional situation and the immediate need to return the water main infrastructure to previous operating conditions and to facilitate the work of the Personnel the City of Bryant and Citizens of the City of Bryant, Saline County, Arkansas, an Emergency is Declared; and this Ordinance shall be effective from and after its date of passage.

PASSED AND APPROVED this _____day of April, 2022

Allen E. Scott, Mayor

ATTEST:

Mark Smith, City Clerk

DOCUMENT 004000

BID FORM

Date: 3/30/2022 J.R. Fox Company, Re. **PROPOSAL** of

(hereinafter called "Bidder"), organized and existing under the laws of the State of ARkunsts

Doing business as *

*Insert "a Corporation", "a Partnership", or "an Individual", as applicable

To the **CITY OF BRYANT, ARKANSAS**, (hereinafter called "Owner"):

Bidder hereby proposes to perform all Work for the construction of KATRINA DRIVE AND REYNOLDS ROAD WATER LINE EXTENSION, in strict accordance with the Contract Documents, within the time set forth therein, and at the prices stated below.

By submission of this Bid, each Bidder certifies, and in the case of a joint Bid, each party thereto certifies as to its own organization, that this Bid has been arrived at independently, without consultation, communication, or agreement as to any matter relating to this Bid with any other Bidder or with any competitor.

Bidder, having examined the Drawings and Specifications with related documents and the site of the proposed work and being familiar with the conditions surrounding the construction of the proposed project, the legal requirements (Federal, State, and Local Laws, Ordinances, Rules and Regulations), and availability of materials and labor, hereby proposes to furnish all materials, labor equipment, and supplies to construct the Project in full accordance with the Contract Documents for the Prices stated herein below. The prices are to cover all expenses incurred in performing the Work of the several kinds called for in the Contract Documents, of which this Proposal is a part.

Bidder hereby agrees to perform all the Work described in the Specifications, called for in the Contract Documents, and shown on the Drawings for the following Prices:

Item	Description	Unit Price*	Total for Item
1.	8" C900 (DR 25, 165 PSI) PVC Water Line 185 I.f.	\$ <u>117.00</u> per l.f.	\$ 21,645,00
2.	8" C900 Restrained Joint Water Line 186 I.f.	\$per l.f.	\$ <u>17,670.00</u>
3.	16" Bore and Steel Encasement 150 I.f.	\$_295, [∞] per l.f.	\$ 44,250.00
4.	Fire Hydrant Assembly 1 each	\$ <u>7392.</u> each	\$_7392.**
5.	8" MJ Gate Valve 1 each	\$ <u>2551.</u> each	\$ 2551,00
6.	8" Tapping Sleeve and Valve 2 each	\$ <u>5011.∞</u> each	\$ 10,022.00
7.	Cut and Cap Existing Water Line 2 each	\$ <u>2142.</u> each	\$ 4284.00
8.	Asphalt/Concrete Surface Replacement 20 s.y.	\$per s.y.	\$ 2160.00
9.	Acceptance Testing Lump Sum	Lump Sum	\$ 1407.00
10.	Traffic Control Lump Sum	Lump Sum	\$ 644.00
11.	Seeding, Sodding and Final Cleanup Lump Sum	Lump Sum	\$ <u>3653.99</u>

2154 – Katrina Dr. & Reynolds Rd Ext Bryant, Arkansas

004000-2

Bid Form March 21, 2022

	TOTAL BID	\$	118,761.00	
13.	Trench and Excavation Safety Lump Sum	Lump Sum	\$ 1787.00	
12.	Storm Water Pollution Prevention and Siltation Control Lump Sum	Lump Sum	\$ 1296.00	

The above-stated Total Bid shall include all labor, materials, equipment, overhead, profit, insurance, taxes, and incidentals to cover the cost of the finished work of the various kinds called for to complete the Project in a manner in full accordance with the Specifications and Contract Documents; so as to be fully acceptable to the Owner.

Respectfully Submitted,

Bidder:

J.R. Fox Company, The.
Signature:
\neq
Printed Name:
Joseph R. Fox
Title: Priesident
Title: Thes dent
Address:
P.O. Box 7382
Little Rock, AR 72217

2154 – Katrina Dr. & Reynolds Rd Ext Bryant, Arkansas

004000-3

Bid Form March 21, 2022 Telephone Number:

501-9445240

Fax Number:

Arkansas Contractor's License Number:

01444/0322

Seal (If Bidder is a Corporation)

Redstone Construction Group, Inc. 505 West Dixon Road Little Rock, Arkansas 72206 501-374-1557 WATS 1-800-264-1557 FAX 501-374-8314 www.redstone-cg.com



То:	City Of Bryant	Contact:	Ted Taylor	
Address:	210 SW 3rd St.	Phone:	501-847-1664	
	Bryant, AR 72022	Fax:	n/a	
Project Name:	Bryant Waterline Extension	Bid Number:		
Project Location:	Katrina Drive And S Reynolds, Bryant, AR	Bid Date:	4/20/2022	
We at Redstone Construction Group, Inc. are pleased to submit the following proposal.				

Line # Item #	Item Description	Estimated Quantity	Unit	Unit Price	Total Price
1	8" C900 Waterline	185.00	LF	\$128.00	\$23,680.00
2	8" C900 Restrained Joint Waterline	186.00	LF	\$135.00	\$25,110.00
3	16" Bore And Steel Encasement	150.00	LF	\$375.00	\$56,250.00
4	Fire Hydrant	1.00	EACH	\$7,450.00	\$7,450.00
5	8" MJ Gate Valve	1.00	EACH	\$4,500.00	\$4,500.00
6	8" Tapping Sleeve And Valve	2.00	EACH	\$5,250.00	\$10,500.00
7	Cut And Cap Existing Waterline	2.00	EACH	\$8,750.00	\$17,500.00
8	Asphalt / Concrete Repair	20.00	SY	\$390.00	\$7,800.00
9	Acceptance Testing	1.00	LS	\$7,500.00	\$7,500.00
10	Traffic Control	1.00	LS	\$6,300.00	\$6,300.00
11	Seeding, Sodding, Cleanup	1.00	LS	\$7,000.00	\$7,000.00
12	SWPPP	1.00	LS	\$4,900.00	\$4,900.00
13	Trench Safety	1.00	LS	\$9,280.00	\$9,280.00
		То	tal Price fo	r above Items:	\$187,770.00

Total Bid Price: \$187,770.00

Notes:

- If you have any questions call Kurt Cosse at (501)374-1557 or (501) 539-8075.
- Our Quote is based on Civil Drawings unless otherwise specified.
- Trench Rock is not included.
- All Redstone work is backed by the industry standard one year warranty

Payment Terms:

We propose to furnish all material and labor to complete the job in a professional manner. Payment is to be made upon completion unless other arrangements are specified in writing.

Periodic requests for payment will be made as the work progresses and invoiced at the above listed prices including any additional work approved by the owner or owner representative of this project. All payments will be due within 10 business days from receipt of request for payment from . Any outstanding balance due RedStone Construction Group will be charged interest at the highest rate allowed under Arkansas law. If you use a credit card to pay for services provided by Redstone Construction any credit card charges will be added to your bill and these costs will be subject to same terms listed above unless other arrangements have been made in writing by Redstone.

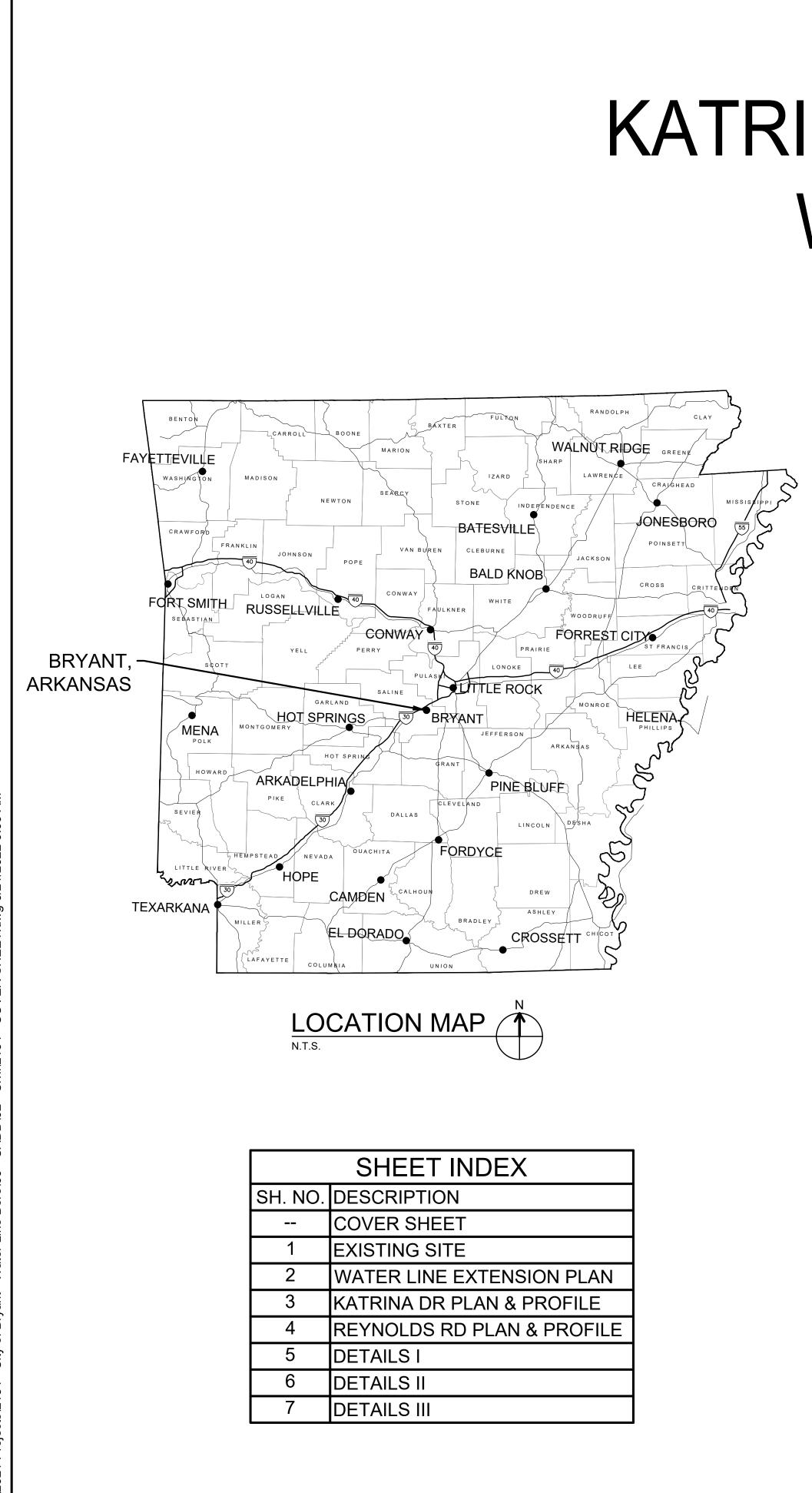
Any controversy arising from or relating to this Agreement in excess of \$5,000.00 shall be settled by arbitration to be held in Little Rock, Arkansas, in accordance with the Construction Industry Arbitration Rules of the American Arbitration Association. The decision of the arbitrator and any relief granted shall be binding on the parties to this Agreement.

ACCEPTED: The above prices, specifications and conditions are satisfactory and are hereby accepted.	CONFIRMED: REDSTONE CONSTRUCTION GROUP, INC.	
Buyer:		
Signature:	Authorized Signature:	_
Date of Acceptance:	Estimator: Kurt Cosse	
	501-539-8075 kurt.cosse@redstone-cg.com	

Project: Katrina Drive Water Main Extension

Owner: Bryant Water Utilities Bid Date: Sat, Jan 0, 00 Bid Time: Engineer:

BID TOTAL: \$136,880.00					
Item	Description	Quantity	Unit	Bid	Extended
1	8" C900	365	LF	\$62.00	\$22,630.00
2	16" Steel Encasement Bore	150	LF	\$375.00	\$56,250.00
3	8" MJ Spool Piece	1	EA	\$2,000.00	\$2,000.00
4	8" Tapping Sleeve and Valve	2	EA	\$5,000.00	\$10,000.00
5	8" Fittings	10	EA	\$1,600.00	\$16,000.00
6	8" Anchor Collar	1	EA	\$4,000.00	\$4,000.00
7	8" Gate Valve	1	EA	\$2,000.00	\$2,000.00
8	Fire Hydrant Assembly	1	EA	\$6,000.00	\$6,000.00
9	Cut and Cap	1	EA	\$5,000.00	\$5,000.00
10	Solid Sod	150	SY	\$20.00	\$3,000.00
11	Mobilization	1	LS	\$10,000.00	\$10,000.00
1 Not Responsible for Unmarked Utilities, Private or Public. 2 Permits or Bond Cost Not Included. 3 No Trench Rock 4 Erosion control or construction fencing is not included 5 Any relocating of utilities is not included unless specifiec Acceptance					
Date		Date			
Signed:	//ORIGINAL SIGNED//	Signed:			
Roger Ba President Barker Ex		Client			



KATRINA DRIVE & REYNOLDS ROAD WATER LINE EXTENSION

CITY OF BRYANT, ARKANSAS

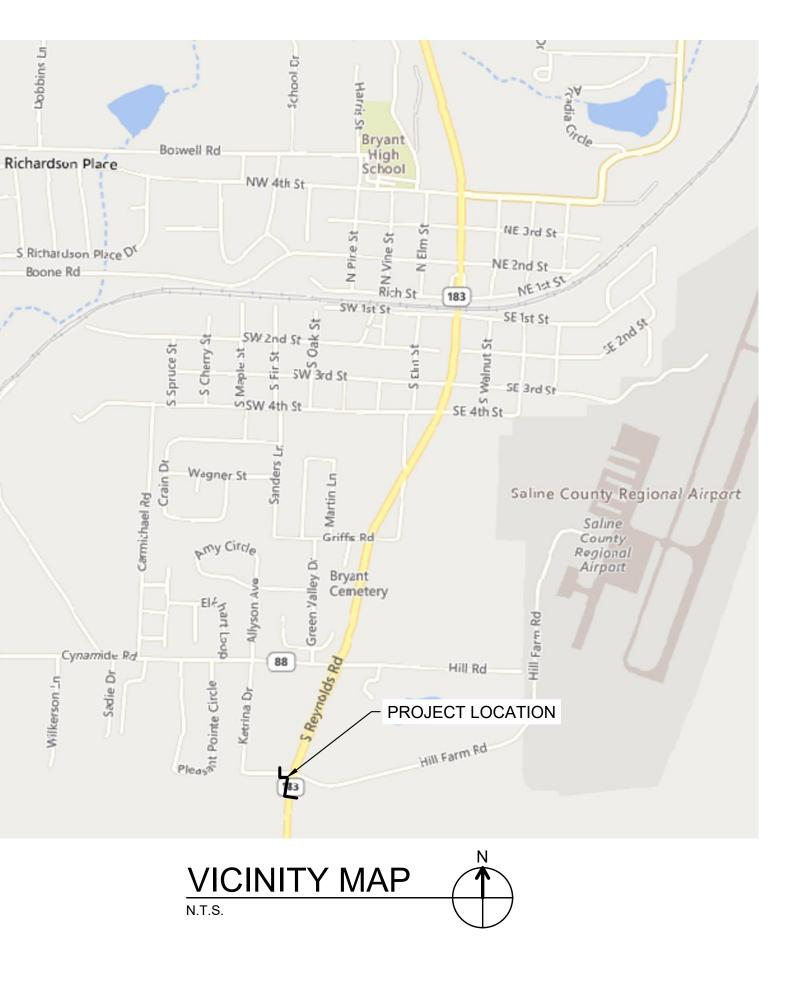


MARCH 2022

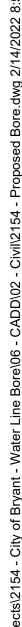
CRIST PROJECT NO. 2154



CRIST ENGINEERS, INC. CONSULTING ENGINEERS LITTLE ROCK, ARKANSAS







w
—— R/W —— R/W ——
ww∞
SS

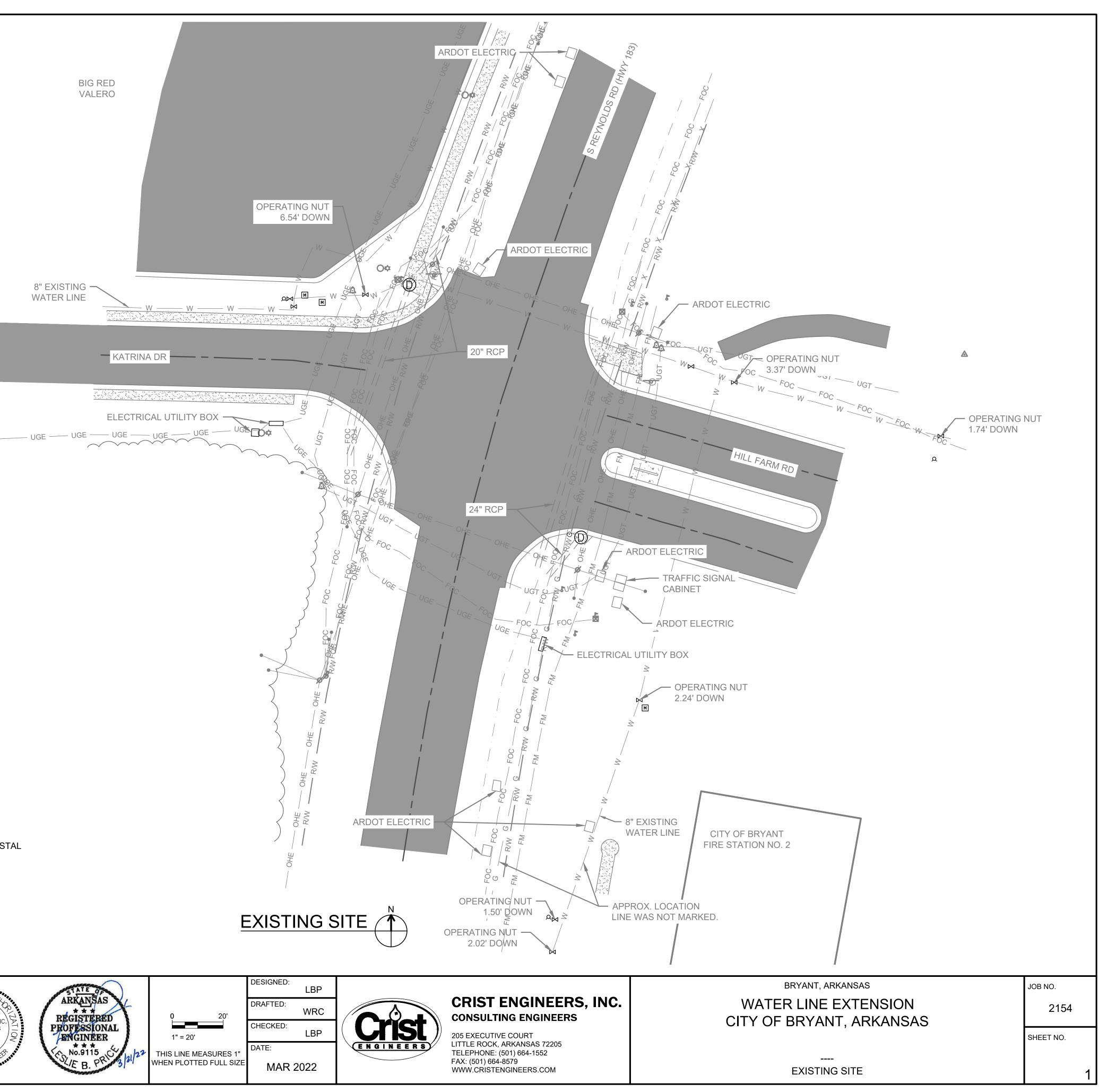
FM

	-
PROPOSED FIRE HYDRAN PROPOSED WATER LINE PROPOSED VALVE PROPOSED ENCASEMENT	-
RIGHT OF WAY FIRE HYDRANT WATER METER WATER LINE & VALVE POWER METER STORM SEWER & MANHOL SEWER LINE SEWER FORCE MAIN	.E

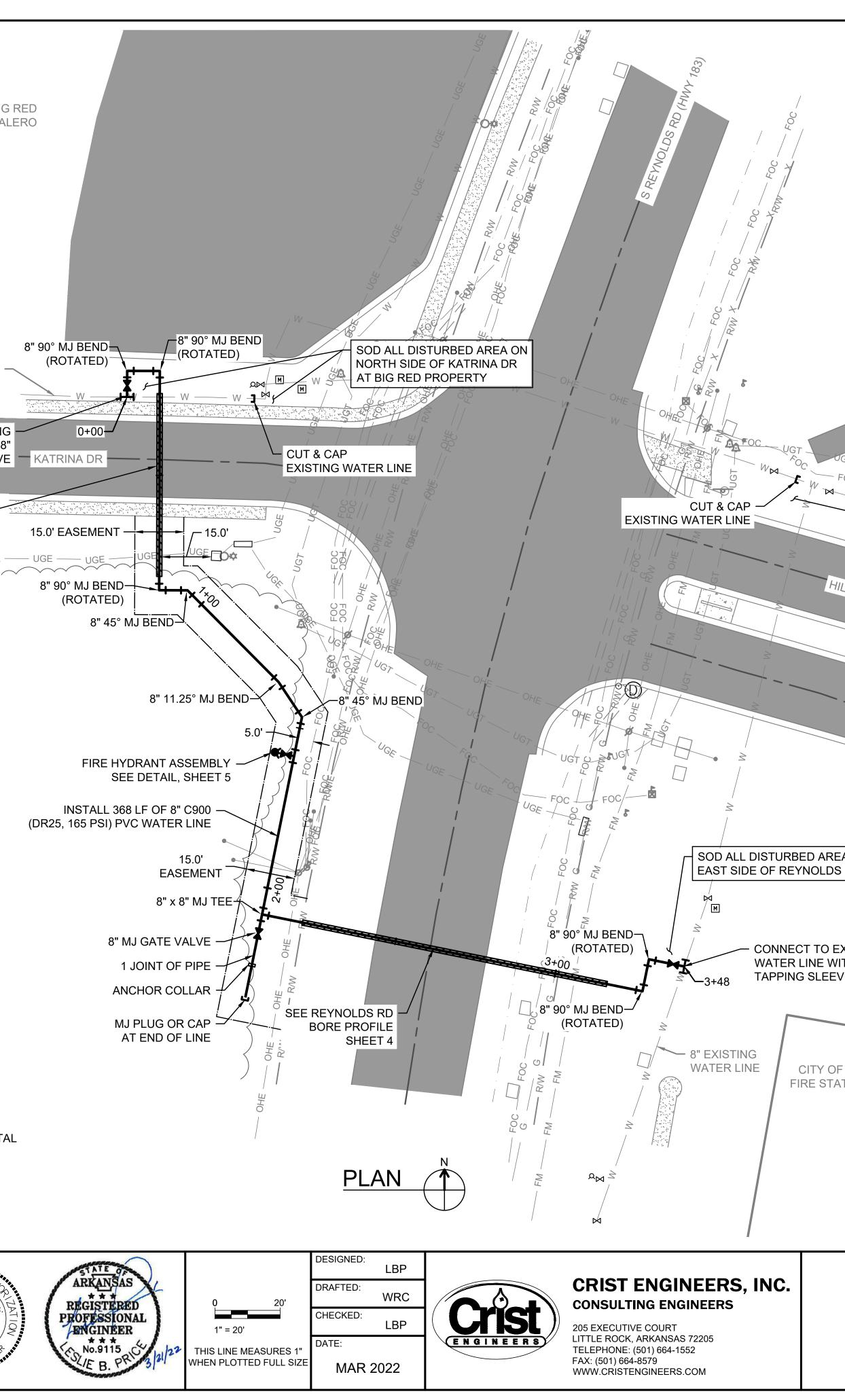
LEGEND

·	PERMANENT EASEMENT
· · ·	TEMPORARY EASEMENT
· · ·	EXISTING EASEMENT
	PROPERTY LINE
— x — _ x —	WIRE FENCE
00	FENCE (WOOD)
— UGT ——— UGT ——	UNDERGROUND TELEPHONE & PEDESTAL
— FOC —— FOC ——	FIBER OPTIC CABLE
GG	GAS LINE & METER
— OHE ——— OHE ——————————————————————————	OVERHEAD ELECTRIC & LIGHT POLE
— UGE —— UGE ——	UNDERGROUND ELECTRIC LINE
ø •	POWER POLE & GUY WIRE

Š						
/ of Br						
4 - City						CRIST OF AUX
ts\215⁄						CRIST ENGINEERS, INC. CONSULTING ENGINEERS
² roject						No. 91
21 F						THE WSAS ENCINETRAL
P:\202	REV. NO.	DATE	DRWN	СНКД	REMARKS	TOAS ENDINAN



					8" EXISTING - WATER LINE
				TAPP	WATER LINE WITH 8"
					EE KATRINA DR BORE PROFILE SHEET 3 UGE UGE
1. 2. 3.	CONT WATE MAINT HORIZ CONT POLLU	RACT(R LINE AIN 18 ONTA RACT(JTION	OR SH E ACCO B-INCH L SEP OR SH PREV	EXISTING UTILITIES ON THESE DRAWINGS IS APPROXIMATE. THE ALL VERIFY DEPTH & LOCATION OF ALL UTILITIES AND ADJUST THE DRDINGLY. ES VERTICAL SEPARATION (WATER OVER SEWER) AND 10-FOOT ARATION BETWEEN PROPOSED WATER MAIN AND EXISTING SEWER LINES. ALL OBTAIN A STORM WATER PERMIT AND PREPARE A STORM WATER ENTION PLAN. SEE SPECIFICATIONS. S REQUIRED ON ALL MJ FITTINGS & VALVES, MEGALUG OR EQUAL.	
		₽ I		LEGEND PROPOSED FIRE HYDRANT PERMANENT EASEM	IENT
-	- W ·	Q W	• W -	 PROPOSED WATER LINE PROPOSED VALVE PROPOSED ENCASEMENT RIGHT OF WAY FIRE HYDRANT WATER METER WATER LINE & VALVE POWER METER STORM SEWER & MANHOLE SEWER LINE SEWER FORCE MAIN 	T LEPHONE & PEDESTAL IC & LIGHT POLE ECTRIC LINE
					CRIST ENGINEERS, INC. CONSULTING ENGINEERS No. 91 TO TO TO TO TO TO TO TO TO TO TO TO TO
REV. NO.	DATE	DRWN	СНКД	REMARKS	MSAS ENGINE

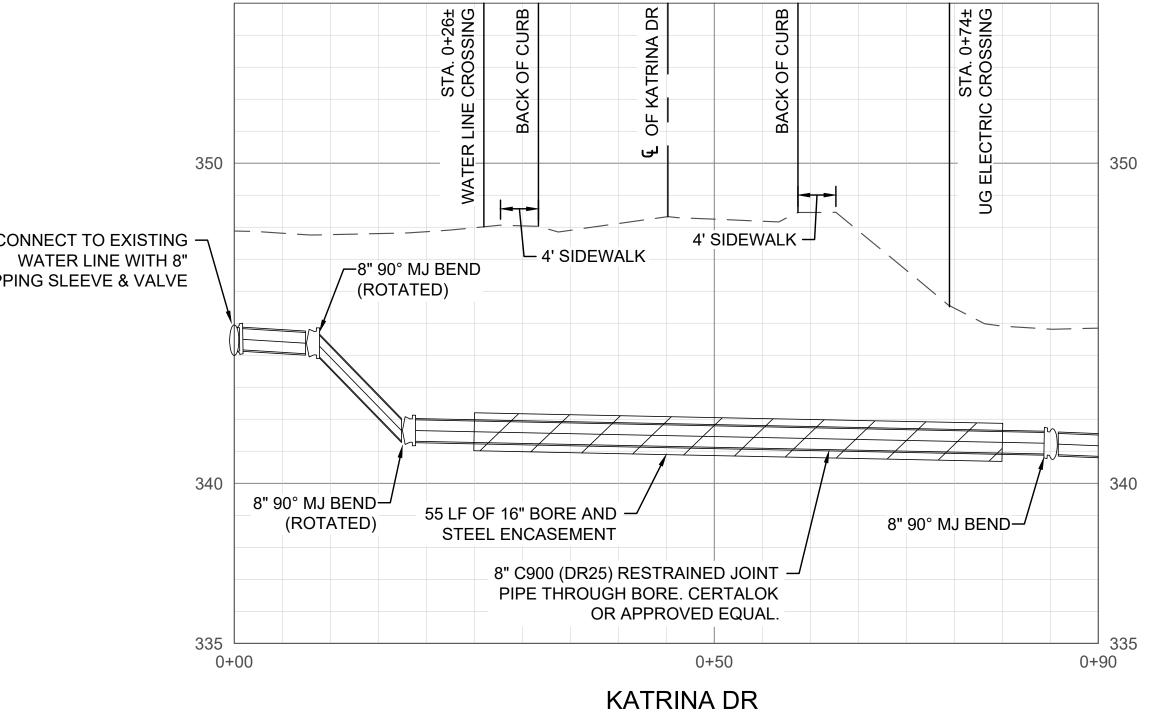


$ \begin{bmatrix} GT & & & & & \\ & & & & & \\ & & & & \\ & & & & \\ & & & & \\ & & & & \\ & & & & \\ & & & & \\ & & & & \\ & & & & \\ & & & & \\ & & & & \\ & & & & \\ & & & & \\ & & & & \\ & & & & \\ & & & & \\ & & & & & \\ & & & & \\ & & & & \\ & & & & & \\ & & & & \\ & & & & & \\ & & & & & \\ & & & & & \\ & & & & & \\ & $	
LL FARM RD	
A ON RD	
XISTING TH 8" /E & VALVE	
BRYANT TION NO. 2	
BRYANT, ARKANSAS WATER LINE EXTENSION	јов NO. 2154
CITY OF BRYANT, ARKANSAS WATER LINE EXTENSION PLAN	SHEET NO.

							C
							TAPF
<u>NO</u> 1. 2. 3.	THE L CONT WATE MAINT HORIZ CONT POLLU	RACT R LINI FAIN 14 ZONTA RACT JTION	OR SH E ACC 8-INCH AL SEP OR SH PREV	ALL VERIFY DEPTH & LOCATION OF AI ORDINGLY. ES VERTICAL SEPARATION (WATER C ARATION BETWEEN PROPOSED WATE ALL OBTAIN A STORM WATER PERMIT ENTION PLAN. SEE SPECIFICATIONS.	LL UTILITIES AND A OVER SEWER) AND ER MAIN AND EXIST AND PREPARE A S	DJUST THE 10-FOOT ING SEWER LINES. STORM WATER	
4.	RETA		JLAND			JR EQUAL.	
-	R/W		R/W	PROPOSED VALVE — PROPOSED ENCASEMENT — RIGHT OF WAY — FIRE HYDRANT — WATER METER — WATER LINE & VALVE — POWER METER — STORM SEWER & MANHOLE — SEWER LINE —		EMPORARY EASEME XISTING EASEMENT PROPERTY LINE VIRE FENCE ENCE (WOOD) INDERGROUND TELE AS LINE & METER VERHEAD ELECTRIC INDERGROUND ELEC OWER POLE & GUY	EPHONE & PEDESTAL & LIGHT POLE CTRIC LINE WIRE
REV.	DATE	DRWN	СНКД	REMARKS	3		CRIST ENGINEERS, INC. CONSULTING ENGINEERS No. 91
	1. 2. 3. 4.	CONT WATE 2. MAINT HORIZ 3. CONT POLLU 4. RETA	1. THE LOCAT CONTRACT WATER LINK 2. MAINTAIN 1 HORIZONTA 3. CONTRACT POLLUTION 4. RETAINER (W Image: Contract of the second	1. THE LOCATION OF CONTRACTOR SH, WATER LINE ACCO 2. MAINTAIN 18-INCH HORIZONTAL SEP, 3. CONTRACTOR SH, POLLUTION PREVE 4. RETAINER GLANDS	1. THE LOCATION OF EXISTING UTILITIES ON THESE DRAW CONTRACTOR SHALL VERIFY DEPTH & LOCATION OF AL WATER LINE ACCORDINGLY. 2. MAINTAIN 18-INCHES VERTICAL SEPARATION (WATER C HORIZONTAL SEPARATION BETWEEN PROPOSED WATER CONTRACTOR SHALL OBTAIN A STORM WATER PERMIT POLLUTION PREVENTION PLAN. SEE SPECIFICATIONS. 3. CONTRACTOR SHALL OBTAIN A STORM WATER PERMIT POLLUTION PREVENTION PLAN. SEE SPECIFICATIONS. 4. RETAINER GLANDS REQUIRED ON ALL MJ FITTINGS & V Image: Contractor of the state		1. THE LOCATION OF EXISTING UTILITIES ON THESE DRAWINGS IS APPROXIMATE. THE CONTRACTOR SHALL VERIFY DEPTH & LOCATION OF ALL UTILITIES AND ADJUST THE WATER LINE ACCORDINGLY. 2. MAINTAIN 18-INCHES VERTICAL SEPARATION (WATER OVER SEWER) AND 10-FOOT HORIZONTAL SEPARATION BETWEEN PROPOSED WATER MAIN AND PREPARE A STORM WATER POLLUTION PREVENTION PLAN. SEE SPECIFICATIONS. 3. CONTRACTOR SHALL OBTAIN A STORM WATER PREMIT AND PREPARE A STORM WATER POLLUTION PREVENTION PLAN. SEE SPECIFICATIONS. 4. RETAINER GLANDS REQUIRED ON ALL MJ FITTINGS & VALVES, MEGALUG OR EQUAL. Image: maintend of the store of the sto

STATE OF	0 10'	DESIGNED: LBP			
REGISTERED	1" = 10' HORIZ. 0 3'	DRAFTED: WRC		CRIST ENGINEERS, INC. CONSULTING ENGINEERS	
PROFESSIONAL	1" = 3' VERT.	CHECKED: LBP		205 EXECUTIVE COURT	
No.9115 64 121/22	THIS LINE MEASURES 1" WHEN PLOTTED FULL SIZE	DATE:	ENGINEERS	LITTLE ROCK, ARKANSAS 72205 TELEPHONE: (501) 664-1552 FAX: (501) 664-8579	
2 B. C. S. S.		MAR 2022		WWW.CRISTENGINEERS.COM	

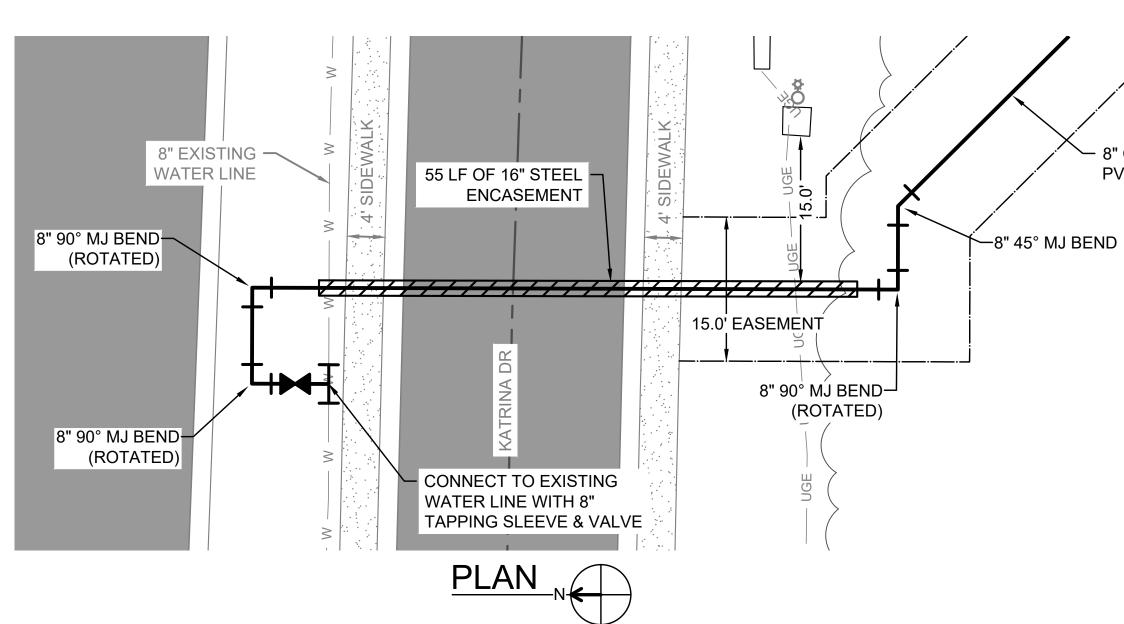
PROFILE



ō

ЦС

 \mathbf{C}



– 8" C900 (DR25, 165 PSI) PVC WATER LINE

CONTRACTOR SHALL VERIFY DEPTH & LOCATION OF ALL UTILITIES AND ADJUST DEPTH OF ENCASEMENT IF NECESSARY.

> BRYANT, ARKANSAS WATER LINE EXTENSION CITY OF BRYANT, ARKANSAS

JOB NO.

2154

SHEET NO.

KATRINA DR PLAN & PROFILE

8	3"	C900	
)

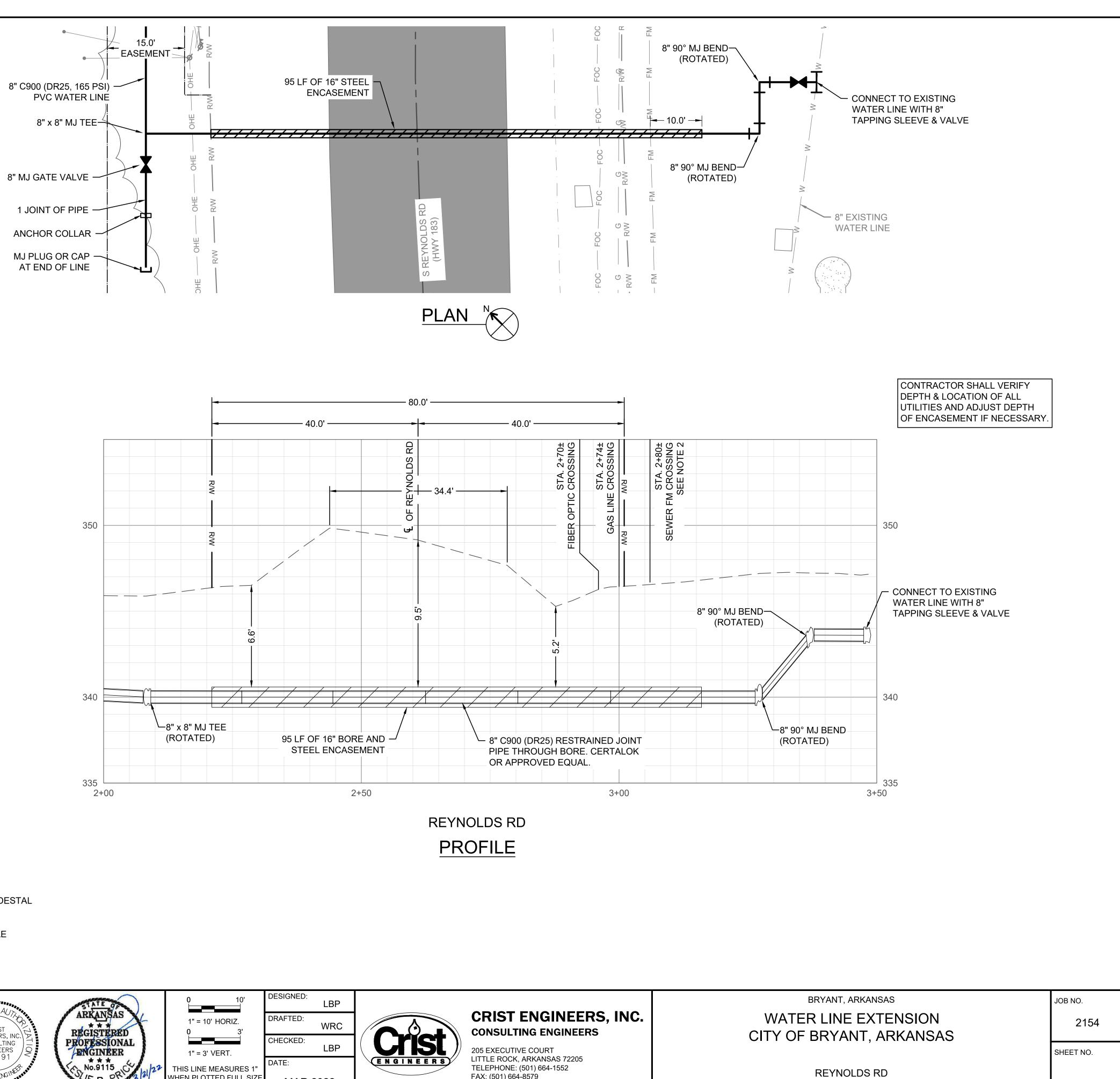
NOTES:

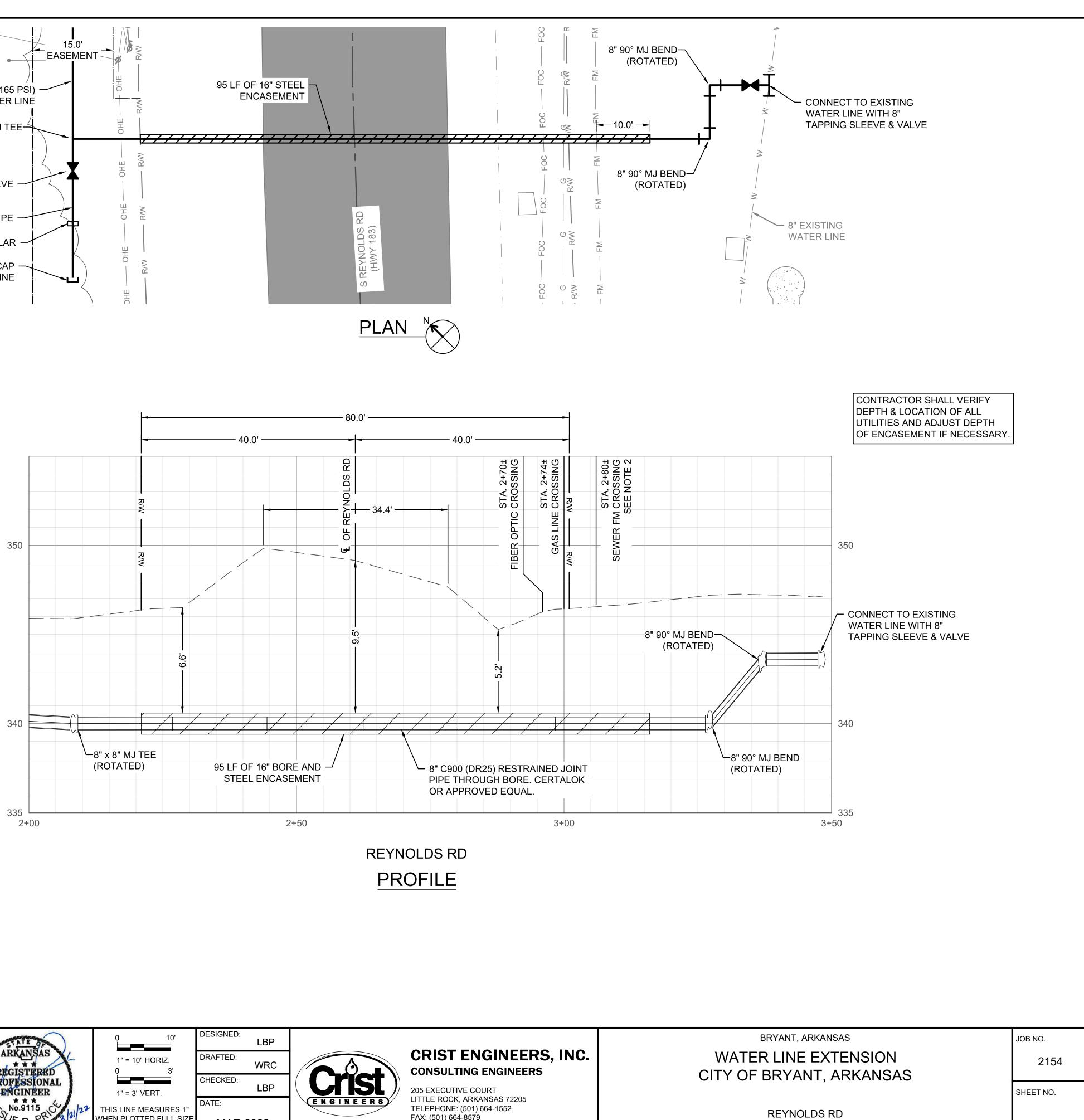
1.	THE LOCATION OF EXISTING UTILITIES ON THESE DRAWINGS IS APPROXIMATE. THE
	CONTRACTOR SHALL VERIFY DEPTH & LOCATION OF ALL UTILITIES AND ADJUST THE
	WATER LINE ACCORDINGLY.
2.	MAINTAIN 18-INCHES VERTICAL SEPARATION (WATER OVER SEWER) AND 10-FOOT
	HORIZONTAL SEPARATION BETWEEN PROPOSED WATER MAIN AND EXISTING SEWER LI

	HORIZONTAL SEPARATION BETWEEN PROPOSED WATER MAIN AND EXISTING SEWER LINES.
3.	CONTRACTOR SHALL OBTAIN A STORM WATER PERMIT AND PREPARE A STORM WATER
	POLLUTION PREVENTION PLAN. SEE SPECIFICATIONS.

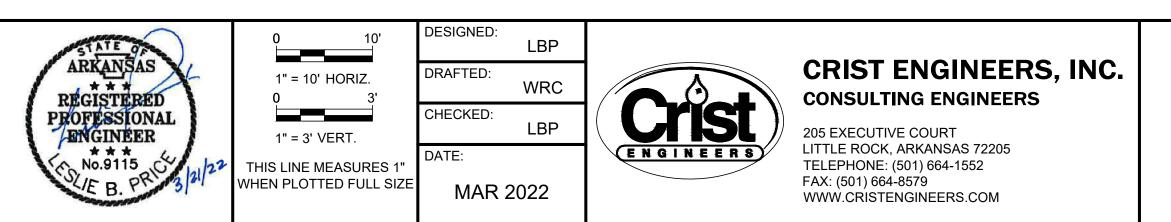
4. RETAINER GLANDS REQUIRED ON ALL MJ FITTINGS & VALVES, MEGALUG OR EQUAL.

Proposed					LE	EGEND		
Bryant - Water Line Bore\06 - CADD\02 - Civil\2154 - F				• W -	 PROPOSED FIRE HYDRANT PROPOSED WATER LINE PROPOSED VALVE PROPOSED ENCASEMENT RIGHT OF WAY FIRE HYDRANT WATER METER WATER LINE & VALVE POWER METER STORM SEWER & MANHOLE SEWER LINE SEWER FORCE MAIN 	X X UGT UGT UGT UGT FOC FOC G G OHE OHE UGE UGE Ø	FIBER OPTIC CABLE GAS LINE & METER OVERHEAD ELECTRI	ENT - EPHONE & PEDESTAL C & LIGHT POLE CTRIC LINE
P:\2021 Projects\2154 - City of Br	REV.							CRIST ENGINEERS, INC. CONSULTING ENGINEERS No. 91
P:<	NO.	DATE	DRWN	CHKD	REI	MARKS		

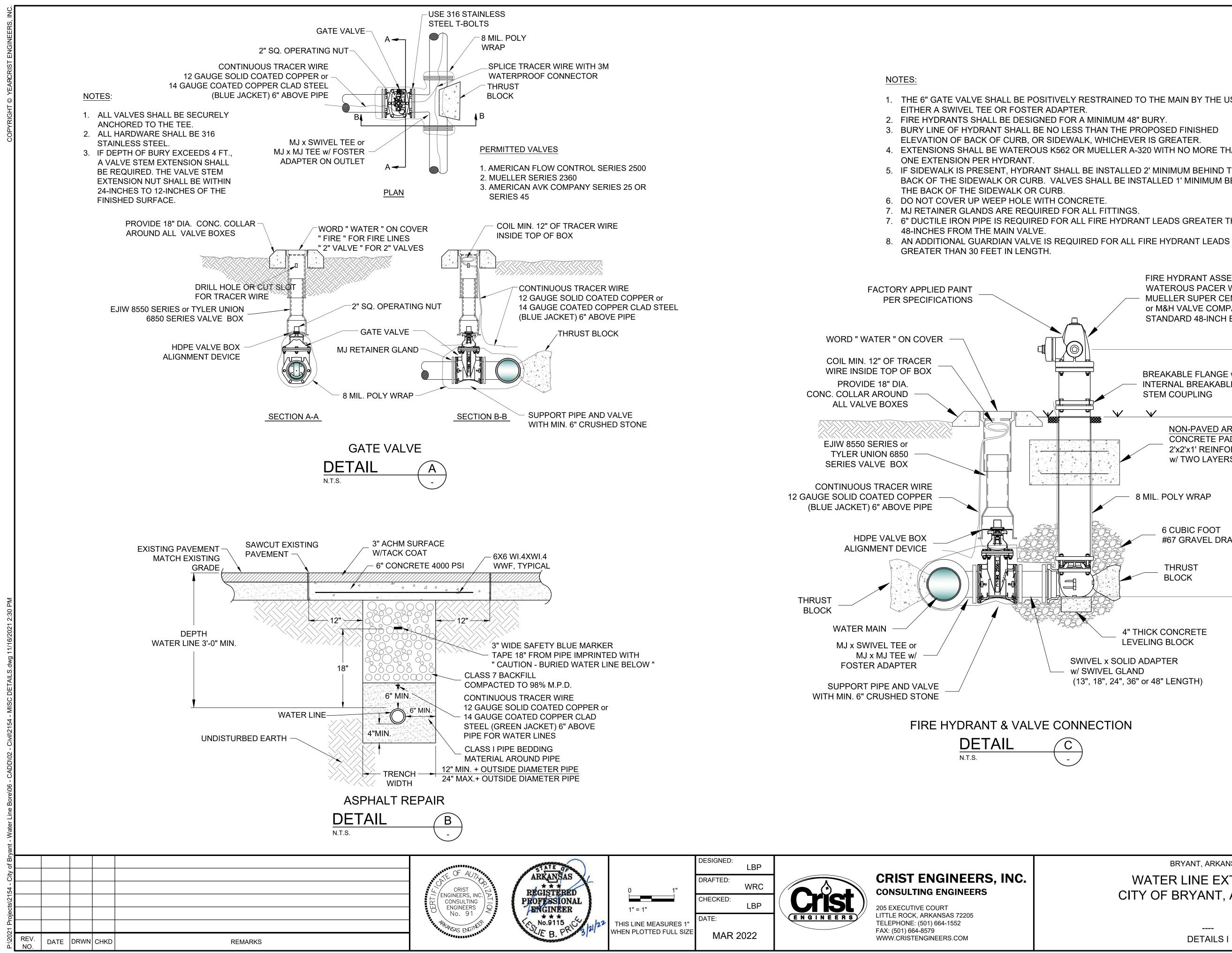








PLAN & PROFILE



DET	ΓAIL	S	I

WATER LINE EXTENSION CITY OF BRYANT, ARKANSAS

BRYANT, ARKANSAS

JOB NO.

SHEET NO.



2154





w/ SWIVEL GLAND (13", 18", 24", 36" or 48" LENGTH)

SWIVEL x SOLID ADAPTER

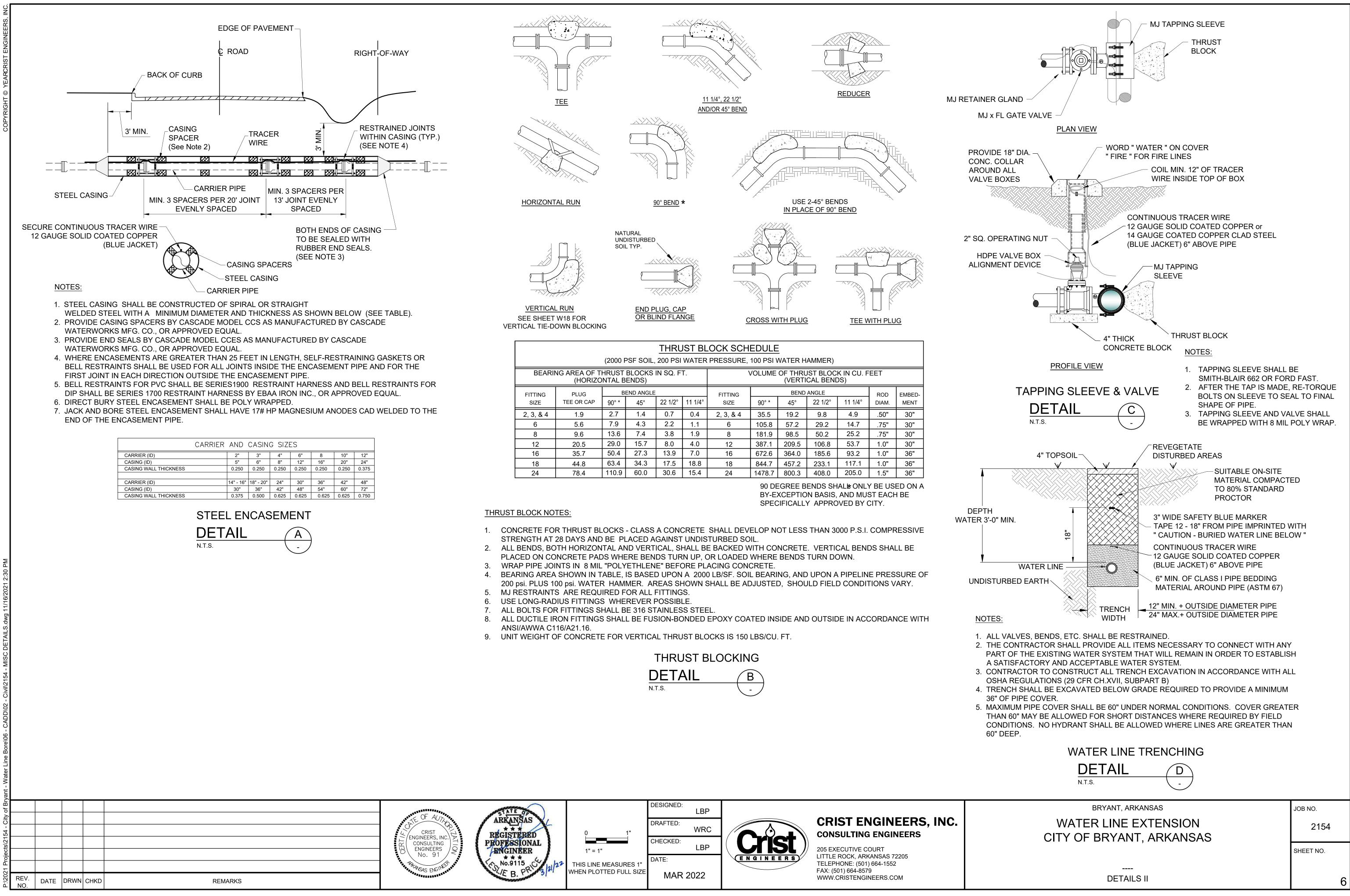
MIN BREAKABLE FLANGE w/ INTERNAL BREAKABLE 18" 24" STEM COUPLING \mathbf{V} NON-PAVED AREA CONCRETE PAD 2'x2'x1' REINFORCED w/ TWO LAYERS #5's DEPTHICHES 8 MIL. POLY WRAP 6 CUBIC FOOT #67 GRAVEL DRAIN BED THRUST BLOCK _____. \=

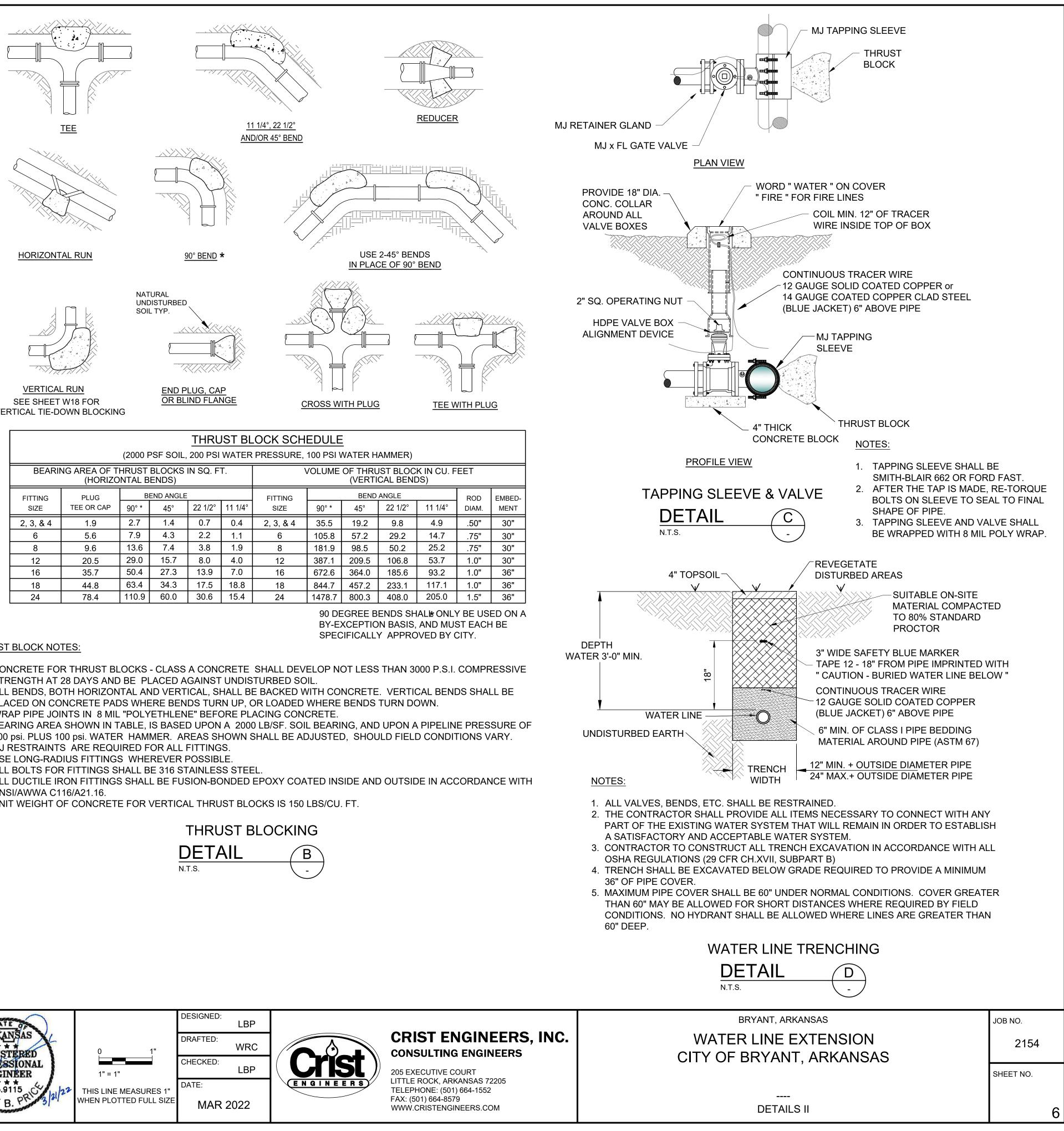
4" THICK CONCRETE

LEVELING BLOCK

FIRE HYDRANT ASSEMBLY WATEROUS PACER WB67-250, MUELLER SUPER CENTURION 250, or M&H VALVE COMPANY - STYLE 129 STANDARD 48-INCH BURY

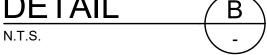
- 7. 6" DUCTILE IRON PIPE IS REQUIRED FOR ALL FIRE HYDRANT LEADS GREATER THAN
- 5. IF SIDEWALK IS PRESENT, HYDRANT SHALL BE INSTALLED 2' MINIMUM BEHIND THE BACK OF THE SIDEWALK OR CURB. VALVES SHALL BE INSTALLED 1' MINIMUM BEHIND
- 4. EXTENSIONS SHALL BE WATEROUS K562 OR MUELLER A-320 WITH NO MORE THAN
- 1. THE 6" GATE VALVE SHALL BE POSITIVELY RESTRAINED TO THE MAIN BY THE USE OF

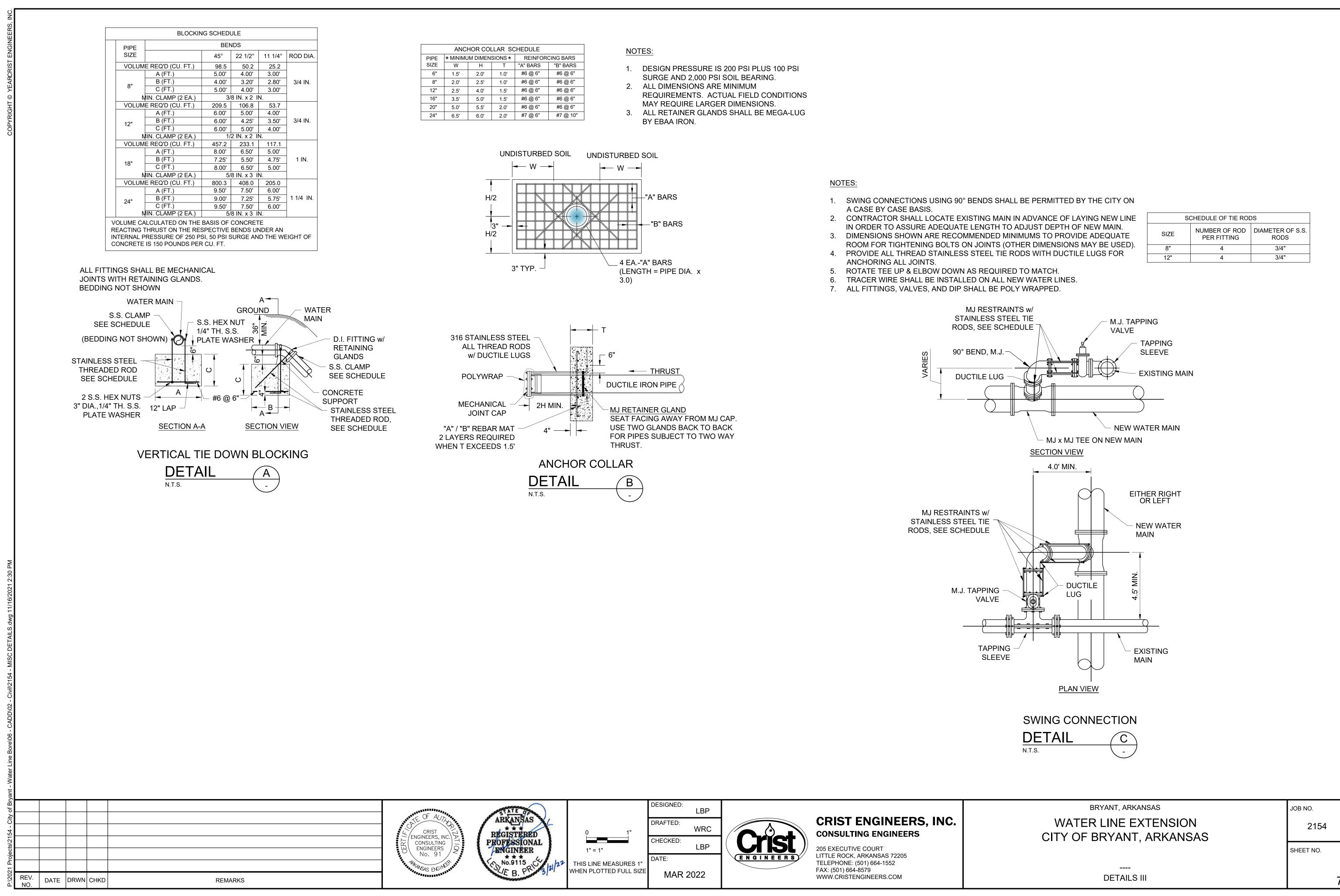




	THRUST BLOCK SCHEDULE (2000 PSF SOIL, 200 PSI WATER PRESSURE, 100 PSI WATER HAMMER)											
BEARING AREA OF THRUST BLOCKS IN SQ. FT. (HORIZONTAL BENDS) VOLUME OF THRUST BLOCK IN CU. FEET (VERTICAL BENDS)												
FITTING SIZE	PLUG TEE OR CAP	в 90° *	end angle 45°	22 1/2°					. ROD DIAM.	EMBED- MENT		
2, 3, & 4	1.9	2.7	1.4	0.7	0.4	2, 3, & 4	35.5	19.2	9.8	4.9	.50"	30"
6	5.6	7.9	4.3	2.2	1.1	6	105.8	57.2	29.2	14.7	.75"	30"
8	9.6	13.6	7.4	3.8	1.9	8	181.9	98.5	50.2	25.2	.75"	30"
12	20.5	29.0	15.7	8.0	4.0	12	387.1	209.5	106.8	53.7	1.0"	30"
16	35.7	50.4	27.3	13.9	7.0	16	672.6	364.0	185.6	93.2	1.0"	36"
18	44.8	63.4	34.3	17.5	18.8	18	844.7	457.2	233.1	117.1	1.0"	36"
24	78.4	110.9	60.0	30.6	15.4	24	1478.7	800.3	408.0	205.0	1.5"	36"







CHOR COLLAR SCHEDULE					
UM DIMENSIONS *			REINFORCING BARS		
	Н	Т	"A" BARS	"B" BARS	
	2.0'	1.0'	#6 @ 6"	#6 @ 6"	
	2.5'	1.0'	#6 @ 6"	#6 @ 6"	
	4.0'	1.5'	#6 @ 6"	#6 @ 6"	
	5.0'	1.5'	#6 @ 6"	#6 @ 6"	
	5.5'	2.0'	#6 @ 6"	#6 @ 6"	
	6.0'	2.0'	#7 @ 6"	#7 @ 10"	
	• • • •				



